

LA GALAXY 2012 MLS REGULAR SEASON SCHEDULE

DAY	DATE	TEAM	TIME (PT)	TV
Sat.	March 10	vs. Real Salt Lake	7:30 p.m.	KDOC/KWHY
Sun.	March 18	vs. D.C. United	4 p.m.	KDOC/Galavision
Sat.	March 31	vs. New England Revolution	8 p.m.	NBC Sports Network
Sat.	April 7	at Sporting Kansas City	1 p.m.	ESPN/ESPN Deportes
Sat.	April 14	vs. Portland Timbers	7:30 p.m.	KDOC/KWHY
Sat.	April 21	at Colorado Rapids	6 p.m.	KDOC/KWHY
Sat.	April 28	vs. FC Dallas	7:30 p.m.	KDOC/KWHY
Sut.	April 20	vs. i C Dullus	7.50 p.m.	RDOC/RWIII
Wed.	May 2	at Seattle Sounders FC	7 p.m.	KDOC/KWHY
Sat.	May 5	vs. New York Red Bulls	5 p.m.	ESPN/ESPN Deportes
Sat.	May 12	at Montreal Impact	1 p.m.	KDOC/KWHY
Sat.	May 19	at Chivas USA	7:30 p.m.	ESPN2/ESPN Deportes
Wed.	May 23	vs. San Jose Earthquakes	7:30 p.m.	KDOC/KWHY
Sat.	May 26	at Houston Dynamo	11:30 a.m.	NBC Sports Network
Sun.	June 17	vs. Portland Timbers	4 p.m.	KDOC/KWHY
Wed.	June 20	at Real Salt Lake	6 p.m.	KDOC/KWHY
Sat.	June 23	vs. Vancouver Whitecaps FC	7:30 p.m.	KDOC/KWHY
Sat.	June 30	at San Jose Earthquakes	7 p.m.	ESPN2/ESPN Deportes
Wed.	July 4	vs. Philadelphia Union	7:30 p.m.	KDOC/KWHY
Sun.	July 8	at Chicago Fire	12 p.m.	ESPN/ESPN Deportes
Sat.	July 14	at Portland Timbers	8 p.m.	NBC Sports Network
Wed.	July 18	at Vancouver Whitecaps FC	7 p.m.	KDOC/KWHY
Sat.	July 21	vs. Chivas USA	7 p.m.	KDOC/Galavision
Sat.	July 28	at FC Dallas	5 p.m.	NBC Sports Network
C	A E	-4 C44- C1 FC	7	FCDN12/FCDNI Danastan
Sun.	August 5	at Seattle Sounders FC	7 p.m.	ESPN2/ESPN Deportes
Sun.	August 12	at Chivas USA	8 p.m.	ESPN2/ESPN Deportes
Wed.	August 15	at Columbus Crew	5 p.m.	NBC Sports Network
Sun.	August 26	vs. FC Dallas	4 p.m.	NBC Sports Network
Sat.	September 1	vs. Vancouver Whitecaps FC	7 p.m.	KDOC/KWHY
Sun.	September 16	vs. Colorado Rapids	4 p.m.	KDOC/Galavision
Sat.	September 22	vs. Toronto FC	7:30 p.m.	KDOC/KWHY
Sun.	September 30	at Colorado Rapids	4 p.m.	KDOC/Galavision
122324				
Sat.	October 6	vs. Real Salt Lake	6 p.m.	NBC Sports Network
Sun.	October 21	at San Jose Earthquakes	4 p.m.	Time Warner Cable/Galavision
Sun.	October 28	vs. Seattle Sounders FC	6 p.m.	ESPN/ESPN Deportes





HE CLUB		PLAYOFFS	
lub History	4-7	All-Time Results	230-23
EG		2011	
hris McGowen		2010	234-23
hris Klein		2009	236-23
lub Directory		2005	
		2004	
A Galaxy Staff		2003	
ommunity Development		2002	
vents		2001	
he Home Depot Center		2000	
SUDH/Carson	18	1999 1998	
UC TCAM		1997	
HE TEAM		1996	
alaxy Player Headshots		All-Time Playoff Scoring	
012 Galaxy Roster			
ruce Arena	22	COMPETITIONS	
oaching Staff Bios	23-25	CONCACAF Champions League	262-27
eam Staff Bios	26-29	SuperLiga	274-27
ayer Bios	30-82	Lamar Hunt U.S. Open Cup	
		International Exhibitions	291-29
IISTORY		ACADCIAV	
011	84-91	ACADEMY	
010	92-97	About the LA Galaxy Academy	
009	98-103	Coaching Staff	
008		Academy Rosters	297-30
007		MLS INFORMATION/DATOS DO	= I A MIC
006		MLS/SUM Directory	
005		2011 MLS Standings & Leaders	
004		MLS 2012 Rules of Competition	
		MLS 2012 Player Rules and Regulations	
003		Chicago Fire	
002		CD Chivas USA	316-31
001		Colorado Rapids	
000		Columbus Crew	
999	166-171	D.C. United	
998	172-177	FC Dallas	
997	178-183	Houston Dynamo	
996	184-189	Montreal Impact	
II-Time Transactions	190-199	New England Revolution	
II-Time Draft History	200-206	Philadelphia Union	
,		Portland Timbers	
RECORDS		Real Salt Lake	
alaxy Records	208-209	San Jose Earthquakes	
ttendance		Seattle Sounders FC	
II-Time Scoring & Goalkeeping		Sporting Kansas City	
II-Time Reserves Statistics		Toronto FC	
II-Time Leaders		Vancouver Whitecaps FC	
		Former MLS Team - Miami Fusion	35
enalty Kicks		Former MLS Team - Tampa Bay Mutiny	
ulti Goal Games		Complete MLS Schedule	352-35
at Tricks, Red Cards		MCDIA	
wn Goals		MEDIA	
wards	227-228	Media Guidelines	
		MLS Public Relations Contacts	
		Broadcast Information	364-36

The 2012 LA Galaxy Media Guide was written and edited by the Galaxy Communications Department. Any commercial use of the information and/or insignias within is prohibited without the prior written consent of Major League Soccer, the LA Galaxy and AEG. The information in this publication is based on data available through February 24, 2012. For all the latest information on the Galaxy, visit the club's official website www.lagalaxy.com. Copyright © 2012 LA Galaxy.

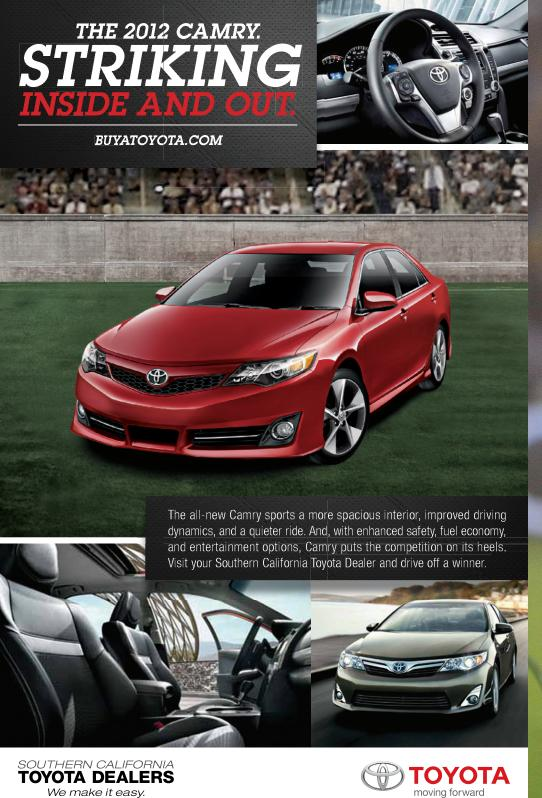
Communications: Justin Pearson, Jaime Cardenas

Design and Production: Chromatic Inc. Lithographers, Glendale, Calif.

Photography: Robert Mora, German Alegria, Getty Images, MLS team photographers.

Special Contributions and Thanks: Scott Hardyman, Nick Salata, Major League Soccer, Soccer United Marketing,

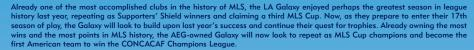
U.S. Soccer, CONCACAF and the other 18 MLS clubs.











Initially formed by LA Soccer Partners, the team played the inaugural 1996 season at Pasadena's Rose Bowl, which was filled to capacity for the opening game - a 2-1 win over the MetroStars behind goals from Cobi Jones and Arash Noamouz.

On June 16 of that inaugural season, more than 92,000 fans packed the Rose Bowl to see the Galaxy defeat the Tampa Bay Mutiny and the U.S. National Team play to a 2-2 draw with Mexico. That days' crowd of 92,216 was a league record that stood for more than ten years before being broken in 2006. The club has continued in that vein, and has held the league's average attendance a record nine times in the first 16 years of MLS, including six straight seasons (2003-08) after opening The Home Depot Center in 2003.

Led from the front by El Salvadoran playmaker Mauricio Cienfuegos, U.S. veteran Cobi Jones and Eduardo 'El Tanque' Hurtado, and a tight defensive unit organized by team captain Dan Calichman and Robin Fraser, with Mexican goalkeeper Jorge Campos, the team racked up a 19-13 record on their way to a Western Conference title and a berth in the inaugural MLS Cup against D.C. United in 1996.

In a game played in a torrential downpour in Foxboro, Mass., the Galaxy were up 2-0 on goals by Hurtado and Chris Armas before falling 3-2 on a golden goal header by Eddie Pope.

After a 1-7 start to the 1997 season, original head coach Lothar Osiander was replaced by assistant coach Octavio Zambrano, who led the team to a second place finish in the West with a 16-16 record before falling in the playoffs to the Dallas Burn

In his first full season as head coach in 1998, Zambrano gave his team the chance to push forward in the attack from the opening kick until the final whistle. The players responded by netting 85 times in the regular season, setting an MLS record for goals in a season that still stands today. Cobi Jones (19 goals), Welton (17 goals) and Mauricio Cienfuegos (13 goals) all tallied career-highs for goals and the Galaxy scored three or more goals in 15 of their 32 games.

Offensive firepower however did not come at the expense of defense. Dan Calichman was lost early in the season to a broken leg, but the addition of Paul Caligiuri and the rise of goalkeeper Kevin Hartman allowed the team to hold their opponents to a league low 44 goals and post seven shutouts as the team rolled to a 24-8 record and an MLS record 68 points.

However, regular season success did not carry over into postseason play. After exacting playoff revenge on Dallas with a two-game sweep that saw LA outscore them 9-3, the Galaxy fell to the expansion Chicago Fire in a shootout finish at Soldier Field

In October 1998, Anschutz Entertainment Group (AEG) purchased the Galaxy with a new vision to become "The club by which all others are measured". Upon taking over the club, AEG sought to shape the Galaxy into a brand on the local, n

taking over the club, AEG sought to shape the Galaxy into a brand on the local, national and international level.

By the end of AEG's first full season of ownership, the Galaxy were once again Western Conference champions, this time under new head coach Sigi Schmid, who replaced Zambrano after a 2-3 start to the season. The LA defense was once again the best in the league, allowing only 29 goals in 32 games.

Schmid led the team to a 20-12 record and berth in MLS Cup, but the curse of Foxboro Stadium continued to haunt the team as stalwart defender Robin Fraser was lost to a broken collarbone just minutes into the match and the Galaxy fell once again to D.C. United by a score of 2-0.

In their first full season under Schmid, the Galaxy finished the 2000 season second in the West with a 14-10-8 record, with the eight draws coming courtesy of the discontinuation of the shootout to settle regular season games that were tied at the end of 90 minutes.

While able to sweep the Tampa Bay Mutiny out of the playoffs, LA fell just shy of a return trip to MLS Cup as they were eliminated by the eventual champion Kansas City Wizards.

The Galaxy were finally able to take home some silverware in 2001, bringing home the first two championships in club history.

Playing in the 2000 CONCACAF Champions Cup, which was held ahead of the start of the 2001 MLS season, they knocked off Real Espana of Honduras and D.C. United to reach the final, where they took the regional title with a 3-2 win over Olimpia of Honduras.

In league play, a 14-7-5 record once again gave the team second place in the Western Conference and a chance to play for the previously unheard of 'Treble' of MLS Cup, U.S. Open Cup and CONCACAF Champions Cup titles. After disposing of the MetroStars and Chicago, Sigi Schmid's squad advanced to the MLS Cup, where they fell for a third time, this time to California rivals San Jose on an extra time goal from Dwayne DeRosario. Luis Hernandez and Landon Donovan traded first half strikes, leaving the game tied 1-1 at halftime. Neither side could find a breakthrough in the second half, sending the match to extra time where DeRosario would score the MLS Cup winning agail for the Earthquakes.



A month before the 2002 season, the Galaxy signed Guatemalan striker Carlos Ruiz, and the man nicknamed "El Pescadito" or "The Little Fish" immediately staked his claim as one of the top goal scorers in the history of MLS. He scored six times in his first four games with the club en route to an eventual team record tally of 24 goals on the year for Ruiz who would go on to be named MLS MVP

The team ended the 2002 season 16-9-3 and in first place in the West, and advanced through the playoffs by demolishing Kansas City and Colorado. The MLS Cup was once again held in Foxboro, but this time it was at the new Gillette Stadium and the opposition was the hometown Revolution.

Playing before a packed house of mostly New England fans, the Galaxy and Revolution were scoreless at the end of 90 minutes. In extra time, it was Ruiz who gave LA their first MLS Cup championship, sliding onto a long cross from Tyrone Marshall and pushing the ball past goalkeeper Adin Brown for the game-winning golden goal, sending Galaxy fans into hysterics.

In 2003, the Galaxy moved to their new base at The Home Depot Center in Carson, but were forced to play their first eight games on the road while waiting for construction to be completed ahead of the June home opener. The club did not win a game on their season opening road trip and the schedule became even more crowded when they were selected to play against some of the best club sides in the world in that summer's FIFA Peace Cup in South Korea. As a result, the Galaxy struggled to achieve any sense of continuity and ended the season with a 9-12-9 record.

Facing the top-seeded San Jose Earthquakes once again in the postseason, the Galaxy claimed a 2-0 win at The Home Depot Center in the first leg of the new playoff system and traveled to Spartan Stadium with hopes of completing the upset. Those hopes were even higher after scoring twice inside the opening 15 minutes to lead 4-0 on aggregate. But the Earthquakes would go on to

score five straight goals, four in regulation and the winner in extra time, to take the series and eliminate the Galaxy en route to winning MLS Cup a few weeks later in Carson.

Before the 2004 season, longtime Galaxy legend Mauricio Cienfuegos announced his retirement. While the loss of the Salvadoran playmaker was difficult, Schmid was able to replace him with a pair of players in Austrian veteran Andreas Herzog and former U.S. international Jovan Kirovski. However, the Galaxy coach would not be there at the end of the season as he was replaced late in the season by former U.S. National Team head coach Steve Sampson.

Given the changes, the team did well to finish second in the Western Conference with an 11-9-10 record, and beat Colorado in the Western Conference Semifinals before falling to Kansas City in the Conference Championship.

A year later, despite struggling for much of the regular season, the Galaxy returned to their title winning ways, taking home both the U.S. Open Cup and a second MLS Cup. The addition of U.S. National Team star Landon Donovan buoyed the Galaxy while the emergence of young forward Herculez Gomez gave Donovan the

perfect partner up front. The pair combined to score 23 regular season goals with Gomez adding six tallies in the Open Cup, including the championship-winner in a 1-0 win over FC Dallas at The Home Depot Center.

In the MLS Cup Playoffs, Donovan and Gomez led the way as LA upset San Jose, who finished with the most points in the regular season. Donovan then added two more goals in the Western Conference Championship against Colorado, sending his new team back to MLS Cup where they would once again face the New England Revolution, with the newly-opened Pizza Hut Park in Frisco, Texas serving as the venue.

Just as in 2002, the two sides were scoreless after 90 minutes, only for the Galaxy to earn a victory courtesy of an extra time goal from a Guatemalan player. This time, it was a glorious volley from Guillermo 'El Pando' Ramirez – just his second goal of the season and the first from the run of play that gave the Galaxy a 1-0 victory and sent the MLS Cup trophy back to Los Angeles.

However, the joy of 2005 was soon replaced by a tumultuous 2006 that saw the tragic death of the club's President and General Manager Doug Hamilton on a flight back from Costa Rica where the Galaxy had just lost in the CONCAGF Champions Cup. The loss of the team's chief architect was felt on the field as well as the Galaxy struggled to defend their MLS Cup championship. In June, Frank Yallop was hired to replace Steve Sampson and he began to pull the club out of their early season struggles. However, a late season run, which included the club's capture of the Honda SuperClasico against Chivas USA, was not enough and LA missed the playoffs for the first time ever

The Galaxy fared slightly better in the Open Cup, returning to the Final for the fourth time in six years, only to fail to defend their 2005 title, falling 3-1 to the Chicago Fire at Toyota Park.

The 2007 campaign started with a bang as the club announced in January that it had signed English midfielder David Beckham. One of the world's greatest players, Beckham would come to LA in July after finishing up his contract at Real Madrid, helping them win the La Liaa Championship.







July also saw the Galaxy debut a new look, with the unveiling of the club's new brand, colors and logo. A classic look of white jerseys with navy blue piping, white shorts and white socks was used for the club's primary kit while navy blue and gold were featured on the secondary uniform. The Galaxy's new logo was a traditional navy blue crest which prominently featured a quasar, which is the heart of a Galaxy.

Despite making his LA debut in front of a sold out crowd and millions of viewers on ESPN, Beckham's first season in LA was blighted by injuries to both himself and the rest of the Galaxy squad. Once again, Frank Yallop's team put together a late season run, only to fall just short, losing their final game of the season in Chicago to miss out on a playoff berth by the narrowest of marains.

The 2007 season also saw the Galaxy's participation in the inaugural SuperLiga, which pitted the best teams in the United States against the best club teams in Mexico. The Galaxy finished at the top of their group to set up a semifinal meeting with D.C. United. Goals in that game from Beckham, his first for the club, and Landon Donovan sent L4 through to the Final where they would meet Pachuca, who they had defeated in the tournament's first game one month earlier. The visitors from Mexico took an early lead in the Final, only for Chris Klein to equalize with an acrobatic bicycle kick deep into second half stoppage time, sending the game to extra time. The Galaxy had the better of the chances in the extra 30 minutes, but were unable to break the deadlock, forcing penalties where Pachuca would emerge victorious 4-3.

After the season, Yallop was released from his contract and replaced by former Dutch international Ruud Gullit, one of the game's all-time greats.

However, despite success early in 2008, the Galaxy struggled in the middle of the season, going a club record 12 games without a win and slipped to the bottom of the standings. Gullit left the club in August and was replaced by Bruce Arena, who was the architect of the D.C. United team that won the first two MLS Cups and who helped lead the U.S. National Team to the quarterfinals of the 2002 FIFA World Cup.

However, despite having a roster that included Landon Donovan, who led MLS with 20 goals in 25 games, Edson Buddle, who was third in MLS with 15 goals, as well as Beckham, MLS Rookie of the Year Sean Franklin and more, the Galaxy were unable to qualify for the MLS Playoffs for the third straight season.

The disappointment of missing the postseason in three consecutive years was finally put to rest a year later as the Galaxy returned to the MLS Cup Playoffs, though the path to get there was by no means straight forward.

The club opened the season with a 2-1-9 record, including a 10-game unbeaten streak, but still found themselves near the bottom of the Western Conference standings. However, a home win over Houston in late June kick started the Galaxy's season and they went on to finish 10-3-3 over the second half of the year. A late season 1-0 win over Chicago saw the club move into first place in the Western Conference for the first time in 15 months and they held that position until the end of the season, finishing the regular season in first place for the first time since 2002.

Perhaps the biggest key in the club's turnaround was a new look defense led by new acquisitions such as Gregg Berhalter, Todd Dunivant, Donovan Ricketts and 2009 MLS Rookie of the Year Omar Gonzalez, that allowed just 31 goals on the season. That figure was 31 fewer than they'd allowed in 2008, setting a new MLS record for the biggest defensive improvement.

With that group taking care of the defensive responsibilities, Landon Donovan was given a free reign to lead the LA attack and did just that. He finished the season with 12 goals and six assists, despite missing a month while at the FIFA Confederations Cup in South Africa, and was named the MLS MVP for the first time in his career. Shortly after Donovan returned from South Africa, the Galaxy were further bolstered by the return of David Beckham from a loan spell with AC Milan. Those two, along with Edson Buddle, who finished second on the team with five goals despite missing much of the season through injury, paced the Galaxy attack and terrified opposing defenders over the second half of the season.



The Galaxy opened the postseason with the Battle for Los Angeles against Chivas USA in their Western Conference Semifinal Series. A 2-2 draw in the first leg set the stage for a decisive second leg in which Donovan converted a second half penalty kick in front of a capacity crowd at The Home Depot Center, giving LA a 1-0 win and eliminating their rivals from the playoffs.

All that was left to stand between the Galaxy and a record sixth trip to MLS Cup was the Houston Dynamo. The 90 minutes of regulation (which included two delays for the stadium lights going out) was not enough to decide a winner as the game remained scoreless. Late in the first half of extra time, Gregg Berhalter scored his first-ever goal for the club to put LA in front. Donovan added a penalty kick, his 17th career postseason goal, making him the all-time leader in MLS playoff goals, late on to seal a 2-0 win for the Galaxy and send the club back to MLS Cup.

However, the resurgence would end there as the Galaxy fell on penalty kicks on a cold, wet night at Qwest Field in Seattle. Mike Magee scored just before halftime to give LA a 1-0 lead, but after the break things turned sour. Former Galaxy forward Robbie Findley scored to tie the game at 1-1 and goalkeeper Donovan Ricketts suffered a broken hand, forcing him to exit the game. Omar Gonzalez would also have to go off because of an injury before the game went to extra time. After 30 minutes of scoreless extra time, RSL would be crowned champions of MLS, winning 5-4 on penalty kick.

Spurred on by the disappointment of 2009, the Galaxy flew out of the gates in 2010, going undefeated in their first 12 games of the season with a 10-0-2 record. Edson Buddle was the key to that hot start, scoring nine of the club's first 10 goals on the year and earning a spot on the U.S. squad that went to South Africa for the World Cup.

But despite losing Buddle and captain Landon Donovan, who finished with a career-high 16 assists, for six weeks during the season, the Galaxy did not miss a beat thanks in large to their defense. Again led by Donovan Ricketts, who would be named the MLS Goalkeeper of the Year, the Galaxy allowed just seven goals over the first half of the season.

However, despite the July return of Buddle and Donovan, as well as the return from injury of David Beckham in September, the Galaxy were unable to match their results from the first half of the season in the second half.

They were however, able to maintain first place in the Western Conference all season long and claimed their first Supporters' Shield since 2002.

Bruce Arena's squad easily dispatched the Seattle Sounders FC in their Western Conference Semifinal Series, winning 1-0 in Seattle behind an Edson Buddle wonder goal and then claiming a 2-1 home win in the return leg for a 3-1 series win. That set up a matchup with FC Dallas at The Home Depot Center in the Western Conference Championship, with a berth in MLS Cup on the line.

The Galaxy came out flying on the night, only to be stymied by Kevin Hartman in the Dallas goal. Against the run of play, David Ferreira gave Dallas a 1-0 lead midway through the first half, shocking the home fans. Dallas would add two more in the second half, claiming a 3-0 win and abruptly ending the Galaxy season.



While the 2010 season, could be best

described as a roller coaster, given the club's flying start and up and down finish, the 2011 campaign was a model of consistency. The club marched through the season, winning a second straight Supporters' Shield by going 19-5-10 for 67 points, which were the second most in MLS history.

David Beckham, Landon Donovan and Omar Gonzalez each earned spots on the All-Star Team and MLS Best XI with Sean Franklin and Juninho joining that trio on the All-Star Team and Todd Dunivant rounding out the club's Best XI quartet. Donovan Ricketts continued is sensational form, only to see injuries limit his availability. In his stead, Josh Saunders proved to be equally capable and struck his claim as one of the best goalkeepers in MLS.

The final piece of the championship puzzle arrived in mid-August with the signing of Ireland captain Robbie Keane. Despite missing a handful of games because of injury and international duty, the former Premier League legend added another element to the LA attack and helped the club win their group in the CONCACAF Champions League for the first time and repeat as Supporters' Shield winners.

The Galaxy continued that form into the postseason where they won all four of their games to win their first MLS Cup since 2005. After dispatching New York 3-1 on aggregate in the Conference Semifinal Series, thanks in large to a pair of Mike Magee goals, the Galaxy met with Real Salt Lake in the Western Conference Championship. Just as they had in MLS Cup 2009, the Galaxy opened up a 1-0 lead, only to see RSL equalize at 1-1. However, Magee came to the rescue again, scoring early in the second half to give his side a 2-1 lead before Keane rounded out the scoring in a 3-1 win, which set up a meeting with Houston at The Home Depot Center for MLS Cup.

Bruce Arena's team dominated the final, rarely allowing their opponents a look at goal. But despite creating a number of wonderful chances, LA could not break the deadlock until the 72nd minute. An A.J. DeLaGarza clearance was flicked on by Beckham, into the path of Keane, who cut past one defender and played a ball behind the Dynamo defense for Donovan, who clipped the ball past Tally Holl in just inside the far post to give his team a 1-0 win, starting the celebrations of more than 30,000 fans in Carson and providing the perfect ending to a near-perfect season.

Honors

Regular Season Western Conference Champions: 1996, 1998, 2001, 2002, 2009, 2010, 2011

Western Conference Champions: 1996, 1999, 2005, 2009, 2011

Supporters' Shield: 1998, 2002, 2010, 2011 MLS Cup Champions: 2002, 2005, 2011

Lamar Hunt U.S. Open Cup Champions: 2001, 2005 CONCACAF Champions Cup Winners: 2000











AEG is one of the leading sports and entertainment presenters in the world. AEG, a wholly owned subsidiary of the Anschutz Company, owns, controls or is affiliated with a collection of companies including over 100 of the world's preeminent facilities such as STAPLES Center (Los Angeles, CA), Sprint Center (Kansas City, MO), Citizen's Business Bank Arena (Ontario, CA), The Rose Garden (Portland, OR), WaMu Theatre (Seattle, WA), American Airlines Arena (Miami), Best Buy Theater (Times Square, NY), Verizon Theatre (Grand Prairie, TX), Colosseum at Caesars Palace (Las Vegas, NY), Target Center (Minneapolis, MN), Allphones Arena (Sydney, AU), MasterCard Center (Beijing, China), Ahoy Arena (Rotterdam), Ericsson Globe Arenas (Stockholm), Qarna National Convention Centre (Doha), O2 World Hamburg (Hamburg), O2 World (Berlin) and The O2, a 28-acre development located in the eastern part of London along the Thames River which includes a 20,000-seat arena and over 650,000 sf of leisure and entertainment use which are all part of the portfolio of AEG Facilities; AEG Merchandising, a multi-faceted merchandising company; and AEG Global Partnerships, responsible for worldwide sales and servicing of sponsorships naming rights and other strategic partnerships.

In addition, AEG developed and operates The Home Depot Center, a \$150 million national training center located on the campus of California State University, Dominguez Hills in Carson, CA which is an Official U.S. Olympic Training Site and features elite facilities for soccer, tennis, track & field, track cycling, boxing, lacrosse, rugby, football and other sports, as well as concerts and family shows, and is home to MLS Champion Los Angeles Galaxy and Chivas USA MLS franchises. In May 2012, AEG will open Houston's BBVA Compass Stadium as the home field of the Houston Dynamo while hosting a roster of concerts and special events. The company is also spearheading the development of Farmers Field, a 72,000-seat stadium and Event Center in downtown Los Angeles designed to host an NFL franchise, conventions and special events.

Franchises including the Los Angeles Kings (NHL), Manchester Monarchs (AHL), Reading Royals (ECHL), Houston Dynamo & Los Angeles Galaxy (MLS), two hockey franchises in Europe as well as the Hammarby (Sweden) Futbol Club and management of privately held shares of the Los Angeles Lakers along with events such as the Amgen Tour of California cycling road race, the Bay to Breakers foot race and an ongoing schedule of soccer exhibitions in the United States featuring the most popular international teams are part of the portfolio of AEG Sports.

AEG Live, the live-entertainment division of Los Angeles-based AEG, is dedicated to all aspects of live contemporary music performance. AEG Live is comprised of touring, festival, exhibition, broadcast, merchandise and special event divisions, fifteen regional offices and owns, operates or exclusively books thirty five state-of-the-art venues. The current and recent concert tour roster includes artists such as Taylor Swift, The Black Eyed Peas, Bon Jovi, Usher, Carrie Underwood, Daughtry, Justin Bieber, Leonard Cohen, Wisin & Yandel, Kenny Chesney, Plnk and Paul McCartney. The company is also currently producing productions including Cher at The Colosseum at Caesars Palace, Supernatural Santana: A Trip Through the Hits at The Joint at Hard Rock Hotel & Casino in Las Vegas. The division's exhibition portfolio boasts the most successful exhibition of all time, Tutankhamun and the Golden Age of the Pharaohs, which has attracted more than 7 million visitors since 2005. AEG Live is also the largest producer of music festivals in North America from the critically acclaimed Coachella Music & Arts Festival to Stagecoach and New Orleans Jazz & Heritage Festival.

AEG directed the overall creation and development of L.A. LIVE, the 4 million square foot / \$2.5 billion downtown Los Angeles sports, residential & entertainment district featuring venues such as Nokia Theatre L.A. LIVE, Club Nokia and The Conga Room; the GRAMMY Museum, saluting the history of music and the genre's best know awards show; a 54-story, 1001-room convention "headquarters" destination (featuring The Ritz-Carlton and JW Marriott hotels and 224 luxury condominiums – The Residences at The Ritz-Carlton – all in a single tower), Regal Cinemas L.A. LIVE Stadium 14 movie theatre, "broadcast" facilities for ESPN, along with entertainment, restaurant and office space making it the region's most active 'live content and event campus.'

In 2010, AEG launched its AEG 1EARTH environmental program with the announcement of 2020 environmental goals and the release of the industry's first sustainability report while in 2011, AEG introduced axs Ticketing, the first phase of its new entertainment platform serving as the company's primary consumer brand which will also feature a mobile service as well as a video content service now in development.

Contact: Michael Roth, V.P., Communications
(213) 742-7155 – mroth@aegworldwide.com
For more information on AEG, visit: www.aegworldwide.com



CHRIS MCGOWAN Chief Operating Officer

A longtime executive with the NHL's Los Angeles Kings and AEG, Chris McGowan enters his first season as the Galaxy's Chief Operating Officer. McGowan, who is also the Kings' COO, was added to the Galaxy staff in February 2012. With the Galaxy, McGowan will oversee all of the club's day-to-day business operations and all aspects of the Galaxy front office, including sales and service, marketing, communications, broadcasting, community relations, sponsorship and game entertainment.

After first joining the Kings as an Account Executive in 1996, McGowan has developed an extensive background in the sales and marketing of sports and entertainment by working on a variety of large-scale events. He managed the Premium Seating (Luxury Suite and Club Seat) sales efforts for all of AEG's venues in Southern California including The Home Depot Center, STAPLES Center and NOKIA Theater. Under McGowan's leadership each of those venues set industry records for premium seating revenue. As the Senior Vice President for Sales and Marketing for AEG from 2003-2007, McGowan was responsible for sales and mar-

keting efforts for many of AEG's Southern Californian properties, including the Kings, Los Angeles Riptide (Major League Lacrosse), AVP Southern California, WTA Tour Championships (Tennis), East West Bank Classic (Tennis), UCI Track Cycling at the ADT Event Center, Amgen Tour of California (Cycling), world championship Boxing matches at STAPLES Center and The Home Depot Center, U.S. Track & Field Championships, adidas Track Classic and more. Additionally, McGowan worked on several special events including the Grammy's, Latin Grammy's, Rose Bowl, concerts, awards shows, family shows and the King Tut exhibit tour.

In addition to his role with the Galaxy, McGowan, is in the fifth season as the Los Angeles Kings' Chief Operating Officer after previously holding the title of Senior Vice President, Business Operations/Chief Marketing Officer. A native of Carlisle, Pa., McGowan manages the various business departments of the Kings organization and is responsible for club revenues.

His responsibilities with the Kings include developing strategies to grow the Kings' fan base and enhance the fan experience. Other areas of responsibility include ticket sales and service, ticket operations, marketing and advertising, branding initiatives, digital, game presentation, communications, broadcasting, fan development, community relations and human resources. McGowan is also actively involved in sponsorship sales and service efforts for the team. Additionally, he oversees all out-of-market preseason games including international games in Salzburg, Austria and London, England, Berlin, Germany, Hamburg, Germany and Stockholm, Sweden. In addition to those games, the Kings have also played a number of preseason games in the U.S., with the team playing games in Kansas City, Salt Lake City, Ontario, Calif. and Las Vegas, with the popular Frozen Fury game that was played for the 14th season in October.

McGowan is also a contact and liaison with the NHL for business related matters. His efforts played an important role in the Kings being awarded the 2010 NHL Entry Draft that was hosted at STAPLES Center. McGowan also assists in the management and operations of the Toyota Sports Center.

A 1996 graduate of the University of Delaware, McGowan is active in the Southern California community where he currently serves on the Board of Directors for the Kings Care Foundation and the Kings Alumni Association. He is an Advisory Board Member of the Baylor University Sports, Sponsorship, and Sales Program and serves on the Advisory Board of Team Primetime, a local non-profit program providing intervention programs that combine academics, athletics, leadership training and arts for at-risk children in the Los Angeles area.







CHRIS KLEIN Vice President

After a standout 12-year career in MLS that saw him win MLS Cup in 2000 and set new MLS records for most consecutive games started and games played, Chris Klein retired from the game following the 2010 MLS season to become the Galaxy's Senior Director of the LA Galaxy Academy. He was officially named to that position in December 2010, before becoming a Vice President for the club in February 2012.

In his new role, Klein, will help arrange and organize the international friendlies that the Galaxy play each year while also serving as the club's lead on all MLS and community development related matters. Additionally, the St. Louis, Mo. native will continue to oversee the long-term financial and technical plan for the Academy, while building a strong presence in the local soccer community. Klein, who also sits on the board of the Hammarby Football Club in Sweden, representing AEG, a part owner of the club, is also in charge of developing and improving the Academy's training facilities and programs, coaching staff and recruitment

A four-time All-Star in MLS, Klein ranks fifth in league history with 333 career games played as a member of the Kansas City Wizards. Real Salt Lake and the Galaxy, who he joined in June 2007. In his time with the Galaxy, Klein appeared in more than 100 games in all competitions, scoring five times and adding 15 assists.

The 36-year-old, who holds his USSF "B" coaching license, began his MLS career in 1998 when he was selected by the Kansas City Wizards in the first round (4th overall) of the MLS College Draft. In eight years with the Wizards, Klein helped the club win their first MLS Cup in 2000, assisting on Miklos Molnar's game-winning goal as the Wizards defeated Chicago 1-0. An All-Star every year from 2002-05, Klein scored 39 goals and added 45 assists in his time with the club, while also helping them win the 2004 Lamar Hunt U.S. Open Cup. Klein is the only player in MLS history to win the league's Comeback Player of the Year award twice. doing so in 2002 and 2005 after twice recovering from serious knee injuries.

Prior to the start of the 2006 season, Klein was traded to Real Salt Lake, where he had eight goals and nine assists in 43 games for the club. He was on the move once again in June 2007 when he was acquired by the Galaxy in exchange for Robbie Findley and Nathan Sturgis.

Klein immediately established himself as one of the most reliable players in the Galaxy squad as he went on to set MLS records for consecutive games started (118) and games played (141) that still stand today. In 94 regular season appearances for the club, Klein had two goals and 15 assists, while adding a pair of goals in the 2007 SuperLiga. The second of these goals cemented his place in club lore, as his bicycle kick in the final seconds of second half stoppage time in the SuperLiga Final, tied the game at 1-1 and sent the match to extra time.

In addition to his play in MLS, Klein earned 22 caps with the U.S. National Team, scoring five goals and adding three assists. He made his international debut in a 2-0 win over Mexico on 10/25/2000 at the Rose Bowl and scored his first goal for the U.S. in his eighth appearance, a 4-0 win over Canada in January 2003. He two goals and two assists in six games for the U.S. in 2006, making his final appearance for his country in March of that year.

Klein played his college soccer at Indiana University, playing in 88 games during his four years with the Hoosiers. He finished his college career with 19 goals and 18 assists and led his team to the NCAA Tournament four times, including a berth in the College Cup Final in 1994 where they lost to Bruce Arena's University of Virginia.

The Home Depot Center 18400 Avalon Blvd., Suite 200 Carson, CA 90746

Main Phone Number: (310) 630-2200 Main FAX Number: (310) 630-2250 Ticket Information: 1-877-3-GALAXY www.lagalaxy.com • www.lagalaxyfutbol.com

$\subset A R A$			
EAM	U		

Investor and Operator	
Chief Operating Officer	
Vice President	Chris Klein

-	V	MIII	I CIV	KAII	V	3	IAFF	

ADMINISTRATIVE STAFF	
Senior Manager, Communications	Justin Pearson
Coordinator, Communications	Jaime Cardenas
Video Editor	
Director, Community Development/LA Galaxy Foundation	
Director, Corporate Partnerships - AEG Global Partnerships	Sabrina Higdon
Senior Account Executive Partnership Activation	
	Lisa Bregman
	Lisa Hayward
	Lori Nevares
	Lisa Rollins
	Bryan Arquello
	Veronica Martinez
	Tim Martin
	Heather Pease
	Matt Rousso
Associate Manager, Group Ticket Sales	Sid Patel
Account Executive, Group Ticket Sales	Patrick Anderson, Krystal Arce, Phillip Berredo, Steven Herman
	Alex Kukich, Rvan Loza, Matt Maulit, Rachel Valadez, Eugene Wu
Senior Account Executive, Season Ticket Sales	Bill Armistead
Account Executive, Season Ticket Sales	Gina Brewer, Nick Lamb, Stuart Morrow
•	Sergio Pertiballi, Danny Sanchez, Robert Spain
Manager, Ticket Operations	Maria Vega
Coordinator, Ticket Operations	David Cach, Jesus Lazcano
	Joanna Chavez, Ashley Schamu, Kristen Shelbourne
Fan Development Representative	
Administrator, LA Galaxy Academy	
	German Alegria and Robert Mora

TEAM INFORMATION

Ocheral Manager and Freda Coden	
Associate Head Coach	
Assistant Coach/Reserve Team Head Coach	Curt Onalfo
Assistant Coach.	
Goalkeeper Coach	
Director of Soccer Operations	
Head Athletic Trainer	
Assistant Athletic Trainer	
Team Chiropractor/Active Release Specialist	
Strength and Conditioning Coach	 Athletes' Performance
Equipment Manager	Raul Vargas
Equipment Coordinator	Rafael Verdin
Equipment Coordinator	
Director, Team Administration	
Team Administrator	
Team Doctors	
Medical Staff	
Official Training Center	
Public Address Announcer	
Founded	
Home Field	
Capacity	27,000
Field Dimensions	120 yards X 75 yards
Conference	Western
Team Colors Collegia	
Galaxy Television	
Time Warner Cable Depor	tos and KWHY (Spanish)
English Announcers	
Spanish Announcers	
Galaxy Radio.	
ESPN Deportes 13	30 AM KWKW (Spanish)
English Announcers	
Callinda Assessment	and an America de America

 Spanish Announcers
 Rolando Gonzalez, Armando Aguayo

 Press Box Phone
 (310) 630-2282

 Eaam Hotel
 Torrance Marriott: (310) 316-3636





GERMAN ALEGRIA



PATRICK ANDERSON Account Executive **Group Ticket Sales**



AARON ARAK



KRYSTAL ARCE Account Executive. **Group Ticket Sales**



BRYAN ARGUELLO



Ticket Sales



VERONICA MARTINEZ Office Manager/ Executive Assistant



MATT MAULIT **Group Ticket Sales**





Season Ticket Sales



BILL ARMISTEAD Senior Account Executive,



Senior Account Executive, Partnership Activation



Account Executive, **Group Ticket Sales**



LISA BREGMAN Manager, Digital Content



DAVID CACH **Ticket Operations**



SID PATEL Associate Manager Group Ticket Sales



HEATHER PEASE Season Ticket Sales



Senior Manager,



Manager, Database and Analytics



MARTHA ROMERO Director,



Coordinator Communications



DANIEL CERWINSKE Senior Account Executive



JOANNA CHAVEZ Service Executive



PAOLO FERRARI Video Editor



CRAIG HARRINGTON LA Galaxy Academy



MATT ROUSSO Group Ticket Sales



DANNY SANCHEZ Account Executive, Season Ticket Sales



ASHLEY SCHAMU Service Executive



Coordinator. Community Development



SHELBOURNE Service Executive



Account Executive. **Group Ticket Sales**



LISA HAYWARD New Media Producer



GLORIA KING Director, Community Development/LA Galaxy



ALEX KUKICH Account Executive. **Group Ticket Sales**



NICK LAMB Account Executive. Season Ticket Sales



Director, Special Projects



ROBERT SPAIN Account Executive. Season Ticket Sales



RACHEL VALADEZ Account Executive. Group Ticket Sales



MARIA VEGA Manager, Ticket Operations



EUGENE WU Account Executive, Group Ticket Sales



JESUS LAZCANO Coordinator, **Ticket Operations**



RYAN LOZA Account Executive, Group Ticket Sales



Senior Manager, Ticket Sales



AMY ZISKIN Partnership Activation

Marketing and Broadcast

13

14

COMMUNITY DEVELOPMENT



The LA Galaxy and their charitable arm, the Los Angeles Galaxy Foundation, are dedicated to giving back to the community in which we live and work. The Los Angeles Galaxy Foundation, a 501(c)(3) non-profit organization, strives to support and create educational, health and recreational activities and programs for children, with a specific focus on aiding disadvantaged and at-risk youth. Through the involvement of our players, coaching and front office and support of our fans, we seek to make a positive impact on and off the field.



Highlighting these efforts are:



The Galaxy Drive Series is a community initiative where the Galaxy's Community DRIVE SERIES Development department conducts food, clothing, equipment and school supplies drives aimed at assisting Los Angeles area youth and local non-profit organizations.

2012 GALAXY DRIVE SERIES DATES:

July 21		 	Equipment Drive
August 26		 	School Supplies Drive
September	16	 	Food Drive
October 6.		 	Clothing Drive

LITERACY INITIATIVES

The LA Galaxy's literacy initiatives are designed to deliver positive messages about the fun and value of reading to children and families. The Galaxy seek to integrate the sport of soccer and our staff and players into activities that help to promote a life-long love of reading. Galaxy players and staff make visits to local libraries and schools to conduct readings in their efforts to reinforce the importance of literacy.



STAR STUDENT PROGRAM

The Star Student Program is designed to reward middle school students for their hard work, exemplary academic efforts, and school attendance. During the 2012 Major League Soccer season, two middle school students will be recognized at each LA Galaxy home game.



HOSPITAL VISITS

Throughout the season, LA Galaxy players visit children's hospitals and wards to brighten the days of very special patients during their stay. Children receive autographs and other Galaxy memorabilia from the players.

DONATIONS AND PLAYER APPEARANCES

Through donations and appearances, the LA Galaxy are committed to supporting programs and non-profit organizations that make a positive impact in the community, assist children and grow the sport of soccer.



READING GARDEN

In its effort to promote the importance of education, the Los Angeles Galaxy Foundation partners with The Home Depot Center Charitable Foundation and The Home Depot to build Reading Gardens at local schools. The Reading Gardens are one of the ways the Foundation seeks to encourage children and teachers to strive for excellence.

FOUNDATIONS' FEAST

Each Thanksgiving, the Los Angeles Galaxy Foundation and The Home Depot Center Charitable Foundation partner to host the annual Foundations' Feast. The foundations serve 250 disadvantaged children and families in need from local non-profit organizations to a Thanksgiving dinner. The children are given goodie bags, participate in arts and crafts, and meet Galaxy players and coaches.

HOLIDAY ASSIST PROGRAM

The Galaxy Foundation makes the holidays special for deserving children through its Holiday Assist Program. Each December, the Galaxy Foundation "adopts" children and families in need youth and provides each person with much-needed clothing, shoes and holiday presents as well as visits patients at local children's hospitals. LA Galaxy players make a special appearance to spend time with the children and families.



KICKS FOR KIDS

Through the Kicks for Kids program, the Galaxy Foundation facilitates the distribution of tickets purchased by Galaxy Season Ticket Holders, corporate sponsors, and civic-minded businesses and individuals to local charities and youth organizations who have demonstrated need. The Kicks for Kids program aims to provide children, who would not otherwise have the resources, the opportunity



to attend a Galaxy home game. Additionally, the program seeks to recognize children for their hard work or achievement, such as improving grades in the classroom, improving behavior, etc.

With the support of its Community Partners, the Galaxy Foundation will continue to give children the chance to experience Major Leggue Soccer.

FUNDRAISERS

In order to support its charitable programs and endeavors, the Galaxy Foundation hosts several fundraising events throughout the year, including Gameday auctions, and annual Equipment Sale, How Suite It Is! Wine and Champagne Tasting, Day on the Links Golf Tournament, and Jersey-Off-the-Back Auction. Galaxy Foundation events and fundraisers feature the support and participation of the Galaxy players and coaches

For more information or to make online donations, please visit: lagalaxy.com/foundation











2012 CALENDAR OF EVENTS



Copa LA - May 26-28 Ab Brown Sports Complex in Riverside

COPA LA returns for its eleventh season as one of the top Hispanic youth soccer tournaments in Southern California. A record of more than 15,000 people attended the three-day tournament in 2011, with even more teams and fans expected this season. The registration costs for the teams to participate have always stayed almost half the cost of similar run tournaments thanks to the commitment from the Galaxy and sponsors.

LA GALAXY CAMPS





Galaxy Youth Soccer Fantasy Camp: Summer 2012 (July 1-5) Galaxy Adult Soccer Fantasy Camp: December 2012

Something for the young and old alike, the camps are held at The Home Depot Center, where campers receive expert instruction from some of the greatest coaches and players to have ever represented the Galaxy. Participants use the same training fields and locker rooms and enjoy the same meals, recreational facilities, and share the same rooms as the Galaxy players. The experience is highlighted by guest appearances from past and present soccer stars that interact and answer questions from campers while also participating in on field demonstrations. Along with increased skills and a new-found respect for those who play the game, campers will take home a lifetime of memories after attending the Galaxy Fantasy Camp.

Some of the highlights from previous camps include:

- Galaxy uniform with your name and number
- Play & train at The Home Depot Center's state-of-the-art facilities
- Access to the locker and fitness rooms
- Lunch with alumni coaching staff, players
- Galaxy Fantasy Camp gift bag



Galaxy Youth Soccer Camps: Summer and December 2012

The LA Galaxy soccer camps program is designed to help soccer players of all levels to have fun while learning new skills that will help them reach their soccer goals. The Galaxy camps coaching staff works with participants in all facets of the game and each person comes away with a new-found respect of playing soccer and learning the techniques and tactics that will enable them to become better individual and

Galaxy Youth Team Tours

LA Galaxy Elite Soccer Camps: Summer 2012 (June-August)

The Galaxy also conduct great team training camps for high schools and clubs from Southern California, as well as teams travelling from out of state and from around the world. These camps are designed for strong, competitive teams and players. The Galaxy use coaches from local college soccer teams as well as the LA Galaxy Academy to put the players into a professional environment with lectures, technical and tactical training that is the best in the country has to offer.

LA GALAXY CLINIC SERIES



The LA Galaxy and their generous sponsors provide six free soccer clinics in the community's of Southern California on a monthly basis. A Galaxy staff coach provides skills training to the participants and current Galaxy players interact and talk with the kids about the importance of having fun while playing soccer.

For more information on all of these events, please visit: lagalaxy.com/youth



The Home Depot Center is a 125-acre, \$150 million development in Carson, featuring state-of-the art stadiums and facilities for soccer, tennis, track & field, cycling, lacrosse, rugby, volleyball, baseball, softball, basketball and other sports. Designated as an "Official U.S. Olympic Training Site," The Home Depot Center is the nation's most complete training facility for Olympic, amateur and professional athletes.

Created around a 27,000-seat soccer stadium, 8,000-seat tennis stadium, 10,000-seat track & field facility and a 2,450-seat indoor velodrome, the complex is located on the campus of California State University, Dominguez Hills. The Home Depot Center is home to Major League Soccer's LA Galaxy and Chivas USA. In addition, the site is the U.S. Soccer Federation's (USSF) national team training headquarters and the location of the United States Tennis Association's (USTA) USA High Performance National Training Center. The development is also designated as an official training site for USA Cycling and USA Track & Field.

Since opening on June 1, 2003, with the inaugural Home Depot Track & Field Invitational, The Home Depot Center has hosted some of the finest national and international competitions in the world. In the facility's first year of operation, it hosted the 2003 MLS All-Star Game, 2003 MLS Cup game and the 2003 FIFA Women's World Cup championship match. Since then, The Home Depot Center has hosted major soccer tournaments and matches, including the qualifying for the prestigious Copa Libertadores – InterLiga, SuperLiga, CONCACAF Men's & Women's Gold Cup matches, the World Series of Football and the annual Super Clásico, featuring Los Angeles' intra-city rivalry, the LA Galaxy versus Chivas USA. The Home Depot Center hosted the LA Women's Tennis Championships presented by Herbalife, a Premier Sony Ericsson WTA Tour event, showcasing tennis' most elite female athletes, from 2004 to 2009. The facility is also home to the nation's premier indoor velodrome and hosted the UCI Track Cycling World Cup Classics 2005—2007, and, in 2005, hosted the World Championships. Across three disciplines – soccer, tennis, cycling – more than 45 U.S. athletes who competed in the 2008 Beijing Olympics trained at The Home Depot Center in preparation for the Games, and more than 250 train annually at the facility.

The Home Depot Center's commitment to athletics and training also extends to the surrounding communities. Tennis courts, soccer training fields and a three-mile jogging trail with 12 fitness stations around the perimeter of the development is available to local residents as well as other facilities and amenities. Through foundations established by AEG-operated entities such as the Galaxy, the Los Angeles Kings (NHL) and STAPLES Center, more than \$5 million has been pledged to community organizations in the last seven years, including new donations targeting the local Carson community established by The Home Depot Center Charitable Foundation.

The Home Depot Center is southern California's legacy to sports, building character through competition.

Media Contact: Alison Groendal Salcedo, Director of Communications (310) 630-2032 asalcedo@homedepotcenter.com More Information: www.homedepotcenter.com







CAL STATE DOMIGUEZ HILLS

California State University, Dominguez Hills, named "the most diverse campus in the West" by U.S. News & World Report, is located in the city of Carson, minutes from Downtown Los Angeles. Founded in 1960, it now serves approximately 13,000 students primarily from the South Los Angeles/South Bay communities of Southern California, CSUDH offers a wide choice of bachelor's and master's degree programs and, through its School of Education, provides the highest percentage of graduates earning state teaching credentials in the CSU system.

Also, CSUDH is a nationwide leader in distance learning programs, having been featured on National Public Radio's "Morning Edition." CSUDH produces more live TV programming than any other CSU. And, the university was the first accredited university in the nation to design an academic degree for the Internet, the Master of Science in Quality Assurance, which remains the only one of two MSQA programs offered in California. Additionally, CSUDH is noted for its minority science education programs, which partner with area research institutions to provide real-world laboratory experience and the impetus for seeking careers in the sciences. In the School of Health, the Division of Nursing offers advanced education for registered nurses, the largest nursing program in the West, reaching statewide and nationwide through Cable TV.

CSUDH is committed to its students, the urban community in which it is located, and the concept that higher education is not an endeavor in which only a few, for economic or social reasons, can be productive participants. Such an ethnically and culturally diverse student population reflects the changing face of America and provides CSUDH students a rich educational experience to prepare them for the business and cultural world of the 21st century

1000 East Victoria Street, Carson, California 90747 - (310) 243-3300

CARSON. CALIFORNIA

In 1782, the area now known as the city of Carson, California, was founded by Spanish soldier Juan Jose Dominguez. When Dominquez retired from military service in that year, the governor rewarded him with the first land grant in the history of California, a vast expanse of some 75,000 acres. This territory, named Rancho San Pedro, stretched from the Los Angeles River all the way west to the Pacific Ocean, encompassing what today would be the cities of Carson, Torrance, Redondo Beach, Lomita, Wilmington, and parts of San Pedro.

After suffering decades of neglect as an unincorporated part of Los Angeles County, the citizens of Carson went to the polls on February 6, 1968 to vote on whether to officially incorporate their community as an independent city. Almost 10,000 of the 17,531 registered voters in Carson cast a vote on that February morning. When the ballots were counted, the vote was 6,301 to 3,834 in favor of incorporation. Thus was the City of Carson born, the eighth-largest city in Los Angeles County.

Today, Carson is a vibrant city of approximately 90,000 people. Economic development has been a major goal for Carson over the last 35 years. The 1984 Los Angeles Olympics helped the city on its way by building a velodrome in Carson and staging the cycling events there. Although that velodrome is no longer in existence, a new one was built locally as part of the Home Depot Center complex on the campus of Cal State - Dominguez Hills.

THE HOME DEPOT CENTER - Vital Statistics

The Home Depot Center Campus of California State University, Dominguez Hills 18400 Avalon Blvd. • Carson, CA 90746

Web site: www.homedepotcenter.com

.310-630-2000 info@homedepotcenter.com Box Office: ..310-630-2020 877-3-GALAXY (LA Galaxy tickets only) 877-CHIVAS-1 (CD Chivas USA tickets only) Parking Hotline: .310-630-2060 (English) 310-630-2061 (Spanish) **Guest Services Hotline:** .310-630-2055 .Alison Salcedo. Media Inquiries: Director of Communications 310-630-2032 e-mail to: asalcedo@homedepotcenter.com

Facilities

Soccer Stadium – 27,000 capacity
Tennis and Boxing Stadium – 8,000 capacity Track & Field facility – 10,000 permanent seats (up to 20,000 capacity) The Home Depot Center Velodrome – indoor velodrome – 2,450 capacity 2 indoor basketball courts. 5 indoor volleyball courts 1 indoor state-of-the-art fitness center; 1 indoor/outdoor fitness facility and turf field 18 tennis courts (14 hard courts: 4 clay courts) 10 soccer training fields (including two artificial surface fields) Three-mile jogging trail with 12 fitness stations around the perimeter of facility The American Express Stadium Club restaurant (10,000 sq. ft. space overlooking the Soccer Stadium) **Home Teams & Tenants**

Los Angeles Galaxy (Major League Soccer)
Club Deportivo (CD) Chivas USA (Major League Soccer) U.S. Soccer Federation (USSF) -National Team training headquarter

United States Tennis Association (USTA) -USTA Player Development/High Performance Training Center
USA Cycling – National team training headquarters

Event Facilities
Two-level support building of 144,000 sq. ft. including the following shared facilities/amenities: 6 locker/dressing rooms

exclusive locker rooms each for the Los Angeles Galaxy, CD Chivas USA and the USSF

3,000 sq. ft. weight room • 2 training rooms • Laundry facilities Press facilities • Storage • Office space

Intersection of the 405, 110 and 91 Freeways in Carson, California Centrally located between Los Angeles International Airport (LAX) Downtown Los Angeles, Long Beach and the South Bay Communities (LAX/El Segundo/Manhattan Beach/Torrance), no more than 15 miles from each major city
On land owned by California State University, Dominguez Hills

Seating Soccer Stadium – 27,000 capacity 42 Luxury Suites plus 6 Event Suites 1,500 Luxury Seats

Tennis/Boxing Stadium – 8,000 permanent seats (expandable to 13,000) 19 Luxury Suites

Track & Field facility – 10,000 permanent seats (expandable to 20,000) The Home Depot Center Velodrome (indoor velodrome for cycling, two basketball courts and five volleyball courts) - 2,450 capacity


Fan Conveniences 17 refreshment stands

More than 256,000 hot dogs sold per season More than 114,000 bags of popcorn sold per season More than 147,000 bottled waters sold per season Most popular item at The Home Depot Center's refreshment stands: Sodas (more than 280,000 sold per season) 1,600 sq. ft. TEAM LA store featuring official Los Angeles and international team merchandise, apparel and equipment 160 television monitors

4,500 parking spaces added to 4,000 existing CSUDH parking spaces 10,000 sq. ft. American Express Stadium Club restaurant 300-person capacity indoor seating/150-person capacity outdoor seating available for private events

Features various championship trophies plus medallions of teams and sports federations associated with The Home Depot Center

Naming Rights Partner The Home Depot







Chad **Barrett**



Justin **Davies** Defender



A.J. DeLaGarza

David

Beckham





Andrew

Boyens

Landon Donovan Midfielder



Edson

Buddle

Todd **Dunivant** Defender





Paolo

Cardozo





Garcia Midfielder





Juninho



Midfielder



Bill

Gaudette

Robbie Keane



Bryan

Gaul

Defender

Dan Keat Midfielde



Omar

González

Defender

Leonardo Defender



Hector

Jimenez

Midfielder

Mike Magee



Defender

Jack McBean



Tommy Meyer Defender



Marcelo Sarvas



Brian Perk



Midfielder



Jose Villarreal

Noonan



Kenney Walker



GK

D

M

D

No. Player
1 Nick Noble

11

12

14

15

16 17

18 19 20

21

22 23

24 25 26

27

28

29

30

32

33

Todd Dunivant

Omar González Sean Franklin Bryan Jordan Robbie Keane

Marcelo Sarvas **Chad Barrett** Landon Donovan

Pat Noonan

Josh Saunders

Edson Buddle

Hector Jimenez

Adam Cristman Mike Magee

A.J. DeLaGarza

Tommy Meyer

Rafael Garcia Michael Stephens

Justin Davies

Kyle Nakazawa

Andrew Boyens

Paolo Cardozo

Jack McBean

Jose Villarreal

Kenney Walker

Dan Keat

Juninho

Leonardo David Beckham

Brian Perk

ALPHABETICAL ROSTER

Na	Player	Pos.	Ht.	Wt.	Birthdate	Hometown	College
9	Chad Barrett	FOS.	5-11	185	04/30/1985	Lake Oswego, Ore.	UCLA
23	David Beckham	M	6-1	170	05/02/1975	London, England	OCLA
29	Andrew Boyens	Ď	6-4	190	09/18/1983	Dunedin, New Zealand	New Mexico
14	Edson Buddle	F	6-1	185	05/21/1981	New Rochelle, N.Y.	State Fair C.C.
30	Paolo Cardozo	M	5-5	130	06/09/1989	Montevideo, Uruguay	State Fair C.C.
17	Adam Cristman	F	6-0	190	01/08/1985		Vincinia
27	Justin Davies	Ď	5-9	160	05/29/1988	Glen Allen, Va.	Virginia
20	A.J. DeLaGarza	D	5-9	150	11/04/1987	San Diego, Calif.	San Diego State
10	Landon Donovan	М	5-8	155	03/04/1982	Bryans Road, Md.	Maryland
2	Todd Dunivant			175		Redlands, Calif.	St (cd
5		D D	6-0 5-10	165	12/26/1980	Wheat Ridge, Colo.	Stanford
25	Sean Franklin				03/21/1985	Palmdale, Calif.	Cal State-Northridge
	Rafael Garcia	W	5-6	150 205	12/19/1988	Canoga Park, Calif.	Cal State-Northridge
38	Bill Gaudette	GK	6-2		09/14/1981	Hershey, Pa.	St. John's
35	Bryan Gaul	D	6-5	200	08/10/1989	Naperville, III.	Bradley
4	Omar González	D	6-5	205	10/11/1988	Dallas, Texas	Maryland
16	Hector Jimenez	M	5-9	140	11/03/1988	Bell Gardens, Calif.	California
6	Bryan Jordan	D	5-8	160	09/13/1985	Temple City, Calif.	Oregon State
19	Juninho	Μ	5-7	145	01/08/1989	San Jose dos Campos, Brazil	_
_ 7	Robbie Keane	F	5-9	160	07/08/1980	Dublin, Ireland	
15	Dan Keat	W	5-11	170	09/28/1987	Wellington, New Zealand	Dartmouth
22	Leonardo	D	6-2	185	02/05/1988	Sao Paulo, Brazil	_
18	Mike Magee	W	5-10	160	09/02/1984	Chicago, III.	_
32	Jack McBean	F	6-0	175	12/15/1994	Newport Beach, Calif.	
21	Tommy Meyer	D	6-2	175	03/20/1990	St. Louis, Mo.	Indiana
36	J.T. Murray	D	5-11	165	08/04/1988	Grove City, Ohio	Louisville
28	Kyle Nakazawa	M	5-11	165	03/16/1988	Palos Verdes Estates, Calif.	UCLA
1	Nick Noble	GK	6-4	200	09/01/1984	Damascus, Md.	West Virginia
-11	Pat Noonan	F	6-0	170	08/02/1980	Ballwin, Mo.	Indiana
24	Brian Perk	GK	5-11	175	07/21/1989	Rancho Santa Margarita, Calif.	UCLA
8	Marcelo Sarvas	M	5-10	155	10/16/1981	Sao Paulo, Brazil	_
12	Josh Saunders	GK	6-4	210	03/02/1981	Lake Forest, Calif.	California
26	Michael Stephens	М	5-9	155	04/03/1989	Naperville, III.	UCLA
33	Jose Villarreal	М	5-8	160	09/10/1993	Inglewood, Calif.	_
34	Kenney Walker	M	5-9	170	12/23/1988	Wickliffe, Ohio	Louisville

NUMERICAL ROSTER AND PRONUNCIATION GUIDE

Pronunciation

DUNN-uh-vint

keen sahr-VAS

HEE-men-ez

muh-gee iuh-NEEN-vo

del-ah-GAR-za

LAY-oh-nahr-DOE

nak-AH-zah-WAH

vill-uh-ree-ahl

boy-enz PAW-low car-DOH-zo

CRIST-men

Dublin, Iréland Sao Paulo, Brazil San Diego, Calif. Ontario, Calif. Ballwin, Mo. Grants Pass, Ore. White Plains, N.Y. Barnstaple, England Huntington Park Calif. Washington D.C. Chicago, Ill. San Jose dos Campos, Brazil Bryans Road, Md. St. Louis, Mo. Sao Paulo, Brazil London, England Rancho Sonta Margarita, Calif. Granada Hills, Calif. Hinsdale, Ill. Lawrence, Mass. Toronto FC (MLS) Bayer Leverkusen (GER) Bayer Leverkusen (GER) Bryar Louider (USL-1) Miami FC (CINCIACIATIO	A GOIDC
Newport Beach, Čalif. — Inglewood, Calif. — Cleveland, Ohio — Naperville, III. —	Charleston, W.Va. Wheat Ridge, Colo. Dallas, Texas Panorama City, Cali Pasadena, Calif. Dublin, Ireland Sao Paulo, Brazil San Diego, Calif. Ontario, Calif. Ballwin, Mo. Grants Pass, Ore. White Plains, N.Y. Barnstaple, England Huntington Park Ca Washington D.C. Chicago, Ill. San Jose dos Campe Bryans Road, Md. St. Louis, Mo. Sao Paulo, Brazil London, England Rancho Santa Marg Granada Hills, Calif Hinsdale, Ill. Lawrence, Mass. Torrance, Calif. Napier, New Zealan Montevideo, Urugue Newport Beach, Cal Inglewood, Calif. Cieveland, Ohio Naperville, Ill.	Ljungskile SK (SWE) Toronto FC (MLS)

Assistant Coach and Reserve Team Head Coach: Curt Onalfo Goalkeeper Coach: Ian Feuer Assistant Athletic Trainer: Kurt Andrews Strength and Conditioning Coach: Ben Yauss **Equipment Coordinator: Rafael Verdin** Team Administrator: Shant Kasparian



J.T.

Murray





Kyle Nakazawa

Josh Saunders Goalkeeper



Nick

Noble

Goalkeeper

Michael Stephens Midfielder





THE

22



Bruce Arena General Manager and Head Coach

The reigning MLS Coach of the Year, and three-time MLS Cup winner, Bruce Arena enters his fifth season with the Galaxy. One of the most successful head coaches in U.S. National Team history, Arena led the Galaxy to their third MLS Cup last season, becoming the first coach in MLS-history to win three championships. He was named General Manager and Head Coach of the Galaxy on August 18, 2008, becoming the seventh coach in club history. In his dual role, Arena oversees all of the club's soccer operations in addition his responsibilities in

Since joining the Galaxy, Arena has led the club to a 51-23-30 regular season record and a first place finish in the Western Conference each of the past three seasons, including the Supporters' Shield in 2010 and 2011. The 2009 and 2011 MLS Coach of the Year and a member of the National Soccer Hall of Fame, Arena completely re-hauled the club's roster prior to the start of the 2009 season, bringing in 16 new players while helping the Galaxy reach MLS Cup for the first time since 2005. Of the 34 players currently on the Galaxy roster, only five were with the club when Arena was hired, with one of those players, Edson Buddle, leaving the club in January 2011 before returning prior to the start of the 2012 campaign.

The all-time leader in wins amongst coaches in U.S. National Team history, Arena led the U.S. to the FIFA World Cup twice, including an historic quarterfinal berth in 2002 in Japan/Korea. Arena took over as head coach in November 1998 and was in charge for nearly eight years, collecting a 71-30-29 all-time record, while leading the U.S. to the CONCACAF Gold Cup title in 2002 and 2005, the 2000 Nike U.S. Cup championship, as well as a third place finish in the 1999 Confederations Cup in Mexico.

The 60-year-old has a career regular season record of 128-74-40 in MLS and a postseason mark of 22-6-4. His 128 career regular lar season wins are the second most in MLS history, while his 22 postseason wins are the most in league history, two more than Seattle's Sigi Schmid. The only coach in league history to win three championships, Arena is one of just two coaches, along with Schmid, to win both MLS Cup and the U.S. Open Cup.

Arena was the first coach in D.C. United history, joining the club for its inaugural season in 1996. He would spend three seasons with United, reaching MLS Cup three times, winning it twice, in addition to reaching the U.S. Open Cup Final twice and winning the tournament once. He also helped United become the first MLS team ever to win the CONCACAF Champions Cup and the Interamerican Cup, winning each in 1998.

After a slow start to their inaugural season, Arena helped re-vitalize United and led the club to a second place finish in the Eastern Conference. Then, after losing their first postseason game against the MetroStars, Arena and United won their next five games to win the inaugural MLS Cup, culminating with a 3-2 extra time win over the Galaxy in the rain at Foxboro Stadium.

Ten days later, United completed the "Double" by becoming the first MLS club ever to win the U.S. Open Cup, defeating the Rochester Rhinos 3-0

Arena followed up that performance a year later by being named the MLS Coach of the Year for the first time after leading United to the best record in MLS and a second MLS Cup championship in as many years, defeating the Colorado Rapids 2-1 at RFK Stadium

In 1998, his final season with United, Arena again led United to the Eastern Conference championship, finishing the regular season with the second best record in the league. But despite becoming the first MLS club to win the CONCACAF Champions Cup in August of that year and the Interamerican Cup, United fell in their bid for a third consecutive MLS Cup title, falling to the Chicago

Following the 2006 FIFA World Cup in Germany, Arena parted company with U.S. Soccer and returned to MLS when he was named the Sporting Director and Head Coach of the New York Red Bulls in August 2006. He spent a year and a half with the Red Bulls, compiling a 16-16-10 record while helping New York reach the postseason both years. He helped to develop young stars like Jozy Altidore and Dane Richards while also signing players like Juan Pablo Angel, who was a finalist for the MLS MVP award and the Newcomer of the Year Award in 2007.

Following a brief stint at the University of Puget Sound (1976), Arena was named the head coach at the University of Virginia, in 1978. He held that position for 18 years, helping the Cavaliers to five ACC Tournament Championships and five National Championships, including four in a row from 1991-1994.



Dave Sarachan **Associate Head Coach**

A two-time MLS Cup winning coach, Dave Sarachan enters his fifth season as the Galaxy's Associate Head Coach after being hired by the club on August 18, 2008, the same day that Bruce Arena was named the club's General Manger and Head Coach. This is the fourth time in his coaching career that Sarachan has worked with Arena, having previously served as his assistant at the University of Virginia (1984-1988), D.C. United (1998-1999) and with the U.S. National Team (2000-2002). An invaluable member of the Galaxy coaching staff, Sarachan has helped lead his teams to MLS Cup five times in his 11 seasons as a coach in MLS.

A veteran coach with experience in college soccer and MLS as well as with the U.S. National Team, Sarachan, 57, began his coaching career as an assistant at the University of Rochester (1976-77) and Cornell (1983) before joining Arena's staff at Virginia in 1984. After five years with the Cavaliers,

Sarachan returned to Cornell to become the school's head coach in 1989. In nine seasons with the Big Red, Sarachan compiled a 64-63-16 record, a pair of NCAA Tournament berths and an Ivy League Championship before moving to the professional game as an assistant coach with D.C. United.

After two seasons with United, during which he helped lead the club to an MLS Cup title in 1999, Sarachan joined forces once again with Arena, this time with the U.S. National Team. Sarachan helped the U.S. qualify for the 2002 FIFA World Cup in Japan/Korea where they had their best finish since 1930, reaching the Quarterfinals before losing to the tournament's eventual runner-up Germany.

Following the 2002 MLS season, Sarachan was named the head coach of the Chicago Fire, a position that he held for four and a half years, helping lead the Fire to the 2003 Supporters' Shield and that year's MLS Cup Final, while also winning the MLS Coach of the Year award that season. Sarachan also helped lead the Fire to a pair of U.S. Open Cup Championships in 2003 and 2006.

In his time with the Fire, Sarachan's teams had a record of 55-50-31 in regular season games and reached the postseason three times. Under his direction, the Fire never failed to at least reach the semifinals of the Lamar Hunt U.S. Open Cup, reaching the Final three times and winning the tournament twice.

Prior to joining the Galaxy in August 2008, Sarachan served as the Director of Scouting for the United States Soccer Federation's Developmental Academy Program, where he worked to help indentify many of the top young players throughout the nation.

A native of Rochester, N.Y., Sarachan is a graduate of Cornell University where he was an All-American soccer player, helping lead the Big Red to the NCAA Tournament as a senior. Prior to entering the coaching ranks, he played professionally in both the NASL, with the Rochester Lancers and the MISL with the Pittsburgh Spirit, Buffalo Stallions, Baltimore Blast and Kansas City Comets.



Curt Onalfo Assistant Coach/Reserve Team Head Coach

An MLS Cup winner as both a player and a coach, Curt Onalfo is back for his second season as the Galaxy's Assistant Coach and Reserve Team Head Coach. A former MLS head coach with Kansas City and D.C. United, Onalfo played his college soccer for Bruce Arena at the University of Virginia and then served as his assistant coach with the U.S. National Team from 2003-2006. He was hired by the Galaxy in January 2011 and played a central role in the club repeating as Supporters' Shield winners and capturing their third MLS Cup last season.

A Galaxy original, Onalfo played 13 games for the club in 1996, helping them reach the inaugural MLS Cup. He went on to play in 23 games in four years in the league, spending time with San Jose and D.C. United in addition to the Galaxy.

After retiring from MLS in 1999, Onalfo moved into the world of coaching as an assistant coach with D.C. United in 2001. He spent two years with United before moving onto the U.S. National Team as an assistant coach. In four years with the U.S., Onalfo helped the team win the 2005 CONCACAF Gold Cup and qualify for the 2006 FIFA World Cup in Germany.


Onalfo left the National Team shortly after the 2006 World Cup and got his first heading coaching job in MLS in November 2006 when he was hired by the Kansas City Wizards (now Sporting Kansas City). The 42-year-old spent two-and-a-half seasons as the Kansas City head coach, leading the team to the postseason twice after seeing them fail to qualify for the playoffs in the two season prior to his arrival. He had a 27-29-22 record in his time with Kansas City before leaving the club in August 2009. Four months later, in December 2009, Onalfo was back in MLS as he was named the new head coach for D.C. United, replacing Tom Soehn.

Onalfo remained United's head coach for eight months before leaving the club in August. He led United to the semifinal of the 2010 Lamar Hunt U.S. Open Cup and played a pivotal role in the growth and development of eventual MLS Rookie of the Year Andy Najar.

Originally born in Sao Paulo, Brazil, Onalfo played four years of college soccer at Virginia, helping the Cavaliers reach the NCAA Tournament four times and win a share of the National Championship in 1989. A two-time All-ACC First Team selection, Virginia had a 68-12-13 record in Onalfo's four years in Charlottesville, including the 1988 ACC Championship. In addition to his play with the Cavaliers, Onalfo was a member of the U.S. U-20 team that finished fourth at the 1989 World Youth Championships and a co-captain with the 1992 U.S. Olympic Team. He began his professional playing career in 1991 with FC La Ciotat in France and later went on to play in Mexico with Tampico FC before returning to the United States to play in MLS.

He was selected by the Galaxy in the inaugural MLS Player Draft and spent one season with the club before being traded to San Jose in 1997. A year later, he joined D.C. United, helping the club win the 1998 InterAmerican Cup and CONCACAF Champions Cup, as well as the 1999 MLS Cup before retiring at the end of that season.





Jovan Kirovski Assistant Coach

After retiring as a player following the 2011 MLS season, Jovan Kirovski is in his first season as an assistant coach with the Galaxy. Hired by the club in January, Kirovski, who replaces Gregg Berhalter on Bruce Arena's staff, spent 20 years in the game as a player, enjoying a successful career in Europe before returning to the U.S. in 2004 to close out his career with an eight-year stint in MLS.

A native of Escondido, Calif., Kirovski began his professional soccer career in 1992 when he joined the youth ranks at Manchester United alongside players like David Beckham, Gary Neville and Paul Scholes. After four years with United, Kirovski moved to Germany, signing with Borussia Dortmund, where he became the first American to win the UEFA Champions League in May 1997. Seven months later, Kirovski became the first American to score a goal in the competition, doing so against

Sparta Prague in December 1997 as Dortmund went on to reach the semifinals of the 1997-98 Champions League. He spent the 1998-99 season on loan with fellow German side FC Koln before heading to Portugal a year later when he signed with Sporting Lisbon. After one season in Portugal, Kirovski moved to England, spending one season in the Championship with Crystal Palace before moving on to the Premier League, signing with Birmingham City. He scored twice in 23 league matches for the Blues during the 2002/03 and 2003/04 seasons, helping them retain their Premier League status.

After more than a decade in Europe, Kirovski first arrived in MLS in February 2004, signing with the Galaxy. An All-Star in his first year with the club when he scored an MLS-career-high eight goals, Kirovski spent the first year and a half of his time in MLS with the Galaxy, tallying 12 goals and six assists in 48 games. He was traded to Colorado in September 2005 and helped the Rapids reach back-to-back Western Conference Championships in 2005 and 2006 before finishing as the club's top scorer in 2007. After 12 goals in 61 games for the Rapids, as well as the first postseason goal of his career, Kirovski was traded to San Jose in midway through the 2008 season before he returned to the Galaxy in November 2008. Back with his first MLS club, Kirovski became a key veteran contributor to the club's renaissance, playing in central midfield and occasionally up front. He played in 56 games over the last three seasons as well as five postseason matches in that time, scoring six goals and adding three assists as the Galaxy reestablished themselves as the premier club in Major League Soccer. He finished his MLS career with 30 goals and 13 assists in 174 regular season games while helping his teams win a pair of Supporters' Shields and MLS Cup 2011 in the final two years of his plating career.

In addition to his club career, Kirovski, who holds his U.S. Soccer Federation's "A" coaching license, made 62 appearances with the U.S. National Team, scoring nine times for his country during an 11-year international career. He made his National Team debut in October 1994 and scored his first goal a month later in a 3-0 win over Jamaica. He helped the U.S. qualify for the World Cup in 1998, 2002 and 2006 while also appearing in the 1995 Copa America, the 1996 and 2000 CONCACAF Gold Cups as well as the 1999 and 2003 FIFA Confederations Cups. Kirovski collected his final cap in a U.S. uniform in April 2004, coming on as a second half substitute in a 1-0 win over Mexico in Dallas.



24

Ian Feuer Goalkeeper Coach

An MLS Cup winner for the first time in 2011, Ian Feuer enters his sixth season as the Galaxy's Goalkeeper Coach after having been hired by the club on September 1, 2007. Feuer, who played professionally in both Europe and the United States, has played a pivotal role in the club's recent defensive improvements, working with returning starter Josh Saunders and 2010 MLS Goalkeeper of the Year Donovan Ricketts and helping the Galaxy equal an MLS record with 17 clean sheets last year, when they conceded a league-low 28 goals in 34 games.

The Las Vegas native was a member of the U.S. team at the 1992 Olympics in Barcelona and began his professional career in 1993 with Belgian side Club Brugge. He briefly returned to the United States later that year to play for the L.A. Salsa of the APSL. After his stint with the Salsa, the 39-

year old returned to Europe in April 1994 when he signed with West Ham United of the English Premier League. After a brief loan spell at Luton Town, he was sold outright to the club in December 1995. He remained at the club, winning the Fans' Player of the Year Award in the 1995-96 season, until March 1998 when he again returned to the U.S., signing with the New England Revolution.

Feuer, who earned his first cap with the U.S. National Team against Morocco on March 18, 1992, appeared in and started 26 games for New England in 1998 before being traded to Colorado in February 1999. Feuer started 19 games for the Rapids that season, as well as each of the club's two postseason matches, keeping eight clean sheets while compiling a 1.22 goals against average. He returned to West Ham after the 1999 MLS season and spent the next three years in England with the Hammers.

In addition to his work with the Galaxy, Feuer, who currently resides in Southern California, Feuer served as the goalkeeper coach for the U.S. National Team for a camp at The Home Depot Center in September 2011. He also runs the Premier Goalkeeping Academy, which offers private coaching sessions and clinics to young goalkeepers, including members of the Galaxy Academy.



David Kammarman Director of Soccer Operations

David Kammarman enters his fourth season with the Galaxy as the club's Director of Soccer Operations. Hired in February 2009, Kammarman works closely with Bruce Arena and the Galaxy coaching staff in the areas of player personnel, scouting, evaluation, agent and MLS communication and CBA compliance, as well as acting as a liaison between the front office and the coaching staff.

Kammarman joined the Galaxy following an extensive career in soccer in the United States where he worked with three other MLS clubs, the Chicago Fire, D.C. United, and the MetroStars (now New York Red Bulls) as well as with ESPN on their broadcasts of MLS and U.S. National Team games, including the 2006 FIFA World Cup in Germany.

A native of Laurel, Md. Kammarman played four years of college soccer at University of Delaware before joining the Delaware Wizards of the United Soccer League.

In 1996, Kammarman joined D.C. United where he served a variety of functions, first in media relations and assisting on the equipment staff under then-United head coach Bruce Arena. Kammarman spent three seasons with United when the club won two MLS Cup titles before joining the Chicago Fire and former United assistant coach Bob Bradley in 1999. From 1999-2002, Kammarman was the Fire's equipment manager as the club won the 2000 U.S. Open Cup and reached the 2000 MLS Cup Final.

Kammarman reunited with Bradley in 2003, moving to the MetroStars, first as the clubs equipment manager before being promoted to the technical staff as an assistant coach and Manager of Soccer Operations prior to the start of the 2004 season.

He remained in that role until August 2005 and joined ESPN in 2006. With ESPN, Kammarman spent five weeks in Germany and was responsible for research and scouting for the lead broadcast team, working on 20 matches including the Opening Game and World Cup Final in Berlin. He continued that role for all Major League Soccer and U.S. National Team games for in 2007.



Ben Yauss Strength and Conditioning Coach

Ben Yauss enters his fourth season as Strength and Conditioning coach for the Galaxy. A native of Cincinnati, Ohio, Yauss joined the Galaxy prior to the start of the 2009 season after working for the previous two and a half years for Athletes' Performance at The Home Depot Center. While working for Athletes' Performance, Yauss spent time working with both the U.S. men's anomen's national teams, Chivas USA, Everton FC, as well as the LA Galaxy Youth Academy U-16 and U-18 teams.

Yauss earned a Bachelors of Science Degree in Kinesiology with an emphasis in Exercise Science from Indiana University in 2006. While attending Indiana, Yauss served as a strength and conditioning consultant for various collegiate athletes where he helped design and implement training programs.

Yauss is a Certified Strength and Conditioning Specialist (C.S.C.S.) through the NSCA and a Certified Personal Trainer (C.P.T.) through the American Council of Exercise.





Armando Rivas, MS, ATC, PES Head Athletic Trainer

Hired in February 2008, Armando Rivas enters his fifth season as the Galaxy's Head Athletic Trainer. A native of Yucaipa, Calif., Rivas joined the Galaxy after spending seven years in with the Los Angeles Angels of Anaheim organization.

Rivas began his career in athletic training in 1999 as a student trainer with the Cal State-Fullerton men's soccer team. One year later Rivas spent a season with the Angels, serving as a training intern during the 2000 Major League Baseball season.

Following his internship with the Angels, Rivas was hired by UCLA where he spent one year, working with the men's soccer team during the 2000 season and the baseball team for the 2001 campaign,

before re-joining the Angels organization later that year.

Over the next seven years, Rivas worked with various teams in the Angels minor league system, including the Arkansas Travelers, Cedar Rapids Kernels and the Rancho Cucamonga Quakes. During the 2006 and 2007 seasons, Rivas was the athletic trainer for the Angels AAA affiliate, the Salt Lake Bees.

In addition to his work with the Angels organization, Rivas spent offseasons working at the Sports Medicine Institute in Orange, Calif. which specializes in athletic training.

Rivas graduated from Cal State-Fullerton in 2000 with a degree in Kinesiology with an emphasis on athletic training. In 2004, he earned a Master's Degree in Kinesiology with an emphasis in exercise physiology from Cal Poly Pomona. He is currently certified in active release techniques (upper and lower extremity) and is a performance enhancement specialist certified through the National Association of Sports Medicine.



Shunta Shimizu Chiropractor/Active Release Specialist

Shunta Shimizu enters his sixth season with the Galaxy as the club's Chiropractor and Active Release Specialist. He was invited to be an intern with the Galaxy in the beginning of 2005 season after treating Cobi Jones and Peter Vagenas.

Shimizu specializes with the active release technique, which breaks down scar tissue build up as a result of wear and tear of the body, injury, and post-surgery. His role in Galaxy is to keep athletes on the field and speed up the recovery process after an injury.

A former college soccer player, Shimizu graduated from Loyola Marymount University in 2001 where he majored in Psychology. He then graduated from Southern California University of Health

Sciences in 2004 and became licensed Doctor of Chiropractic in 2005. That same year he went on to become fully certified in Active Release Technique.




Kurt Andrews Assistant Athletic Trainer

A native of Rochester, Mich., Kurt Andrews is in his first season was the Galaxy as the club's Assistant Athletic Trainer. An athletic training intern for the Galaxy in 2010, Andrews was hired permanently by the club in January 2012. His primary role is to assist the club's athletic training with all of the club's training and health related matters while also handing the athletic training needs of the Galaxy Reserves.

After graduating from Stony Creek High School in 2003, Andrews attended Oakland University in Michigan, where he majored in Exercise Science and worked with the men's soccer and women's volleyball teams before graduating in 2008. He then went on to the University of Arkansas, where he earned his Master's Degree in Athletic Training. During his time in Fayetteville, Andrews worked

with the Razorbacks football, women's soccer, women's basketball, men's and women's track and field teams as an athletic training student. That opportunity allowed him to work with some of the nation's top track stars and a number of current and future NFL stars.

Andrews received his certification in both Functional Movement Screening and Selective Functional Movement Assessment in 2011 while at Arkansas. He uses these to assist and help implement rehabilitative exercises to better develop the players in there movement process to avoid possible injuries that can accrue during the season.



Raul Vargas Equipment Manager

A member of the Galaxy staff since the team's inaugural season in 1996, Raul Vargas enters his 17h season as the club's equipment manager. One of the longest tenured employees with the Galaxy and in all of MLS, Vargas was honored in 2008 as the MLS Equipment Manager of the Year. His numerous responsibilities include the ordering and maintaining of game uniforms, practice gear and equipment, making certain these items are ready to go when the players are, wherever in the world the team may be playing.

A native of Ciudad Juarez, Chihuahua, Mexico, Vargas is the only member of the team staff to have been a part of all three of the club's MLS Cup titles, as well as the 2001 and 2005 U.S. Open Cup titles and the 2000 CONCACAF Champions Cup.

In addition to his work with the Galaxy, Vargas has long been involved in the sport of soccer in Southern California. A former goalkeeper, he spent several years playing in various local leagues in Los Angeles County as well as playing for five-time Lincoln League champion Deportivo Obrera and for Cobras of the Olympic Soccer League.





Team Staff

COACHING STAFF

Rafael Verdin Equipment Coordinator

A native of Long Beach, Calif., Rafael Verdin is in his third season with the Galaxy as the club's Equipment Coordinator. Verdin, who originally joined the club in May 2010, assists Galaxy Equipment Manager Raul Vargas in his daily tasks while also handling most equipment related tasks during the club's training sessions at The Home Depot Center. He is also in charge of organizing the player's uniforms for games and daily training sessions.

Verdin graduated from Millikan High School in Long Beach, where he played four years of soccer, in 2009. In addition to his work with the Galaxy, Verdin is currently a sophomore at Cypress College, where he played one year of college soccer before joining the Galaxy on a permanent basis.



Shant Kasparian Team Administrator

Shant Kasparian enters his fifth season with the Galaxy as the club's Team Administrator after being hired in January 2008. The Reseda, Calif. native was originally hired by AEG in February 2007 and served as the Director of Operations/Team Administration for the LA Riptide of Major League Lacrosse, helping the team win the first Western Conference Championship in franchise history that year. His duties with the team include working with the technical staff and players on the day to day logistical operations of the team both at home and on the road.

A graduate of Arizona State University where he graduated from in 2005 with a degree in Journalism and Mass Communication with an emphasis on media analysis and criticism, Kasparian first worked in soccer in 2004, serving as an intern for Major League Soccer at MLS Cup 2004 at

The Home Depot Center in the operations department. After graduating in 2005, Kasparian interned with both the corporate partnerships and operations departments at the league office in New York and worked on Barcelona's tour of the United States in the summer of 2006 as an operations consultant for the games at Giants Stadium (East Rutherford, New Jersey), Reliant Stadium (Houston, Texas) and the Los Angeles Memorial Coliseum that saw the three-time European champions play in front of more than 242,000 fans against the New York Red Bulls, Club America and Chivas de Guadalajara.

ATHLETES' PERFORMANCE

Athletes' Performance returns for its ninth season as the Official Performance Training Provider to the Galaxy

Athletes' Performance is recognized as the industry leader in offering the highest level of integrated performance training and performance physical therapy, as well as the most fully integrated training systems in the world. Athletes' Performance systems have helped to power the best of the best in sport: Green Jacket and Grand Slam Title winners, as well as World Series, Stanley Cup, Super Bowl and NBA champions, Olympic Gold Medalists, World Cup winners and All-Stars from every major sport from

With training facilities at The Home Depot Center, Athletes' Performance is positioned to provide its world-renowned integrated training system to help the Galaxy players achieve their individual peak performance levels. Through the integration of performance training, physical therapy and nutrition, Athletes' Performance staff members create customized solutions for each Galaxy player helping to maximize productivity on the field and decrease injury potential.

In addition to its facility at The Home Depot Center, Athletes' Performance has world-class facilities in Phoenix, Ariz., Frisco, Texas, Gulf Breeze, Fla. and Norwell, Mass.

For more information on Athletes' Performance, its training programs and products, please call 310-630-2290 or visit www.athletesperformance.com.



SANTA MONICA ORTHOPAEDIC GROUP

The Santa Monica Orthopaedic and Sports Medicine Group provides the official club doctors for the LA Galaxy, with the team of Dr. Bert Mandelbaum and Dr. Byron Patterson leading the group's efforts with the Club. SMOG has grown to be the premier orthopaedic practice in Western Los Angeles, and now consists of 12 physicians all of whom meet the highest standards of education, training and experience. In addition to our physicians, our group has assembled many of the top nurses, technicians and therapists ready to assist patients in any way possible, and our integrated practice includes the following services for better patient care and convenience:

- Digital X-Ray
- Extremity MRI
- Physical Therapy
- Outpatient Surgery Center

In addition to providing these services for our patients, our physicians are constantly involved in the development of new techniques and treatments to remain on the leading edge of orthopaedic medicine. This includes work with the National Institute of Health as well as some of the world's leading medical technology companies. In addition, SMOG has developed a nationally-recognized fellowship program that annually trains 2-3 orthopaedic surgeons from around the country in the most advanced techniques of patient care for all aspects of Sports Medicine.







CHAD BARRETT



Position: Forward
Height: 5-11
Weight: 185

Born: April 30, 1985 in San Diego, Calif.

Hometown: Lake Oswego, Ore.

Citizenship: USA
College: UCLA

Last Club: Toronto FC (MLS)

How Acquired: Traded to the Galaxy from Toronto FC in exchange in exchange for future considerations on January 13, 2011.

A dangerous goal scorer who had eight goals in all competitions for the Galaxy last year, Barrett was forced to miss MLS Cup after suffering a severe right foot injury just more than a week before the game. Strong in the air and good at holding the ball up, he formed an instant partnership with Robbie Keane last season and will look to continue that this season.

MLS Highlights

2011: Won his first MLS Cup after finishing second on the Galaxy with seven regular season goals and eight in all competitions. He tallied his second best single season totals in both goals and assists. Helped the Galaxy win both legs of the SuperClasico against Polyagoing 8-0-0 when he scored and 4-1-0 when he recorded and assist. Helped the Galaxy win both legs of the SuperClasico against Chivas USA, scoring in each of LA's 1-0 wins. He scored his first goal in a Galaxy uniform on 4/17 at Chicago, tallying late in the first half of that 2-1 win on 4/17. He added a goal and an assist a week later at home against Portland on 4/23. Tallied the first multi-assist game of his MLS career on 5/14, setting up a pair of goals in the 4-1 home win over Sporting Kansacs City. He missed two months of the season because of an ankle injury, but he scored just six minutes after returning to the field against Alajuelense in the Champions League. His goal in second half stoppage time at Columbus on 9/24 gave LA a 1-0 win and then he scored again in the 2-1 home win over Real Salt Lake on 10/1, a win that put the Galaxy on the verge of clinching the Supporters' Shield. That goal was the 40th of his MLS career. After finishing the year with a goal or an assist in five of his last six regular season games, he started each of LA's first three postseason games but was forced to miss MLS Cup after suffering a dislocated right foot in training ahead of that game. 2010: Tallied seven goals and added two assists in 23 MLS games while also helping Toronto FC qualify for the CONCACAF Champions League for the first time in club history. The club's second leading goal scorer in the league, Barrett opened his 2010 goal account with a pair of goals against Chicago on 5/8 before adding single tallies in wins over New England and San Jose later in the month. He added three league goals and two assists over the final four months of the year, scoring against Philadelphia, Chivas USA and Seattle while collecting assists against Colorado and San J

YEAR	TEAM	GP	GS	MIN	G	A	SHT	SOG	FC	FS	OFF	CK	С	E	
2005	Chicago	20	4	597	-1	4	25	9	16	7	14	1	0	0	
2006	Chicago	16	9	780	5	- 1	26	14	16	8	12	0	2	0	
2007	Chicago	30	25	1983	7	2	59	37	21	22	37	0	3	0	
2008	Chicago	16	14	1174	5	4	35	14	8	- 11	12	0	1	0	
	Toronto FC	13	13	998	4	3	31	18	13	9	- 11	0	1	0	
	2008 totals	29	27	2172	9	7	66	32	21	20	23	0	2	0	
2009	Toronto FC	29	27	2069	5	3	55	25	23	18	15	2	5	- 1	
2010	Toronto FC	23	18	1545	7	2	32	16	- 11	12	12	0	4	0	
2011	LA Galaxy	27	20	1583	7	5	49	19	13	15	10	0	0	0	
	Totals	174	130	10729	41	24	312	152	121	102	123	3	16	1	
YEAR	POSTSEASON	GP	GS	MIN	G	A	SHT	SOG	FC	FS	OFF	СК	С	Ε	
2005	Chicago	3	0	73	0	0	4	2	- 1	0	1	0	0	0	
2007	Chicago	3	3	198	-1	0	6	4	0	0	0	0	0	0	
2011	LA Galaxy	3	3	211	0	0	3	1	2	1	0	0	0	0	
	Totals	9	6	482	1	0	13	7	3	1	1	0	0	0	

scored five goals and added three assists in 29 games. Two of his five goals came in the 3-1 win at San Jose on 7/20 while he added single tallies at FC Dallas on 4/19, vs. Columbus on 5/2 and then in his return to Chicago on 9/26, while also adding two goals in the Nutrilite Canadian Championship. 2008: Split the season between Chicago and Toronto after being traded to the Reds on 7/30. Between the two teams, he finished the season with 29 games played while scoring a career-high nine goals and seven assists, also a career-high. He had five goals and four assists in 16 games with the Fire before being traded. He scored in two of his first three games of the season and then added a pair of goals in a 5-1 win at New York on 5/28. He was on the scoresheet again in the Fire's next game, scoring his team's only goal in a 2-1 loss at home against D.C. United. His fourth and final assist in a Fire jersey came on 7/12 in a 2-1 win over Toronto FC, exactly 18 days before being traded to the club. Berrett made his Toronto debut on 8/3 vs. Dallas and then scored his first goal for the club a week later, tallying in a 1-0 win at Colorado on 8/9. He scored his first home goal on 8/23 against New England before adding an assist on 9/6 at The Home Depot Center against Chivas USA. He had his first multi-goal game for the club at New York on 10/4, tallying on either side of halftime, including the game-winner in a 3-1 win. 2007: Recovered from injury to play in all 30 of the Fire's games in 2007, finishing with a team-best seven goals to win Chicago's Golden Boot. He scored twice in April before adding single tallies in each of the final five months of the regular season, leading the Fire to a 3-1-3 record in those seven games. He also added two assists in the regular season, including one in a 2-1 win over New England on 10/6 in which he scored the game-winning goal. In the postseason, Barrett started in all three of the Fire's games, scoring the first goal of his postseason career goal in the second leg of their Eastern Conference Semifinal Series win over D.C. United, helping the Fire to a 3-2 aggregate goal win. 2006: Was limited to just 16 appearances in his second season with the Fire, finishing fourth on the team with five goals. He scored the first goal of the 2006 MLS season on 4/1, tallying in a 3-2 loss at FC Dallas. He added his second goal of the year at Kansas City on 5/6 before recording the first multigoal game of his career on 6/28, scoring twice in a 22 minute appearance off the bench against Real Salt Lake. He scored his final goal of the year in a 3-0 win over Kansas City on 8/16 but played in just two more games the rest of the year because of injury. Barrett had one assist in the regular season and added another in the U.S. Open Cup as he helped the Fire win that year's tournament, defeating LA in the Open Cup Final. 2005: Was selected by the Chicago Fire in the first round (3rd overall) of the MLS SuperDraft. He made his debut in their season opener on 4/2. He scored the first goal of his career on 5/28, helping the Fire to a 3-0 win at Real Salt Lake. He appeared in 20 games that season, making four starts and collecting four assists to go along with his goal. The first of those assists came in the third appearance of his career against San Jose on 4/16 before adding assists at LA and at home against Columbus and the MetroStars. He also appeared in nine Reserve Division games, scoring eight goals, which were toed for the second most in MLS.


College Highlight

Played two years at UCLA (2003-04), scoring 16 goals and adding 18 assists while helping the Bruins to a 34-6-3 record and a pair of NCAA Tournament berths. A two-time Second Team All-Pac-10 performer, Barrett was named the conference's Co-Freshman/Newcomer of the Year in 2003 when he finished second on the team with 10 goals and eight assists while starting 17 of the 23 games that he appeared in. One year later, Barrett had a team-best 10 assists and added six goals, despite missing a portion of the season while with the U.S. Under-20 National Team. He left school after his sophomore season to sign with MLS.

National Team

Barrett has one cap for the U.S., coming on as a second half substitute for Freddy Adu in the 1-0 win at Barbados on 6/22/08. That result gave the U.S. a 9-0 series win on aggregate. He has represented the U.S. at the U-18, U-20 and U-23, playing at the 2005 FIFA U-20 World Cup in Holland. He scored three of the four games that the U.S. played in, scoring once. That goal gave the U.S. a 1-0 win over Argentina in their first game of the tournament. One year earlier, Barrett scored three of the four goals scored by the U.S. at the Milk Cup in Northern Ireland.





BECKHAM

#23

Position: Midfielder Height: 6-0 Weight: 170

Born: May 2, 1975

in Leytonstone, London, England

Hometown: London, England

Citizenship: England

Last Club: Real Madrid (ESP)

How Acquired: Signed by the Galaxy on January 11, 2007.

An MLS All-Star and Best XI selection in 2011, Beckham enjoyed his best season with the club last year, setting a new career-high with 15 assists in MLS play and more than 20 in all competitions. Still one of the best in the world when it comes to crossing the ball or from set pieces, he shows now signs of slowing down as he closes in on his 20th season as a professional. He re-signed with the club in January 2012, agreeing to return to the club for two more seasons.

MLS Highlights

2011: Won his first MLS Cup and enjoyed his finest season since joining the Galaxy, tallying a career-best 15 assists in 26 regular season games. He was named to the All-Star Team for a second time while also earning his first berth on the MLS Best XI and being named the MLS Comeback Player of the Year. His 15 assists were the second most in MLS, one fewer than Houston's Brad Davis, with eight of those coming from set pieces. He had two assists in home wins over San Jose and Vancouver for his first multiassists games in the regular season since April 2008. The Galaxy were 9-1-3 when Beckham recorded and assist and 2-0-0 when he scored a goal, tallying at home against Kansas City in a 4-1 win and at home against Chicago, scoring the game-winning goal direct from a corner kick on 7/9. He also tied a club record with 10 yellow cards on the season, leading to a pair of one game suspensions. He continued his strong form into the postseason, tallying an assist in all four of LA's games, giving him six assists in his last six playoff games. His first three assists in the MLS Cup Playoffs set up goals for Mike Magee, while three of his four assists came on game-winning goals. 2010: Missed much of the season while recovering from a torn Achilles tendon that he suffered while on loan with AC Milan, but managed to come back for the final seven games of the regular season, as well as the postseason. He suffered the injury in March and began training with the Galaxy in August before making his debut as a second half substitute on 9/11 vs. Columbus. That was his first appearance as a sub in MLS since 2007. Beckham made his debut in the starting lineup on 9/24 in a 2-0 loss vs. New York, playing the full 90 minutes. In LA's next game, on 10/3, he scored his first goal of the season, beating Zach Thornton with a freekick for the eventual game-winning goal in a 2-1 LA road win over Chivas USA. He recorded his first assist four days later, providing the corner kick for Edson Buddle to head home in a 1-0 win at Philadelphia on 10/7. Beckham added his second and final goal of the year late in the first half of the regular season finale against FC Dallas as LA erased a 1-0 deficit to win 2-1, giving the club a 5-2-0 record with Beckham in the lineup. With the Galaxy holding a 1-0 aggregate lead over Seattle heading into the second leg of their Western Conference Semifinal Series, Beckham recorded the first two assists of his MLS postseason career, setting up goals from Edson Buddle and Omar Gonzalez from freekicks, helping LA win 2-1 in the second leg of that series for a 3-1 win on aggregate. 2009: Returned to the Galaxy in July after spending the first half of the season on loan with AC Milan. He made his season debut on 7/16, playing 70 minutes in the 3-1 win at New York. He played

YEAR	TEAM	GP	GS	MIN	G	Α	SHT	SOG	FC	FS	OFF	CK	С	E
2007	LA Galaxy	5	2	252	0	2	8	0	2	7	0	20	0	0
2008	LA Galaxy	25	25	2248	5	10	35	12	14	37	4	69	6	0
2009	LA Galaxy	11	11	889	2	3	19	9	14	9	0	24	2	-1
2010	LA Galaxy	7	5	466	2	1	9	6	4	6	0	23	2	0
2011	LA Galaxy	26	25	2226	2	15	29	9	26	47	2	117	10	0
	Totals	74	68	6081	11	31	100	36	60	106	6	253	20	1
YEAR	POSTSEASON	GP	GS	MIN	G	A	SHT	SOG	FC	FS	OFF	СК	_	E
		GF	43		_	A	3111	300			OFF		C	
2009	LA Galaxy	4	4	408	0	1	6	1	-11	5	1	19	0	0
2010	LA Galaxy	3	3	270	0	2	9	5	3	4	0	14	2	0
2011	LA Galaxy	4	4	348	0	4	7	1	8	- 11	1	12	- 1	0
	Totals	11	11	1026	0	7	22	7	22	20	2	45	3	0

his first game at The Home Depot Center three days later, tallying two assists in the 2-2 draw with AC Milan. Beckham collected his first MLS assist of the season on 7/25, setting up Landon Donovan's first half goal in the 1-1 draw at Kansas City. He then scored the Galaxy's only goal in the 2-1 loss to Barcelona, scoring a freekick late in the first half. On 8/15 vs. Seattle, Beckham was sent off for the first time in his MLS career for a foul on Peter Vagenas. Two weeks later, he scored his first league goal of the season, scoring the game-winner late in a 1-0 win vs. Chivas USA on 8/29, clinching the SuperClasico title for LA. He added an assist in his next game out on 9/12 vs. FC Dallas and then had a goal and an assist in the 2-0 home win over Toronto FC on 9/19. The Galaxy were 7-3-3 after his arrival, earning Beckham his first postseason berth in MLS. In the playoffs, he started all four games, with his freekick in the first half of extratime of the Western Conference Championship vs. Houston leading to Gregg Berhalter's game-winning goal in the 103rd minute. At MLS Cup, he collected the first postseason assist of his MLS career, setting up Mike Magee's first half goal against Real Salt Lake. He went on to play the full 120 minutes in that game and converted his penalty kick in the game's deciding shootout. 2008: In his first full season in MLS, Beckham had a team-best 10 assists to go along with five goals in 25 games. Beckham scored the first goal of his MLS career nine minutes into the home opener against San Jose on 4/3, sending the Galaxy to a 2-0 win. He followed up that goal with the first multi-goal game of his MLS career with a pair of goals in the 2-2 draw at Real Salt Lake on 5/3. Beckham was named the MLS Player of the Week after each of those games and he added goals on 5/24 and 7/4 against Kansas City and New England respectively. He registered his only multi-assist game of the season on 4/19 vs. Houston, setting up a pair of Landon Donovan goals in a 2-2 draw. An MLS All-Star for the first time, he set up the All-Stars' first goal in the 3-2 win. He missed five games on the season, four because of National Team duty and one because of suspension after collecting six yellow cards. 2007: Arrived in Los Angeles in mid-July after completing his season with Real Madrid. Ankle and knee injuries limited Beckham to just five league appearances and two starts over the second half of the season. After making his Galaxy debut in the friendly against Chelsea on 7/21, he made his MLS debut as a second half substitute on 8/9 at D.C. United. He made his first start for the club six days later in the SuperLiga semifinal against D.C. United, scoring a goal, his first-ever for the club, and adding an assist in the 2-0 Galaxy win. A few days later, he played the full 90 minutes and collected two assists in a 5-4 loss at New York. A knee injury in the SuperLiga Final against Pachuca forced Beckham out after 33 minutes and ruled him out for six weeks before he returned for the final two games of the year.

Career Highlights

2010: Spent a second straight offseason on loan with AC Milan of the Italian Serie A. He joined the club in late December 2009 and was officially added to the roster in January. He made his season debut for the club in a 5-2 win over Genoa on 1/10. He made his Champions League debut for Milan on 2/16 against Manchester United, his first-ever game against his former club. On 3/14, Beckham suffered a torn left Achilles tendon in a game against Chievo Verona, forcing him to miss the rest of the season, as well as the 2010 World Cup. 2009: Spent the offseason on loan in Italy, playing with AC Milan. He joined the club during their winter break in Dubai, making his debut in a friendly against Hamburg. Beckham made his Serie A debut on 1/11 against Roma when he started for Milan in a 2-2 draw. He scored his first goal for the club in a 4-1 win over Bologna at the San Siro before adding another goal four days later in a 1-1 draw against Genoa. He helped the team to a third place finish, ensuring a berth in the Champions League. Beckham also featured for the club in the UEFA Cup, playing both legs of their series with Werder Bremen. 2003-07: Played four years at Real Madrid, helping lead the club to the 2006-07 La Liga title in his final year with the club. Beckham played in nearly 150 games in his four years with the club scoring 11 goals in all competitions. He made his La Liga debut against Real Betis in 2003 and scored just three minutes into the contest. He had scored his first-ever goal for the club just days earlier in the second leg of the Spanish Super Cup, when his late goal gave Real Madrid the trophy. 1991-2003: Spent 12 years at Manchester United, winning six Premier League titles, two FA Cup's and the 1999 UEFA Champions League while scoring more than 80 goals in almost 300 career appearances. After signing with the club as a trainee in 1991, Beckham made his United debut in September 1992 in a second round Rumbelows Cup match against Brighton and Hove Albion. Later that year he won an FA Youth Cup alongside players like Gary Neville, Paul Scholes and Nicky Butt that would form part of the core of great United teams of the future. He scored his first goal for the club in December 1994 in a Champions League match against Galatasaray. After a brief loan spell at Preston North End in 1995 that saw him score twice in five matches, Beckham made his Premier League debut against Leeds United in April 1995. He established himself in the United first team during the 1995-96 season scoring eight times in 40 games while helping United win the Premier League/FA Cup double. He helped United repeat as champions a year later and was named PFA Young Player of the Year for 1996 and finished second in the Player of the Year voting. Two years later he was at the heart of United's greatest-ever season as he played in a career-high 52 games as his club won the Treble, winning the Premier League, FA Cup and UEFA Champions League, with United defeating Bayern Munich 2-1 with a pair of late goals, both of which were set up by Beckham. He was named the runner-up for the FIFA World Player of the Year award in both 1999 and late in 2001 when he helped United win yet another Premiership title. Beckham scored a career-best 16 goals in all competitions during the 2001-02 campaign and went on to win a sixth Premier League championship a year later, in what proved to be his final season in Manchester

National Team

Has appeared in 115 career games for England, scoring 17 times. On 3/28/09, he claimed his 109th cap, surpassing Sir Bobby Moore for the most England appearances all-time by a field player and the second most in National Team history. He is now just 10 caps shy of Peter Shilton's England record of 125 caps. More than 50 of Beckham's caps have come as the England captain, a role that he first claimed under Peter Taylor in November 2000 and held through the 2006 IFIA World Cup. He is the only England player ever to have scored in three separate World Cups (1998, 2002 and 2006) and was just the 21st player in history to have done so. Beckham made his national team debut as a 21-year old on 9/1/96 in a 3-0 win over Moldova. He scored his first England goal with a freekick against Colombia at the 1998 World Cup. In England's next game, a second round match against Argentina, Beckham was famously sent off as England fell on penalties. He was sent off once again against Austria in November 2005, making him the first England captain ever to receive a red card and the first England player ever to see red twice. In addition to his goal against Colombia, Beckham also scored against Argentina in the 2002 World Cup and against Ecuador in the 2006 World Cup. He missed the 2010 World Cup after suffering an Achilles injury, though he did travel with the team to South Africa. Beckham also appeared in the 2000 and 2004 European Championships, starting all seven of England's games at those two tournaments.





THE TEAM

ANDREW BOYENS

Position: Defender Height: 6-4 Weight: 190

Born: September 18, 1983 in Napier, New Zealand

Hometown: Dunedin, New Zealand

Citizenship: New Zealand College: New Mexico

Last Club: Chivas USA (MLS)

How Acquired: Selected by the Galaxy in the first round of Phase 2 of the 2011 MLS Re-Entry Process. Signed with the club on January 30, 2012.

An MLS veteran center back with World Cup playing experience, the Galaxy claimed Boyens from Chivas USA in the MLS Re-Entry Process. Physical and good in the air, he is expected to battle for a spot in the Galaxy starting lineup all season long.

2011: Signed with Chivas USA in February 2011 and made 12 league appearances for them, starting 10 games and scoring once while also being sent off once. He made his debut for the club in a 1-1 draw at Toronto FC on 4/2, playing the full 90 minutes in central defense. He started five straight games for the club before being sent off against Real Salt Lake on 5/7 after collecting two yellow cards. He returned to the lineup to face the Galaxy on 5/21 and then scored his first goal for Chivas USA, heading home a Heath Pearce corner kick in a 3-3 draw at Columbus on 5/28. However, injures limited him to just five appearances over the final five months of the year. 2010: Made three U.S. Open Cup appearances for the Red Bulls but did not play in any MLS games. He missed two months of the season while with New Zealand at the FIFA World Cup. 2009: Appeared in and started 14 games for the Red Bulls including eight games over the final two months of the season. He missed significant portions of time while injured as well as while on international duty at the FIFA Confederations Cup in South Africa. 2008: He was released by Toronto in April 2008 and signed with the New York Red Bulls a month later. He debuted for the club on 5/17 in a 1-1 home draw with Kansas City and went on to play in 19 regular season games as the Red Bulls reached the MLS Cup Playoffs. There, he played both legs of the Conference Semifinal Series with Houston, helping New York pull off the upset, but he was replaced in the starting lineup for the final two games of the postseason, including MLS Cup, by Carlos Mendes. 2007: Selected by Toronto FC in the first round (10th overall) of the 2007 MLS SuperDraft, Boyens appeared in 23 games for the expansion club, making 21 starts while scoring once and adding an assist. Both the goal and the assist came in a 2-1 home win over Colorado as he set up Danny Dichio for TFC's first goal and then scored the eventual game-winner himself, heading home a Ronnie O'Brien corner kick. He was sent off twice during his rookie season, being shown red cards in a 1-1 draw with Kansas City on 7/1 and a 2-1 win over New York on 10/4.

College Highlights

34

Played three seasons at the University of New Mexico (2004-06), and was twice named Mountain Pacific Sports Federation Player of the Year, winning the award in 2004 and 2006. A three-time First Team All-MPSF and NSCAA All-Far West Region honoree, he tallied 11 goals and six assists in his time with the Lobos and helped lead them to the NCAA Tournament three times. In 2004,

YEAR	TEAM	GP	GS	MIN	G	Α	SHT	SOG	FC	FS	OFF	СК	С	Е
2007	Toronto FC	23	21	1825	1	- 1	4	2	33	18	0	0	4	2
2008	Toronto FC	0	0	0	0	0	0	0	0	0	0	0	0	0
2008	New York	19	16	1506	0	0	5	0	31	10	0	0	6	0
	2008 totals	19	16	1506	0	0	5	0	31	10	0	0	6	0
2009	New York	14	14	1114	0	0	4	2	16	9	0	0	3	0
2010	New York	0	0	0	0	0	0	0	0	0	0	0	0	0
2011	Chivas USA	12	10	909	1	0	7	4	12	3	0	0	- 1	1
	Totals	68	61	5354	2	1	20	8	92	40	0	0	14	3
YEAR	POSTSEASON	GP	GS	MIN	G	A	SHT	SOG	FC	FS	OFF	CK	С	Ε
2008	New York	2	2	180	0	0	0	0	3	6	0	0	0	0

he was part of a squad that posted a 17-1-2 record, winning the MPSF title as well as a trip to the Regional Semifinals (Third Round) where they lost to Virginia. One season later, Boyens was named to the NCAA College Cup All-Tournament Team after guiding the Lobos to the NCAA Championship Game with a record of 18-2-3, though they lost to A.J. DeLaGarza and Maryland. He helped New Mexico to a third straight MPSF title in 2006, and was named a First Team All-American and a Hermann Trophy

National Team

A member of New Zealand's team at the 2010 FIFA World Cup in South Africa, Boyens has collected 19 caps while playing for the All Whites. After playing for New Zealand's U-20's and U23's, Boyens made his full international debut in a 2-2 draw with Wales in May 2007. He played in two games at the 2009 FIFA Confederations Cup and then helped New Zealand qualify for the World Cup for the first time since 1982, though he did not play in any of his team's three games at the tournament as they went out in the group stage after drawing all three of their matches.





EDSON BUDDLE

#14

Position: Forward Height: 6-1 Weight: 185 Born: May 21, 1981 in White Plains, N.Y.

Hometown: New Rochelle, N.Y.

Citizenship: USA
College: State Fair C.C.
Last Club: FC Ingolstadt (GER)

How Acquired: Signed by the Galaxy on February 1, 2012.

One of the top goal scorers in Galaxy and MLS history, Buddle returned to Southern California when he re-signed with the Galaxy in February 2012 following a year in Germany. Powerful and good with the ball at his feet or when attacking crosses, he helps make the LA attack one of the most dangerous in MLS.

MLS Highlights

2010: Enjoyed his best season in MLS, scoring a career-high 17 goals to finish second in the league while being named the Galaxy MVP for the first time ever. An MLS All-Star for the second time in three years and a member of the MLS Best XI for the first time, Buddle scored each of LA's first seven goals on the season and nine of their first 10. Despite missing five games while with the U.S. National Team in South Africa for the 2010 FIFA World Cup, Buddle led the team in scoring all season long, scoring nine times in the first six games of the year. He had had four multi-goal games in that time, scoring twice in home wins over Chivas USA(4/1), Real Salt Lake (4/17) and Philadelphia (5/1) as well as a road win at Houston (4/10). He scored in his first game back from the World Cup vs. Seattle on 7/4 and storted all 16 regular season games that the Galaxy played after his return. His goal at Chivas USA on 10/3 was the 40th of his Galaxy career, making him the first player in MLS history to score 40 or more goals for two different teams. He added two goals in the postseason, tallying in each leg of the Western Conference Semifinal Series against Seattle for his first playoff goals since 2004. In the MLS regular season and postseason, the Galaxy were 13-1-1 when Buddle scored, compared to 7-7-4 when he did not. In addition to being voted the club's MVP and being a finalist for the MLS MVP award,

YEAR	TEAM	GP	GS	MIN	G	Α	PTS	SHT	SOG	BLK	FC	FS	CK	С	Ε	
2001	Columbus	17	5	556	3	2	8	24	12	0	9	2	0	0	0	
2002	Columbus	21	13	1304	9	5	23	51	19	0	27	15	0	2	0	
2003	Columbus	21	16	1509	10	4	24	59	26	0	24	20	0	2	0	
2004	Columbus	24	20	1721	11	2	24	65	31	0	47	33	1	3	0	
2005	Columbus	23	21	1762	9	2	20	70	24	0	28	30	1	0	0	
2006	New York	28	24	2112	6	3	15	65	29	0	41	39	0	- 1	0	
2007	Toronto FC	10	5	481	0	2	2	9	6	0	12	5	0	-1	0	
	LA Galaxy	16	10	770	5	0	10	38	17	0	17	16	2	2	0	
	2007 totals	26	15	1251	5	2	12	47	23	0	29	21	2	3	0	
2008	LA Galaxy	27	26	2218	15	3	33	74	38	0	28	37	0	2	0	
2009	LA Galaxy	19	13	1255	5	0	10	32	16	0	36	16	0	-1	0	
2010	LA Galaxy	25	25	2109	17	2	36	96	43	0	43	31	0	4	0	
	Totals	231	178	15797	90	25	205	583	261	0	312	244	4	18	0	
YEAR	POSTSEASO	NGP	GS	MIN	G	A	PTS	SHT	sog	BLK	FC	FS	СК	С	Е	
2001	Columbus	2	0	31	0	0	0	3	0	0	3	0	0	0	0	
2002	Columbus	3	3	244	1	2	4	8	5	0	7	2	0	0	0	
2004	Columbus	2	1	96	1	0	2	4	2	0	3	- 1	0	1	0	
2009	LA Galaxy	4	4	375	0	0	0	6	3	0	6	4	0	0	0	
2010	LA Galaxy	3	3	234	2	0	4	5	2	0	5	4	0	0	0	
	Totals	14	- 11	980	4	2	10	26	12	0	24	11	0	1	0	

Buddle was also selected as the club's Humanitarian of the Year while also becoming the first player other than Landon Donovan or Carlos Ruiz to finish the season as the team's top scorer since 2001. 2009: Finished second on the Galaxy in scoring, tallying five goals in 19 games for the club. He missed the first month of the season with a right quad strain, but returned to the field in late April. Buddle scored his first goal of the season late in a 1-1 draw vs. Kansas City on 5/30, and then added the game-winner a week later on 6/6 at Toronto FC, a game LA won 2-1., becoming the 15th player in MLS history to score 70 career regular season goals. After scoring in the Galaxy's 1-0 friendly win over CS Herediano on 6/9, he added his third league goal of the season on 7/11 at Chivas USA, heading home the only goal in LA's 1-0 win. Buddle played the 200th regular season game of his career at New York on 7/16, but suffered a right foot sprain a few days later in the friendly with AC Milan on 7/19. That injury forced Buddle to miss seven weeks of play, but he returned on 9/12 vs. FC Dallas to score his fourth goal of the season in a 6-3 loss. He was on the scoresheet again a week later, scoring his fifth and final goal of the season in a 2-0 win vs. Toronto FC on 9/19. In the playoffs, Buddle started all four of the Galaxy's games, including MLS Cup when he missed LA's final penalty kick attempt in the deciding shootout. 2008: In his first full season with the Galaxy, Buddle enjoyed his best season in MLS as he finished third in the league with a career-high 15 goals. He was named to the MLS All-Star Team for the first time and entered the game as a second half sub in the 3-2 win over West Ham. Collected a pair of MLS Player of the Week awards after scoring hat tricks at FC Dallas on 5/18 and at San Jose on 6/14. Had 10 goals in a seven game span from 5/18-6/29. The Galaxy were 4-2-1 in that span and were 5-2-4 on the season when Buddle scored a goal. He added goals in each of the final two legs of the Honda SuperClasico on 7/10 and 8/14 before tallying three more goals in the final two months of the season. 2007: Acquired by the Galaxy in mid-June from Toronto FC, Buddle went on to appear in 16 games for the club, tallying five goals to place second on the club for the season. He made an immediate impact upon joining the Galaxy, scoring in each of his first two games with the club vs. Real Salt Lake (6/17), just 25 minutes into his debut and vs. Columbus (6/23), making him the first Galaxy player since Diego Serna in 2003 to score in each of his first two games with the club. However, a re-emergence of an Achilles injury forced him to the sideline for most of July and early August. He returned in time to score late at New York on 8/18, a goal that tied the score at 4-4 in that game which the Red Bulls went on to win 5-4. Buddle was back on the scoresheet in the 3-1 win vs. Colorado on 9/8, tallying the game-winner in that game, but suffering a hamstring injury in the process, ruling him out for a month. Buddle was back on the field in time for the game vs. Toronto FC on 10/13 when he scored the game-winning goal in the 78th minute to give LA a 2-1 win. That goal also meant that Buddle scored against all three of his former clubs while with the Galaxy. He eclipsed the 10,000 career minutes played mark against Real Salt Lake on 9/1. Buddle also played in three SuperLiga games, two Reserve Division games and one Open Cup match for LA. Prior to joining the Galaxy, Buddle played 481 minutes in 10 games with Toronto FC, recording two assists. 2006: Was acquired by the Red Bulls prior to the start of the season and scored six goals in 28 games, playing a career-high 2,112 minutes during his only year in New York. 2005: Continued his strong form by scoring nine goals and adding two assists for the Crew, giving him 39 goals in four years. 2004: Scored 11 goals to lead the team while also adding a pair of assists as Columbus pulled off the longest unbeaten streak in MLS history at 18 games to win the Supporter's Shield. He was twice named MLS Player of the Week, including once after scoring four goals in a 4-2 win over New York on 9/18. 2003: Recorded his first double digit goalscoring season, tallying 10 goals and four assists in just 16 starts for the Crew. He also scored four of the Crew's six goals in the CONCACAF Champions Cup. 2002: Helped the Crew win the Lamar Hunt U.S. Open Cup in his second season, tallying nine goals and a career-high five assists while beginning to establish himself as one of the top young forwards in MLS. 2001: After one season in the A-League, Buddle joined the Columbus Crew and tallied three goals in 17 appearances as a rookie. Made his MLS debut on 4/7 and scored the first goal of his career three games later at 5/16 at New England.

Career Highlights

2011-12: Joined FC Ingolstadt of the German 2. Bundesliga in January 2011, signing with the club on a free transfer. He scored on his debut for the club against MSV Duisberg and finished the season with three goals, helping Ingolstadt avoid relegation. He remained with the club for the first half of the 2011-12 season, scoring six times in 17 league games. He was released from his contract with the club in January 2012, allowing him to re-sign with the Galaxy. 2000: Buddle appeared in 26 games with Long Island Rough Riders of the A-League, helping them win the Northeast Division Title. His 11 goals and four assists led the team in scoring and allowed him to be named a finalist for the A-League Rookie of the Year award.

College Highlights

Buddle played one season at State Fair Community College in Sedalia, Mo., helping lead the school to the 1999 NJCAA National Championship. He scored the title-clinching goal in sudden death overtime of the championship game, giving State Fair a 3-2 victory over Pima Community College.

National Team

Buddle has collected 10 caps with the U.S. National Team, scoring three times for his country. He made his international debut ion 3/29/03, coming on as a second half substitute in a 2-0 win over Venezuela. His next appearance did not come for more than seven years when he was named in the preliminary squad for the 2010 FIFA World Cup. He scored his first two goals for the U.S. less than two weeks later in a 4-2 win over Australia in the final friendly before the start of the World Cup. He played in two of the four games that the U.S. played at the World Cup, coming on in the second half against England and Algeria. He played in four games for the U.S. in 2011, scoring in the 3-2 win in Slovenia on 11/15/11. Buddle also played for the U.S. at the U-18, U-20 and U-23 levels, including a trip to the 2001 FIFA World Youth Championships where he scored once in the 4-1 win over Chile





THE TEAM

PAOLO CARDOZO

Position: Midfielder Height: 5-5 Weight: 130 Born: June 9, 1989

in Montevideo, Uruguay

Hometown: Montevideo, Uruguay

Citizenship: Uruquay Last Club: Quilmes (ARG)

How Acquired: Selected by the Galaxy in the first round (16th overall) of the 2011 MLS SuperDraft.

A small but technically gifted midfielder, Cardozo came on strong at the end of the 2011 season, playing in a number of games in the league and in the Champions League. He has a powerful left foot and can also dribble past defenders when the ball is at his feet

MLS Highlights

2011: Appeared in 17 regular season games during his first year in MLS, making eight starts. He made his MLS debut as a second half substitute in the 1-1 home draw with New England on 3/20. He made his first start nearly a month later, playing 68 minutes in the 2-1 win at Chicago on 4/17. He went on to start six of the last seven games of the season, playing the full 90 minutes in five of those games. On 9/9 vs. Colorado, Cardozo had six shots, four of which were on goal, tying season-highs for the club in each category. Cardozo also played three games in the CONCACAF Champions League and two in the U.S. Open Cup, as well as friendlies against Real Madrid and Manchester City.

Career Highlights

2007-10: Signed with Quilmes in 2007 and made his first team debut in the 2010 season when he was a teammate of former Galaxy midfielder Miquel Lopez. He helped Quilmes earn promotion to the Argentina's Primera Division that season. 1996-2007: Played in the youth system at River Plate after being recognized by the club at the age of seven. He spent 11 years with the Buenos

TEAM LA Galaxy							
POSTSEASON LA Galaxy							



ADAM CRISTMAN



Position: Forward Height: 6-0 Weight: 190

Born: January 8, 1985 in Washington D.C. Hometown: Glen Allen, Va.

Citizenship: USA

College: Virginia

Last Club: D.C. United (MLS)

How Acquired: Traded to the Galaxy from D.C. United in exchange in exchange for a first round pick in the 2011 MLS Supplemental Draft on January 11, 2011.

A powerful forward who is at his best when holding the ball up with his back to goal, Cristman provided valuable depth to the Galaxy's stable of forwards last year and will look to do so once again this season. His size and aerial ability provide the club with a clear target on set pieces.

MLS Highlights

2011: Was traded to the Galaxy from D.C. United two days before the 2011 MLS SuperDraft and played in 11 regular season games, scoring once and adding an assist. He missed the first three months of the season while recovering from offseason knee surgery, eventually making his LA debut on 6/3 vs. D.C. United. He scored his first goal for the club in the U.S. Open Cup loss to Seattle on 7/13 and then scored in the friendly defeat to Real Madrid three days later. Cristman's first MLS goal came later that month on 7/30, scoring LA's fourth and final goal in the 4-0 win at Vancouver on 7/30. Cristman, who also tallied twice in the Reserve League added a goal in the CONCACAF Champions League on 8/16, scoring his team's first goal in the 2-0 win over Motagua on 8/16. That goal was LA's first goal in the Champions League. He played in five of the club's six Champions League games and played in three of the club's four games during the MLS Cup Playoffs, making his first-ever postseason start in MLS Cup against Houston. He played 57 minutes in that game, taking three shots before being replaced by Chris Birchall. 2010: Joined D.C. United in February in a trade with Kansas City and went on to play in 17 games, scoring twice and adding an assist. He scored the first goal of his United career on 5/29 in a 3-2 win vs. Chivas USA for his first goal in nearly two years. He added his second goal of the season two weeks later on 6/10, tallying the eventual game-winner in a 3-2 win at Seattle. He made his United debut as a second half substitute on 4/10 at Philadelphia and then recorded his first assist of the season in his second start, setting up Danny Allsopp's game-winning goal in a 2-1 home win over Kansas City on 5/5. However, he missed the final two months of the season through injury. 2009: Was traded to Kansas City from New England in November 2008, but was limited to just 213 minute in five games with the Wizards. His season was cut short when he suffered a fractured metatarsal that eventually required surgery. 2008: Scored a career-high six goals, adding an assist for the Revolution. Two of his six goals came in New England's 2-1 win at LA on 7/4. That was the second multi-goal game of his MLS career, and his first on the road. He also added goals against Houston. D.C. United, FC Dallas and Real Salt Lake, with the Revs going 3-1-1 when he scored. His six goals were the third most on the team, while his 16 starts were a career-high. He recorded an assist in the 2-1 win vs. D.C. United on 8/20, but soon suffered an injury that ruled him out for the rest of the season, only after helping New England become the first MLS team to win SuperLiga. 2007: A finalist for the MLS Gatorade Rookie of the Year award, Cristman played in a career-high 28 games, scoring four times and adding four assists. After being selected by New England in the fourth round of the 2007 MLS SuperDraft, he made his MLS debut on 4/7 in a 1-0 loss at Chicago and scored his first career goal just over a month later in a 3-2 win at LA on 5/12. That goal tied the score at 1-1 early in the second half. Cristman added a pair of first half goals in a 3-3 draw with Columbus on 6/16 while

YEAR	TEAM	GP	GS	MIN	G	A	SHT	SOG	FC	FS	OFF	CK	С	E
2007	New England	28	14	1421	4	4	40	16	41	51	10	0	- 1	0
2008	New England	18	16	1300	6	- 1	39	24	25	20	5	0	0	0
2009	Kansas City	5	3	213	0	0	2	2	3	6	4	0	- 1	0
2010	D.C. United	17	8	708	2	- 1	15	4	17	13	8	0	2	0
2011	LA Galaxy	11	5	527	1	-1	8	2	14	18	8	0	0	0
	Totals	79	46	4169	13	7	104	48	100	108	35	0	4	0
YEAR	POSTSEASON	GP	GS	MIN	G	A	SHT	SOG	FC	FS	OFF	СК	С	Ε
2011	LA Galaxy	3	- 1	89	0	0	3	0	3	- 1	0	0	- 1	0
	Totals	6	- 1	111	0	0	6	1	4	1	0	0	1	0

also scoring just minutes after coming on in a 2-0 home win over Kansas City on 8/2. His four goals and four assists were each tied for second amongst rookies that season. New England was 3-0-1 when he had an assist that season as they reached MLS Cup for the third straight season. He played three of the Revolution's four postseason games that year, only missing the MLS Cup defeat

College Highlights

Played four years at the University of Virginia, helping lead the Cavaliers to at least the third round of the NCAA Tournament in each of his four years with the program, including a berth in the College Cup Semifinals as a senior in 2006. He finished his college career with 34 goals and 15 assists in 85 games, starting all but six of those. He led Virginia in goals as a freshman and sophomore before finishing second on the club in his junior and senior seasons. As a senior, he scored a career-high 10 goals as the Cavaliers reached the College Cup Semifinals before being upset by UCLA. The Virginia native was a two-time All-ACC selection as well as an NSCAA All-South Atlantic honoree in both 2005 and 2006.

Cristman has represented the United States at the U-18 and U-23 level, but he is yet to make his full international debut.



JUSTIN

Position: Defender Height: 5-9

Weight: 160

Born: May 29, 1988 In Lawrence, Mass.

Hometown: San Diego, Calif.

Citizenship: USA

College: San Diego State

How Acquired: Selected by the Galaxy in the fourth round (76th overall) of the 2012 MLS Supplemental Draft

A rookie defender out of San Diego State, Davies is one of the most athletic players on the Galaxy roster, allowing him to make up ground on opposing wingers while denying them space and time on the ball. The brother of U.S. National Team forward Charlie Davies, he will be looking to add depth to the LA defense this season.

College Highlights
2011: Finished his college career by matching a career-high with 19 games played while playing at least 40 minutes in every game as the Aztecs went 10-6-3 and narrowly missed a berth in the NCAA Tournament. He scored his only goal of the season as part of the 4-0 home win over Manhattan. 2010: Davies started 17 of the 19 games he played in to earn all-Pac-10 honorable mention for the second straight year. One of eight players to appear in every game for the team, he finished the season with three goals, which were good for a tie for fourth on the squad, and an assist The Aztecs were 3-0-0 when he had a goal or an assist in a game, tallying the game-winning goal in a 1-0 win over Air Force as well as a penalty kick against Cal State Fullerton. In SDSU's 4-1 win over Oakland, he had a goal and an assist for the first time in his career. 2009: Was named an all-Pac-10 honorable mention for the first time after playing in 16 games for the Aztecs at right back. He made 12 starts on the season and recorded two assists, each of which came in overtime wins. He set up the Aztecs' second goal in an eventual 3-2 overtime win over Wisconsin while also setting up his team's first goal in the 2-1 overtime win over No. 6 Cal. 2008: Tied for the team lead amongst freshmen with 14 games started during his first season with the Aztecs. He appeared in 17 games on the season, starting each of the first six games of the year, as well as the last five.

Year	Team	GP	GS	G	A
2008	San Diego State	17	14	0	0
2009	San Diego State	16	12	0	2
2010	San Diego State	19	17	3	1
2011	San Diego State	19	16	1	0
	Totals	71	59	4	3







DeLaGARZA *20

Position: Defender Height: 5-9

Weight: 150

Born: November 4, 1987 in Bryans Road, Md.

Hometown: Bryans Road, Md.

Citizenship: USA College: Maryland

How Acquired: Selected by the Galaxy in the second round (17th overall) of the 2009 MLS SuperDraft.

One of the most versatile young defenders in MLS, DeLaGarza established himself as a first choice center back last season, playing a pivotal role in the club's defensive success. With Omar Gonzalez scheduled to miss much of the season because of a knee injury, DeLaGarza is set to take on more of a leadership role in the heart of the LA defense in 2012.

MLS Highlights

2011: Set new career-highs by starting in and appearing in 30 regular season games, playing 2,627 minutes, which were the second most on the team. An important figure in the Galaxy's success all season long, DeLaGarza appeared in 42 games in all competitions, with LA keeping a clean sheet in 20 of those matches. In addition to his 30 regular season appearances, DeLaGarza also started all four of the club's postseason games, six CONCACAF Champions League games and both games in the U.S. Open Cup. He had one assist in those 42 games, setting up Adam Cristman's goal in the 2-0 win vs. Motagua on 8/16. He was forced to leave the 0-0 draw with Seattle on 7/4 with a head injury and missed the 2-1 win vs. Chicago five days late, but was back on the field for the U.S. Open Cup loss at Seattle on 7/13. He was used primarily in central defense during the season, though he did see some time at right back. 2010: One of the most versatile defenders on the squad, DeLaGarza appeared in 17 games during his second season in MLS, starting at left back, right back and in central defense. The Galaxy were 11-2-1 in the 14 games that he started, keeping a clean sheet in half of those games. He scored his first goal of the season in the 3-1 win vs. Philadelphia on 5/1, tallying just 51 seconds into that win. That goal was the fourth fastest goal in club history and also broke Edson Buddle's streak of having scored the club's first seven goals of the year. Over the final month of the regular season and into the postseason, DeLaGarza was used in central defense alongside Omar Gonzalez in place of the injured Gregg Berhalter. He started all three of the club's playoff games, while also playing in three Open Cup and Champions League games. 2009: The Galaxy's second round draft pick in the 2009 MLS SuperDraft, DeLaGarza made an immediate impact during his rookie season, appearing in 22 games at both right back and left back. He made his debut in the season opening 2-2 draw vs. D.C. United on 3/22, playing the full 90 minutes at left back. In late May he became the club's starting right back following an injury to Sean Franklin and went on to start 16 consecutive games for the club at that position before suffering an injury himself vs. FC Dallas on 9/12. Before going off injured in that game. DeLaGarza scored the first goal of his MLS career, sliding home a rebound to tie the score at 2-2 just before halftime. The 22-year old recorded the first assist of his career two months earlier, crossing for Edson Buddle to head in the only goal of LA's 1-0 win at Chivas USA on 7/11. He was one of two Galaxy players to play the full 90 minutes against both AC Milan and

YEAR 2009 2010 2011	TEAM LA Galaxy LA Galaxy LA Galaxy Totals	GP 22 17 30 69	GS 21 14 30 65	MIN 1754 1307 2627 5688	G 1 1 0 2	A 1 0 0	3 1 3 7	2 1 1 4	FC 14 14 31 59	FS 32 13 31 76	OFF 0 1 1 2	CK 0 0 0	C 2 3 3 8	E 0 0 0
YEAR	POSTSEASON	GP	GS	MIN	G	A	SHT	SOG	FC	FS	OFF	СК	С	Ε
2009	LA Galaxy	2	- 1	151	0	0	1	0	1	7	0	0	0	0
2010	LA Galaxy	3	3	270	0	0	0	0	3	3	0	0	0	0
2011	LA Galaxy	4	4	360	0	0	0	0	8	0	0	0	0	0
	Totals	9	8	781	0	0	1	0	12	10	0	0	0	0

Barcelona in the club's summer friendlies. In the postseason, he replaced the injured Todd Dunivant for the Western Conference Championship vs. Houston, playing the full 120 minutes as the Galaxy won 2-0 in extra time. In MLS Cup, he came on for the injured Omar Gonzalez late in regulation and played all of extra time at right back.

A two-time National Champion at the University of Maryland, DeLaGarza appeared in 88 games during his college career, making 81 starts and recording two assists. He helped the Terrapins reach the NCAA Tournament in all four of his years in College Park, while also claiming the ACC Championship in 2008. The Terps' Co-Most Valuable Defensive Player award along with Omar González as a senior in 2008, DeLaGarza was also named to the College Cup All-Tournament Team and was Second Team All-ACC that season when he helped his team keep 15 clean sheets in 26 games, including seven in eight ACC and NCAA Tournament games. In the 2005 NCAA Tournament, he replaced the injured Kenny Bertz in the second half of the quarterfinal win over Akron and then started in the NCAA Semifinal and Final as Maryland won their first National Championship since 1968. Both of his assists at Maryland set up goals for fellow MLS players. His first assist came during his sophomore year in 2006 when he set up Jeremy Hall (now with Toronto FC) for a goal in a 2-0 win over Mt. St. Mary's. Then as a senior in 2008, he set up Graham Zusi (now with Sporting Kansas City) for the game-winning goal in the regular season finale against North Carolina.

National Team

DeLaGarza collected the first two caps of his international career in January 2012, playing the full 90 minutes at right back in a pair of 1-0 wins, beating Venezuela at home and also winning in Panama. This was the second straight season that DeLaGarza had been called in to the U.S. team for their annual January camp, though he did not play for the team against Chile in January







DONOVAN



Position: Midfielder Height: 5-8 Weight: 155

Born: March 4, 1982 in Ontario, Calif.

Hometown: Redlands, Calif.

Citizenship: USA

Last Club: Bayer Leverkusen (GER)

How Acquired: Signed by the Galaxy on March 31, 2005.

The Galaxy's all-time leading goal scorer and perhaps the best player in MLS history, Donovan is back with the Galaxy following a second loan spell at Everton this winter. Now entering his 12th season in MLS, the Galaxy MVP in 2011 and the MLS Cup MVP that season as well after scoring the championship-winning goal, Donovan will look to lead his team to the fifth MLS Cup title of his career.

MLS Highlights

2011: Won his fourth MLS Cup title and second with the Galaxy while repeating as Supporters' Shield winners. Once again voted the club's MVP, Donovan finished the season with 12 goals and three assists in the regular season despite missing 11 games because of injury and international duty. An All-Star for the 11th straight season and a member of the MLS Best XI, Donovan scored in five straight games from 4/23-5/25, tallying seven goals in that time. He finished the season with three multi-goal games, tallying twice in the home wins over Portland (4/23) and Sporting Kansas City (5/14) as well as road victory over Vancouver on 7/30, with LA winning all three of those games and Donovan factoring in eight of the 11 goals that the Galaxy scored in those matches. Donovan played the 250th game of his MLS career on 8/20 vs. San Jose and then scored the 115th regular season goal of his MLS career on 9/9, moving him into third place in MLS history. He added a goal in the CONCACAF Champions League,

YEAR	TEAM	GP	GS	MIN	G	Α	SHT	SOG	FC	FS	OFF	CK	С	E
2001	San Jose	22	17	1666	7	10	46	26	30	40	8	25	3	0
2002	San Jose	20	18	1681	7	3	42	23	30	45	4	0	3	0
2003	San Jose	22	21	1882	12	6	53	30	30	38	6	4	4	0
2004	San Jose	23	22	2018	6	10	51	22	26	46	-11	4	6	0
2005	LA Galaxy	22	20	1887	12	10	49	32	19	36	12	83	3	0
2006	LA Galaxy	24	24	2147	12	8	44	28	34	44	8	97	3	0
2007	LA Galaxy	25	24	2191	8	13	44	20	19	40	-11	80	3	0
2008	LA Galaxy	25	23	2136	20	9	65	40	18	39	15	28	4	0
2009	LA Galaxy	25	23	2152	12	6	56	29	25	38	11	46	- 1	0
2010	LA Galaxy	24	24	2141	7	16	44	20	25	32	14	88	3	0
2011	LA Galaxy	23	21	1915	12	3	42	23	36	37	3	18	4	0
	Totals	255	237	21816	115	94	536	293	292	434	103	473	37	0
YEAR	POSTSEASON	GP	GS	MIN	G	Α	SHT	SOG	FC	FS	OFF	CK	С	E
2001	San Jose	6	6	535	5	2	17	- 11	6	25	5	2	2	0
2002	San Jose	2	2	180	1	- 1	3	3	4	3	1	6	0	0
				100			3	3	4	3		•		
2003	San Jose	4	4	393	4	2	15	5 5	8	9	i	1	Ö	0
2003 2004	San Jose San Jose	4			4 0	-					1	1 5		0
			4	393		2	15	5		9	1 0 3	1		
2004	San Jose	2	4 2	393 180	0	2	15 2	5	8 1	9		1 5	0	0
2004 2005	San Jose LA Galaxy	2	4 2 4	393 180 390	0	1	15 2 12	5 2 9	8 1 7	9 5 8	3	1 5	0	0
2004 2005 2009	San Jose LA Galaxy LA Galaxy	2 4 4	4 2 4 4	393 180 390 420	0 4 3	2 1 1	15 2 12 18	5 2 9 8	8 1 7 8	9 5 8 13	3	1 5	0 1 0	0 0

scoring in the second half of the 2-0 home win over Motagua. He had three goals and an assist in the postseason, scoring in each of LA's final three playoff games, including MLS Cup, when he scored the championship-winning goal in the 72nd minute of the Galaxy's 1-0 win over Houston. That goal was the 20th of his postseason career, making him the first player in league history to tally 20 goals in the playoffs. 2010: Set a new career-high with 16 assists while captaining the Galaxy to the Supporters' Shield for the first time in his career. Donovan also tallied seven goals on the season, good for the second most on the team, snapping his run of winning the club's Golden Boot award every year that he played for the Galaxy. His first goal vs. Chicago on 8/1 was the 100th goal of his MLS career, making him the sixth player in league history to score 100 regular season goals in his career. He added a second goal from the penalty spot in that game and then had two more goals late in a 2-1 win vs. D.C. United after scoring just three times in the first four months of the year. His second goal against D.C. United on 9/18 was the 71st regular season goal of his Galaxy career, moving him past Cobi Jones to become the club's all-time leading goal scorer. During the early part of the season, Donovan played a major role in helping Edson Buddle become one of the league's most dangerous goalscorers, tallying five of his nine assists in the first nine games of the year on Buddle tallies. Donovan did not miss a beat after returning from the World Cup at the start of July, immediately pairing with Buddle for LA's opening goal vs. Seattle on 7/4. In LA's game at Seattle two months earlier on 5/8, Donovan set a new career-high with three assists while also scoring his first goal of the year. He went on to score in three consecutive MLS games from 7/18 until 8/1, culminating with his multi-goal game vs. Chicago, his first since the 2009 Galaxy season opener. LA was 11-2-2 when Donovan tallied either a goal or an assist in a game, resulting in 35 of their league-best 59 points. An MLS All-Star for the 10th consecutive season, Donovan was also named to the MLS Best XI for the third straight season. 2009: Was named the Volkswagen MLS MVP for the first time in his career as he scored a team-best 12 goals and added six assists. LA was 6-0-5 in games that Donovan scored as he helped lead the Galaxy to MLS Cup for the first time since 2005. Donovan tallied his only multi-goal game of the year in the season opener on 3/22 vs. D.C. United, scoring twice in the final 10 minutes to earn a 2-2 draw and had his only multi-assist game of the season two weeks later in a 3-2 loss vs. Colorado on 4/4. He either scored or assisted each of the Galaxy's first eight goals of the season and had six goals and four assists in 11 games before departing for the FIFA Confederations Cup. He missed five games while in South Africa before returning in early July. Shortly after his return, Donovan scored in three consecutive goals, tallying a goal and an assist on 7/16 at New York, a goal at Kansas City on 7/25 and at New England on 8/8. That goal was later voted the MLS Goal of the Week and Goal of the Year. During that streak, he tallied an assist in the 2-2 draw with AC Milan and was one of three players to play the full 90 minutes in the 2-1 loss to Barcelona. He later added goals in wins at Chicago (8/19), vs. Chicago (10/1) and vs. San Jose (10/24). In addition to his MLS MVP award, Donovan was also named the Galaxy's MVP and to the MLS Best XI for the second straight year. In the postseason, Donovan tied for the MLS lead with three goals in four games. One of three Galaxy players to play every minute of all four postseason games, he scored in both legs of the Western Conference Semifinal Series against Chivas USA and then added the game-clinching penalty in the Western Conference Championship against Houston. He recorded his first assist of the MLS Cup Playoffs in MLS Cup, setting up Mike Magee's first half goal. However, he missed his penalty attempt in the game's deciding shootout. 2008: Won the Budweiser Golden Boot award with an MLS-best 20 goals while adding nine assists. He was named to the MLS All-Star Team for the eighth time in his MLS career and was a finalist for the Volkswagen MLS MVP award and was chosen as the Galaxy's MVP and Humanitarian of the Year. Donovan was named the April Player of the Month after scoring eight goals in four games in the month and won two of his league-best four Player of the Week awards in that month. He recorded the first two hat tricks of his Galaxy career on 4/26 vs. Chivas USA and 9/20 vs. D.C. United and added four other multi-goal games for a league-best six. Donovan tallied his only multi-assist game on 5/18, setting up two goals in the 5-1 win at FC Dallas. He also had a shot deflected into the goal for an own goal in that game. The Galaxy were 4-2-6 when he scored a goal and 2-1-3 when he scored more than one goal. 2007: Led the Galaxy with eight goals and 13 assists on the season, meaning that he was involved in more than half of the club's goals on the year. The 13 assists set a then career-high for Donovan and were the second most in MLS. He was also the leading scorer at SuperLiga, tallying four goals in five games as LA reached the tournament Final. The Galaxy's U.S. Soccer Foundation Humanitarian of the Year, Donovan recorded his lone multi-goal game in the 2-0 win over Chicago on July 4. Both of those goals came from the penalty spot where Donovan was 5-for-6 on the year. Donovan's 13th assist of the year gave him 60 for his career, making him one of eight players in league history to have both 60 goals and 60 assists. He was named to the MLS All-Star Team for the seventh straight year. 2006: Was named team MVP after tallying 12 goals and eight assists in 24 games. He missed eight games in the middle of the year while with the U.S. National Team at the 2006 FIFA World Cup in Germany but played all but one minute of his team's final 17 contests. Was named to the MLS All-Star Team for the sixth straight season. 2005: Returned to Major League Soccer after a stint in Germany with Bayer Leverkusen. Had one of the best seasons of his career in his first campaign with the Galaxy, collecting 12 goals and 10 assists in 22 regular season games. He continued his torrid pace with four goals in four postseason games, including both of the club's tallies in a 2-0 win at Colorado that gave LA the Western Conference Championship. 2004: Led the Earthquakes in assists with 10 and added six goals to lead San Jose to the postseason for the fourth consecutive season. 2003: Named to the Radio Shack MLS Best XI and was the Earthquakes' Most Valuable Player after completing a stellar season in which he set a career-high with 12 goals and added six assists. He was twice crowned MLS Player of the Month (April and September) and scored his first career hat trick on 9/20 at KC. Was dominant again in the postseason, scoring four goals in four games, including two in a 4-2 win over Chicago in the MLS Cup where he became the first player ever to score more than one goal in the MLS Cup and was named MLS Cup MVP. 2002: Scored seven goals and registered three assists in 20 games with the Earthquakes, Missed two months of the season while with the U.S. National Team at the 2002 FIFA World Cup in Japan/Korea but still finished second on the team in goals and was named as an MLS All-Star. 2001: Proved to be one of the brightest stars in MLS in his rookie season. Led the club with 10 assists, a figure that remained a career-high until 2007, and added seven goals. Named MVP of MLS All-Star game after record-breaking four-goal performance. Established himself as a big game player, scoring five goals in six playoff matches, including one in the MLS Cup Final as the Earthquakes won their first-ever MLS Cup.

Career Highlights

2012: Returned to Everton for a two month loan, joining the club at the start of January and staying through late February. During his second spell at Goodison Park, Donovan helped his club record wins over Manchester City and Chelsea, tallying an assist in each of those games. He finished his time in England, having played in nine games, tallying six assists and helping Everton move into the top half of the Premier League table. Everton also advanced to the FA Cup Quarterfinals during Donovan's loan, winning three times in the competition with Donovan playing in wins over Tamworth and Fulham, tallying three assists in those contests. 2010: Spend 10 weeks during the offseason on loan with Everton of the English Premier League, appearing in 13 games in all com-





petitions for the club. He made his debut on 1/8/10 in a 2-2 draw at Arsenal, setting up Everton's opening goal. He scored his first goal for the club in the 2-0 win vs. Sunderland on 1/27 and then added his second in his final game at Goodison Park on 3/7 as Everton defeated Hull City 5-1. In addition to playing in the Premier League, Donovan saw action in the FA Cup as well as the Europa League. 2008-09: Spent the offseason on loan at Bayern Munich. He scored four goals in five friendlies before making his competitive debut for the club in the DFB Cup when he came on as a second half substitute in a 5-1 win over Stuttgart on 1/27. He made his Bundesliga debut for the club on 1/30 in a 1-0 loss at Hamburg. 2004-05: After the 2004 MLS season, Donovan returned to Germany to re-join Bayer Leverkusen of the German Bundesliga. He appeared in seven games in three months with Leverkusen before signing with the Galaxy in March 2005. 1999-2001: Signed a contact with Bayer Leverkusen in 1999 at the age of 17 after impressing with the U.S. Under-17 National Team. He played primarily with the Leverkusen reserves before joining the San Jose Earthquakes on loan in March 2001.

National Tear

THE TEAM

Donovan is the all-time leader in goals and assists with the U.S. National Team, scoring 46 goals and adding 47 assists in his 138 games with the Red, White and Blue. A seven-time Honda Player of the Year and four-time U.S. Soccer Male Athlete of the Year, Donovan won both awards in for the second straight year in 2010. One of the breakout stars at the 2010 FIFA World Cup, Donovan scored three times in the four games that the U.S. played in. His goal early in the second half against Slovenia on 6/18/10 helped spur his team onto a 2-2 draw in Johannesburg. Five days later, with the U.S. facing elimination, Donovan scored one of the most famous goals in the history of American soccer, slotting home a rebound late in second half stoppage time to give his team a 1-0 win and the top seed in Group C. In the Round of 16, Donovan's second half penalty kick helped the U.S. tie the score at 1-1, only for them to fall 2-1 to Ghana in extra time. He was on the field for all 390 minutes of the tournament; taking his total of World Cup games played to 12, which is a U.S. record, as are his five career World Cup goals. One year earlier in South Africa, at the Confederations Cup, he scored twice and added an assist, scoring against Italy and then again in the Final against Brazil, while also setting up Michael Bradley's goal in the 3-0 win vs. Egypt, as the U.S. reach the Final for the first time. He registered either a goal or an assist in eight of the 10 games that the U.S. played in the final round of World Cup Qualifying ahead of the 2010 FIFA World Cup. His 10 assists in 2009 set a new National Team record, while his second half goal at Honduras on 10/10/09 was the game-winning goal as the U.S. qualified for the World Cup. He scored the 35th goal of his National Team career in the 2-0 win over Sweden at The Home Depot Center on 1/19/08 to become the all-time leading scorer for the U.S. Donovan had his best season for his country in 2007 when he set a National Team record for points in a year by tallying 22 points on nine goals, including a hat trick against Ecuador in March, and four assists in 12 games. A fixture in the starting XI under Bruce Arena and Bob Bradley, Donovan appeared in and started every game during both the 2002 and 2006 FIFA World Cups, scoring in the 2-0 Quarterfinal win over Mexico in 2002. He made his National Team debut on 10/2500, coming on as a second half substitute and scoring in a 2-0 win over Mexico. Donovan also represented the U.S. at the 2000 Sydney Olympics, scoring one goal to help lead the U.S. to a fourth place finish. Donovan also helped the U.S. to a fourth place finish in the 1999 FIFA U-17 World Championship in New Zealand. He claimed the Golden Ball as the tournament's most valuable player after scoring three goals in six games. Made his first-ever appearance for the U.S. at any level on 2/13/98 when he scored in a 2-1 loss to Mexico with the U-17's.



DUNIVANT

Position: Defender Height: 6-0 Weight: 175

Born: December 26, 1980 in Wheat Ridge, Colo.

Hometown: Wheat Ridge, Colo.

Citizenship: USA
College: Stanford

Last Club: Toronto FC (MLS)

How Acquired: Traded to the Galaxy from Toronto FC in exchange for allocation money on February 3, 2009.

An MLS Best XI selection in 2012, Dunivant was undoubtedly the Galaxy's first left back last season, starting 43 of the club's 46 games in all competitions. Solid, dependable and never flashy, Dunivant's consistency and leadership has been a crucial element in the club's recent defensive success and will be called upon again this season given another crowded schedule and the injury to Omar Gonzalez.

MLS Highlights

2011: Named to the MLS Best XI for the first time in his career, Dunivant tied career-highs with 32 games played and started while playing a total of 2,880 minutes. He was a pivotal piece of the Galaxy's defensive success throughout the season, helping them te the MLS record for subtouts in a season and allowing eight goals less than any other team. Dunivant also had four assists on the year, finishing third on the team. The four assists were his most in a single season since his rookie year in 2003 when he had six. He set up Juninho for the Galaxy's first goal of the season in the 1-0 win at Seattle on 3/15 while adding assists in the 2-2 draw with Toronto FC on 6/11, the 3-1 win at Colorado on 6/18 when he served as the club's captain for the first time ever, and in the 4-0 win at Vancouver on 7/30. He played his 200th regular season game in MLS on 6/18 at Colorado and his 100th game

YEAR	TEAM	GP	GS	MIN	G	Α	SHT	SOG	FC	FS	OFF	CK	С	E
2003	San Jose	30	30	2778	-1	6	19	- 11	17	18	2	43	2	0
2004	San Jose	16	13	1212	0	0	7	3	10	- 11	0	0	- 1	0
2005	LA Galaxy	32	32	2880	0	2	14	3	34	20	3	2	3	0
2006	LA Galaxy	13	13	1133	0	1	6	5	12	9	2	14	2	0
	New York	9	8	725	2	1	8	4	9	4	2	1	1	0
	2006 totals	22	21	1858	2	2	14	9	21	13	4	15	3	0
2007	New York	7	7	630	0	0	2	2	6	5	0	0	0	0
	Toronto FC	18	18	1600	0	0	13	9	18	17	3	5	1	0
	2007 totals	25	25	2230	0	0	15	11	24	22	3	5	1	0
2008	Toronto FC	9	5	412	0	0	2	1	2	2	- 1	7	0	0
2009	LA Galaxy	25	24	2131	1	2	8	5	16	19	0	0	0	0
2010	LA Galaxy	27	27	2409	1	1	7	4	19	20	3	0	2	0
2011	LA Galaxy	32	32	2880	0	4	12	5	25	30	4	0	2	0
	Totals	218	209	18790	5	17	98	52	168	155	20	72	14	0
YEAR	POSTSEASON	GP	GS	MIN	G	Α	SHT	SOG	FC	FS	OFF	CK	С	E
2003	San Jose	1	1	90	0	0	1	0	2	1	0	0	0	0
2004	San Jose	2	2	180	0	0	0	0	0	2	0	0	0	0
2005	LA Galaxy	4	4	390	0	0	0	0	6	- 1	0	0	2	0
2006	New York	2	2	180	0	0	- 1	0	3	- 1	0	0	0	0
2009	LA Galaxy	3	3	300	0	0	0	0	2	0	1	0	0	0
2010	LA Galaxy	1	0	10	0	0	0	0	- 1	0	0	0	0	0
2011	LA Galaxy	4	4	360	0	0	0	0	1	4	0	0	0	0
	Totals	17	16	1510	0	0	2	0	15	9	1	0	2	0



all four postseason games en route to winning his third MLS Cup as well as all six of the club's Champions League matches, recording an assist on Mike Magee's goal in the 2-1 home win over Morelia on 9/28. 2010: Was a near constant fixture on the left side of the Galaxy defense, appearing in 27 of the club's 30 regular season games. He scored his first goal of the season in the 4-0 win at Seattle on 5/8, heading home a Landon Donovan freekick for LA's third goal of the game. He also had one assist on the season, setting up Edson Buddle for his goal in the 2-2 draw with San Jose on 7/22. He started all 27 of the games that he played in, playing the full 90 minutes in 25 of those for a total of 2,409 minutes played, which were the third most on the team behind just Donovan Ricketts and Omar Gonzalez. He was in the lineup for 11 of the Galaxy's 12 regular season shutouts and the team was just 1-2-0 in the three games that he did not play in. Dunivant also scored the Galaxy's first goal in the friendly defeat against Real Madrid at the Rose Bowl, giving LA a 1-0 lead late in the first half. 2009: Returned to the Galaxy in February and went on to appear in 25 games for the club, scoring one goal and adding two assists while also being named the club's U.S. Soccer Foundation/MLS W.O.R.K.S. Humanitarian of the Year. He missed all of the club's preseason and the first month of the regular season while recovering from ankle surgery. He made his season debut as a second half substitute at San Jose on 4/18 and then made his first start a week later, playing the full 90 minutes in the 1-1 draw at Colorado on 4/25. That game started a string of 22 starts in 23 games for Dunivant. During that run, he scored his first goal since 2006, tallying the only goal in LA's 1-0 win vs. Houston on 6/28. He added his first assist of the year a week later, setting up Alecko Eskandarian's goal in the 1-0 win vs. New England on 7/4. That was also his first assist since the 2006 campaign. He added a second one in the 1-0 win vs. Chivas USA on 8/29, setting up David Beckham for the game's only goal. In the playoffs, he played every minute of both games against Chivas USA, but missed the Western Conference Championship through injury. However, he returned in time to play all 120 minutes of MLS Cup at left back. 2008: Made just nine appearances, five of those as a starter. His 412 minutes played were a career-low as a broken ankle in mid-June kept him out for the remainder of the season. However, he remained active off the field and in the community and was awarded Toronto FC's Humanitarian of the Year Award in November. 2007: Joined Toronto FC on 6/27 from New York and made his TFC league debut on the road in Kansas City on 7/1. He played 1,600 minutes in 18 games after the trade and seven before it for a total of 25 games played. Made his home debut for the Reds on 7/25 in a friendly against English Premier League side Aston Villa, scoring a goal in a 4-2 loss. 2006: Dunivant split the season between LA and New York, playing in 22 games for the two clubs. He scored a career-best two goals on the season, with both coming as a member of the Red Bulls. He made his New York debut on 7/19 at Columbus and tallied his first goal of the year on 8/26 in a 6-0 win over Real Salt Lake. He scored again a week later in a 2-2 draw at home against Kansas City. 2005: Was acquired by the Galaxy before the season and made himself a permanent fixture for the club, winning the MLS Cup for a second time and his first U.S. Open Cup. He played every minute of each of the Galaxy's 32 MLS regular season games as well as all four playoff games for the club to become the first player in club history to accomplish the feat. He assisted on a Cobi Jones goal in a 2-2 draw with the MetroStars on 6/4 and then set up Mike Enfield in a 1-1 draw against New England a month later. 2004: Appeared in just 16 games as a result of injury, making 13 starts for the Earthquakes. However, he was healthy enough to be back in the lineup during the MLS Cup Playoffs, playing the full 90 minutes in each of San Jose's two games. He was named his club's co-Humanitarian of the Year. 2003: Dunivant was the first college senior taken in

with the Galaxy on 3/26 at Real Salt Lake. He played in 43 of the 46 games that the Galaxy played in all competitions, playing in

College Highlights

any other non-goalkeeper in the league.

THE TEAM

A four-year starter at Stanford, Dunivant earned First Team All Pac-10 honors for three seasons with the Cardinal. As a senior in 2002, Dunivant was the only athlete to receive both first-team All-American and first-team Academic All-American honors. He captained Stanford to the 2002 College Cup Final and the 2001 NCAA Semifinals and was named to the NCAA All-Tournament Team each year. He finished his Stanford career with nine goals and 28 assists in 81 games.

the draft when he was selected by San Jose with the sixth overall pick in the 2003 MLS SuperDraft and was an ever-present member of the MLS Cup winning side, appearing in and starting all 30 games for the Earthquakes. He made his Earthquakes and MLS debut 4/12

at Colorado, scoring the game-winning goal in 22nd minute. Dunivant recorded an assist on the fastest goal in MLS history 9/27 vs. Dallas, setting up Dwayne DeRosario just 11 seconds into a 5-2 win at Spartan Stadium on 9/27. That was one of his career-best six

assists. He finished the season as one of just nine players in the league to start all 30 games and played more minutes (2,778) than

National Tear

Dunivant has collected two caps with the U.S. National Team during his career. He earned first for the U.S. in a 5-0 win over Norway at The Home Depot Center on 1/29/06, collecting two assists on that day. He made his second appearance with the National Team on 2/10/06 in a 3-2 win over Japan in San Francisco.



FRANKLIN



Position: Defender Height: 5-10 Weight: 165

Born: March 21, 1985 in Panorama City, Calif.

Hometown: Palmdale, Calif.

Citizenship: USA

College: Cal State - Northridge

How Acquired: Selected by the Galaxy in the first round (4th overall) of the 2008 MLS SuperDraft.

One of the Galaxy's longest tenured players as he enters his fifth season with the club, Franklin remains one of the most athletic right backs in MLS and a key ingredient in the club's defensive success of late. He displayed his versatility last year as well, seeing time on the right side of midfield and not missing a beat, using his pace to get in behind the defense to create quality scoring chances.

MLS Highlights

2011: An important part of the Galaxy's MLS-best defense, Franklin also chipped in on the offensive end of the field, scoring the first four regular season goals of his MLS career. All four of his goals and three assists came in a seven game span from 7/20-9/9. He scored his first goal in MLS on 7/20 vs. Columbus, scoring the game's only goal in a 1-0 LA win. He added a second goal 10 days later in LA's 4-0 win at Vancouver. His final two goals came on 9/5 at Sporting Kansas City, which was the first multi-goal game of his career. Franklin, who split the season between right back and the right side of midfield, tallied assists in the win at Vancouver on 7/30, the home win over San Jose on 8/20 and the home win over Colorado on 9/9. LA were 4-0-1 when Franklin had a goal or an assist. He missed five of the final six regular season games of the year with a right knee injury, but he did return for the postseason and the regular season finale. He made two appearances in the Champions League and one in the U.S. Open Cup, leading LA to a perfect 3-0-0 mark in those games, setting up a goal for Chad Barrett in the win over Alajuelense on 8/25. 2010: The Galaxy's first choice right back for much of the season, Franklin appeared in 25 games for the club in 2010, as well as all three of LA's postseason games, both Champions League games and one U.S. Open Cup game. He scored the first goal of his Galaxy career in the 2-1 win at Puerto Rico on 8/4 in the second leg of their CONCACAF Champions League Preliminary Round series. He scored a late game-winner in that game, but the Galaxy were eliminated on aggregate. Franklin also set a career-high with six assists on the season as he attacked throughout the year from his right back position. The Galaxy were a perfect 5-0-0 when Franklin had an assist, including a 4-1 win over Houston on 6/5 in which he had two. Franklin also added assists in home wins over Chivas USA on 4/1, Columbus on 9/11 and D. C. United on 9/18. His only assist away from The Home Depot Center came on Edson Buddle's second goal just before halftime in the 2-0 win at Houston on 4/10. Having also spent time in the midfield, Franklin missed five games with an ankle injury early in the season, but started each of the last 20 games of the year, going the full 90 minutes in 19 of those games. 2009: Missed more than four months of action after undergoing surgery to repair a torn right hamstring, but still recovered to play a pivotal role in the Galaxy's run to MLS Cup. Franklin made his 2009 debut in the season opening 2-2 draw vs. D.C. United on 3/22, playing the full 90 minutes at right back. He tallied his only assist of the season

YEAR 2008 2009 2010 2011	TEAM LA Galaxy LA Galaxy LA Galaxy LA Galaxy Totals	GP 27 13 25 28 93	GS 26 13 24 25 88	MIN 2385 1125 2126 2338 7974	G 0 0 0 4 4	A 1 1 6 3 11	SHT 12 5 9 15 41	SOG 2 2 2 2 7 13	FC 22 7 14 23 66	FS 15 4 9 12 40	OFF 0 0 2 3 5	CK 0 0 0 0	C 3 0 1 2 6	E 0 0 0 0	
YEAR 2009 2010 2011	POSTSEASON LA Galaxy LA Galaxy LA Galaxy Totals	GP 4 3 4 11	GS 4 3 4 11	MIN 420 270 360 1050	G 0 0 0 0	A 0 0 0	SHT 0 1 0	SOG 0 1 0	FC 5 3 3 11	FS 0 2 4 6	OFF 0 0 0	CK 0 0 0	C 1 0 2 3	E 0 0 0	





two weeks later on 4/4 in the 3-2 loss vs. Colorado, setting up Alan Gordon's goal early in the second half. He was forced to exit the 1-1 draw vs. Columbus on 5/17 with what was diagnosed as a torn right hamstring, forcing him to undergo surgery later in the month and putting him on the Disabled List. Franklin returned to training in early September and was activated from the Disabled List on 9/15, making his return to the lineup four days later in a 2-0 win vs. Toronto FC. He played 90 minutes in that game and each of the final five games of the season. He was ever-present throughout the postseason for LA, where he was one of three players on the team to play all 390 minutes during the run to MLS Cup. 2008: One of the stars of the Galaxy's 2008 campaign, he played in 27 of the club's 30 games en route to being named the Gatorade MLS Rookie of the Year and the Galaxy's Defender of the Year. Franklin was an unused substitute in the Galaxy's season opening defeat but would go on to become a permanent fixture in the heart of the club's defense. He made his MLS debut on 4/3 vs. San Jose, playing the full 90 minutes in central defense. He spent most of the season as a center back, despite being a natural right back, missing only two games in July with a knee injury. He tallied the first assist of his MLS career on 10/12, setting up Edson Buddle for a goal in the 3-2 win vs. Colorado.

College Highlights

A four-year star at Cal-State Northridge, Franklin started all 67 games in which he appeared during his college career, tallying two goals and 10 assists. He missed most of his senior season due to an off-season injury but returned to the backline for the last eight matches of the season. He scored his only goal of the year in the 3-2 loss to UC-Santa Barbara on 11/13 and was named to the 2007 All-Big West Conference First Team. He scored the first goal of his college career against UC Irvine as a junior on 10/11/2006, while placing fourth on team with four assists and third with 21 shots that season to be named All-Big West First Team and All-Far West Region Second Team. He had a career-best six assists as a sophomore in 2005, including the first of his collegiate career against Dartmouth on 9/5 to lead the Matadors and earn First Team All-Big West Conference and Third Team All-Far West Region honors. After redshirting during the 2003 season, Franklin was one of only two Matadors to start all 19 matches in 2004 to earn All-Big West Conference Second Team honors.

National Team

Franklin made his international debut in the 1-1 draw with Chile on 1/22/11, playing the full 90 minutes at right back in that game. He was called into the National Team's January camp ahead of that game. That was his second invitation to a January camp in the last three years, having also been a part of it in January 2009, only to be forced to leave the camp to undergo surgery to repair a bilateral sports hernia. He received his first call-up to the U.S. National Team in November 2008 ahead of the World Cup Qualifier against Guatemala, but he was not included in the squad for that game. He has also represented the U.S. with the Under-20 and Under-23 National Teams.



RAFAEL GARCIA



Position: Midfielder Height: 5-6 Weight: 150

Born: December 19, 1988 In Granada Hills, Calif.

Hometown: Canoga Park, Calif.

Citizenship: USA

College: Cal State-Northridge

How Acquired: Selected by the Galaxy in the second round (38th overall) of the 2012 MLS Supplemental Draft.


A hard-working rookie from Cal State – Northridge, Garcia is looking to add depth to the center of the Galaxy midfield in his first season with the club. A local product who played for the club's U-20 team in 2008, Garcia adds a physicality and tenacity that far outweighs his stature in the center of the park.

College Highlights

2011: Was limited to just 13 games as a senior after missing six games with a knee injury but still managed to earn All-Big West honors for the first time. A team captain for the second straight season, Garcia scored twice on the year with both goals coming on penalty kicks in the second half of a 3-0 win over UC Davis. He scored in the 68th minute and then again in the 77th for the first multi-goal game of his college career. His 32 shots were the third most on the team. 2010: Tied for second on the team with two goals while also adding a career-best six assists. The six assists were the most on the team as were his 49 shots. 2009: Returned from injury to play a career-high 20 games, starting all 20 of them for the Matadors. He tallied his only assist of the season at home against SMU while his 28 shots were the third-most on the team. 2008: Suffered a season-ending injury in the first game of the year against Georgetown and redshirted the rest of the season. 2007: A teammate of Sean Franklin's as a freshman, Garcia stepped in and played in 17 games, making 14 starts in midfield. An All-Big West Second Team honoree, Garcia scored game-winning goals in victories over UNLV and Cal State Fullerton with both games ending 1-0. Northridge also won both games that Garcia had an assist in, giving them a 4-0-0 record when he was on the scoresheet.

Year	Team	GP	GS	G	Α
2007	Cal State - Northridge	17	14	2	2
2008	Cal State - Northridge	1	1	0	0
2009	Cal State - Northridge	20	20	0	1
2010	Cal State - Northridge	17	17	2	6
2011	Cal State - Northridge	13	13	2	0
	Totals	68	65	6	9





THE TEAM

BILL GAUDETTE

Position: Goalkeeper

Height: 6-2 Weight: 205

Born: September 14, 1981 In Hummelstown, Pa. Hometown: Hershey, Pa.

Citizenship: USA

College: St. John's

Last Club: Montreal Impact (NASL)

How Acquired: Joined the club on trial at the start of preseason in January 2012.

A veteran goalkeeper with MLS and NASL experience, Gaudette is looking to return to MLS for the first time since 2007. One of the best goalkeepers in the USL and NASL in recent years, Gaudette was a major contributor to the Puerto Rico Islanders recent success, following in the footsteps of Josh Saunders, who he will be attempting to back up in goal for LA this season.

2007: Did not play in any regular season games during his final season with the Crew. 2006: Started a career-high 11 games for the Crew in 2006, going 3-5-3 with a 1.18 goals against average and three clean sheets. He made his season debut in a 1-1 home draw with the Galaxy on 7/22 and tallied his first win on 8/19 in a 1-0 win at home over New York. 2005: Was selected by the Columbus Crew in the first round of the 2005 MLS Supplemental Draft and went on to appear in six games for the club as a rookie. He made his MLS debut on 5/25, replacing the injured Jon Busch at halftime and making two saves in a 0-0 draw with the Galaxy. He would go on to start the next five games for the Crew, going 1-3-1 while recording his first win in a 1-0 home win over Colorado. which was also his first shutout as a pro.

2008-2010: Signed with the Puerto Rico Islanders of the USSF Division 2 Pro League in 2008 and immediately became one of the top goalkeepers in the league. He led the Islanders to the best record in the league during the regular season and was selected as the Goalkeeper of the Year, tallying 10 shutouts and a 0.851 goals against average. However, the Islanders lost to Vancouver in the Final, denying Gaudette his first championship. The following season, Gaudette was a central figure in his team's run to the semifinals of the 2008/09 CONCACAF Champions League. He helped to knock off Alajuelense and Santos Laguna on the way to the semifinals, where they eventually lost to Cruz Azul on penalties. In the league, he recorded a 0.74 goals against average to go along with 15 wins and 12 shutouts as the Islanders finished third and returned to the playoffs. One year later, Gaudette helped Puerto Rico upset the Galaxy in the CONCACAF Champions League. That was his final season with the Islanders with Gaudette playing his final season with the Islanders, helping them earn the eighth and final playoff berth before rolling through the playoffs en route to their first championship. He finished his career with the club having appeared in 80 regular season games. 2011: Signed with the NASL's Montreal Impact in February and went on to play in nine games for the NASL side. He made his debut in April in a 1-0 loss at Tampa Bay and recorded his first win on 5/1, keeping his second straight shutout in a 5-0 home win over Edmonton

College Highlights

52

One of the best goalkeepers in St. John's history, Gaudette led the Red Storm to the NCAA Tournament four times from 2000-04 (he missed the 2001 season because of injury), including a berth in the 2003 College Cup Final. His 0.45 goals against average as a sophomore in 2002 is the second best in school history and Gaudette ranks in the top three in school history in all statistical categories for goalkeepers. He became the team's permanent starter in 2002 and allowed less than a goal per game in each season, keeping 27 shutouts and going 42-15-12 in that time.

2005 2006	TEAM Columbus Columbus Columbus	6 11	5 11	495 990	33 60	21 45	0	\$ HO 1 3 0	10 13	1.82 1.18	1 0	1	1 3	3 5	2	
	Totals	17	16	1485	93	66	0	4	23	1.39	1	2	4	8	5	



BRYAN GAUL

Position: Defender Height: 6-5

Weight: 200

Born: August 10, 1989 In Naperville, III.

Hometown: Naperville, III.

Citizenship: USA College: Bradley

How Acquired: Selected by the Galaxy in the first round (19th overall) of the 2012 MLS Supplemental Draft.

A physically imposing force in the heart of the Galaxy defense, Gaul will add depth to LA's corps of central defenders as he continues to learn the position. Possessing a deadly and accurate left foot, Gaul spent the final two years of his college career playing up front, but now turns his focus to trying to stop goals from being scored rather than scoring them himself.

2011: Finished his college career by finishing second in the Missouri Valley Conference in scoring with 11 goals and four assists, including a goal and an assist in the NCAA Tournament. An NSCAA All-Midwest Region and All-Missouri Valley Conference selection, Gaul started all 23 games that the Braves played. Six of his 11 goals were game-winners, by far the most on the team, while his four assists were tied for the second most on the club. A MAC Hermann Trophy candidate, he opened the season with two goals and an assist in a win over Butler and then scored the game-winner in each of the Braves' next two games, giving him three game-winning goals to start the season. Gaul's timely goal scoring was essential for a Bradley team that saw all but two of their games on the season decided by a single goal. After setting up his team's equalizer on the opening round of the NCAA Tournament against Loyola-Chicago, his fourth assist of the season, Gaul scored his final goal of the year in the final seconds of regulation against Louisville in the Second Round of the NCAA Tournament, heading home a long throw in with just 26 seconds left in that game. 2010: Moved to forward and set a career-high with 12 goals to go along with four assists in 22 games. He was named to the All-Missouri Valley Conference first team for the first time and established himself as one of the top forwards in the region. Five of his 12 goals were game-winners as he helped lead Bradley back to the NCAA Tournament for the first time in his career. Gaul had a goal and an assist in the second game of the year against Fairfield and kept on scoring from there. He had the first multi-goal game of his career against Alabama A&M in the Aces Soccer Classic, scoring twice two days after scoring once in a loss to East Tennessee State. He scored in three straight games in early October and then had four more goals and an assist in a three game run later that month. He scored the game-winning goal in an important late season win over Western Illinois and then tallied an assist on the game-tying goal in the second half of the Braves 3-2 upset of Creighton in the Missouri Valley Conference Semifinal, allowing them to then beat SIU Edwardsville in a penalty shootout to win the conference title. 2009: Moved to defense, playing typically at left back but still finished second on the team with three goals while his four assists were tied for the team lead. He was named as an honorable mention All-Missouri Valley Conference selection while claiming the conference's Defensive Player of the Week award once and twice making all-Tournament teams. His first assist came in the season opening win over Northern Illinois and he added another in the 1-1 draw with Memphis three days later. Gaul recorded his first multi-assist game three days later, setting up a pair of goals in a 3-0 win over Mercer that gave him four assists in a three-game span. He scored his first goal of the season against Xavier and added tallies against Drake as well as Eastern Illinois, against who he scored the game's only goal for a 1-0 Braves win. 2008: Finished second on the team as a freshman, scoring four goals and adding an assist while being used primarily in the midfield. Bradley's co-Newcomer of the Year, Gaul made his collegiate debut in a 4-0 win over Memphis, scoring his first goal in that game. He added single tallies against North Florida, Eastern Illinois and Central Arkansas as well an assist against Xavier. The Braves were 4-1-0 when Gaul had a goal or an assist, with two of his goals being

Year	Team	GP	GS	G	Α
2008	Bradley	20	17	5	1
2009	Bradley	18	18	3	4
2010	Bradley	22	21	12	4
2011	Bradley	23	23	- 11	4
	Totals	83	79	31	13









OMAR GONZÁLEZ

#4

Position: Defender Height: 6-5 Weight: 205

Born: October 11, 1988

in Dallas, Texas

Hometown: Dallas, Texas

Citizenship: USA
College: Maryland

How Acquired: Selected by the Galaxy in the first round (3rd overall) of the 2009 MLS SuperDraft.

The 2012 MLS Defender of the Year and a physical force in the center of the LA defense, Gonzalez has rapidly risen the ranks to become one of the best defenders not just in MLS, but in all of Galaxy history. However, the club will be forced to do without his aerial ability at both ends of the field for much of this season as he recovers from a torn ACL that he suffered while on loan in Germany in January.

MLS Highlights

54

2011: The 2011 MLS Defender of the Year, as well as the Galaxy's Defender of the Year and a member of the MLS Best XI, Gonzalez had two goals and an assist in 29 regular season games. With Gonzalez marshaling the center of defense, the Galaxy allowed the fewest goals in the league and equaled an MLS record with 17 clean sheets while adding two more in the playoffs and three in the CONCACAF Champions League. After missing the first three games of the year, Gonzalez returned to the field in April and scored his first goal of the season at Chicago on 4/17. He added a second goal against FC Dallas on 8/6 before tallying an assist at Kansas City on 9/5. Gonzalez also missed time in mid-July after breaking his nose, forcing him to miss the MLS All-Star Game, which he had been named as a starter for. He added a goal and an assist in the U.S. Open Cup and a goal in the Champions League as well. In the playoffs, Gonzalez played every minute of LA's four games, helping the club win their first MLS Cup since 2005. 2010: The Galaxy's 2010 Defender of the Year and an MLS All-Star for the first time in his career, Omar Gonzalez had a breakout season for the Galaxy in 2010. A finalist for the MLS Defender of the Year award and a member of the league's Best XI, Gonzalez started 28 of the club's regular season games, as well as all three postseason games, leading the club in regular season games played and minutes played amongst all field players. He scored his first goal of the year in the 4-0 win at Seattle on 5/8 and then added his second on second half stoppage time of the 1-1 draw at Chicago on 9/4, heading home a Landon Donovan corner kick to save a point for LA. Gonzalez also added a goal in the postseason, scoring the game-winner in the second leg of the Western Conference Semifinal Series win over Seattle at The Home Depot Center when he headed a David Beckham freekick past Kasey Keller to give LA a 2-0 lead. He was booked a team-high eight times on the season and was forced to miss two games through suspension. These were the first two games of Gonzlaez's MLS career that he missed and LA lost both games by 2-0 scorelines. He was the first Galaxy defender to be named to the Best XI since Chris Albright in 2005 and the first LA nominee to be named a finalist for the league's Defender of the Year award since Tyrone Marshall that same season. 2009: The 2009 MLS Rookie of the Year, Gonzalez was the only Galaxy player to start all 30 of the club's regular season games. He made his MLS debut starting and playing all 90 minutes at center back in the season opening 2-2 draw vs. D.C. United on 3/22. He scored the first goal of his MLS career in the following game, heading home a Landon Donovan corner kick in the first half of a 3-2 loss vs. Colorado on

YEAR	TEAM	GP	GS	MIN	G	A	SHT	SOG	FC	FS	OFF	CK	С	Ε	
2009	LA Galaxy	30	30	2672	-1	1	13	4	29	19	0	0	5	0	
2010	LA Galaxy	28	28	2520	2	0	13	4	22	13	0	0	8	0	
2011	LA Galaxy	29	29	2599	2	- 1	18	6	16	21	0	0	3	0	
	Totals	87	87	7791	5	2	44	14	67	53	0	0	16	0	
YEAR	POSTSEASON	GP	GS	MIN	G	Α	SHT	SOG	FC	FS	OFF	CK	С	Ε	
2009	LA Galaxy	4	4	389	0	0	3	0	2	- 1	0	0	0	0	
2010	LA Galaxy	3	3	270	1	1	3	3	2	- 1	0	0	0	0	
2011	LA Galaxy	4	4	360	0	0	0	0	3	9	0	0	0	0	
	Totals	11	11	1019	1	1	6	3	7	11	0	0	0	0	

4/4. Gonzalez later added his first assist of his career on David Beckham's game-winning goal vs. Chivas USA on 8/29. He played the full 90 minutes in 29 of LA's 30 regular season games, missing just the final 28 minutes of the 1-0 vs. Houston on 6/28 because of injury. The 21-year-old led the Galaxy in both minutes played (2,672) and yellow cards (five), collecting his first in the 1-1 draw at FC Dallas on 5/23, while also setting new club rookie records for games started and minutes played and tying the record for games played by a rookie. He helped the Galaxy allow an MLS record 31 fewer goals than the season before and set a club record 12 clean sheets. In the postseason, Gonzalez started all four of the Galaxy's games, going the distance in each of the first three before being forced to exit late in regulation of MLS Cup because of an injury. He joined Sean Franklin as the only two players in club history to have been named MLS Rookie of the Year.

Career Highlights

Joined FC Nurnberg of the German Bundesliga on a six-week loan on January 5, but suffered a torn ACL in his left knee during his first training session with the club, ending the loan and forcing Gonzalez to return to the U.S. in order to undergo surgery.

College Highlight

A three year starter at the University of Maryland, Gonzalez started all 69 of the games in which he appeared in for the Terrapins, helping them win the NCAA Championship as a junior in 2008. Gonzalez finished his college career with seven goals and five assists before turning pro after his junior season. He had a career-high five goals to go along with one assist during his junior season in 2008 when he was named to the NSCAA/adidas All-American First Team and First Team All-ACC while also being named a semifinalist for the MAC Hermann Trophy, which is given out annually to the country's best college soccer player. In the NCAA Tournament, Gonzalez spearheaded a Maryland defense that allowed just one goal in five games and was named the College Cup Defensive MVP. He helped lead the Terrapins to 15 clean sheets in 26 games, including seven in eight games during the ACC and NCAA Tournaments. The 2007 ACC Defensive Player of the Year, Gonzalez was also named to Second Team All ACC and NSCAA/adidas All-American Third Team that season after claiming All-ACC Freshman Team and Soccer America Second Team All-Freshman honors the previous year. He scored his first career-goal in 2006 in a 4-1 win over Bucknell, also adding an assist in that game.

National Team

Gonzalez has collected two caps with the U.S. National Team, making his debut in a friendly against Brazil on August 10, 2010. He played 90 minutes in central defense in that game, which was the National Team's first since the end of the World Cup. He earned his second cap in January, starting and playing the opening 45 minutes in the 1-1 draw with Chile at The Home Depot Center. That was the second straight year that Gonzalez was called into the National Team's January camp. He was also part of a training camp with the U.S. in early February of 2011. He was originally listed in the U.S. squad for a camp in January 2012, but withdrew in order to begin his loan with FC Nürnberg. Prior to joining the Galaxy, Gonzalez represented the U.S. at the Under-17 and Under-20 levels. In 2005, he played for John Hackworth at the FIFA Under-17 World Cup in Peru. He appeared in two games at the tournament as the U.S. was eliminated in the Quarterfinals by the Netherlands. In 2007, he played for Bob Jenkins and the U.S. Under-20's at the Pan-American Games. He started all three games for the U.S., scoring twice in the 4-2 loss to Bolivia.







HECTOR JIMENEZ

Position: Midfielder Height: 5-9 Weight: 140

Born: November 3, 1988 in Huntington Park, Calif. Hometown: Bell Gardens, Calif.

Citizenship: USA

College: University of California - Berkeley

How Acquired: Selected by the Galaxy in the second round (34th overall) of the 2010 MLS SuperDraft.

Looking to play a larger role with the club in his second year on the roster, Jimenez adds depth on the wings and can trouble opposing defenses with his pace and crossing ability. At his best when going one-on-one with an opposing fullback, Jimenez does not need much space in order to whip a cross into the box or push the ball past his man and get into the box.

MLS Highlights
2011: Made two appearances in the regular season, making his MLS debut as a second half substitute in the 2-0 loss at New York on 10/4. He made his first start of the season on 10/24, playing the full 90 minutes in the regular season finale at Houston. The Galaxy leader with three Reserve League goals in nine games, Jimenez also made one appearance in the CONCACAF Champions League, coming on in the second half against Morelia on 9/28, helping LA grab a 2-1 win. He made his first team debut in the U.S. Open Cup Quarterfinal at Seattle on 7/13, coming on for Landon Donovan. He played in both of the Galaxy's games at the Herbalife World Football Challenge, coming on at halftime against Real Madrid and starting the game against Manchester City.

Was a three-time All-Pac-10 selection during his five years at Cal – Berkeley, scoring five times and adding 28 assists in 75 games for the Bears. He had five goals and 22 assists after being forced to miss the 2007 season with an injury, earning All-Pac-10 honors in each of those years. He led his team to the NCAA Tournament four times in his five years on campus, including a quarterfinal berth as a senior in 2010, matching the school's best-ever finish in the Tournament. The Bears also won the Pac-10 that season, going 8-1-1 in the conference. His 28 career assists were the second most in school history when he left Berkeley while his nine assists as a junior were the most in the conference.

56

Was a member of the U.S. Under-17 National Team Residency Program in Bradenton, Fla. in 2004 and 2005.

YEAR TEAM GS MIN G SHT SOG FC FS OFF CK 2011 LA Galaxy 115



BRYAN JORDAN

Position: Defender Height: 5-8 Weight: 160

Born: September 13, 1985 in Pasadena, Calif.

Hometown: Temple City, Calif.

Citizenship: USA College: Oregon State

Last Club: Portland Timbers (USL First Division)

How Acquired: Signed by the Galaxy on March 25, 2008.

A versatile speedster who began his career as a forward and has now found a home at right back. Jordan continues to learn and adapt to the position while bringing the tricks of the trade that he learned as a forward and a winger to his new position. One of the longest tenured players on the club as he enters his fifth season in LA, he remains one of the most athletic players in Bruce Arena's sauad.

MLS Highlights

2011: Played in 13 games for the Galaxy during the regular season, making a career-high five starts while recording two assists. Both assists came in the 3-0 home win over Vancouver on 9/17, setting up goals for Robbie Keane and Mike Magee. He also appeared in a pair of U.S. Open Cup games and three CONCACAF Champions League matches, however he missed the last month of the regular season and the postseason after rupturing a tendon in a finger on his left hand at New York on 10/4. 2010: Made just eight appearances and two starts in his third season with the Galaxy, with both of the starts coming at right back, a position that he had not played before at the professional level. He made his season debut in the 2-1 win vs. Real Salt Lake on 4/17, replacing the injured Sean Franklin. He then came on for the injured A.J. DeLaGarza late in the 1-0 win at Colorado on 5/5 before starting the next two games. He was the right back for LA in the 4-0 win at Seattle on 5/8 and then again for the 0-0 home draw with Toronto FC on 5/15. The Galaxy allowed just one goal with him on the field in the regular season, with the club going 5-1-2 in the eight games that he played. He also saw action in three Open Cup or Champions League games, playing the full 90 minutes in both of LA's Open Cup games and also starting the 2-1 win at Puerto Rico on 8/4 in the second leg of their CONCACAF Champions League Preliminary Round Series. 2009: Appeared in a career-high 19 games during his second season with the Galaxy, scoring one goal and establishing himself as one of Bruce Arena's first options off the bench. He was in the 18-man squad for 29 of LA's 30 regular season games, coming of the bench a team-high 17 times. He scored his only goal of the season late on 4/18 to give the Galaxy a 1-1 draw at San Jose. He started and played the full 120 minutes in the U.S. Open Cup Play-In Game defeat vs. Colorado on 4/7, converting his penalty kick in the game's deciding shootout. Jordan scored the Galaxy's second goal in the 2-2 draw vs. AC Milan on 7/19, heading home a David Beckham corner kick. 2008: Split his rookie season in MLS between Los Angeles and Portland, spending much of the summer on loan to the Timbers. Made his MLS debut as a second half substitute in the 2-1 loss vs. New York on 5/10. Made his second appearance and first start on 9/6 vs. Real Salt Lake and scored the first goal of his career in the 9th minute, making him the first Galaxy player to score in his first career start since Kevin Harmse on 4/28/07. He added an assist in the second half of that game, setting up Edson Buddle for the game-tying goal in the 2-2 draw. He went on to start three more matches on the season to finish the year with seven appearances and four starts. Jordan made seven appearances ances for the Galaxy Reserves, scoring a team-high four goals.

USL First Division Highlights

2008: Had three separate loan spells with the Timbers, appearing in nine games. Jordan scored three goals while adding two assists in those nine games to finish tied for second on the team in each statistic. He was named to the USL First Division Team of the Week on three occasions. 2007: Jordan played 1,506 minutes in 26 matches as a rookie with the Portland Timbers. He scored five goals and added one assist in league play, as well as one postseason tally. He also added three other goals in friend-

YEAR	TEAM	GP	GS	MIN	G	A	SHT	SOG	FC	FS	OFF	CK	С	E
2008	LA Galaxy	8	4	366	-1	- 1	5	4	11	5	2	0	- 1	0
2009	LA Galaxy	19	2	470	1	0	7	3	10	13	1	0	2	0
2010	LA Galaxy	8	2	268	0	0	1	0	6	2	0	0	- 1	0
2011	LA Galaxy	13	5	581	0	2	0	0	6	6	1	0	- 1	0
	Totals	48	13	1685	2	3	13	7	33	26	4	0	5	0

58



lies. He was a twice named to the USL First Division Team of the Week, doing so in Week 4 after scoring his first goal of the year in a 2-2 draw with Seattle and then again two weeks later when he scored one goal and set up a second in a 2-0 home win over California. He scored first professional goal in an exhibition game against Mexico's Necaxa on 5/9, scoring the only goal in a 1-0 win. He added two more goals in a 4-1 win over Toronto FC in October, scoring both goals within three minutes of entering the match early as a substitute in the first half.

Played four years at Oregon State where he played alongside Galaxy teammate Alan Gordon as a freshman. Jordan scored 15 goals in 68 career games for the Beavers, including five goals in both his junior and senior seasons, placing him second on the team in goals each year. A two-time Pac-10 All-Academic first team selection, Jordan also earned an All-Pac-10 honorable mention as a senior in 2006. He scored with the first touch of his college career against Gonzaga and went on to establish himself as one of the Beavers' top scoring threats.

Was called into the U.S. Under-23 National Team for the Toulon International Tournament, appearing one game. He made his U.S. debut in the 1-0 loss to the Ivory Coast, playing 71 minutes up front before being replaced by Ellis McLoughlan. His call-up to the team was his first-ever inclusion with the National Team at any level.



JUNINHO

Position: Midfielder

Height: 5-7 Weight: 145

Born: January 8, 1989 in San Jose dos Campos, Brazil

Hometown: San Jose dos Campos, Brazil

Citizenship: Brazil

Last Club: Sao Paulo (BRA)

How Acquired: Signed by the Galaxy on loan from Sao Paulo on February 7, 2012.

Back for a third season with the Galaxy on loan from Sao Paulo, Juninho is a fan favorite whose partnership with David Beckham in central midfield last season was the impetus for the club's success. Equally tough tackling and gritty as he is creative and calm on the ball while also owning one of the best long range shots in MLS, his workrate in front of the back four allows his fellow midfielders the chance to push forward and cause problems for opposing defenses.

2011: Established himself as one of the top midfielders in MLS, earning a spot on the MLS All-Star Team for the first time and helping LA win MLS Cup. He appeared in 30 regular season games, scoring four goals and adding two assists while combining with David Beckham to form one of the best central midfield duos in Major League Soccer. He scored the Galaxy's first two goals of the season, scoring in the 1-0 win at Seattle (3/15) and the 1-1 draw vs. New England (3/20). He would add game-winning goals at Colorado (6/18), a game in which he also had an assist, and at home vs. FC Dallas (8/6). His impact was even more profound in the CONCACAF Champions League, where he scored the game-winning goal in each of LA's final two games in group play, giving the Galaxy a 2-1 home win over Morelia and a 1-0 win at Motagua, which gave LA a first place finish in Group A. The only Galaxy player to be sent off in both MLS and the Champions League, Juninho was then shown a red card after the end of the first game of the Conference Semifinal Series at New York. He missed the second game of that series but played the full 90 minutes in the Conference Championship win over Real Salt Lake and MLS Cup against Houston. 2010: One of the Galaxy's breakout stars in 2010, Juninho was a constant fixture in the center of the LA midfield in his first year with the club. He made his MLS debut in the season opening win over New England and went on to start 25 regular season games for the club. He missed three games after twice having to return to Brazil as a result of deaths in his family. He finished the year with two goals and two assists in MLS play while also adding a goal in the Open Cup, scoring the eventual game-winner against AC St. Louis in the Third Round of that competition on 6/29 for his first-ever goal for the club. He scored his first MLS goal a few days later, beating Kasey Keller from 35 yards out. That goal was later selected as the runner-up for the AT&T MLS Goal of the Year. He also added the eventual gamewinner early in the second half of the regular season finale against FC Dallas on 10/24, a game that LA won 2-1. Just as each of his goals was a game-winner, both of his assists on the season helped to set up Edson Buddle for eventual game-winning goals. His first came in his fourth MLS game, setting up Buddle for his second goal in the 2-1 win vs. Real Salt Lake on 4/17 and then providing the final pass on Buddle's goal in the first half of the 1-0 win at New York on 8/14. Despite his size, Juninho is also a tough and tenacious tackler, collecting five yellow cards on the season, however, he played the final three months of the season without receiving one, meaning that he was able to avoid a suspension for yellow card accumulation.

Career Highlights

2012: Signed a contract extension with Sao Paulo and trained with the club ahead of the start of their 2012 season before re-joining the Galaxy in February. 2004-09: Played for Sao Paulo of the Brazilian Campeonato after originally joining the club in 2004. He came through the youth ranks of Sao Paulo, having played on the Sao Paulo team that won the U-17 Paulista Championship in 2006 and finished second at that year's Mundialito in Spain. He was also a member of the team that won the Super Group of the 2007 Dallas Cup, defeating Real Madrid and Chelsea en route to the title. In 2009, he was loaned out to Toledo in the First Division of the Brazilian Parana Championship, playing there alongside both Alex Cazumba and Leonardo.

YEAR 2010 2011	TEAM LA Galaxy LA Galaxy Totals	GP 25 30 55	GS 25 30 55	MIN 2006 2556 4562	G 2 4 6	A 2 2 4	30 39 69	9 13 22	FC 37 35 72	FS 26 43 69	OFF 0 0 0	CK 6 8 14	C 5 4 9	E 0 1
YEAR 2010 2011	POSTSEASON LA Galaxy LA Galaxy Totals	GP 3 3 6	GS 3 3 6	MIN 270 270 540	G 0 0	A 0 0 0	5 2 7	SOG 1 1 2	FC 4 3 7	FS 0 2 2	OFF 0 0	CK 0 0 0	C 1 1 2	E 0 1



THE TEAM





ROBBIE **KEANE**

#7

Position: Forward Height: 5-9 Weight: 160 Born: July 8, 1980 in Dublin, Ireland

Hometown: Dublin, Ireland

Citizenship: Ireland

Last Club: Tottenham Hotspur (ENG)

How Acquired: Signed by the Galaxy on August 15, 2011.

Now entering his first full season with the club, Keane's arrival helped to reenergize the Galaxy roster last season while his goal scoring and creative abilities were central to the club's success in the postseason. The captain of Ireland, meaning that he is expected to miss part of the season while at the European Championships, Keane is one of the most talented forwards in MLS and he will look to illustrate that this year.

MLS Highlights

2011: Signed with the Galaxy on 8/15 and made his debut five days later, scoring the team's first goal in a 2-0 home win vs. San Jose. He made his CONCACAF Champions League debut on 8/25 in a 2-0 win vs. Alajuelense and then scored his first goal in that competition at Morelia on 9/13, giving LA a 1-0 lead early in the second half. He looked to have scored a late winner in that game, only for the strike to be wrongly called back by the referee's assistant. Keane scored his second goal in MLS play four days later while also adding an assist in the 3-0 win vs. Vancouver on 9/17. He played just two more games for the club before the postseason, one in the Champions League at Alajuelense and at home vs. Real Salt Lake because of injuries and international duty, but he was fully fit for the MLS Cup Playoffs. He started all four games during the postseason, hitting the post or crossbar in each of the games with New York as well as the Conference Championship against Real Salt Lake. He scored his first postseason goal in the 68th minute of that game, giving his team a comfortable 3-1 advantage. He was back in the starting lineup for MLS Cup and helped set up Landon Donovan's game-winning goal to give LA a 1-0 win and their third MLS Cup championship. After the season, Keane played in all three of the club's international friendlies, scoring a team-best four goals on the Asia Pacific Tour.

Career Highlights

2012: Joined Aston Villa on loan ahead of the start of the 2012 MLS season. He made his debut for the club in a 1-1 draw with Everton on 1/14, facing Galaxy teammate Landon Donovan. He made his first start for the club a week later and scored twice. leading Villa to a 3-2 win. He went on to appear in seven games for the club, scoring his third and final goal for Villa against Newcastle. 2009-11: Returned to Tottenham and scored 15 goals for the club in 49 games over the next three seasons. During that time he enjoyed a wildly successful loan to Celtic of the Scottish Premier League, scoring 16 goals in 19 games for the club while also spending time on loan at West Ham, scoring twice for them in 10 games during the 2009-10 season. 2008-09: Keane signed with Liverpool in August 2008 and scored seven goals in 28 games for the club, including five in the Premier League, but he returned to Tottenham in January 2009. 2002-08: Joined Tottenham Hotspur for the first time in August 2002 and instantly became one of their top goal scorers, tallying more than 100 goals in six seasons for the club, including a career-best 23 goals in 54 games during the 2007-08 campaign. A total of 80 of the 107 goals he scored were in the Premier League where he reached double figures in goals in all six seasons. His first spell at the club ended after helping Spurs win the League Cup in 2008, playing 102 minutes in that game while helping Spurs beat Chelsea 2-1 in extra time. 2000-02: Joined Leeds United initially on loan in December 2000 and went on to score nine goals in 18 Premier League games for the club, helping them to a fourth place finish. After making his move to the club permanent, Keane scored nine goals in 33 games during the 2001-02 season but was then sold to Spurs early the following season. 2000: Spent six months playing for Inter Milan in Serie A after signing for the club in July. He appeared in 14 games for the club in all competitions, scoring three times but was loaned to Leeds United in soon after arriving in Italy, limiting him to just six games in Serie A. 1999-2000: Joined Coventry City early in the 1999-2000 Premier League season

TEAM LA Galaxy				SOG 3				
POSTSEASON LA Galaxy								

and helped the Sky Blues to a 14th place finish, scoring 12 goals in 31 games in the league before being sold to Inter Milan ahead of the start of the following season. 1997-99: Made his professional debut at the age of 17 for Wolverhapton Wanderers after rising through the club's youth ranks. He scored twice on his debut against Norwich City and scored more than 10 goals in each of his two full seasons with the club before being sold to Coventry City in 1999.

National Team

Ireland's all-time leader in goals and their current captain, Keane has 53 goals in 114 appearances for his country. A member of Ireland's Under-18 European Championship winning sides in 1998, Keane made his full international debut against the Czech Republic in March 1998 and scored his first goals for Ireland seven months later in a win over Malta in October. A member of Ireland's squad at the 2002 FIFA World Cup, he scored three times in four games at the tournament. His first came from a stoppage time equalizer against Germany before scoring his team's first goal in the 3-0 win over Saudi Arabia that booked Ireland a berth in the Round of 16. There, Ireland would face Spain and Keane would score a 90th minute penalty to tie the score at 1-1 and send the match to extra time and then penalties. He would convert his spot kick in the deciding penalty shootout but Ireland would lose 3-2 and were eliminated from the World Cup. He scored his 22nd and 23rd goals for Ireland in October 2004 to become the country's all-time leading goal scorer, tallying twice in a 2-0 home win over the Faroe Islands. He was appointed Ireland's captain in March 2006 and led Ireland to the playoffs for the 2010 FIFA World Cup, scoring six times in 12 qualifiers, only to see Ireland controversially lose to France in the playoffs. He collected his 100th cap for Ireland on 8/11/10 in a friendly with Argentina. He scored the 45th goal of his career for Ireland at home against Russia on 10/8/10 in a Euro 2012 qualifier with that being the first time in Ireland had lost a game when Keane scored a goal. He went on to score seven times in 11 qualifiers, including two in the playoff against Estonia to lead his team to a spot in the 2012 European Championships, their first major international tournament in 10 years. His eight goals for Ireland in 2011, which included the 50th of his career in a win over Macedonia, were the most of his international career in a single year.





DAN KEAT

#15

Position: Midfielder Height: 5-10 Weight: 170

Born: September 28, 1987 in Barnstaple, England

Hometown: Wellington, New Zealand

Citizenship: New Zealand
College: Dartmouth

How Acquired: Selected by the Galaxy in the first round (3rd overall) of the 2011 MLS Supplemental Draft.

Now in his second season with the Galaxy, Keat looks to continue to grow as a player while providing depth and versatility in the squad. Capable of playing anywhere in the midfield as well as all across the defense, the New Zealand international is calm and composed on the ball, as well as adept at reading the game, allowing him to often get out of tight situations.

MLS Highlights

2011: Led all Galaxy rookies with five league games played despite missing all of the preseason and the first month of the season while recovering from a fractured left heel that he suffered at the MLS Combine. He was in Galaxy's 18-man squad for the first time on 7/30 at Vancouver, coming on for the final five minutes of that game for his MLS debut. He also came off the bench in the second half at Portland (8/3), vs. San Jose (8/20) and vs. Vancouver (9/17) before making the first start of his career in the regular season finale at Houston on 10/24, playing the full 90 minutes in central midfield. Keat, who played in eight of LA's nine Reserve League games, also played in each game of the Herbalife World Football Challenge against Real Madrid and Manchester City.

College Highlights


A four-year starter at Dartmouth, Keat finished his career with 20 goals and 14 assists in 64 games for the Big Green, leading them to the NCAA Tournament four times in five years. He was a Third Team All-American as a junior in 2009 when he set careerighs with eight goals and six assists with one of those goals coming in the NCAA Tournament. Behind Keat's leadership, Dartmouth reached the Third Round of the Tournament in 2010 before falling to UCLA. Despite missing the 2008 season because of a knee injury, Keat was an All-ly League selection all four years that he played their, earning First Team honors in his freshman, innior and senior years and a Second Team berth as a sophomore.

National Team

62

A member of New Zealand's Under-20 National Team from 2006-07, he captained his country at the 2007 FIFA Under-20 World Cup, starting and playing the full 90 minutes in each of their first two group games against Gambia and Portugal. He was in contention for a spot in New Zealand's squad at the 2008 Beijing Olympics, only to suffer an injury in the Spring of that year that ruled him out of the tournament. He earned his first call-up to the full national team in February 2012 ahead of All Whites' friendly against Jamaica in Auckland on 2/29/12.

YEAR TEAM GP GS MIN G A SHT SOG FC FS OFF CK C E 2011 LA Galaxy 5 1 117 0 0 3 0 2 2 0 0 0 0



LEONARDO

#22

Position: Defender Height: 6-2 Weight: 185

Born: February 5, 1988 in Sao Paulo, Brazil

Hometown: Sao Paulo, Brazil

Citizenship: Brazil

Last Club: Sao Paulo (BRA)

How Acquired: Signed by the Galaxy on February 7, 2012.

Back for a third season with the club, Leonrado is now a member of the Galaxy on a permanent basis after spending the last two years with the club on loan. A powerful and athletic center back, he missed much of last year after suffering a serious knee injury in April 2011 from which he continues to recover. His return to the field will help provide another physical force in defense in the absence of Omar Gonzalez.

MLS Highlights

2011: Started each of the first seven games of the year in central defense, helping LA to a 3-1-3 record. He played the full 90 minutes in each of those games, helping his team keep three clean sheets. He scored the first goal of his MLS career on 4/2, heading home a David Beckham freekick in a 1-0 home win over Philadelphia. However, he tore the ACL and LCL in his right knee in second half stoppage time of the 2-1 win at Chicago on 4/17. He was forced to undergo surgery a few days later and missed the rest of the season. 2010: A key figure in the heart of the Galaxy defense at the start of the season, Leonardo saw his first season with the club blighted by injuries, which limited him to just 10 games. He started the first three games of the year, helping the club keep a clean sheet in each before suffering a right quad strain that kept him out for nearly three months. After returning in July, he made just seven additional appearances. He made four appearances in the Open Cup and Champions League, starting all four of LA's games in those two competitions.

Career Highlights

2001-09: Played for Sao Paulo of the Brazilian Campeonato after originally joining the club in 2001 at the age of 13. He was a member of Sao Paulo's league championship team in 2008, despite not appearing in any games for the first team. Leonardo came through the youth ranks of the club, having played on the Sao Paulo team that won the Super Group of the 2007 Dallas Cup, defeating Real Madrid and Chelsea en route to the title. He also appeared for the club's U-15 and U-20 teams. In 2009, he was loaned out to Toledo in the First Division of the Brazilian Paraná Championship, playing there alongside both Alex Cazumba and Juninho, who joined the Galaxy with him in 2009.

National Team

Has played for both the Brazilian U-16 and U-17 National Teams, joining the U-16's twice during the summer of 2004 and then training with the U-17's in November of that year.

YEAR	TEAM	GP	GS	MIN	G	Α	SHT	SOG	FC	FS	OFF	CK	С	E
2010	Los Angeles	10	10	855	0	0	4	1	11	8	0	0	0	0
2011	Los Angeles	7	7	630	1	0	2	- 1	5	5	0	0	- 1	0
	Totals	17	17	1485	1	0	6	2	16	13	0	0	1	0





MAGEE

#18

Position: Midfielder Height: 5-10 Weight: 160

Born: September 2, 1984

in Chicago, III.

Hometown: Chicago, III.

Citizenship: USA

Last Club: New York Red Bulls (MLS)

How Acquired: Traded to the Galaxy from the New York Red Bulls in exchange for a second round pick in the 2010 MLS SuperDraft on January 14, 2009.

A breakout star in 2011, Magee's versatility allowed him to finish second on the club in goals, which included three in the postseason, while also becoming the club's unquestioned starter on the left side of midfield. For all of his attacking contributions however, Magee may be best known for his emergency spell in goal last year in San Jose, keeping the Earthquakes off the scoreboard and helping earn his team a tie and himself a permanent place in the heart of Galoxy fans.

MLS Highlights

2011: Tallied his best season in a Galaxy uniform, scoring 10 goals in all competitions and winning MLS Cup for the first time in his career. The only player on the club to score in the regular season, the postseason, the U.S. Open Cup and the CONCACAF Champions League, Magae finished third on the team with five regular season goals before adding three more in the postseason to finish as the joint top scorer in the MLS Cup Playoffs. He also added goals in the Open Cup and Champions League to join Adam Cristman and Omar Gonzalez as the only three players on the team to score in each of those competitions as well as the regular season. He scored twice in the 3-0 win vs. Vancouver on 9/17 for his first multi-goal game in exactly six years. He also added regular season goals at D.C. United on 4/9, and at home against FC Dallas on 8/6 and San Jose on 8/20 in addition to his goals at home against the L.A. Blues (6/28) and at home against Morelia in the Champions League on 9/28. His goal at home against FC Dallas was his first-ever goal for the club at home. The Galaxy were 8-0-1 when he scored a goal, including 3-0-0 in the playoffs when he scored in both legs of the Conference Semifinal Series against New York and then again in the Western Conference Championship win over Real Salt Lake. Two of those games were game-winning goals while his goal vs. New York in the second leg of the Conference Semifinal Series was the Series dinching goal. In addition to his offensive exploits, Maqee also

YEAR	TEAM	GP	GS	MIN	G	Α	SHT	SOG	FC	FS	OFF	CK	С	E	
2003	MetroStars	29	19	1709	7	2	44	25	33	43	- 11	13	1	0	
2004	MetroStars	22	18	1536	3	4	30	15	23	38	4	58	4	0	
2005	MetroStars	29	21	1835	5	5	27	13	36	36	9	20	2	0	
2006	New York	17	9	938	3	1	23	12	28	16	4	0	4	1	
2007	New York	7	0	144	0	0	5	3	5	5	0	0	0	0	
2008	New York	26	18	1665	5	- 1	35	19	25	21	2	24	2	0	
2009	LA Galaxy	23	19	1507	2	6	24	8	17	26	3	23	3	0	
2010	LA Galaxy	16	9	789	- 1	1	19	8	10	9	5	- 1	2	0	
2011	LA Galaxy	27	20	1772	5	0	28	- 11	30	34	3	3	2	0	
	Totals	196	133	11895	31	20	235	114	207	228	41	142	20	1	
YEAR	POSTSEASON	GP	GS	MIN	G	A	SHT	SOG	FC	FS	OFF	СК	С	Ε	
2003	MetroStars	2	- 1	86	0	0	4	1	3	3	1	2	0	0	
2006	New York	1	0	3	0	0	0	0	0	0	- 1	0	0	0	
2009	LA Galaxy	4	4	370	2	0	12	3	4	5	0	0	0	0	
2010	LA Galaxy	3	3	225	0	0	5	2	4	5	1	0	0	0	
2011	LA Galaxy	4	4	360	3	0	9	3	1	5	0	0	0	0	
	Totals	14	12	1044	5	0	30	9	12	18	3	2	0	0	

had a memorable turn in goal on 6/25 at San Jose. He replaced Josh Saunders after he was shown a red card late in the first half and proceeded to make three saves in 48 minutes of action. He earned the MLS Save of the Week award and was voted the MLS Player of the Week. 2010: Limited to just 16 games because of injury, Magee finished the season with a goal and an assist in his second year with the Galaxy. He assisted on Edson Buddle's second half goal in the first leg of the Honda SuperClasico against Chivas USA on 4/1. He then scored his first goal of the year, finishing off a pass from Tristan Bowen to give LA a 1-0 win at FC Dallas on 5/20. However, he was forced to miss two and a half months of actual time while recovering from surgery to repair a sports hernia, missing eight games from 6/5-8/1. He returned to the field on 8/4 at Puerto Rico in the CONCACAF Champions League and then returned to MLS action on 8/14 at New York. He only started three of the club's 11 regular season games after being activated from the Disabled List on 8/13, but then started all three of the club's postseason games. 2009: Acquired by the Galaxy prior to the start of the 2009 season, Magee set a career-high and tied a team-high with six assists, while adding two goals in 23 games. He made his Galaxy debut in the season opener vs. D.C. United on 3/22 and scored his first goal for the club late in second half stoppage time of the 2-2 draw at Real Salt Lake on 5/6. Magee tallied his first assist four days later in a 1-1 draw at Seattle and added assists on 5/23 at FC Dallas, 6/20 at San Jose, 6/28 vs. Houston and 7/11 at Chivas USA. On 8/19, in his first game back in his native Chicago as a member of the Galaxy, Magee scored the game-winning goal and then assisted on Landon Donovan's second half tally. That was his first game with both a goal and an assist in nearly a year, dating back to 8/24/08 when he was a member of the Red Bulls. In the postseason, Magee started all four of the Galaxy's games and finished as the club's second leading scorer with two goals in 370 minutes of action. He scored LA's first goal of the playoffs in the 14th minute of Game One of the Western Conference Semifinals Series at Chivas USA. He then scored the Galaxy's only goal at MLS Cup 2009, beating Nick Rimando from close range late in the first half of that game. Magee, who became the 30th different player in MLS history to score a goal for his team in MLS Cup, also converted his penalty in the MLS Cup deciding shootout. 2008: Enjoyed his best season statistically since 2005, recording five goals and an assist. Converted a penalty kick in 2-0 win over San Jose on 4/27 for his first goal since 7/22/06. Magee scored in three-straight games during a three-game winning streak in August. The streak began with the game-winning goal in a 4-1 win vs. D.C. on 8/10. He added the game-winner in a 2-0 win over Toronto FC on 8/17 and then rounded out the scoring by tallying the Red Bulls' third goal in a 3-0 home win over Houston on 8/24. Magee also had an assist in that game, setting up Juan Pablo Angel for the game-winning goal after just eight minutes. He scored his final goal of the year in the 5th minute of a 5-4 loss to the Rapids on 9/27, 2007: Was limited to just seven games on the season after recovering from offseason knee surgery. He came on as a substitute in seven straight matches between 8/12-9/15, before a right knee injury forced him to miss the rest of this season. 2006: Magee tallied three goals and one assist in 17 games. He was limited to just nine starts as a result of injury, but he did score the game-winning goal in the second half of a 1-0 win over Kansas City at home on 7/22 He made his season debut on 4/20 vs. D.C. United, tallying an assist in a 4-1 loss, which was the first loss for the club as the New York Red Bulls. 2005: Set a then-career-high with five assists to go along with five goals on the season. Magee tallied the first multi-goal game of his career on 9/17 vs. New England, tallying twice in a 5-4 win. The MetroStars were 4-1-4 when he tallied either a goal or an assist. 2004: Scored three goals and recorded four assists in 18 starts on the year. He scored the MetroStars' first goal of the season in a 3-1 win at Columbus on 4/3. Added a goal and an assist in a 2-1 win vs. LA at Giants Stadium on 6/19, scoring the game-winner in the 90th minute and scored the game-tying goal in the 3-2 win vs. New England on 9/11. 2003: He made his professional debut and became the youngest player in New York history at the time at 18 years, 222 days on 4/12 vs. Columbus in the season opener. At 18 years, 236 days, Magee became the youngest player to score a goal in New York history on 4/26 at Columbus, tallying the game-winning goal in a 1-0 win. He led the MetroStars in games played that season and was second on the team with a career-best seven goals to go along with two assists. He had the game-winning goal in a 1-0 win over the Galaxy on 6/21. Five of his seven goals were scored on the road, with the MetroStars going 4-1-2 in games that he scored in.

National Team

Magee began his National Team career in the Fall of 2000 during a two-year stay at the U.S. Under-17 residency camp in Bradenton, Fla. before being drafted by the MetroStars. He has also represented the U.S. U-18, U-20 and U-23 National Teams. He played for the U.S. at the 2001 Under-17 World Cup in Trinidad and Tobago, appearing in all three games for the Red, White and Blue and scoring a goal in a 5-3 loss to France. In 2003, he represented the U.S. at the Under-20 World Cup in the United Arab Emirates. He played in two games at the tournament, scoring the game-winning goal in the opening game of the tournament for the U.S., a 3-1 win over Paraguay. In late 2004 he was called into senior National Team camp for the first time. He has yet to earn his first cap.







JACK McBEAN

Position: Forward Height: 6-0 Weight: 175

Born: December 15, 1994 in Newport Beach, Calif.

Hometown: Newport Beach, Calif.

Citizenship: USA

How Acquired: Signed by the Galaxy as a Homegrown Player on January 31, 2011.

The youngest player in club history ever to score a goal, McBean is one of the brightest young stars on a Galaxy roster that is heavy with veteran presence. Still just 17-years-old, McBean continues to grow and understand the game, allowing him to use his incredible skill set to his full advantage. Good in the air or with the ball at his feet, McBean's will look to play a bigger role with the club in his second season as a pro.

MLS Highlights
2011: Joined the Galaxy in January as the club's first Homegrown player since Tristan Bowen in 2008. He made his debut in the 18 man sauad on 7/20 gaginst Columbus, but he did not come on in that game. He made his first team debut four days later when he played the second half of the friendly against Manchester City as part of the Herbalife World Football Challenge. He made his MLS debut in the regular season finale against Houston, playing the full 90 minutes up front in that game to become the youngest player in club history ever to start and play in a game. He scored LA's only goal in the 88th minute of that game to become, at 16 years and 312 days old, the youngest player in club history to score a goal by more than two years. In addition, McBean led the Galaxy with four assists in the Reserve League, appearing in five game while making four starts.

Academy Highlights

2011: Continued to play for the Galaxy U-16's after signing with the first team, helping them win the first Development Academy championship in club history. He scored in the Semifinal win over Seattle after returning from the 2011 FIFA U-17 World Cup in Mexico. 2010: Officially joined the Galaxy Academy U-16 team in the summer of 2010. Debuted for the team at the 2010 SUM U-17 Cup in Houston, playing in two of the Galaxy's three games at the tournament. He made his U.S. Soccer Development Academy debut in a 4-0 win over Real Salt Lake in Arizona, scoring a goal. He went on to record a team-best nine goals in 10 games for the Galaxy U-16's, helping them to a 10-0-1 record in Development Academy play, which was the best amongst all U-16 teams. McBean scored a goal in six of the 10 games that he played in, including a hat trick against South Carolina United FC at the annual Winter Showcase in Arizona. While at the Showcase, McBean also played in one of the Academy Select games, which brings a number of the nation's top young players together on the same field. In that game, McBean scored just five minutes after entering the match, leading his team to a 2-1 win.

National Team

66

Was named as one of 40 players selected for the U.S. Soccer Under-17 National Team Residency Program in January 2011, shortly before signing with the Galaxy. He travelled to Florida with the U-17's and made his international debut in a friendly in Montego Bay, Jamaica on 1/28/11. He made a series of friendly appearances ahead of the start of the CONCACAF Championships and then played in four of the five games that the U.S. played in the tournament, making two starts and setting up all three goals in the 3-0 win over Canada in the Final. He was one of 20 players named to the U.S. squad for the 2011 FIFA U-17 World Cup in Mexico and made one appearance at the tournament, coming one in the second half of the Round of 16 loss to Germany.

YEAR TEAM GS MIN G A SHT SOG FC FS OFF CK C E 2011 LA Galaxy



TOMMY MEYER

Position: Defender

Height: 6-2 Weight: 175

Born: March 20, 1990 in St. Louis, Mo.

Hometown: St. Louis, Mo.

Citizenship: USA College: Indiana

How Acquired: Selected by the Galaxy in the first round (19th overall) of the 2012 MLS SuperDraft.

The Galaxy's first round pick in the SuperDraft, Meyer is another in the long line of talented rookie defenders that have come through the Galaxy in recent years. Calm and composed in the center of defense, while also with the ball at his feet, Meyer will be asked to help fill the void alongside A.J. DeLaGarza that was created by the injury to Omar Gonzalez while also making a name for himself in his first year with the club.

College Highlights

2011: An All-Big Ten selection as a senior, Meyer started all 22 of Indiana's games while recording a career-high seven assists and helping his team keep nine clean sheets on the season. Four of his seven assists came in two games as he tallied two assists in the 6-0 win over Dayton and the 2-0 win over Rutgers before adding single assists in the 3-2 home loss to Louisville, the 4-1 win at Michigan and against Northwestern in the Big Ten Semifinal. He entered the season never having more than two assists in a game but finished his senior season second in the conference. 2010: Appeared in and started 19 of IU's 20 games, and was named to the All-Big Ten second team. He had two assists on the year, tallying one in the 2-1 loss at Brown and his second in the 2-1 win over Michigan when he set up Caleb Konstanski for the eventual game-winning goal. 2009: Firmly established himself in the starting lineup, starting all 22 games that he played in as Indiana kept 10 clean sheets, including four in wins over top 25 teams. He recorded the first assist of his collegiate career in the 1-0 win at Wisconsin on 9/25. In the NCAA Tournament, he led a defense that kept two clean sheets and allowed just one goal in three games. 2008: Appeared in 18 games while making 16 starts as a freshman, helping the Hoosiers record seven shutouts, including two in the NCAA Tournament. Was named to the Big Ten All-Freshman Team and the College Soccer News All-Freshman second team.

Year	Team	GP	GS	G	Α
2008	Indiana	18	16	0	0
2009	Indiana	22	22	0	1
2010	Indiana	19	19	0	2
2011	Indiana	22	22	0	7
	Totals	81	79	0	9





THE TEAM

MURRAY

Position: Defender Height: 5-11 Weight: 165

Born: August 4, 1998 in Columbus, Ohio

Hometown: Grove City, Ohio

Citizenship: USA College: Louisville

Last Club: Sevilla FC Puerto Rico (PR)

How Acquired: Joined the club on trial at the start of preseason in January 2012.

A former SuperDraft pick of Sporting Kansas City, Murray joined the Galaxy on trial at the start of preseason and continues to impress the clubs coaching staff. Strong defensively but also intelligent in when to attack from his left back position, Murray played a big role in Louisville's run to the College Cup Final in 2010 and will now look to backup Todd Dunivant while helping the Galaxy return to MLS Cup in 2012.

Career Highlights

2011: Signed with Sevilla FC Puerto Rico of the USL Pro League and played in one game with the team in that competition. He left the club after Sevilla left the USL in May and spent time training with Sporting Kansas City.

College Highlights

68

Played four years at Louisville, where he was a three-year teammate of rookie midfielder Kenney Walker, starting for the Cardinals in each of his final three seasons there. He helped lead his team to their first-ever BIG EAST title as a junior, scoring the gamewinning goals in the title-clinching win over Villanova. Louisville repeated as conference champions during his senior season, finishing the regular season undefeated and remaining so all the way to the College Cup Final, where they fell to Akron 1-0 for their first defeat in 24 games that season. He played in 84 games in his four seasons with the Cardinals, making 64 starts while scoring eight goals and adding seven assists. He missed just two games during his college career, with each coming during his senior season. Murray set career-highs with three goals and three assists as a sophomore and then matched that figure with three more goals as a senior, including one in the BIG EAST Tournament Semifinal win over Notre Dame that helped him earn a spot on the All-Tournament Team. He scored the first goal of his college career in a 4-2 win over Kentucky, coming off the bench to score his team's third goal midway through the first half before adding his first assist 12 minutes later.



KYLE NAKAZAWA

Position: Midfielder Height: 5-11 Weight: 165

Born: March 16, 1998 in Torrance, Calif.

Hometown: Palos Verdes Estates, Calif.

Citizenship: USA College: UCLA

Last Club: Philadelphia Union (MLS)

How Acquired: Traded to the Galaxy from Philadelphia along with a second round pick in the 2013 MLS SuperDraft in exchange for an international roster spot through the 2012 MLS season on February 1, 2012.

A Southern California native and former star with the Galaxy U-20's who also spent time training with the first team while playing at UCLA, Nakazawa brings creativity and composure to the Galaxy midfield. Capable of playing centrally or on either wing, the South Bay native saw his role with the Philadelphia Union expand in each of his two seasons with the club and will now look for continued improvement after returning to his hometown club.

2011: Played in 22 of Philadelphia's 34 regular season games, making 11 starts while tallying a goal and three assists. He started and played 70 minutes in the regular season opener against Houston on 3/19. Tallied the first assist of his MLS career on 5/12, setting up Michael Farfan for a goal in the Union's 2-1 home win over Chicago. One week later, he scored the first goal of his career, tallying the game-winner in a 6-2 win at Toronto FC while also assisting on Justin Mapp's goal in that win. His final assist of the season came on 7/17 at New England, setting up a goal for Carlos Valdes. He was in the Union's 18-man squad for each of Philadelphia's games in the Eastern Conference Semifinal Series against Houston, but he did not play in either leg of that series. 2010: Selected by the Philadelphia Union in the third round (33rd overall) of the 2010 MLS SuperDraft, playing in 14 games during his rookie season. He made his MLS debut as a second half substitute in his team's 3-1 road loss to the Galaxy on 5/1. He made the first start of his career a week later, playing 90 minutes in midfield at Real Salt Lake.

College Highlights

Played four years at UCLA (2006-09) alongside current Galaxy teammates Brian Perk and Michael Stephens, scoring 20 goals and adding 26 assists in 75 games while helping the Bruins reach the NCAA Tournament four times. The UCLA MVP as a sophomore in 2007, he was an honorable mention Pac-10 selection as a freshman before earning a Second Team nomination as a sophomore before finally earning First Team honors in his senior year when he scored a career-high 12 goals in addition to seven assists. He was selected as the Pac-10 Player of the Week in consecutive weeks during his senior season, becoming just the second player in conference history to do so.

Academy Highlights

2008-09: Spent two years playing for the Galaxy U-20's, helping them record a 14-5-1 record in that time. In 2008, they finished atop the Pacific SoCal Division with a 7-2-1 record while outscoring teams 41-7. While with the Galaxy U-20's he was joined by current Galaxy teammates Rafael Garcia, Brian Perk and Michael Stephens.

A former member of the U.S. Under-17 National Team Residency Program, Nakazawa played at the 2007 FIFA U-17 World Championship, scoring twice in four games at the tournament, tallying in wins over North Korea and Italy while also registering an assist. He has also played for the U.S. Under-20 National Team.

YEAR TE	AM GP	GS	MIN	G	A	SHT	SOG	FC	FS	OFF	CK	С	E
2010 Phi	iladelphia 14	8	798	0	0	17	8	11	3	0	12	2	0
2011 Phi	iladelphia 22	14	1208	-1	3	15	4	24	14	0	5	1	0
Tot	tals 36	22	2006	1	3	32	12	35	17	0	17	3	0



THE TEAM



NICK NOBLE

Position: Goalkeeper

Height: 6-4 Weight: 200

Born: September 1, 1984 in Charleston, W. Va. Hometown: Damascus, Md.

Citizenship: USA

College: West Virginia

Last Club: Ljungskile SK (SWE)

How Acquired: Signed by the Galaxy on December 23, 2011

A former draft pick of Dave Sarachan with the Chicago Fire, Noble joins the Galaxy after two successful seasons in Sweden's second division. Big and agile in goal, Noble continues to improve following his return to MLS and will be looking to push Josh Saunders as the club's first choice goalkeeper.

MLS Highlights:
2007-09: Was selected by Dave Sarachan and the Chicago Fire in the first round (seventh overall) of the 2007 MLS Supplemental Draft. He never appeared in an MLS game for the club, but he did play 17 Reserve League matches as well as a handful of international friendlies. He made his full first team debut in the Third Round of the 2008 U.S. Open Cup, playing the full 90 minutes in a 4-1 home win over the Cleveland City Stars.

Career Highlights

2009-2011: Signed with Ljungskile SK of the Swedish Superettan in December 2009 and joined the club for the start of the 2010 season. He quickly established himself as the club's top goalkeeper, starting all 30 of their league games in 2010 and leading them to a sixth place finish while allowing the fourth fewest goals in the league. In 2011, Ljungskile slipped back to ninth place in the league, while Noble started 29 of their 30 games. He finished his career with the club having recorded a 22-20-17 record while keeping 21 clean sheets in 59 games. 2009: Finished the season with the Austin Aztex of the USSF Division 2 Pro League, appearing in five games and keeping one clean sheet for the club after being released by the Fire.

Played four years at West Virginia, starting 75 of the 80 games that he played in for the Mountaineers, finishing his career with a 0.88 goals gaginst average and a school record 37 shutouts. The Big East Conference Goalkeeper of the Year as a senior in 2006. Noble recorded a career-best 0.63 goals against average, to also be selected to the NSCAA All-American First Team. Noble, who was a Second Team College Soccer News All-American as a junior in 2005, also helped lead WVU to the Second Round of the NCAA Tournament in 2005 and 2006.

YEAR	TEAM	GP	GS	MIN	SOG	SV	SHO	GA	GAA	PK	PKA	W	L	т
2007	Chicago	0	0	0	0	0	0	0	0.00	0	0	0	0	0
2008	Chicago	0	0	0	0	0	0	0	0.00	0	0	0	0	0
2009	Chicago	0	0	0	0	0	0	0	0.00	0	0	0	0	0
	Totals	0	0	0	0	0	0	0	0.00	0	0	0	0	0



PAT NOONAN

Position: Forward Height: 6-1

Weight: 170

Born: August 2, 1980 in Ballwin, Mo.

Hometown: Ballwin, Mo.

Citizenship: USA College: Indiana

Last Club: Seattle Sounders FC (MLS)

How Acquired: Selected by the Galaxy in the third round of Phase 2 of the MLS Re-Entry Process. Signed with the club on December 23, 2011.

A long-time MLS veteran and a key ingredient in Seattle's recent success in the U.S. Open Cup, Noonan joins the Galaxy in an attempt to add another veteran presence in the club's locker room. Able to play on either wing or up front centrally, he will be looking to add depth to the LA attack while also returning to the goal-scoring form that saw him reach double figures in goals during each of his first two seasons in MLS. He will be asked to play a bigger role at the start of the MLS season as he is ineligible for the 2011/12 edition of the CONCACAF Champions League after playing for Seattle earlier in the competition.


MLS Highlights

2011: He appeared in nine regular season games and 17 matches in all competitions as he helped Seattle win their third straight U.S. Open Cup and qualify for the knockout stage of the CONCACAF Champions League, tallying an assist in each of those competitions. 2010: Signed with the Sounders in March and went on to appear in 12 regular season games, making eight starts while scoring a goal and adding an assist. He scored his first goal in MLS for the club at Philadelphia on 6/27, three weeks after recording his first assist for the club in a 3-0 home win over his former club, New England. He also scored in a friendly win over Boca Juniors, though he missed the last four months of the season because of an injury. 2009: Began the season in Columbus, playing in five games for the Crew, recording one assist, before being traded to Colorado in June. He played in 17 games for the Rapids, scoring in a win over New York on 7/25 and in a loss at FC Dallas on 10/17. 2008: Returned to MLS in August after spending the first half of the year playing for Aalesunds FK in Norway. The Revolution traded his rights to Columbus and he helped

YEAR 2003 2004 2005 2006 2007 2008 2009	TEAM New England New England New England New England New England Columbus Columbus Colorado	GP 28 29 21 14 27 11 5	GS 17 29 21 12 21 6 2	MIN 1646 2545 1843 851 1738 531 206 843	G 10 11 8 1 7 1 0 2 2	A 7 8 7 3 4 2 1 0	SHT 44 75 57 16 42 9 3 19 22	SOG 24 37 29 5 24 4 2 5	FC 22 33 20 11 12 4 1	FS 37 42 36 25 41 9 1	OFF 5 17 19 9 32 2 2 1	CK 3 0 2 4 2 0 0 4	C 0 4 4 1 2 1 0	E 0 0 0 0 0 0 0 0 0 0 0 0 0 0 0 0 0 0 0
2010 2011	2009 totals Seattle Seattle Totals	22 12 9 173	11 8 2 127	1049 682 259 11144	1 0 41	1 0 33	11 6 282	3 3 1 36	13 4 2 121	17 5 3 215	11 3 101	4 1 0 16	0 0 0 12	0 0
YEAR 2003 2004 2005 2006 2007	POSTSEASON New England New England New England New England New England Totals	GP 3 3 4 3 4 17	GS 3 4 2 4 16	MIN 281 300 334 285 338 1538	G 2 1 1 0 5	A 0 0 0 1 0	SHT 10 8 9 3 10 40	5 3 4 1 4 17	FC 7 3 8 2 4 24	FS 1 4 9 6 3 23	OFF 1 2 4 8 2 17	CK 0 0 0 0 0	C 0 0 0 0 0 0 0	E 0 0 0 0







Joined Aalesunds FK of the Norwegian Tippeligaen, which is the top level of soccer in Norway. He played 11 games for the club in all competitions before returning to MLS in August 2008.

College Highlights

A four-year starter at Indiana, Noonan was the runner-up for the Missouri Athletic Club Player of the Year award in 2001 as a junior and the M.A.C. Hermann Trophy following his senior season. He finished his college career with 48 goals and 31 assists during his four years in Bloomington and led the Hoosiers to the College Cup three times, including an NCAA Championship in 1999. A three-time NSCAA All-American, Noonan led his team in scoring in each of his final three seasons, including career-highs of 16 goals and 12 assists as a junior when he led Indiana to the College Cup Final. He ranks seventh in school history in goals scored and 12th in assists

72

Noonan has collected 14 caps with the U.S. National Team, scoring once. He made his international debut under Bruce Arena in a friendly against Haiti on March 13, 2004. He scored his first goal a year later, tallying the first goal in a 3-0 win over Colombia in Fullerton, Calif. He appeared in four World Cup Qualifiers that year and also helped the U.S., win the CONCACAF Gold Cup, appearing in three games at the tournament. He finished the year appearing in nine games for the U.S., helping them record a 7-1-1 record in those contests. He last appeared for the U.S. in January 2008, recording an assist in a 2-0 win over Sweden at The Home Depot Center.



BRIAN PFRK

Position: Goalkeeper

Height: 5-11 Weight: 175

Born: July 21, 1989

in Rancho Santa Margarita, Calif.

Hometown: Rancho Santa Margarita, Calif.

Citizenship: USA College: UCLA

Last Club: Philadelphia Union (MLS)

How Acquired: Claimed by the Galaxy off waivers from the Philadelphia Union on August 4, 2010.

A young and athletic goalkeeper with experience in the U.S. National Team setup, Perk will look to solidify his spot as the Galaxy No. 2 goalkeeper following the departure of Donovan Ricketts. He made his debut last year and continues to grow and improve in his second full year with the club while also establishing himself as one of the best young goalkeepers in MLS.

MLS Highlights
2011: Made his MLS debut on 7/4, making two saves and keeping a clean sheet in the 0-0 draw with Seattle. The first of those two saves came off a Fredy Montero penalty, becoming just the second goalkeeper in MLS history and the first since 1999 to have the first save of his career be on a penalty kick. He had made his first team debut six days earlier on 6/29, playing the full 90 minutes in the 2-1 win over the L.A. Blues in the Third Round of the U.S. Open Cup. He also played the second half of the friendlies against Real Madrid and Manchester City while also appearing in five of the club's 10 Reserve League games, going 1-2-2 in that time. 2010: Selected by the Philadelphia Union in the fourth round of the 2010 MLS SuperDraft, Perk did not play in any MLS or Open Cup games for the Union, though he did play in three friendlies for the club. Perk made his professional debut in a friendly win over Reading United AC, playing the second half of a 2-0 win on 6/23. He played another 45 minutes on 7/14, playing the second half of the Union's 1-0 win over Celtic. Perk was back on the field a week later, again playing the second half as the Union lost 1-0 to Manchester United. He was then waived by the club on 7/30 before being claimed by the Galaxy off waivers on 8/4, prior to the club's friendly against Real Madrid. He was not in the 18-man squad for any of LA's final 12 regular season games of the year, or any of the three postseason games.

Started all 61 of the games that he appeared in during his four years at UCLA, compiling a 29-18-12 record while helping lead the Bruins to the NCAA Tournament four times. Perk finished his college career with a 1.01 goals against average, while keeping 16 clean sheets. A Top Drawer Soccer All-Freshman second team honoree, after starting seven games in his first season in Westwood, Perk became the Bruins' full time starter as a sophomore in 2007. He then took honorable mention All-Pac-10 honors as a sophomore, Second Team All-Pac-10 as a junior and finally First Team All-Pac-10 as a senior, when he allowed just 13 goals in 15 games for a 0.87 goals against average, despite missing five games while at the FIFA Under-20 World Cup in Egypt. He was also a Second Team NSCAA All-American during his senior season as he finished his college career with 241 saves, which are the fourth most in UCLA history. He recorded the first shutout of his career on 9/8/07 in a 0-0 draw with Creighton. One year later as a junior, Perk posted a sub-1.00 goals against average for the first time in his college career, tallying a 0.97 mark thanks in large to a 657-minute shutout streak that he had from 10/12-11/8.

Academy Highlights

YEAR 2010	TEAM Philadelphia	GP 0	GS 0	MIN 0	sog 0	SV 0	SHO 0	GA 0	GAA 0.00	PK 0	PKA 0	W 0	L 0	T
	LA Galaxy	0	0	0	0	0	0	0	0.00	0	0	0	0	0
	2010 Totals	0	0	0	0	0	0	0	0.00	0	0	0	0	0
2011	LA Galaxy	1	1	90	2	2	1	0	0.00	0	1	0	0	- 1
	Totals	1	1	90	2	2	1	0	0.00	0	1	0	0	-1



THE TEAM

THE TEAM

74

2008: Played for the Galaxy's U-20 team, which competed in the USL Super-20 League, in 2008, helping them win the Pacific SoCal Division in their inaugural season. With Perk in goal, the Galaxy compiled a 7-2-1 record and kept six clean sheets, allowing a league-best seven goals on the season. He did not play for the Galaxy in 2009 due to his involvement that summer in the FIFA Under-20 World Cup.

National Team

THE TEAM

Perk has represented the United States at the U-15, U-17, U-18 and U-20 levels while also being called into camp with the U-23's in January 2012. He has played at two FIFA U-20 World Cups, as well as the 2005 U-17 World Cup, where he helped the U.S. achieve a fifth place finish. After serving as the backup for the U-20's in the group stage of the 2007 U-20 World Cup in Canada, Perk was called into action for the Round of 16 game against Uruguay, helping the U.S. earn a 2-1 come-from-behind win in extra time. He was then the starting goalkeeper for all three of the group games that the U.S. played in at the 2009 U-20 World Cup in Egypt, serving as the captain of that team. He had a 1-2-0 record in that tournament, where he was a teammate of current Galaxy and former UCLA teammate Michael Stephens. A member of the U.S. Under-17 National Team Residency Program from 2004-06 before heading to UCLA, Perk first represented his country at the U-15 level in 2004.



MARCELO SARVAS

Position: Midfielder Height: 5-10 Weight: 155

Born: October 16, 1981 in Sao Paulo, Brazil

Hometown: Sao Paulo, Brazil

Citizenship: Brazil

Last Club: LD Alajuelense (CRC)

How Acquired: Signed by the Galaxy on December 13, 2011

One of the more overlooked offseason acquisitions in MLS, Sarvas joins the Galaxy from Alajuelense to add more creativity and skill in the Galaxy midfield. Dangerous and composed when the ball is at his feet thanks in large to his tremendous field vision and awareness, he is at his best when playing centrally but is also capable of playing on either wing. His skill will be relied on heavily at the start of the season in MLS play as he is ineligible for the 2011/12 edition of the CONCACAF Champions League after playing for Alajuelense earlier in the competition.

Career Highlights

2010-11: Signed with Alajuelense ahead of the start of the 2011 Verano season, helping his new club win another championship and book a spot in the CONCACAF Champions League. With Sarvas leading the way and being named the top foreign player in the league, Alajuelense repeated as title winners in the 2011 Invierno, beating Herediano in a two-leg final. Sarvas scored in the second leg of that series, which was decided in a penalty shootout, with Sarvas converting his spot kick as well in his final game for the club. 2009-10: Moved to Poland when he signed with Polonia Warsaw of the Polish Ekstraklasa, which is the top division of soccer in Poland. In a year and a half with the club, Sarvas appeared in 28 league games, scoring twice, while adding two more goals in six Europa League matches. 2008-09: Joined his fourth and final Swedish team, Bunkeflo midway through the 2008 season but could not save them from relegation to the Sodra. He scored twice in 12 games for the club as they finished in 13th place and were relegated via a playoff. 2007-08: Joined his third club in Sweden, signing with Mjallby of the Superettan, which is the second division of soccer in Sweden. In a year and a half with the club, appearing in 34 league games for the club and scoring four times. All four goals came during the 2007 season as Mjallby finished in ninth place in the league. 2005-06: Joined Kristianstads of the Swedish Sodra Gotaland and spent two years with the club, appearing in nearly 50 league games for the club and scoring more than 20 goals and helping them earn promotion to the Sodra, which is the highest level of the third tier of Swedish soccer. 2004: After beginning his career in his native Brazil playing for SC Corinthians Paulista and Noroeste, he moved to Europe for the first time, signing with Karlskrona AIF of the Swedish Sodra Gotaland and appearing in 22 games for the club and scoring three times.

YEAR 2009 2010	TEAM LA Galaxy LA Galaxy Totals	GP 26 29 55	GS 26 29 55	MIN 2274 2610 4884	SOG 112 104 216	82 79 161	9 11 20	GA 26 26 52	GAA 1.03 0.90 0.96	PK 4 1 5	PKA 5 1 6	W 10 18 28	L 5 7 12	T 10 4 14	
YEAR 2009 2010	POSTSEASON LA Galaxy LA Galaxy	GP 4 3	GS 4 3	MIN 366 270	SOG 14 17	SV 11 13	SHO 2	GA 3 4	GAA 0.74 1.33	PK 0 0	PKA 0 0	W 2 2	L 0	T 1 0	
	Totals	7	7	636	31	24	3	7	0.99	Ŏ	Ŏ	4	i	ĭ	





THE TEAM



SAUNDERS

#12

Position: Goalkeeper

Height: 6-4 Weight: 210

Born: March 2, 1981 in Grants Pass, Ore.

Hometown/: Lake Forest, Calif.

Citizenship: USA

College: California – Berkeley Last Club: Miami FC (USL-1)

How Acquired: Signed by the Galaxy on March 12, 2009

The club's unquestioned first choice in goal entering the season for the first time in his career, Saunders showed full well last season that he is up for the challenge of playing in goal for the Galaxy. A big and physical presence in goal, Saunders commands his box and is a vocal leader behind a Galaxy defense that continues to grow and improve. At his best last year in the postseason, he will look to continue that progression throughout the 2012 campaign.

MLS Highlights

2011: Recorded the best year of his MLS career, setting new career-highs in all statistical categories while establishing himself as the club's top goalkeeper. He started the first three games of the season in place of the injured Donovan Ricketts, going 1-1-1 while keeping a clean sheet in the season opening 1-0 win at Seattle on 3/15. He returned to make three saves in a 4-1 home win over Sporting Kansas City before regaining the starting job on 6/3 when Ricketts left for international duty at the CONCACAF Gold Cup. He was 1-0-2 in the three games that Ricketts missed before being forced to make his only substitute appearances of the season, replacing Ricketts after he was injured midway through the first half of the 0-0 draw at San Jose on 6/25. However, he was only on the field for 19 minutes before being shown a red card for the first time in his career following a clash with the Earthquakes Steven Lenhart. Following his suspension, Saunders started 11 of the Galaxy's final 14 regular season games, going 9-1-1 in those matches and keeping six clean sheets. He finished the year with a 12-2-4 record, eight shutouts and a 0.93 goals against average, which was the second best in MLS behind only Ricketts. Saunders was also ever-present in the club's Champions League run, playing every minute of their six games, going 4-2-0 with three shutouts while only allowing four goals in those matches. In the playoffs, Saunders allowed just two goals and made 11 saves in four games as he led the Galaxy to their first MLS Cup since 2005. 2010: Appeared in four games in all competitions, including one MLS game. He kept a clean sheet in the 0-0 home draw with Toronto FC on 5/15, making one save in place of the injured Donovan Ricketts. That shutout extended his run of not allowing a goal in MLS regular season play to 342 minutes. Saunders also played in both of the Galaxy's Open Cup games in 2010, keeping a clean sheet in the 2-0 win over AC St. Louis in the Third Round and then making five saves in the 2-0 loss at Seattle in the Quarterfinals. He made his final appearance of the season in the first leg of the CONCACAF Champions League Preliminary Round Series against Puerto Rico, a game LA lost 4-1, 2009; Set then-MLS career-highs across the board, appearing in six required. lar season games for the Galaxy, including four starts with a 1.08 goals against average. He made his 2009 debut in the season opening 2-2 draw vs. D.C. United on 3/22, also starting in the 3-2 loss vs. Colorado on 4/4. He made three saves in 120 minutes of action against the Rapids in a U.S. Open Cup Play-In Game on 4/7 for his first clean sheet as a member of the Galaxy. He kept another clean sheet in a friendly against CS Herediano of Costa Rica on 6/9, but missed the next two regular season games

YEAR	TEAM	GP	GS	MIN	SOG	SV	SHO	GA	GAA	PK	PKA	W	L	т
2008	LA Galaxy	3	3	270	13	8	0	6	2.00	1	1	1	2	0
2009	LA Galaxy	6	4	426	18	12	2	5	1.06	-1	1	2	1	2
2010	LA Galaxy	1	- 1	90	- 1	1	1	0	0.00	0	0	0	0	1
2011	LA Galaxy	19	18	1639	73	55	8	17	0.93	2	2	12	2	4
	Totals	29	26	2425	105	76	11	28	1.04	4	4	15	5	7
YEAR	POSTSEASON	GP	GS	MIN	SOG	sv	SHO	GA	GAA	PK	PKA	w	L	т
2009	LA Galaxy	1	0	54	1	1	0	0	0.00	0	0	0	0	1
2011	LA Galaxy	4	4	360	13	11	2	2	0.50	0	0	4	0	0
	Totals	5	4	414	14	12	2	2	0.43	0	0	4	0	1

because of a right ankle injury. He returned to the bench for the 1-0 win vs. Houston on 6/28 and was back in the lineup on 7/4 vs. New England when Donovan Ricketts was away on international duty. Saunders tied a career-high with four saves in that game, earning his first shutout in MLS play in a 1-0 win. He helped the Galaxy earn another 1-0 win a week later on 7/11 at Chivas USA, making two saves. After allowing one goal in 45 minutes of action vs. AC Milan on 7/19, Saunders returned to the field at Kansas City on 7/25, replacing the injured Ricketts and not allowing a goal in 61 minutes of action. He then played the full 90 minutes in the friendly with Barcelona on 8/1, making five saves in a 2-1 loss. Saunders' final regular season appearance came on 8/19 in a 2-0 win at Chicago, when he played the final five minutes after again replacing an injured Ricketts. In the postseason, Saunders was on the bench for all four of the Galaxy's games, replacing Ricketts in the 66th minute after he suffered a broken hand. He made one save in his 54 minutes on the field and then made two saves in the penalty shootout. 2008: Made his MLS debut after being acquired by the Galaxy in September on loan. Saunders joined the club on 9/13 and made his debut on 10/2 in a 1-0 loss at Columbus. He also played in the 3-2 win vs. Colorado on 10/12 and the 3-0 loss at Houston on 10/18 to finish with a 1-2-0 record and a 2.00 goals against average. He also appeared in one Reserve Division game, surrendering two goals in a 2-1 loss to Chivas USA on 9/28. 2005: Won the MLS Cup and U.S. Open Cup Double with the Galaxy, appearing in one Reserve Division game. 2003-04: Spent two seasons with the San Jose Earthquakes, winning the MLS Cup with the club as a rookie in 2003. However, he did not appear in any games for the club.

USL First Division Highlights

2008: Saunders enjoyed perhaps his best season in the USL, appearing in and starting 27 games before joining the Galaxy on loan in September. He kept 13 clean sheets in his 27 games, allowing only 33 goals on the season for a 1.22 GAA to go along with 95 saves. 2007: Spent the season with the Puerto Rico Islanders, appearing in 22 regular season games and keeping six cleans sheets while helping the Islanders reach the postseason for the second straight season. In the playoffs, Saunders led Puerto Rico to the first playoff series win in club history, keeping a clean sheet against Montreal at home to preserve a 5-3 aggregate victory. He made 71 saves and allowed just 26 goals in his 22 games with the club. 2006: Played in 22 games in his fourth and final season with the Timbers. Saunders tallied a 1.49 GAA with a 5-11-5 record and four clean sheets as they missed the playoffs. 2005: Started all 28 games on the season for Portland, collecting a 10-9-9 record with six clean sheets and a 1.50 GAA while leading his team to the First Round of the USL Playoffs where they were eliminated by Seattle 3-0 on aggregate. Played in 24 games for Portland, compiling a 16-5-2 record with six clean sheets and a 1.11 goals against average. He helped lead the Timbers to the postseason, only to be eliminated in the First Round 3-2 on aggregate by their rival, the Seattle Sounders. 2003: On loan from San Jose, he appeared in 16 games for the Timbers, allowing 15 goals for a 0.90 GAA. He went 10-4 2 in his time with the club, keeping six clean sheets.

National Team

Collected two caps for the Puerto Rico National Team while playing for the Puerto Rico Islanders. He played the full 90 minutes in a pair of wins over Bermuda in January 2008, helping Puerto Rico record 2-0 and 1-0 wins. Saunders made eight saves in the two matches, which were the first back-to-back wins for Puerto Rico since 1993.

College Highlights

Saunders split his college career between Cal State-Fullerton and the University of California, spending his first two years at Fullerton before transferring north to Berkeley. He was a two-year starter at Cal, earning First Team All-Pac 10 honors in each of his seasons with the Bears. As a senior in 2002, Saunders was named the Pac 10 Player of the Year, becoming the first goalkeeper ever to win that award.





MICHAEL STEPHENS

Position: Midfielder Height: 5-9 Weight: 155

Born: April 3, 1989 in Hinsdale, III.

Hometown: Naperville, III.

Citizenship: USA College: UCLA

How Acquired: Selected by the Galaxy in the first round (16th overall) of the 2010 MLS SuperDraft.

An ever-growing and improving option in the Galaxy midfield, Stephens is known for his versatility, which allows him to play anywhere in the midfield for Bruce Arena. Calm on the ball and tough in the tackle, he was one of the first options off the bench last season for the Galaxy and will look to expand upon that role in his third season with the club. He has also caught the eye of U.S. Under-23 head coach Caleb Porter, meaning that Stephens could find himself missing time with his club this season for Olympic Qualifying and possibly the London Olympics as well.

2011: Played in 33 games in all competitions in his second season with the Galaxy, tallying one assist while winning his first MLS Cup. His lone assist came in the regular season finale at Houston, setting up Jack McBean's late goal. One of Bruce Arena's first options off the bench, Stephens started 12 regular season games as well as two games in each the Open Cup and the Champions League. Made his postseason debut as a second half substitute in the second leg of the Western Conference Semifinal Series against New York. He was in the 18-man squad for 44 of the 46 games that the Galaxy played in all competitions. 2010: An instant hit after being selected by the Galaxy in the first round of the 2010 MLS SuperDraft, Stephens led all MLS rookies with eight assists while also adding a goal in 25 games. He scored the first goal of his professional career early in the 2-0 win at Columbus on 5/29. He tied a club record with three assists in LA's 4-1 win vs. Houston on 6/5. That was one of two multi-assist games for Stephens, who set up two of his team's three goals in the 3-1 win vs. Philadelphia on 5/1. The Galaxy were 5-0-0 when he had an assist, with seven of his eight assists coming at The Home Depot Center, having tallied one in the 4-0 win at Seattle on 5/8, one in the 3-1 win vs. Seattle on 7/4 and one in the 2-1 win at Chivas USA on 10/3. His eight assists were the most by a Galaxy rookie since Clint Mathis had 10 in 1998 and were the most by an LA player other than David Beckham or Landon Donovan since Cobi Jones had eight in 2003. The only Galaxy player to play in the first 22 games of the year, he was in the 18-man squad for 28 of the club's 30 regular season games, while also making one appearance in the CONCACAF Champions League. He made his MLS debut as a second half substitute in the season opening win over New England and then was booked for the first time just a minute after entering his first Honda SuperClasico against Chivas USA on 4/1.

College Highlights

Played four years at UCLA, appearing in 81 games and making 78 starts for the Bruins. He scored 11 goals and added 20 assists while helping lead his team to the NCAA Tournament four times. As a junior in 2009, he set career-highs with seven goals and nine assists to be named the Pac-10 Player of the Year. His seven goals were the second most on the Bruins, with four of them coming on penalty kicks, including one in overtime to upset the #5 ranked University of California, while his nine assists tied him for the Pac-10 lead. Stephens tied a school record with four assists in a 6-1 win over San Diego State. He was also named to the All-Pac-10 First Team as a senior after tallying seven assists in 15 games while helping the Bruins reach the NCAA Quarterfinals. He was named the UCLA Rookie of the Year after appearing in all 24 of the team's games, making 22 starts as a freshman in

	TEAM LA Galaxy LA Galaxy Totals	25 25	21 12	MIN 1884 1109 2993	1	8 1	19 7	9	13 13	6 4	0	1	4	0	
YEAR 2011	POSTSEASON														

2006. He came off the bench for the first two games of the season but started the rest to be named to the Top Drawer Soccer All-Freshman first team and to Soccer America's All-Freshman second team. He scored his first collegiate goal just one minute into a 3-1 win over UC Santa Barbara. He also scored a goal in the NCAA semifinals as the Bruins defeated Virginia 4-0 to reach the College Cup Final.

Youth Academy

Played for the Galaxy's U-20 team, which competed in the USL Super-20 League, in both 2008 and 2009. He helped the Galaxy win the Pacific SoCal Division in 2008 and a second place finish in 2009. He also played for the Chicago Fire Super-20s in the 2008 Super-20 North American Finals, assisting on the game's opening goal as they went on to defeat the Toronto Lynx to claim

National Team

Stephens has represented the United States at the U-15, U-16, U-17, U-18, U-20 and U-23 levels. A fixture in Caleb Porter's U-23 camps ahead of CONCACAF Olympic Qualifying, joining the team for camps in December, January and February ahead of the tournament in March. He was on the bench but did not appear in any of the U.S.'s three games at the 2009 FIFA U-20 World Cup in Egypt. He joined the U.S. Soccer Under-17 Residency Program in Bradenton, Fla. in 2004 and remained there through the 2005 Fall Semester when he enrolled at UCLA.

THE TEAM



JOSE VILLARREAL "33

Position: Midfielder

Height: 5-8 Weight: 160

Born: September 10, 1993 in Inglewood, Calif.

Hometown: Inglewood, Calif.

Citizenship: USA

How Acquired: Signed by the Galaxy as a Homegrown player on December 22, 2011.

The club's second Homegrown signing in as many years, Villarreal will look to adapt to the professional game while learning from many of the club's experienced international attacking players. Clever and skillful while always looking to attack, he is expected to get his chance to show his talents primarily in the Reserve League this season while learning more about life as a pro.

Academy Highlights
2011: Officially joined the Galaxy Academy U-18's ahead of the start of the 2011-12 season. He scored three times in six games for the team before signing with the first team as a Homegrown player. Prior to joining the Galaxy, Villarreal, whose brother plays for the club's U-16 team, helped lead Pateadores to the 2011 U.S. Soccer Development Academy National Championship, scoring 20 goals in 31 games for the club. Prior to joining Pateadores, Villarreal represented South Bay Force, a partner club of the Galaxy Academy.

Played for the U.S. Under-18 National Team at the 2011 Milk Cup in Northern Ireland in July, tallying one assist while starting all three games at the tournament. He was called into the Under-23 National Team in November 2011 for a camp in Germany, playing in a friendly with Azerbaijan. He trained with the U.S. Under-20 National Team in Florida prior to the start of the Galaxy preseason in January 2012.



KENNEY WALKER

Position: Midfielder

Height: 5-9 Weight: 170

Born: December 23, 1988 in Cleveland, Ohio

Hometown: Wickliffe, Ohio

Citizenship: USA College: Louisville

How Acquired: Selected by the Galaxy in the second round (38th overall) of the 2012 MLS SuperDraft.

Powerful and composed in central midfield, Walker joins the Galaxy after a successful college career at Louisville. Best known for his work ethic and determination, he brings a no frills approach to the game and quietly goes about his business on the field, allowing the more attack-minded players around him the freedom to push forward and go at goal.

College Highlights
2011: Set career-highs with 23 games played and started, as well as five goals to go along with six assists to earn second team All-BIG EAST honors. He tallied assists in three of the first four games of the season before scoring his first goal of the year on 9/21 at Ohio State. That goal was the only one of the game as Louisville won 1-0. Walker then registered the first multi-goal game of his career, scoring twice in a 3-2 win at Indiana, including the game-winner in overtime. He later added goals against Cincinnati and Bradley, with that goal coming in the NCAA Tournament. Louisville were 9-1-0 when Walker had a goal or an assist, including a 2-0-0 mark in the NCAA Tournament when he had a goal and an assist, 2010: Appeared in 21 games while making 19 starts as he earned third team All-BIG EAST honors. He set a career-high with seven assists, which were tied for the most on the team. He had his first multi-assist game in a 5-0 win over Appalachian State, setting up a pair of goals, while also scoring against BIG EAST rivals Providence and South Florida. However, he was forced to miss the first t games of the NCAA Tournament because of an injury that he picked up at the BIG EAST tournament, limiting his production during the run to the College Cup Final. 2009: Returned from injury to score twice and add five assists while starting all 18 games that he played in. Used in midfield and defense, he had two goals and three assists in a five-game span from 9/27-10/14, scoring in a 6-0 win over DePaul and in a 4-0 win over Syracuse. Louisville were 5-0-1 when he had a goal or an assist, outscoring opponents 20-3 in those contests. A BIG EAST All-Tournament Team selection, Walker's five assists were second on the team while he also helped the team set a school record with 13 assists. 2008: Redshirted after breaking two bones in his left foot ahead of the start of the season. 2007: Started 20 of the 22 games that he appeared in as a freshman, tallying an assist in a 4-2 win over Kentucky. That was his first career assist and came in his third collegiate game. Walker was one of two freshman to play in all 22 of the Cardinals games that year.

YEAR	TEAM	GP	GS	G	Α
2007	Louisville	22	20	0	1
2008	Louisville	DNF	– Med	ical Red	Ishirt
2009	Louisville	18	18	2	5
2010	Louisville	21	19	2	7
2011	Louisville	23	23	5	6
	Totals	84	80	9	19









Front Row L-R:

Paolo Cardozo, Frankie Hejduk, Mike Magee, Todd Dunivant, Gregg Berhalter, Landon Donovan, David Beckham, Robbie Keane, Juninho, A.J. DeLaGarza, Chris Birchall.

Second Row L-R:

Chiropractor/Active Release Specialist Shunta Shimizu, Head Athletic Trainer Armando Rivas, Team Administrator Shant Kasparian, Director of Soccer Operations David Kammarman, President Tom Payne, Adam Cristman, Omar Gonzalez, Josh Saunders, Donovan Ricketts, Brian Perk, Chad Barrett, Jovan Kirovski, General Manager and Head Coach Bruce Arena, Associate Head Coach Dave Sarachan, Assistant Coach and Reserve Team Head Coach Curt Onalfo.

Third Row L-R:

Assistant Athletic Trainer Cecelia Gutierrez, Strength and Conditioning Coach Ben Yauss, Ryan Thomas, Michael Stephens, Miguel Lopez, Sean Alvarado, Jack McBean, Dan Keat, Bryan Jordan, Hector Jimenez, Dustin McCarty, Equipment Manager Raul Vargas, Equipment Assistant Igor Pierra, Equipment Coordinator Rafael Verdin, Goalkeeper Coach Ian Feuer.

2011 SEASON

Final Record: 19-5-10, 67 pts. (First, Western Conference)

The LA Galaxy enjoyed one of the greatest seasons in MLS history in 2011, repeating as Supporters' Shield winners and claiming their third MLS Cup title.

The season started promisingly with a 1-0 win at Seattle in the first game of the season, but the team struggled to find consistency through the month of March as injuries and absences took their toll. However, an undefeated April that saw the Galaxy give up just two goals in five games and never trail served notice to the league that the Galaxy were serious about retaining their spot at the top of MLS.

Following a heartbreaking loss at FC Dallas on May 1, the Galaxy went 14 consecutive league games without a loss, going 8-0-6 with eight shutouts in that time to take a commanding lead at the top of the Western Conference heading into August. Nine different players scored during that streak and four different goalkeepers had to be used, including Mike Magee in an unbelievable, award-winning emergency performance against San Jose on June 25, showing that the Galaxy had the depth to navigate the long season that still law ahead.

After seeing their unbeaten streak snapped in Portland, the Galaxy bounced right back with league wins over FC Dallas and San Jose to maintain their standing at the top of the league. The win over the Earthquakes also saw the goal-scoring debut of Robbie Keane, who was signed by the club just before the end of the transfer window. Balancing their MLS schedule along with that of the CONCACAF Champions League was not an easy feat, but LA, who saw five players (David Beckham, who had a career-best 15 assists, Landon Donovan, Sean Franklin, Omar Gonzalez, the 2011 MLS Defender of the Year and Juninho) named to the MLS All-Star Earn and four players (Beckham, Donovan, Todd Dunivant and Gonzalez) named to the MLS Best XI along with Coach of the Year Bruce Arena, continued to roll through the regular season, all but clinching the Supporters' Shield by the start of Ortober

In the MLS Cup Playoffs, the Galaxy, who were undefeated at home during the regular season, dispatched the New York Red Bulls 3-1 on aggregate in a chippy and hard fought Western Conference Semifinal Series, setting up a date with Real Salt Lake for a berth in MLS Cup. Landon Donovan gave the Galaxy a lead in the Conference Championship, only for RSL to answer right back. Early in the second half, Mike Magee scored in his third straight playoff game to put LA in front before Robbie Keane killed the game off with his first postseason goal, sending the Galaxy back to MLS Cup.

The Home Depot Center served as the host for MLS Cup and with a record crowd of more than 30,000 fans in attendance, there was only ever going to be one winner. After dominating ploy throughout the game, the Galaxy finally got the goal they deserved in the 72nd minute as Keane played in Donovan, who beat Tally Hall in the Houston goal to give LA a 1-0 win and their third MLS Cup.

In addition to their success in MLS, the Galaxy also achieved their goal of advancing past the group stage of the Champions League. Despite being placed in what was regarded as the toughest group in the competition, the Galaxy emerged victorious, going 42-20 for 12 points and a first place finish based on tiebreakers with Alajuelense and Morelia. LA were a perfect 3-0-0 in the competition at home and clinched their spot in the quarterinals with a 1-0 vin ort placegue in Hondures on the final day of the competition

DATE	OPPONENT	RESULT	ATT.	W-L-T	POS.	PTS	Galaxy Goals
03/15	at Seattle	W 1-0	36,433	1-0-0	1	3	Juninho 58'
03/20	New England	T 1-1	27,000	1-0-1	1	4	Juninho 39'
03/26	at Real Salt Lake	L 1-4	20,507	1-1-1	3	4	Angel 80'
04/02	Philadelphia	W 1-0	24,998	2-1-1	1	7	Leonardo 33'
04/09	at D.C. United	T 1-1	26,622	2-1-2	3	8	Magee 12'
04/13	at Toronto FC	T 0-0	22,453	2-1-3	T2	9	None
04/17	at Chicago	W 2-1	18,203	3-1-3	TI	12	Barrett 42', Gonzalez 72'
04/23	Portland	W 3-0	23,719	4-1-3	1	15	Barrett 4', Donovan 8', Donovan 67'
05/01	at FC Dallas	L 1-2	21,867	4-2-3	1	15	Donovan 51'
05/07	New York	T 1-1	27,000	4-2-4	1	16	Donovan 41'
05/11	at Philadelphia	T 1-1	19,178	4-2-5	1	17	Donovan 24'
05/14	Sporting Kansas City	W 4-1	19,763	5-2-5	1	20	Donovan 44', Donovan 46', Angel 64', Beckham 87'
05/21	at Chivas USA	W 1-0	27,000	6-2-5	1	23	Barrett 26'
05/25	Houston	W 1-0	14,458	7-2-5	1	26	Donovan 46+
05/28	at New England	W 1-0	21,793	8-2-5	1	29	Lopez 69'
06/03	D.C. United	T 0-0	20,036	8-2-6	1	30	None
06/11	Toronto FC	T 2-2	20,675	8-2-7	1	31	Birchall 2', Angel 91+
06/18	at Colorado	W 3-1	18,277	9-2-7	1	34	Own Goal 25', Juninho 42', Barrett 80'
06/25	at San Jose	T 0-0	10,872	9-2-8	1	35	None
07/04	Seattle	T 0-0	27,000	9-2-9	1	36	None
07/09	Chicago	W 2-1	21,762	10-2-9	1	39	Donovan 58', Beckham 66'
07/20	Columbus	W 1-0	24,709	11-2-9	1	42	Franklin 69'
07/30	at Vancouver	W 4-0	27,500	12-2-9	1	45	Donovan 61', Donovan 75', Franklin 80', Cristman 90'
08/03	at Portland	L 0-3	18,627	12-3-9	1	45	None
08/06	FC Dallas	W 3-1	21,546	13-3-9	1	48	Gonzalez 32', Juninho 62', Magee 81'
08/20	San Jose	W 2-0	27,000	14-3-9	1	51	Keane 21', Magee 90'
09/05	at Sporting Kansas City	T 2-2	20,512	14-3-10	1	52	Franklin 25', Franklin 74'
09/09	Colorado	W 1-0	20,068	15-3-10	1	55	Donovan 36'
09/17	Vancouver	W 3-0	22,959	16-3-10	1	58	Magee 40', Keane 64', Magee 75'
09/24	at Columbus	W 1-0	21,203	17-3-10	1	61	Barrett 93+
10/01	Real Salt Lake	W 2-1	27,000	18-3-10	1	64	Barrett 59', Own Goal 72'
10/04	at New York	L 0-2	25,186	18-4-10	1	64	None
10/16	Chivas USA	W 1-0	27,000	19-4-10	1	67	Barrett 53'
10/23	at Houston	L 1-3	30,018	19-5-10	1	67	McBean 89'

2011 GOALS SCORED TIMELINE

Minute	0-15	16-30	31-45	46-60	61-75	76-90	Total	
Goals	4	5	10	6	13	10	48	

Minute	0-15	16-30	31-45	46-60	61-75	76-90	Total	
Goals	5	2	5	3	7	6	28	



2011 LINEUPS

STATISTICS (19-5-10, 67 pts.)

UNF	POS	PLAYER	GP	GS	MIN	G	Α	SHT	sog	FC	FS	OFF	СК	С	E
10	М	Landon Donovan	23	21	1915	12	3	42	23	36	37	3	18	4	0
- 11	F	Chad Barrett	27	20	1583	7	5	49	19	13	15	10	0	0	0
18	F	Mike Magee	27	20	1772	5	0	28	11	30	34	3	3	2	0
5	D	Sean Franklin	28	25	2338	4	3	15	7	23	12	3	0	2	0
19	М	Juninho	30	30	2556	4	2	39	13	35	43	0	8	4	1
9	F	*Juan Pablo Angel	22	17	1519	3	1	39	16	20	7	24	0	0	0
23	М	David Beckham	26	25	2226	2	15	29	9	26	47	2	117	10	0
4	D	Omar Gonzalez	29	29	2599	2	1	18	6	16	21	0	0	3	0
14	F	Robbie Keane	4	3	275	2	1	5	3	1	1	6	0	0	0
25	М	Miguel Lopez	24	14	1165	1	3	30	8	19	22	10	3	2	0
17	F	Adam Cristman	-11	5	527	1	1	8	2	14	18	8	0	0	0
8	M	Chris Birchall	23	17	1551	1	0	26	4	27	15	1	0	3	1
22	D	Leonardo	7	7	630	-1	0	2	1	5	5	0	0	1	0
32	F	Jack McBean	-1	1	90	-1	0	1	1	1	4	3	0	0	0
2	D	Todd Dunivant	32	32	2880	0	4	12	5	25	30	4	0	2	0
27	М	Bryan Jordan	13	5	581	0	2	0	0	6	6	1	0	1	0
3	D	Gregg Berhalter	10	8	748	0	1	5	1	13	8	0	0	3	0
26	М	Michael Stephens	25	12	1109	0	1	7	2	13	4	0	0	3	0
30	М	Paolo Cardozo	17	8	821	0	0	26	9	18	30	4	4	1	0
20	D	A.J. DeLaGarza	30	30	2627	0	0	3	1	31	31	1	0	3	0
6	D	Frankie Hejduk	6	6	472	0	0	2	1	13	1	0	0	5	0
16	M	Hector Jimenez	2	1	115	0	0	0	0	1	0	1	5	0	0
15	М	Dan Keat	5	1	117	0	0	3	0	2	2	0	0	0	0
7	М	Jovan Kirovski	13	2	244	0	0	4	0	4	1	0	0	1	1
24	G	Brian Perk	1	-1	90	0	0	0	0	0	0	0	0	0	0
- 1	G	Donovan Ricketts	15	15	1284	0	0	0	0	0	3	0	0	1	0
29	D	Dasan Robinson (TOT)	6	3	338	0	0	3	0	4	9	1	0	1	0
29	D	Dasan Robinson (LA)	1	-1	90	0	0	2	0	2	4	0	0	0	0
12	G	Josh Saunders	19	18	1639	0	0	0	0	1	3	0	0	1	1
28	D	Ryan Thomas	1	0	13	0	0	0	0	1	0	0	0	0	0
33	D	Sean Alvarado	0	0	0	0	0	0	0	0	0	0	0	0	0
21	М	Dustin McCarty	0	0	0	0	0	0	0	0	0	0	0	0	0
		Own-goals received				2									
		Team totals	34	34	3060	48	43	395	142	396	452	84	158	52	4
		Opponent totals	34	34	3060	28	20	407	132	452	396	119	157	58	5

GAME-WINNING GOALS: Landon Donovan 4, Chad Barrett 4, Juninho 3, Leonardo 1, Mike Magee 1, Miguel Lopez 1, Robbie Keane 1, Omar Gonzalez 1, Sean Franklin 1, David Beckham 1

GAME-WINNING ASSISTS: David Beckham 7, Sean Franklin 2, Chad Barrett 2, Miguel Lopez 1, Robbie Keane 1, Todd Dunivant 1, Landon Donovan 1, Adam Cristman 1, Gregg Berhalter 1

PENALTY KICK GOALS/ATTEMPTS: Landon Donovan 4-4

INDIVIDUAL GOALKEEPING

UNF	POS	GOALKEEPER	GP	GS	MIN	SHTS	SV	GA	GAA	PG	PA	W	L	Т	SO
18	F	Mike Magee	- 1	0	45	3	3	0	0.00	0	0	0	0	1	0
24	G	Brian Perk	1	1	90	2	2	0	0.00	0	1	0	0	1	1
1	G	Donovan Ricketts	15	15	1284	54	41	11	0.77	1	1	7	3	4	7
12	G	Josh Saunders	19	18	1639	73	55	17	0.93	2	2	12	2	4	8
		Team totals	34	34	3060	132	101	28	0.82	3	4	19	5	10	17
		Opponent totals	34	34	3060	142	91	48	1.41	4	4	5	19	10	6

^{* =} Ended 2011 season with another club. Only Galaxy statistics listed here.

at Seattle W 1-0 March 15	vs. New England T 1-1 March 20	at Real Salt Lake L 1-4 March 26	vs. Philadelphia W 1-0 April 2	at D.C. United T 1-1 April 9	at Toronto FC T 0-0 April 13
GK – Saunders D – Franklin	GK – Saunders D – Franklin	GK – Saunders D – Franklin	GK – Ricketts D – Franklin	GK – Ricketts D – DeLaGarza	GK – Ricketts D – DeLaGarza
D – DeLaGarza	D – DeLaGarza	D – DeLaGarza	D – Gonzalez	D – Gonzalez	D – Gonzalez
D – Leonardo D – Dunivant	D – Leonardo D – Dunivant	D – Leonardo D – Dunivant	D – Leonardo 1 D – Dunivant	D – Leonardo D – Dunivant	D - Leonardo D - Dunivant
M - Birchall	M - Birchall	M - Birchall	M - Birchall (Sent Off 53')	M - Franklin	M – Franklin (Cardozo 88')
M – Beckham	M – Beckham	M - Beckham© (Jordan 87')	M – Beckham (Kirovski 92+)	M – Beckham© (Kirovski 80',	M – Beckham©
M – Juninho 1	M – Juninho 2	M – Juninho	M – Juninho	Sent Off 95+)	M – Juninho (Sent Off 94+)
M – Donovan©	M – Donovan©	M – Stephens (Cardozo 58')	M – Donovan©	M – Juninho	M – Magee (Jordan 75')
F – Barrett (Kirovski 79') F – Magee (Stephens 76')	F - Barrett (Angel 63') F - Magee (Cardozo 63')	F - Barrett (Lopez 46') F - Angel 1	F – Lopez (Jordan 57') F – Angel (Barrett 94+)	M – Magee 1 F – Lopez (Cardozo 75')	F - Barrett F - Angel (Lopez 84')
1 - Magee (Stephens 70)	i – Magee (Cardozo 03)	i – Aliger i	1 - Aliger (bullett 94+)	F – Angel (Barrett 90')	i - Aligei (Lopez 04)
at Chicago	vs. Portland	at FC Dallas	vs. New York	at Philadelphia	vs. Kansas City
W 2-1 April 17	W 3-0 April 23	L 1-2 May 1	T 1-1 May 7	T 1-1 May 11	W 4-1 May 14
GK - Ricketts©	GK – Ricketts	GK – Ricketts	GK – Ricketts	GK - Ricketts	GK – Saunders
D – Hejduk (Jordan 80')	D – Franklin	D – Franklin	D – Franklin	D – Franklin	D – Franklin
D – Gonzalez 1 D – Leonardo	D – DeLaGarza D – Gonzalez	D – DeLaGarza D – Gonzalez	D – DeLaGarza D – Gonzalez	D – DeLaGarza D – Gonzalez	D - DeLaGarza D - Gonzalez
D - Leonardo D - Dunivant	D - Gonzalez D - Dunivant	D - Gonzalez D - Dunivant	D - Gonzalez D - Dunivant	D - Gonzalez D - Dunivant	D - Gonzalez D - Dunivant
M – Stephens	M – Birchall	M – Donovan© 3	M – Donovan© 4	M - Birchall	M – Donovan© 6, 7
M - Birchall	M - Beckham	M – Beckham (Birchall 83')	M – Beckham	M – Juninho	M – Beckham 1
M – Cardozo (Franklin 68')	M – Juninho (Stephens 78')	M – Juninho	M – Juninho	M - Stephens (Magee 87')	M – Juninho
M – Magee F – Barrett 1 (Angel 77')	M – Donovan© 1, 2 (Cardozo 74')	M – Magee (Cardozo 72') F – Barrett	M – Magee (Birchall 78') F – Barrett (Lopez 80')	M – Donovan© 5 F – Lopez (Kirovski 83')	M – Magee F – Lopez (Angel 61' 2)
F - Lopez	F – Barrett 2	F – Angel (Kirovski 83')	F – Angel	F – Angel (Barrett 90')	F – Barrett (Birchall 81')
	F – Lopez (Angel 46')	, ,			,
at Chivas USA	vs. Houston	at New England	vs. D.C. United	vs. Toronto FC	at Colorado
at Chivas USA W 1-0 May 21	vs. Houston W 1-0 May 25	W 1-0 May 28	T 0-0 June 3	T 2-2 June 11	W 3-1 June 18
GK – Ricketts	GK – Ricketts	GK – Ricketts	GK – Saunders	GK – Saunders	GK – Saunders
D – Franklin	D – Franklin	D – Franklin	D – Franklin	D – Franklin	D – Franklin
D – DeLaGarza D – Gonzalez	D – DeLaGarza D – Gonzalez	D – DeLaGarza D – Gonzalez	D – DeLaGarza D – Gonzalez	D – DeLaGarza D – Gonzalez	D – DeLaGarza (Berhalter 83') D – Gonzalez
D - Gonzalez D - Dunivant	D - Gonzalez D - Dunivant	D - Gonzalez D - Dunivant	D - Gonzalez D - Dunivant	D - Gonzalez D - Dunivant	D - Gonzalez D - Dunivant©
M – Donovan©	M – Birchall (Kirovski 92+)	M – Donovan©	M - Birchall	M – Birchall 1	M – Birchall
M – Beckham (Stephens 89')	M – Juninho	M – Beckham (Stephens 79')	M - Beckham©	M - Beckham©	M – Stephens
M – Juninho	M – Stephens	M – Juninho	M – Juninho (Kirovski 46')	M – Stephens (Jordan 81')	M – Juninho 3 (Kirovski 81')
M – Magee (Birchall 64') F – Barrett 3 (Lopez 71')	M – Donovan© 8 F – Barrett (Lopez 74')	M – Magee (Birchall 73') F – Lopez 1	M – Magee F – Lopez (Cardozo 68')	M - Lopez (Cardozo 81') F - Barrett (Magee 70')	M – Magee F – Lopez (Barrett 61' 4)
F – Angel	F – Angel (Magee 61')	F - Barrett (Cardozo 62')	F – Barrett (Cristman 82')	F – Angel 3	F – Angel
at San Jose	vs. Seattle	vs. Chicago	vs. Columbus	at Vancouver	at Portland
T 0-0 July 25	T 0-0 July 4	W 2-1 July 9	W 1-0 July 20	W 4-0 July 30	L 0-3 August 3
GK – Ricketts (Saunders 24'	GK – Perk	GK – Saunders	GK – Saunders	GK – Saunders	GK – Saunders
Sent Off 43')	D – Franklin	D – Jordan	D – Franklin 1	D – DeLaGarza	D – Franklin
D – DeLaGarza D – Gonzalez	D – DeLaGarza (Berhalter 24') D – Gonzalez (Jordan 79')	D – Gonzalez D – Berhalter	D – DeLaGarza D – Berhalter	D – Gonzalez D – Berhalter	D – DeLaGarza D – Gonzalez
D - Gonzalez D - Berhalter©	D - Gonzalez (Jordan 79) D - Dunivant	D - Bernalter D - Dunivant	D - Bernaiter D - Dunivant	D - Bernaiter D - Dunivant	D – Gonzalez D – Dunivant
D - Dunivant	M – Donovan©	M – Birchall (Stephens 94+)	M – Kirovski (Stephens 83')	M – Franklin 2	M – Birchall
M - Birchall	M - Birchall	M – Beckham 2	M – Beckham	M - Stephens (Keat 85')	M – Beckham
M – Stephens	M – Juninho	M – Juninho	M – Juninho	M – Juninho	M – Juninho (Keat 81')
M – Juninho M – Magee	M – Magee (Beckham 69') F – Barrett	M – Cardozo (Lopez 66') F – Donovan© 9	M – Donovan© F – Lopez (Magee 69')	M - Donovan© 10, 11 (Lopez 85')	M – Stephens (Cristman 46') F – Donovan©
F - Lopez (Franklin 66')	F – Angel	F – Angel (Cristman 77')	F – Angel (Jordan 85')	F – Magee	F – Angel (Lopez 46')
F - Angel (Barrett 84')				F – Angel (Cristman 67' 1)	
vs. FC Dallas	vs. San Jose	at Kansas City	vs. Colorado	vs. Vancouver	at Columbus
W 3-1 August 6	W 2-0 August 20	T 2-2 September 5	W 1-0 September 9	W 3-0 September 17	W 1-0 September 24
GK – Saunders	GK – Saunders	GK – Saunders	GK – Ricketts	GK – Saunders	GK – Saunders
D - DeLaGarza	D – Hejduk	D – Hejduk	D – Jordan	D – Jordan	D – Hejduk©
D – Gonzalez 2 D – Berhalter	D – Gonzalez D – Berhalter	D – Gonzalez D – DeLaGarza	D – Gonzalez D – DeLaGarza	D – Gonzalez D – DeLaGarza	D – Gonzalez D – DeLaGarza
D - Bernaiter D - Dunivant	D - Bernaiter D - Dunivant	D - DeLaGarza D - Dunivant	D - DeLaGarza D - Dunivant	D - Dunivant	D - DeLaGarza D - Jordan
M – Franklin	M – Franklin (Keat 90')	M – Franklin 3, 4	M – Franklin	M – Donovan© (Stephens 78')	M – Juninho
M - Beckham	M - Beckham	M - Beckham©	M - Beckham	M – Beckham (Keat 78')	M – Birchall (Donovan 62')
M – Juninho 4 M – Magee 2 (Stephens 88')	M – Juninho M – Donovan©	M – Juninho M – Magee (Stephens 78')	M – Juninho (Stephens 74') M – Donovan© 12	M - Birchall M - Magee 4, 5	M – Stephens M – Cardozo
F - Donovan©	F - Keane 1 (Magee 72' 3)	F – Barrett (Donovan 59')	F - Cardozo (Magee 67')	F - Cardozo	F – Lopez (Magee 68')
F – Cristman (Angel 78')	F – Cristman (Lopez 79')	F – Cristman (Kirovski 88')	F – Barrett (Keane 60')	F – Keane 2 (Lopez 84')	F – Cristman (Barrett 84' 5)
vs. Real Salt Lake	at New York	vs. Chivas USA	at Houston		
W 2-1 October 1	L 0-2 October 4	W 1-0 October 16	L 1-3 October 23		
GK – Saunders	Gk – Ricketts	GK – Saunders	GK – Ricketts		
D – Jordan	D - Hejduk (Jordan 46')	D – DeLaGarza	D - Hejduk (Thomas 77')		
D – Gonzalez D – DeLaGarza	D – Gonzalez D – DeLaGarza	D – Gonzalez D – Berhalter©	D – Robinson D – Berhalter© (Franklin 46')		
D - Decadarza D - Dunivant	D - Decadarza D - Dunivant	D - Dunivant	D - DeLaGarza		
M – Cardozo	M – Cardozo	M – Cardozo	M - Keat		
M – Beckham M – Juninho	M – Beckham©	M - Beckham	M - Birchall		
M - Juninho M - Donovan© (Stephens 89')	M – Juninho (Cristman 71') M – Stephens	M – Juninho (Stephens 61') M – Magee	M – Jimenez M – Stephens		
		9	- 10 110		
F – Keane (Kirovski 91+)	F – Lopez (Jimenez 65')	F – Barrett 7 (Kirovski 86')	F – Kirovski (Barrett 63')		
F – Keane (Kirovski 91+) F – Barrett 6 (Cristman 72')	F - Barrett	F – Barrett 7 (Kirovski 86') F – Cristman (Birchall 73')	F – Kirovski (Barrett 63') F – McBean 1		



LA Galaxy 1 at Seattle Sounders FC 0



HISTORY



March Scoring SEA –		at Qwes uninho ([t Field Dunivant)		
LA	e: Alex Pr Shots 10	Saves	Fouls 12	Offsides 2	Corners 4
SEA	11	-1	10	3	4
LA Gal March Scoring NE – Jo	l axy 1 vs. 20, 2011 g – LA – J oseph (Pe	New Eng at The H uninho (U rovic) 3'	land Rev lome Dep Jnassiste	olution 1 oot Center d) 39'	
Refere	e: Hilario Shots	Grajeda Saves	 Attender Fouls 	once: 27,00 Offsides	0 Corners
NE LA	6	5	14	2	6
March Scoring RSL – Referee	laxy 1 at 26, 2011 g – LA – A Williams (e: Jair Mo	Real Salt at Rio Ti Angel (Bei Araujo, A	Lake 4 into Stadi ckham) 8 Norales) 2 ittendance	ium 0' 2', Morales e: 20,507 (Espindola) Offsides 2	(Penalty Ki
10 , M	Shots	Saves	Fouls	Offsides	Corners
LA	10	2	10	2	3
RSL	14	2	11	8	7
Scoring PHI –	laxy 1 vs. , 2011 at g – LA – l None e: Paul W	_eonardo	(Beckhan	n) 33′	
Kerere	Shots	Saves	Fouls	Offsides	Corners
PHI LA	4 10	Saves 2 0	21 12	0	0
April 9 Scoring DC - D	laxy 1 at , 2011 at g – LA – / Davies (Pe	D.C. Unit RFK Stac Magee (Be nalty Kick	ed 1 dium eckham) k) 90'	12' nce: 26,622	
Refere	e: Abbey Shots	Okulaja • Saves	Attenda Fouls	Offsides	Corners
LA DC	11	3	12	4	2
LA Gal April 1 Scoring TFC –	laxy 0 at 3, 2011 c g – LA – 1 None	None		ce: 22,543	
	Shots	Saves	Fouls	Offsides	Corners
LA TFC	7 5	3	13 16	4	1
LA Gal	laxy 2 at	Chicago I		J	•
April 1	laxy 2 at 7, 2011 c a – LA – E	Chicago I nt Toyota Barrett (Lo		J	•
April 1 Scoring CHI =	laxy 2 at 7, 2011 c g – LA – E Oduro (A	Chicago I nt Toyota Barrett (Lo nibaba) 8		J	•
April 1 Scoring CHI –	laxy 2 at 7, 2011 c g – LA – E Oduro (A e: Niko B Shots	Chicago I at Toyota Barrett (Lo nibaba) 8 ratsis • A	Fire 1 Park opez) 42' 9' ttendanc	, Gonzalez (e: 18,203	(Lopez) 72
LA CHI	11 16	2 1	Fire 1 Park opez) 42' 9' ttendanc Fouls 9	, Gonzalez (e: 18,203 Offsides 2	(Lopez) 72 Corners 4 7
LA CHI	11 16	2 1	Fire 1 Park opez) 42' 9' ttendanc Fouls 9	, Gonzalez (e: 18,203 Offsides 2	(Lopez) 72 Corners 4 7
LA CHI	11 16	2 1	Fire 1 Park opez) 42' 9' ttendanc Fouls 9	, Gonzalez (e: 18,203 Offsides 2	(Lopez) 72 Corners 4 7
LA Gal April 2 Scoring (Penalt POR –	11 16 laxy 3 vs. 3, 2011 cg – LA – E y Kick) 8° None	Portland at The Ho Barrett (D	Fire 1 Park opez) 42' 9' ttendanc Fouls 9 12 Timbers me Depo onovan, n (Angel,	, Gonzalez (e: 18,203 Offsides 2 2 0 t Center Beckham) 4 Barrett) 67	Corners 4 7
LA Gal April 2 Scoring (Penalt POR – Referen	11 16 laxy 3 vs. 3, 2011 c g – LA – F y Kick) 8' None e: Ramon Shots	Portland the HoBarrett (D y, Donova Hernand Saves	Fire 1 Park oppez) 42' 9' ttendanc Fouls 9 12 Timbers me Depo onovan, n (Angel, ez • Atte Fouls	oe: 18,203 Offsides 2 2 0 t Center Beckham) 4 Barrett) 67	Corners 4 7 Conners 4 7 Connevar
LA Gal April 2 Scoring (Penalt POR – Referen	11 16 3, 2011 c 3 – LA – E 7 – Ka – S None 13 11	Portland It The Ho Barrett (D 7, Donova Hernand Saves 4	Fire 1 Park ppez) 42' 9' ttendance Fouls 9 12 Timbers me Depo onovan, n (Angel, ez • Atte Fouls 14	o Control of the cont	(Lopez) 72 Corners 4 7
LA Gal April 2 Scoring (Penalt POR – Referen	11 16 3, 2011 c 3 – LA – E 7 – Ka – S None 13 11	Portland It The Ho Barrett (D 7, Donova Hernand Saves 4	Fire 1 Park ppez) 42' 9' ttendance Fouls 9 12 Timbers me Depo onovan, n (Angel, ez • Atte Fouls 14	oe: 18,203 Offsides 2 2 0 t Center Beckham) 4 Barrett) 67	(Lopez) 72 Corners 4 7 , Donovar , 719 Corners 7
LA Gal April 2 Scoring (Penalt POR – Refered POR LA	11 16 laxy 3 vs. 3, 2011 cg – LA – Eg V Kick) 8' None es Ramon Shots 13 11 laxy 1 at 2011 at 7	Portland at The Ho Barrett (D', Donova Hernand Saves 4 6	Fire 1 Park Park Park Popez) 42'9' ttendanc Fouls 9 12 Timbers me Depo onovan, In (Angel, ez • Atte Fouls 14 17 12 12 14 17	e: 18,203 Offsides 2 2 0 t Center Beckham) 4 Barrett) 67 Indance: 23 Offsides 4	Corners 4 7 /, Donovar 7 7 Corners 7 4
LA Gal April 2 Scoring (Penalt POR – Refered LA LA Gal May 1, Scoring DAL –	In 16 laxy 3 vs. 3, 2011 cg - LA - Eg - LA - Eg - Kick) 8' None es Ramon Shots 13 11 laxy 1 at 2011 at g - LA - Eg - LA - E	Portland at The Ho Barrett (D', Donova Hernand Saves 4 6 FC Dallas Pizza Hut Donovan (Jacobson)	Fire 1 Park ppez) 42' 9' 'ttendanc Fouls 9 12 Timbers me Depo onovan, I, n (Angel, 14 17 2 t Park Juninho), 47', She	e: 18,203 Offsides 2 2 0 t Center Beckham) 4 Barrett) 67 Indance: 23 Offsides 4 1 51' Indance: 4 Indance: 44 Indance: 45 Indance: 45 Indance: 45 Indance: 46 Indance: 47 Indance: 48 Indan	Corners 4 7 /, Donovar 7 7 Corners 7 4
LA Gal April 2 Scoring (Penalt POR – Refered LA LA Gal May 1, Scoring DAL –	11 16 laxy 3 vs. 3, 2011 cg – LA – Eg V Kick) 8' None es Ramon Shots 13 11 laxy 1 at 2011 at 7	Portland at The Ho Barrett (D (, Donova Hernand Saves 4 6 FC Dallas Pizza Hul Jonovan (Jacobson) us • Atte	Fire 1 Park ppez) 42' 9' ttendanc Fouls 9 12 Timbers me Depo onovan, I n (Angel, ez • Atte Fouls 14 17 2 t Park Juninho) 47', She ndance:	e: 18,203 Offsides 2 2 0 t Center Beckham) 4 Barrett) 67 Indance: 23 Offsides 4 1 51' Indance: 4 Indance: 44 Indance: 45 Indance: 45 Indance: 45 Indance: 45 Indance: 46 Indance: 47 Indance: 48 Indan	Corners 4 7 /, Donovar 7 7 Corners 7 4

LA Gala: May 7, 2	xy 1 vs. 1	New York	Red Bull Depot C	s 1 Center 41' ce: 27,000 Offsides 2	
NY - He	nrv (Rich	onovan (E ards) 4'	ескпат)	41	
Referee:	Edvin Ju	rsevic • A	Attendano	e: 27,000	
. D. C	Shots	Saves	Fouls	Offsides	Corners
NY LA	15	4	8	2	8
			Ĭ	1	2
LA Gala	xy 1 at P	hiladelph PPL Park onovan (l Jnassisted	ia Union	1	
May 11,	2011 at	PPL Park			
Scoring -	– LA – Di wanaa (l	onovan (l Inassista	Jnassiste 4) 84'	d) 24°	
Referee:	Andrew	Chapin *	Attenual	ice: 19,170	
	Shots	Saves	Fouls	Offsides	Corners
LA PHI	14 12	2	10 12	2	0
		_		7	3
LA Gala	xy 4 vs. S	porting l	Cansas Ci	ity 1 Center ick) 44', Do Unassisted) dance: 19,7 Offsides 2	
May 14,	2011 at	The Hom	e Depot	Center	(D
3coring -	el (Barre	onovan (r ++) 64' R	enaity Ki eckham (ICK) 44 , DO Unassisted	novan (bari 1871
SKC - O	wn Goal	(Gonzale	z) 39'	J.1.433.31.64)	
Referee:	Baldome	ro Toledo	• Atten	dance: 19,7	63
SKC	Shots 11	Saves 6	Fouls 17	Offsides	Corners
LA	13	3	11	3	4
		· ·			
LA Gala	xy 1 at C	hivas US The Hom arrett (Be	A 0		
May 21,	2011 at	The Hom	e Depot	Center	
CHV - N	– LA – Bo lone	irrett (be	cknam) 2	.0	
Referee:	Jair Mar	rufo • At Saves	tendance	: 27,000	
	Shots	Saves			Corners
LA CHV	13 12	2	11	1	4
СПУ	12	1	7	U	0
LA Gala	xy 1 vs. ł	louston [Oynamo ()	
May 25,	2011 at	The Hom	e Depot	Center	
Scoring -	– LA – Do	onovan (F	enalty Ki	ick) 46+	
Referee:	Chris Pe	nso • Att	endance:	14.458	
	Shots	Saves	Fouls	14,458 Offsides	Corners
HOU	/	2	11	3	6
LA	17	1	9	0	5
LA Gala	xv 1 at N	lew Engla	nd Revol	ution 0	
May 28,	2011 at	lew Engla Gillette S	tadium		
Scoring -	- LA – Lo	pez (Bec	kham) 69)'	
NE - No	ne Jorge Gr	nzalez •	Attenda	nce: 21,793	
nereree.	Shots	Saves	Fouls	Offsides	Corners
LA	17	4	11	1	10
NE	12	6	16	2	0
LA Gala	xv O vs. E	C. Unite	od 0		
June 3, 2	2011 at 1	D.C. Unite The Home	Depot (Center	
Scoring -	- LA - None	one			
DC - No	ne Cil.i D.		A 44	20 024	
Kereree:	Shots	Saves	Fouls	ce: 20,036 Offsides	Corners
DC	10	1	14	4	4
LA	8	3	13	3	3
I A Cala	2 7	Farranta Er	C 2		
lune 11	2011 at	The Hon	e Denot	Center ivant) 2', A	
Scoring -	- LA – Bi	rchall (Lo	pez, Dun	ivant) 2', A	ngel
(Unassis	ted) 91+				
TFC - G	ordon (Bo	orman) 6	B', Gordo	n (Unassist ce: 20,675	ed) 94+
Referee.	Shots	Saves	Fouls	Offsides	Corners
TFC	17	3	12	2	3
LA	17	3	12	1	4
LA Cele	2 -t C	alauc de l	Daniel - 1		
June 18	2011 at	Dick's Sr	ortina G	oods Park 5', Juninho	
Scoring -	- LA - O	wn Goal	(Moor) 25	5', Juninho	(Unassisted
42', Barr	rett (Dun	ivant, Jun	inho) 80		
COL - C	asey (Un	assisted)	64'	nce: 18,277	,
Referee:	Shots	Saves	Fouls	Offsides	Corners

A Gala		an Ioso E	40.00		
A Guiu.	ky u at Si	un Jose E	arthquak	es U	
une 25,	2011 at	an Jose E Buck Sho one	ıw Stadiu	m	
coring - J – Nor	- LA - No	one			
		zman • A	ttendanc	e: 10,872	
	Shots	Saves	Fouls	Offsides	Corners
A	8	6	10	1	1
J	25	1	16	2	6
A Gala	ky O vs. S	eattle So	unders F	C 0	
uly 4, 2	011 at TI	he Home one	Depot Co	enter	
coring -	- LA – No	one			
eforce:	one Ricardo	Salazar •	Attenda	nce: 27,000	1
ereree.	Shots	Saves		Offsides	Corners
EA	14	2	13	6	5
.A	10	2	14	3	2
A C-1-	2 6	hiana E	1		
uly 9 2	Ny Z vs. C	he Home	Denot Co	enter 58', Beckh	
coring -	- LA – Do	onovan (B	eckham)	58', Beckh	am
Unassis	ted) 66'	·			
HI - N	azarit (N	yarko) 62	, 	01.7/0	
leteree:	Shots	antar • A Saves	rrenaanc	e: 21,762 Offsides	Corners
Н	14	1	Fouls 14	4	7
A	8	4	9	2	5
A Gala	ky 1 vs. C	Columbus The Home anklin (U	Crew 0		
uly 20,	ZUII at	The Home	e Depot (Lenter	
LB - N	one	ulikiili (Ol	lussisteu) 09	
leferee:	Andrew	Chapin •	Attendar	nce: 24,709	
	Shots	Saves	Fouls	Offsides	Corners
LB	11	3 5	8 9	2	4
Α.	13		-		16
A Gala	xv 4 at V	ancouver	Whiteca	os FC 0	
uly 30,	2011 at l	Empire Fi	eld		
corina -	- I A - D	/E			
	EM - D	onovan (F	ranklin) (61', Donova	ın (Penalty
(ick) 75	, Franklii	n (Donovo	ranklin) (an, Duniv	61', Donova ant) 80', Ci	ın (Penalty ristman
(ick) 75 Unassis (AN — N	', Franklii ted) 90'	n (Donovo	ranklin) (an, Duniv	ps FC 0 61', Donova ant) 80', Ci	in (Penalty ristman
AN - N	one				
Referee:	Baldome Shots	ro Toledo Saves	• Attend	dance: 27,5 Offsides	00 Corners
leferee:	Baldome Shots 17	ro Toledo Saves 3	• Attendarias Fouls 19	dance: 27,5 Offsides 4	00 Corners 4
Referee:	Baldome Shots	ro Toledo Saves	• Attend	dance: 27,5 Offsides	00 Corners
eferee: A AN	Baldome Shots 17	ro Toledo Saves 3 8	• Attended Fouls 19	dance: 27,5 Offsides 4 5	00 Corners 4 2
eferee: A AN	Baldome Shots 17	ro Toledo Saves 3 8	• Attended Fouls 19	dance: 27,5 Offsides 4 5	00 Corners 4 2
eferee: A AN	Baldome Shots 17	ro Toledo Saves 3 8	• Attended Fouls 19	dance: 27,5 Offsides 4 5	00 Corners 4 2
eferee: A AN	Baldome Shots 17	ro Toledo Saves 3 8	• Attended Fouls 19	dance: 27,5 Offsides 4 5	00 Corners 4 2
A Gala A Gala A Gala August 3 Coring - OR - C	Baldome Shots 17 14 xy 0 at Po 3, 2011 a - LA - No habala (I (Zizzo) 6	Saves 3 8 ortland Ti t JELD-W one Nagbe) 26	• Attender Fouls 19 8 imbers 3 EN Field 5', Perlaz	dance: 27,5 Offsides 4 5	00 Corners 4 2
A Gala A Gala A Gala August 3 Coring - OR - C	Baldome Shots 17 14 xy 0 at Po 1, 2011 a 1 LA – No 1 habala (1 1 (Zizzo) 6 Mark Ka	Saves 3 8 ortland Ti t JELD-W one Nagbe) 20 8' dlecik • A	Fouls 19 8 imbers 3 EN Field 6', Perlaz	dance: 27,5 Offsides 4 5 a (Chara, C	OO Corners 4 2
A Gala: A Gala: A Gala: August 3 Coring - COR - C	Baldome Shots 17 14 xy 0 at Po 3, 2011 a - LA - No habala (I (Zizzo) 6	Saves 3 8 ortland Ti t JELD-W one Nagbe) 20 8' dlecik • A	• Attender Fouls 19 8 imbers 3 EN Field 5', Perlaz	dance: 27,5 Offsides 4 5 a (Chara, C ce: 18,627 Offsides 0	00 Corners 4 2
A Gala A Gala A Gala August 3 Coring - OR - C	Baldome Shots 17 14 xy 0 at Po 3, 2011 a - LA - No habala (I (Zizzo) 6 Mark Ka Shots	sortland Tit JELD-Wonagbe) 208' dlecik • A	Fouls 19 8 imbers 3 EN Field 6', Perlaz Attendanc	dance: 27,5 Offsides 4 5 a (Chara, C ce: 18,627 Offsides	OO Corners 4 2 cooper) 33',
A Galac A Gala	Shots 17 14 xy 0 at Pi 1, 2011 a 1 - LA - Ni habala (i (Zizzo) 6 Mark Ka Shots 8	ortland Ti t JELD-Wone Nagbe) 20 dlecik • A Saves 3	• Attender Fouls 19 8 imbers 3 EN Field 5', Perlaz Attendant Fouls 10	dance: 27,5 Offsides 4 5 a (Chara, C ce: 18,627 Offsides 0 3	OO Corners 4 2 cooper) 33', Corners 4 5
A Galac A Gala	Shots 17 14 xy 0 at Pi 1, 2011 a 1 - LA - Ni habala (i (Zizzo) 6 Mark Ka Shots 8	ortland Ti t JELD-Wone Nagbe) 20 dlecik • A Saves 3	• Attender Fouls 19 8 imbers 3 EN Field 5', Perlaz Attendant Fouls 10	dance: 27,5 Offsides 4 5 a (Chara, C ce: 18,627 Offsides 0 3	OO Corners 4 2 cooper) 33', Corners 4 5
A Galac A Gala	Shots 17 14 xy 0 at Pi 1, 2011 a 1 - LA - Ni habala (i (Zizzo) 6 Mark Ka Shots 8	ortland Ti t JELD-Wone Nagbe) 20 dlecik • A Saves 3	• Attender Fouls 19 8 imbers 3 EN Field 5', Perlaz Attendant Fouls 10	dance: 27,5 Offsides 4 5 a (Chara, C ce: 18,627 Offsides 0 3	OO Corners 4 2 cooper) 33', Corners 4 5
A Galac A Gala	Shots 17 14 xy 0 at Pi 1, 2011 a 1 - LA - Ni habala (i (Zizzo) 6 Mark Ka Shots 8	ortland Ti t JELD-Wone Nagbe) 20 dlecik • A Saves 3	• Attender Fouls 19 8 imbers 3 EN Field 5', Perlaz Attendant Fouls 10	dance: 27,5 Offsides 4 5 a (Chara, C ce: 18,627 Offsides 0 3	OO Corners 4 2 cooper) 33', Corners 4 5
A Gala A Gala A Gala A Gala A Gala A Gorner Corner Corner A Gala A Gala	Shots 17 14 xy 0 at Pr., 2011 a - LA - Nr. (Zizzo) 6 Mark Ka Shots 8 17 xy 3 vs. F 0, 2011 a - LA - Gr. 0) 62′, Mahavez (So.	ro Toledo Saves 3 8 bortland Ti + JELD-W one Nagbe) 20 8' dlecik • A Saves 3 1 C Dallas t The Hoi onzalez (t agee (Becantos, Loy)	• Attenders 19 8 imbers 3 EN Field 6', Perlaz Attendant Fouls 10 14 1 me Depo Juassiste kham) 8 d) 9'	a (Chara, Coe: 18,627 Offsides 4 5 a (Chara, Coe: 18,627 Offsides 0 3 t Center d) 32', Juni	OO Corners 4 2 cooper) 33', Corners 4 5
A Gala A Gala A Gala A Gala A Gala A Gorner Corner Corner A Gala A Gala	Shots 17 14 xy 0 at Pa - LA - Na habala (I (Zizzo) 6 Mark Ka Shots 8 17 17 xy 3 vs. F - , 2011 a - LA - G - habala (I (Zizzo) 6 Michael	ro Toledo Saves 3 8 8 8 t t JELD-W one Nagbe) 20 8 dlecik • A Saves 3 1 t The Hoi onzalez (Uagee (Becantos, Loy Kennedy)	• Attender Fouls 19 8 imbers 3 EN Field 6', Perlaz Attendan: Fouls 10 14 1 me Depo Juassiste kham) 8 id) 9' • Attend	offsides 4 4 5 a (Chara, Coce: 18,627 Offsides 3 4 5 5 a (Chara, Coce: 18,627 Offsides 0 3 4 t Center d) 32', Juni 1' ance: 21,54	OO Corners 4 4 2 cooper) 33', Corners 4 5 nho (Berhalter,
A Galac A Gala	Shots 17 14 xy 0 at Pi t, 2011 a LA – Ni habala (I (Zizzo) 6 Mark Ka Shots 8 17 xy 3 vs. F t, 2011 a LA – G t) 62', M havez (Sc Michael Shots	ro Toledo Saves 3 8 ortland Tit t JELD-W one Nagbe) 20 8 'ddlecik • A Saves 3 1 C Dallas t The Hoto onzalez (L aggee (Becantos, Loy Kennedy Saves	• Attender Fouls 19 8 imbers 3 EN Field 5', Perlaz Attendant Fouls 10 14 1 me Depo Juassiste kham) 8 d) 9' • Attend	a (Chara, C ce: 18,627 Offsides 4 5 a (Chara, C ce: 18,627 Offsides 0 3 t Center d) 32', Juni 1' ance: 21,54 Offsides	Corners 4 2 cooper) 33', Corners 4 5 nho (Berhalter,
A Gala Cooring - Corrections of the Cooring - Corrections of the Cooring - C	Shots 17 14 xy 0 at Pr. 1, 2011 a - LA - Nohabala (I (Zizzo) 6 (Mark Ka Shots 8 17 xy 3 vs. F, , 2011 a - LA - Go (Michael Shots 7)	ro Toledo Saves 3 8 8 8 t t JELD-W one Nagbe) 20 8 dlecik • A Saves 3 1 t The Hoi onzalez (Uagee (Becantos, Loy Kennedy)	• Attender Fouls 19 8 imbers 3 EN Field 6', Perlaz Attendan: Fouls 10 14 1 me Depo Juassiste kham) 8 id) 9' • Attend	offsides 4 4 5 a (Chara, Coce: 18,627 Offsides 3 4 5 5 a (Chara, Coce: 18,627 Offsides 0 3 4 t Center d) 32', Juni 1' ance: 21,54	OO Corners 4 4 2 cooper) 33', Corners 4 5 nho (Berhalter,
A Galar A Galar A Galar A Galar A Galar B GOR A Galar A Galar A Galar A Galar A Galar A Galar A Galar A Galar A Coring - Coring -	shots 17 14 sy 0 at P. 2011 a - LA – N. habala (i (Zizzo) 6 Mark Ka Shots 8 17 sy 3 vs. F 2011 a - LA – Gc Mark Ka Shots 8 17 sy 3 vs. F 7 11	ro Toledo Saves 3 8 ortland Ti t JELD-W onagbe) 20 8' didecik • A Saves 3 1 C Dallas t The Hoi onzalez (L agee (Bec antos, Loo) Kennedy Saves 2 1	• Attender Fouls 18 simbers 3 EN Field 6', Perlaz Attendant Fouls 10 14 1 me Depo Jnassiste kham) 8 d) 9' • Attend 15 19	a (Chara, Coe: 18,627 Offsides a (Chara, Coe: 18,627 Offsides 0 3 t Center d) 32', Juni 1' annce: 21,54 Offsides 2 3	OO Corners 4 2 cooper) 33', Corners 4 5 nho (Berhalter, Corners 1 3
A Galar A Galar A Galar A Galar A Galar B GOR A Galar A Galar A Galar A Galar A Galar A Galar A Galar A Galar A Coring - Coring -	shots 17 14 sy 0 at P. 2011 a - LA – N. habala (i (Zizzo) 6 Mark Ka Shots 8 17 sy 3 vs. F 2011 a - LA – Gc Mark Ka Shots 8 17 sy 3 vs. F 7 11	ro Toledo Saves 3 8 ortland Ti t JELD-W onagbe) 20 8' didecik • A Saves 3 1 C Dallas t The Hoi onzalez (L agee (Bec antos, Loo) Kennedy Saves 2 1	• Attender Fouls 18 simbers 3 EN Field 6', Perlaz Attendant Fouls 10 14 1 me Depo Jnassiste kham) 8 d) 9' • Attend 15 19	a (Chara, Coe: 18,627 Offsides a (Chara, Coe: 18,627 Offsides 0 3 t Center d) 32', Juni 1' annce: 21,54 Offsides 2 3	OO Corners 4 2 cooper) 33', Corners 4 5 nho (Berhalter, Corners 1 3
A Galar A Galar A Galar A Galar A Galar B GOR A Galar A Galar A Galar A Galar A Galar A Galar A Galar A Galar A Coring - Coring -	shots 17 14 sy 0 at P. 2011 a - LA – N. habala (i (Zizzo) 6 Mark Ka Shots 8 17 sy 3 vs. F 2011 a - LA – Gc Mark Ka Shots 8 17 sy 3 vs. F 7 11	ro Toledo Saves 3 8 ortland Ti t JELD-W onagbe) 20 8' didecik • A Saves 3 1 C Dallas t The Hoi onzalez (L agee (Bec antos, Loo) Kennedy Saves 2 1	• Attender Fouls 18 simbers 3 EN Field 6', Perlaz Attendant Fouls 10 14 1 me Depo Jnassiste kham) 8 d) 9' • Attend 15 19	a (Chara, Coe: 18,627 Offsides a (Chara, Coe: 18,627 Offsides 0 3 t Center d) 32', Juni 1' annce: 21,54 Offsides 2 3	OO Corners 4 2 cooper) 33', Corners 4 5 nho (Berhalter, Corners 1 3
A Galar A Galar A Galar A Galar A Galar B GOR A Galar A Galar A Galar A Galar A Galar A Galar A Galar A Galar A Coring - Coring -	shots 17 14 sy 0 at P. 2011 a - LA – N. habala (i (Zizzo) 6 Mark Ka Shots 8 17 sy 3 vs. F 2011 a - LA – Gc Mark Ka Shots 8 17 sy 3 vs. F 7 11	ro Toledo Saves 3 8 ortland Ti t JELD-W onagbe) 20 8' didecik • A Saves 3 1 C Dallas t The Hoi onzalez (L agee (Bec antos, Loo) Kennedy Saves 2 1	• Attender Fouls 18 simbers 3 EN Field 6', Perlaz Attendant Fouls 10 14 1 me Depo Jnassiste kham) 8 d) 9' • Attend 15 19	a (Chara, Coe: 18,627 Offsides a (Chara, Coe: 18,627 Offsides 0 3 t Center d) 32', Juni 1' annce: 21,54 Offsides 2 3	OO Corners 4 2 cooper) 33', Corners 4 5 nho (Berhalter, Corners 1 3
AAN – IN A Gala A Gala A Good A Gala A Good A Gala A Gala A Good A Good A Good A Good A Good A Good A Good A Good A Good A Good A Good A Good A Good A Good A Good A Good A Good A Good A Good A Good A Good A Good A Good A Good A Good A Good	shots 17 14 sy 0 at P. 1, 2011 a LA - N. habala (I (Zizzo) 6 Mark Ka Shots 8 17 sy 3 vs. F 7, 2011 a LA - G 1, 62', Michael Shots 7 11 sy 2 vs. S 7, 2011 a LA - Ke 10 90' 90' 90' 90' 90'	ro Toledo Saves 3 8 ortland Ti t JELD-W onagbe) 20 8' didecik • A Saves 3 1 C Dallas t The Hoi onzalez (L agee (Bec antos, Loo) Kennedy Saves 2 1	• Attender Fouls 18 simbers 3 EN Field 6', Perlaz Attendant Fouls 10 14 1 me Depo Jnassiste kham) 8 d) 9' • Attend 15 19	a (Chara, Coe: 18,627 Offsides a (Chara, Coe: 18,627 Offsides t Center d) 32', Juni 1' annce: 21,54 Offsides	OO Corners 4 2 cooper) 33', Corners 4 5 nho (Berhalter, Corners 1 3
AA - In A Gala A	Shots 17 14 Sy 0 at P. (2011 a - LA - N. (2011 a - LA - N. (2011 a - LA - N. (2011 a - LA - Shots 8 17 Sy 3 vs. F (2011 a - LA - Shots 8 17 Sy 3 vs. F (2011 a - LA - G (2011 a - LA - Ke) 90' ie Andrew 4 Andrew 4	ro Toledo Saves 3 8 ortland Tit JELD-W on long Saves 3 1 CC Dallas t The Hoi onzalez (t agee (Becantos, Loy Kennedy Saves 2 1 fan Jose E and The He leane (Becantos	• Attender Fouls 19 8 19 8 10 10 10 11 11 11 11 11 11 11 11 11 11	a (Chara, Coe: 18,627 Offsides a (Chara, Coe: 18,627 Offsides 0 3 t Center d) 32', Juni 1' annce: 21,54 Offsides 2 3	OO Corners 4 2 cooper) 33', Corners 4 5 nho (Berhalter, Corners 1 3
AA – A Gala A Ga	sy 0 at Pi, 2011 a LA – Ki, 2011 a LA – Gi, 2011 a LA – Gi, 2011 a LA – Gi, 2011 a LA – Ki, 20	ortland Tit JELD-Work Saves 3 3 1 1 1 1 1 1 1 1 1 1 1 1 1 1 1 1 1	• Attender Fouls 19 8 imbers 3 EN Field 5', Perlaz Attendam Fouls 10 14 1 me Depo Juassiste kham) 8' • Attender Fouls 15 19 Earthqual on Depokam) 2 Attendam Fouls	a (Chara, Coe: 18,627 Offsides 4 5 a (Chara, Coe: 18,627 Offsides 0 3 t Center d) 32', Juni 1' anne: 21,54 Offsides 2 3 kes 0 ot Center 1', Magee (I	OCORNERS 4 2 Corners 4 5 nho (Berhalter, 16 Corners 1 3 Franklin, Corners
AA A Gala	shots 17 14 sy 0 at P. 6, 2011 a - LA - N. habala (1 (Zizzo) 6 Mark Ka Shots 8 17 sy 3 vs. F 5, 2011 a - LA - G 6, 2011 a - LA - G 7 11 sy 2 vs. Shots 7 11 sy 2 vs. Si 0, 2015 - LA - Ke 10 10 10 10 10 10 10 1	ro Toledo Saves 3 8 ortland Ti t JELD-W one Nagbe) 20 8' dollecik • A Saves 3 1 CC Dallas t The Holo onzalez (t antos, Loy Kennedy Saves 2 1 an Jose E ant The He cane (Bec Chapin • Saves 0	• Attender Fouls 19 8 Simbers 3 EN Field 5', Perlaz Attendant Fouls 10 14 1 me Depo Juassiste kham) 8 d) 9' • Attender Fouls 15 19 Carthqual pome Depkham) 2' Attendar Fouls 16	a (Chara, Coe: 18,627 Offsides 4 5 a (Chara, Coe: 18,627 Offsides 0 3 t Center d) 32', Juni 1' Offsides 2 3 ket 0 ot Center 1', Magee (I	OO Corners 4 2 Corners 4 5 Inho (Berhalter, 10 Corners 1 3 Franklin, Corners 5
AA – A Gala A Ga	sy 0 at Pi, 2011 a LA – Ki, 2011 a LA – Gi, 2011 a LA – Gi, 2011 a LA – Gi, 2011 a LA – Ki, 20	ortland Tit JELD-Work Saves 3 3 1 1 1 1 1 1 1 1 1 1 1 1 1 1 1 1 1	• Attender Fouls 19 8 imbers 3 EN Field 5', Perlaz Attendam Fouls 10 14 1 me Depo Juassiste kham) 8' • Attender Fouls 15 19 Earthqual on Depokam) 2 Attendam Fouls	a (Chara, Coe: 18,627 Offsides 4 5 a (Chara, Coe: 18,627 Offsides 0 3 t Center d) 32', Juni 1' anne: 21,54 Offsides 2 3 kes 0 ot Center 1', Magee (I	OCORNERS 4 2 Corners 4 5 nho (Berhalter, 16 Corners 1 3 Franklin, Corners

LA Gale													
	axv 2 at S	Sporting I	Kansas C	ity 2									
Septem	LA Galaxy 2 at Sporting Kansas City 2 September 5, 2011 at LIVESTRONG Sporting Park Scoring – LA – Franklin (Gonzalez) 25', Franklin (Beckham)												
Scoring	- LA - F	ranklin (C	Sonzalez) 25', Frankl	in (Beckham)								
74'													
KC – Cesar (Unassisted) 72', Bravo (Penalty Kick) 92+ Referee: Ricardo Salazar • Attendance: 20,512													
Referee: Ricardo Salazar • Attendance: 20,512													
Shots Saves Fouls Offsides Corners LA 9 1 13 2 3													
LA 9 1 13 2 3 KC 12 1 11 3 5													
KC 12 1 11 3 5													
LACI		C.1	Deside (^									
LA Gal	axy I vs.	Colorado	Kapids	D C									
Septem	Der 9, 20	li at in	Evanklin	Pepor Cente	₽Γ '								
COL	September 9, 2011 at The Home Depot Center Scoring – LA – Donovan (Franklin, Barrett) 36' COL – None												
		tott • Att	endance	. 20 068									
Referee: Kevin Stott • Attendance: 20,068 Shots Saves Fouls Offsides Corners													
COL	6	8	8	8	2								
LA	16	2	8	3	7								
LA Gal	axy 3 vs.	Vancouve	r Whited	aps FC 0	ter Keane (Jordan)								
Septem	ber 17, 2	011 at T	he Home	Depot Cen	ter								
Scoring	- LA - 1	∧agee (Ke	eane, Be	ckham) 40',	Keane (Jordan)								
64', Mc	igee (Jor	dan, Beck	ham) 75	•									
VAN -	None												
Keteree	: Michae	Kennedy	• Atten	dance: 22,9									
VAN	Shots 14	Saves	Fouls 15	Offsides 3	Corners								
LA	11	4	11	2	7								
LA		7		_	<i>'</i>								
LA Gala	avv 1 at (Columbus	Crow 0										
Sentem	her 24 2	011 at C	rew Stad	ium									
Scoring	_ I A _ F	Barrett (U	nassistar	1) 03+									
CLB - 1	None	dirett (O	1143313166	., , , ,									
		etrescu •	Attenda	nce: 21,203									
	Shots	Saves			Corners								
LA	17	4	12	2	3								
CLB	14	4	18	4	5								
LA Gal	axy 2 vs.	Real Salt	Lake 1										
Octobe	r Í, 2011	at The H	lome De	pot Center									
Octobe Scoring	r Í, 2011 - LA - E	at The F Barrett (Be	lome De eckham)	pot Center 59', Own G	oal (Borchers)								
72'				pot Center 59', Own G	oal (Borchers)								
RSL – E	spindola	(Morales	45′		oal (Borchers)								
RSL – E	spindola : Kevin S	(Morales tott • Att) 45' endance	: 27,000									
RSL – E Referee	spindola : Kevin S Shots	(Morales tott • Att Sav es	45' endance Fouls	: 27,000 Offsides	oal (Borchers)								
RSL – E Referee	spindola : Kevin S Shots 9	(Morales tott • Att Saves 4) 45' endance Fouls 24	: 27,000 Offsides 4	Corners 3								
RSL – E Referee	spindola : Kevin S Shots	(Morales tott • Att Sav es	45' endance Fouls	: 27,000 Offsides									
RSL – E Referee	spindola : Kevin S Shots 9 12	(Morales tott • Att Saves 4 3	endance Fouls 24 16	: 27,000 Offsides 4 2	Corners 3								
RSL – E Referee RSL LA	spindola : Kevin S Shots 9 12	(Morales tott • Att Saves 4 3) 45' endance Fouls 24 16 Red Bul	: 27,000 Offsides 4 2	Corners 3								
RSL – E Referee RSL LA	spindola : Kevin S Shots 9 12	(Morales tott • Att Saves 4 3) 45' endance Fouls 24 16 Red Bul	: 27,000 Offsides 4 2	Corners 3								
RSL – E Referee RSL LA LA Gale Octobe Scoring	spindola :: Kevin S Shots 9 12 axy 0 at 1 r 4, 2011 – LA – N	(Morales tott • Att Saves 4 3 New York at Red B	9 45' endance Fouls 24 16 Red Bul	: 27,000 Offsides 4 2	Corners 3 2								
RSL – E Referee RSL LA LA Gale Octobe Scoring	spindola :: Kevin S Shots 9 12 axy 0 at 1 r 4, 2011 – LA – N	(Morales tott • Att Saves 4 3 New York at Red B	9 45' endance Fouls 24 16 Red Bul	: 27,000 Offsides 4 2 Is 2 enry (Marque: 25,186	Corners 3 2								
RSL – E Referee RSL LA LA Gale Octobe Scoring	spindola :: Kevin S Shots 9 12 axy 0 at 1 r 4, 2011 - LA - Nodgers (Use Jair Ma	(Morales tott • Att Saves 4 3 New York at Red B	y 45' endance Fouls 24 16 Red Bul Sull Arend	: 27,000 Offsides 4 2 Is 2 enry (Marque: 25,186	Corners 3 2								
RSL – E Referee RSL LA LA Gale Octobe Scoring	spindola :: Kevin S Shots 9 12 axy 0 at 1 r 4, 2011 – LA – N	(Morales tott • Att Saves 4 3 New York at Red B Jone Jnassisted rrufo • A	9 45' endance Fouls 24 16 Red Bul	: 27,000 Offsides 4 2	Corners 3 2								
RSL – E Referee RSL LA LA Gald Octobe Scoring NY – Referee	spindola Exercises Shots Shots Shots Shots Shots Shots Shots Shots Shots	(Morales tott • Att Saves 4 3 New York at Red B Jone Jonassisted rrufo • A Saves	y 45' endance Fouls 24 16 Red Bull Bull Arend 1) 31', Hettendance Fouls	: 27,000 Offsides 4 2 Is 2 a enry (Marque: 25,186 Offsides	Corners 3 2 ez) 60'								
RSL – E Referee RSL LA LA Gall Octobe Scoring NY – R Referee LA NY	spindola :: Kevin S Shots 9 12 axy 0 at 1 - LA - Nodgers (U:: Jair Ma Shots 12 15	(Morales tott • Att Saves 4 3	y 45' endance Fouls 24 16 Red Bul iull Arend I) 31', Hottendance Fouls 4	: 27,000 Offsides 4 2 Is 2 a enry (Marque: 25,186 Offsides 2 8	Corners 3 2 ez) 60' Corners 8 9								
RSL – E Referee RSL LA LA Gall Octobe Scoring NY – R Referee LA NY	spindola :: Kevin S Shots 9 12 axy 0 at 1 - LA - Nodgers (U:: Jair Ma Shots 12 15	(Morales tott • Att Saves 4 3	y 45' endance Fouls 24 16 Red Bul iull Arend I) 31', Hottendance Fouls 4	: 27,000 Offsides 4 2 Is 2 a enry (Marque: 25,186 Offsides 2 8	Corners 3 2 ez) 60' Corners 8 9								
RSL – E Referee RSL LA LA Gall Octobe Scoring NY – R Referee LA NY	spindola :: Kevin S Shots 9 12 axy 0 at 1 - LA - N occupance (U :: Jair Ma Shots 12 15 axy 1 vs. r 16, 201	(Morales tott • Att Saves 4 3 New York at Red B Jone Jnassisted rrufo • A Saves 4 3 Chivas U: 1 at The	y 45' endance Fouls 24 16 Red Bul sull Areno 1) 31', Hettendance Fouls 4 12 SA 0 Home D	: 27,000 Offsides 4 2 Is 2 enry (Marque: 25,186 Offsides 2 8 epot Center	Corners 3 2 ez) 60' Corners 8 9								
RSL – E Referee RSL LA LA Gale Octobe Scoring NY – R Referee LA NY LA Gale Octobe Scoring	spindola :: Kevin S Shots 9 12 axy 0 at l r 4, 2011 - LA - N odgers (U.:: Jair Ma Shots 12 15 axy 1 vs. r 16, 2011 - LA - E	(Morales tott • Att Saves 4 3	y 45' endance Fouls 24 16 Red Bul sull Areno 1) 31', Hettendance Fouls 4 12 SA 0 Home D	: 27,000 Offsides 4 2 Is 2 enry (Marque: 25,186 Offsides 2 8 epot Center	Corners 3 2 ez) 60' Corners 8 9								
RSL – E Referee RSL LA Octobe Scoring NY – R Referee LA NY LA Gall Octobe Scoring CHV –	spindola :: Kevin S Shots 9 12 axy 0 at 1 - LA - N odgers (U: : Jair Ma Shots 12 15 axy 1 vs. r 16, 201	(Morales tott • Att Saves 4 3 3 New York at Red B lone Inassisted Trufo • A Saves 4 3 Chivas Ut 1 at The Garrett (Ca	y 45' endance Fouls 24 16 Red Bul aull Arend 1) 31', Hittendance Fouls 4 12 SA 0 Home D ristman)	: 27,000 Offsides 4 2 Is 2 a enry (Marque: 25,186 Offsides 2 8 epot Center 53'	Corners 3 2 ez) 60' Corners 8 9								
RSL – E Referee RSL LA Octobe Scoring NY – R Referee LA NY LA Gall Octobe Scoring CHV –	spindola : Kevin S Shots 9 12 axy 0 at l r 4, 2011 - LA - I bodgers (U.: Jair Ma Shots 12 15 axy 1 vs. r 16, 201 - LA - E None : Jair Ma	(Morales tott • Att Saves 4 3 3 New York at Red B lone Jonassister Fruifo • A Saves 4 3 Chivas Ut 1 at The Barrett (Corrufo • A	endance Fouls 24 16 Red Bul dull Arend 1) 31', Hettendanc Fouls 4 12 SA 0 Home D istman)	: 27,000 Offsides 4 2 Is 2 enry (Marque: 25,186 Offsides 2 8 epot Center 53' e: 27,000	Corners 3 2 ez) 60' Corners 8 9								
RSL – E Referee RSL LA UCtobe Scoring NY – R Referee LA NY LA Gall Octobe Scoring CHV – Referee	spindola :: Kevin S Shots 9 12	(Morales tott • Att Saves 4 3 3 New York at Red B Rone Inassisted Trufo • A Saves 4 3 Chivas U.1 at The Barrett (Crrufo • A Saves	9 45' endance Fouls 24 16 Red Bul iull Areno 1) 31', Hottendance Fouls 4 12 SA 0 Home D istman)	: 27,000 Offsides 4 2 Is 2 a a enry (Marque: 25,186 Offsides 2 8 epot Center 53' Offsides 0 Offsides	Corners 3 2 ez) 60' Corners 8 9								
RSL – E Referee RSL LA LA Gall Octobe Scoring NY – R Referee LA NY LA Gall Octobe Scoring CHV – Referee CHV	spindola : Kevin S Shots 9 12	(Morales tott • Att Saves 4 3	y 45' endance Fouls 24 16 Red Bul itull Areno 1) 31', Hittendance Fouls 4 12 SA 0 Home D ristman) ttendance Fouls 11	e: 27,000 Offsides 4 2 Is 2 enry (Marque 25,186 Offsides 2 8 epot Center 53' e: 27,000 Offsides 3	Corners 3 2 ez) 60' Corners 9								
RSL – E Referee RSL LA UCtobe Scoring NY – R Referee LA NY LA Gall Octobe Scoring CHV – Referee	spindola :: Kevin S Shots 9 12	(Morales tott • Att Saves 4 3 3 New York at Red B Rone Inassisted Trufo • A Saves 4 3 Chivas U.1 at The Barrett (Crrufo • A Saves	9 45' endance Fouls 24 16 Red Bul iull Areno 1) 31', Hottendance Fouls 4 12 SA 0 Home D istman)	: 27,000 Offsides 4 2 Is 2 a a enry (Marque: 25,186 Offsides 2 8 epot Center 53' Offsides 0 Offsides	Corners 3 2 ez) 60' Corners 8 9								
RSL – E Referee RSL LA LA Gall Octobe Scoring NY – R Referee LA NY LA Gall Octobe Scoring CHV – Referee CHV LA	espindola Exercises Shots 9 12 axy 0 at 1 - LA - Nodgers (U.: Jair Ma Shots 12 15 axy 1 vs. r 16, 2011 - LA - E None E Jair Ma Shots 12 15 9	(Morales tott • Att Saves 4 3	y 45' endance Fouls 24 16 Red Bul sull Areno 31', Hottendance Fouls 4 12 SA 0 Home D ristman) ttendance Fouls 11 7	e: 27,000 Offsides 4 2 Is 2 enry (Marque: 25,186 Offsides 2 8 epot Center 53' e: 27,000 Offsides 3 4	Corners 3 2 ez) 60' Corners 9								
RSL – E Referee RSL LA LA Galo Octobe Scoring NY – R Referee LA NY LA Galo Octobe Scoring CHV – Referee CHV LA	espindola :: Kevin S Shots 9 12 axy 0 at 1 - LA - h odgers (U.: Jair Ma Shots 12 15 r 16, 2011 - LA - E None :: Jair Ma Shots 15 9	(Morales tott • Att Saves 4 3 New York at Red B Jone Jnassistectrufo • A Saves 4 3 Chivas U.1 at The Barrett (Crrufo • A Saves 1 4 Houston House total	y 45' endance Fouls 24 16 Red Bul iull Areno 1) 31', Hettendance Fouls 4 12 SA 0 Home D ristman) ttendance Fouls 11 7	: 27,000 Offsides 4 2 Is 2 enry (Marque: 25,186 Offsides 2 8 epot Center 53' e: 27,000 Offsides 3 4	Corners 3 2 ez) 60' Corners 9								
RSL – E Referee RSL LA Gall Octobe Scoring NY – R Referee LA NY LA Gall Octobe Scoring CHV – Referee CHV LA LA Gall Octobe	spindola :: Kevin S Shots Shots 9 12 axy 0 at 1 - LA - N odgers (U : Jair Ma Shots 12 15 axy 1 vs. r 16, 201 - LA - E None : Jair Ma Shots 15 9 r 23, 201	(Morales tott • Att Saves 4 3 New York at Red Blone Inassisted Trufo • A Saves 4 3 Chivas Ut 1 at The Barrett (Crrufo • A Saves 1 4 4 Houston I 1 at Robb	y 45' endance Fouls 24 16 Red Bul iull Areno 1) 31', Hottendanc Fouls 4 12 SA 0 Home D istman) ttendanc Fouls 11 7 Dynamo ertson St	: 27,000 Offsides 4 2 Is 2 :enry (Marque: 25,186 Offsides 2 8 epot Center 53' Offsides 3 4 3 adium	Corners 3 2 ez) 60' Corners 9 Corners 9								
RSL – E Referee RSL LA Gall Octobe Scoring NY – R Referee LA NY LA Gall Octobe Scoring CHV – Referee CHV LA LA Gall Octobe	spindola :: Kevin S Shots Shots 9 12 axy 0 at 1 - LA - N odgers (U : Jair Ma Shots 12 15 axy 1 vs. r 16, 201 - LA - E None : Jair Ma Shots 15 9 r 23, 201	(Morales tott • Att Saves 4 3 New York at Red Blone Inassisted Trufo • A Saves 4 3 Chivas Ut 1 at The Barrett (Crrufo • A Saves 1 4 4 Houston I 1 at Robb	y 45' endance Fouls 24 16 Red Bul iull Areno 1) 31', Hottendanc Fouls 4 12 SA 0 Home D istman) ttendanc Fouls 11 7 Dynamo ertson St	: 27,000 Offsides 4 2 Is 2 :enry (Marque: 25,186 Offsides 2 8 epot Center 53' Offsides 3 4 3 adium	Corners 3 2 ez) 60' Corners 9 Corners 9								
RSL – E Referee RSL LA LA Gall Octobe Scoring NY – R Referee LA NY LA Gall Octobe Scoring CHV – Referee CHV LA LA Gall Octobe Scoring	spindola :: Kevin S Shots 9 12 axy 0 at 1 r 4, 2011 - LA - h hodgers (L: Jair Ma Shots 12 15 r 16, 201 - LA - E None 15 g axy 1 vs. r 16, 201 - LA - E None 15 g axy 1 at 1 r 23, 201 - LA - h Moffat (Moffat (LA - LA - h Moffat (LA - LA - h Moffat (LA - h Moffat	(Morales tott • Att Saves 4 3 New York at Red Bone Unassisted Frufo • A Saves 4 3 Chivas U.1 at The Barrett (Crrufo • A Saves 1 4 Houston I 1 at Robokas Bean (EU Unassisted Una	y 45' endance Fouls 24 16 Red Bul iull Areno 1) 31', Hottendanc Fouls 4 12 SA 0 Home D istman) ttendanc Fouls 11 7 Dynamo ertson St	: 27,000 Offsides 4 2 Is 2 :enry (Marque: 25,186 Offsides 2 8 epot Center 53' Offsides 3 4 3 adium	Corners 3 2 ez) 60' Corners 9								
RSL – E Referee RSL LA Gall Octobe Scoring NY – R Referee LA NY LA Gall Octobe Scoring CHV – Referee CHV LA LA Gall Octobe Scoring CHV – Referee CHV LA Cotobe Scoring CHV – COTO	spindola :: Kevin S Shots 9 12 axy 0 at r 4, 2011 - LA - N odgers (L: : Jair Ma Shots 12 15 axy 1 vs. r 16, 201 - LA - E None :: Jair Ma Shots 15 9 axy 1 at r 23, 201 - LA - M Moffat (I Dowis) 74	(Morales tott • Att Saves 4 3 New York at Red B done Inassisted Trufo • A Saves 3 Chivas U: 1 at The Barrett (Crufo • A Saves 1 4 4 Houston I 1 at Robota CBean (E Unassisted Unassisted Unassisted Y	y 45' endance Fouls 24 16 Red Bul sull Areno 1) 31', Hittendanc Fouls 4 12 SA 0 Home D ristman) ttendanc Fouls 11 7 Dynamo ertson St Barrett, S d) 27', B	e: 27,000 Offsides 4 2 Is 2 enry (Marque: 25,186 Offsides 2 8 epot Center 3 4 3 adium tephens) 88 oswell (Una	Corners 3 2 ez) 60' Corners 8 9 Corners 9 4 ssisted) 48',								
RSL – E Referee RSL LA Gall Octobe Scoring NY – R Referee LA NY LA Gall Octobe Scoring CHV – Referee CHV LA LA Gall Octobe Scoring CHV – Referee CHV LA Cotobe Scoring CHV – COTO	spindola :: Kevin S Shots 9 12 axy 0 at r 4, 2011 - LA - N odgers (L: : Jair Ma Shots 12 15 axy 1 vs. r 16, 201 - LA - E None :: Jair Ma Shots 15 9 axy 1 at r 23, 201 - LA - M Moffat (I Dowis) 74	(Morales tott • Att Saves 4 3 New York at Red B done Inassisted Trufo • A Saves 3 Chivas U: 1 at The Barrett (Crufo • A Saves 1 4 4 Houston I 1 at Robota CBean (E Unassisted Unassisted Unassisted Y	y 45' endance Fouls 24 16 Red Bul sull Areno Hittendanc Fouls 4 12 SA 0 Home D ristman) tttendanc Fouls 11 7 Oynamo ertson St Garrett, S d) 27', B	: 27,000 Offsides 4 2 Is 2 :enry (Marque: 25,186 Offsides 2 8 epot Center 53' Offsides 3 4 3 adium	Corners 3 2 ez) 60' Corners 8 9 Corners 9 4 ssisted) 48',								
RSL – E Referee RSL LA Cotobe Scoring NY – R Referee LA Octobe Scoring CHV – R Referee CHV LA LA Gall Octobe Scoring HOU – C Costly (Referee	Espindola :: Kevin S Shots 9 12 axy 0 at 1 - LA - B bodgers (L :: Jair Ma Shots 12 15 axy 1 vs 16, 201 - LA - E None :: Jair Ma Shots 15 9 axy 1 at 1 - 2, A - B Moffat (I Davis) 72 :: Jorge 6 :: Jorge 7 :: Jorge 7 :	(Morales tott • Att Saves 4 3 New York at Red Bone Inassisted Trufo • A Saves 4 3 Chivas U 1 at The larrett (Crurufo • A Saves 1 4 Houston I 1 at Rob (Bean (E) Unassisted Tonzalez • Saves 2	y 45' endance Fouls 24 16 Red Bul ull Arene 1) 31', Hettendance Fouls 4 12 SA 0 Home Dristman) ttendance Fouls 11 7 Dynamo ertson St 3d) 27', B	e: 27,000 Offsides 4 2 Is 2 Is 2 Empty (Marque: 25,186 Offsides 2 8 Epot Center 53' 6 Coffsides 3 4 3 addium tephens) 88 Soswell (Una ance: 30,01: Offsides 4	Corners 3 2 ez) 60' Corners 9 Corners 9 4 ssisted) 48',								
RSL – E Referee RSL LA LA Galo Octobe Scoring NY – R Referee LA NY LA Galo Octobe Scoring CHV – Referee CHV LA LA Galo Octobe Scoring HOU – Costly (Referee	espindola :: Kevin S Shots 9 12 axy 0 at 1 - LA - h bodgers (L: Jair Ma Shots 12 15 axy 1 vs. r 16, 201 - LA - E None :: Jair Ma Shots 15 9 axy 1 at 1 r 23, 201 - LA - h Moffat (L) Davis) 74: Jorge G Shots Shots Shots	(Morales tott • Att Saves 4 3	y 45' endance Fouls 24 16 Red Bul sull Areno Hittendanc Fouls 4 12 SA 0 Home D ristman) tttendanc Fouls 11 7 Oynamo ertson St Garrett, S d) 27', B	e: 27,000 Offsides 4 2 Is 2 enry (Marque: 25,186 Offsides 2 8 epot Center 53' e: 27,000 Offsides 3 4 3 adium tephens) 88 oswell (Una	Corners 3 2 ez) 60' Corners 8 9 Corners 9 4 ssisted) 48',								







East Division	GP	W	L	т	PTS	GF	GA	+/-
Columbus Crew	10	9	1	0	27	29	10	+19
D.C. United	10	5	1	4	19	21	14	+7
New England Revolution	10	4	5	1	13	14	22	-8
Toronto FC	9	2	5	2	8	15	15	0
New York Red Bulls	9	2	5	2	8	10	20	-10
Philadelphia Union	10	2	7	1	7	9	17	-8
Central/Mountain Division	GP	W	L	т	PTS	GF	GA	+/-
Chicago Fire	10	7	2	1	22	19	10	+9
Houston Dynamo	10	6	4	0	18	- 11	- 11	0
FC Dallas	10	6	4	0	18	18	21	-3
Sporting Kansas City	10	3	5	2	11	11	14	-3
Colorado Rapids	10	4	5	1	13	14	9	+5
Real Salt Lake	10	2	8	0	6	4	12	-8
West Division	GP	W	L.	т	PTS	GF	GA	+/-
Seattle Sounders FC	10	8	- 1	- 1	25	21	11	+10
Portland Timbers	10	6	2	2	20	24	16	+8
Chivas USA	10	3	3	4	13	18	21	-3
San Jose Earthquakes	9	3	5	- 1	10	- 11	12	-1
Vancouver Whitecaps FC	10	2	6	2	8	10	15	-5
LA Galaxy	9	1	6	2	5	11	20	-9

2011 LA GALAXY RESERVE LEAGUE RESULTS

DAY	DATE	OPPONENT	RESULT	GOALSCORERS
Sunday	April 24	vs. Portland Timbers	1-3 L	Jordan
Tuesday	May 3	at Chivas USA	1-3 L	Jimenez
Monday	June 6	at San Jose Earthquakes	0-3 L	
Monday	June 13	at Seattle Sounders FC	0-1 L	
Monday	June 20	vs. Vancouver Whitecaps FC	2-1 W	Berhalter, Cristman
Tuesday	July 5	vs. Seattle Sounders FC	1-2 L	Cristman
Sunday	July 31	at Vancouver Whitecaps FC	2-2 T	Le Petit, Jimenez
Saturday	September 3	at Portland Timbers	3-3 T	Lopez. Thomas, Cardozo
Monday	October 10	vs. Chivas USA	1-2 L	Jimenez
Tuesday	October 25	vs. San Jose Earthquakes	*** Game C	ancelled ***

POS	PLAYER	GP	GS	MIN	G	A	С	E
М	Hector Jimenez	9	9	786	3	0	1	0
F	Adam Cristman	7	6	495	2	- 1	0	0
М	Paolo Cardozo	9	8	718	- 1	2	0	0
D	Ryan Thomas	8	8	720	1	1	0	0
D	Gregg Berhalter	4	3	301	- 1	0	0	0
М	Bryan Jordan	8	8	679	1	0	0	0
М	Paulinho Le Petit (T)	1	- 1	90	1	0	0	0
М	Miguel Lopez	4	3	223	- 1	0	0	0
F	Jack McBean	5	4	317	0	4	0	0
М	Jovan Kirovski	8	8	720	0	- 1	0	0
D	Sean Alvarado	2	2	110	0	0	0	0
F	Juan Pablo Angel	1	- 1	45	0	0	0	0
F	Chad Barrett	2	0	78	0	0	0	0
М	Chris Birchall	4	4	313	0	0	0	0
D	Kyle Davies	5	4	240	0	0	0	0
F	Justin Dhillon (A)	3	0	48	0	0	0	0
D	Frankie Hejduk	5	5	426	0	0	0	0
М	Grady Howe (A)	1	0	12	0	0	0	0
М	Dan Keat	8	6	622	0	0	2	0
F	Mike Magee	2	2	109	0	0	0	0
М	Dustin McCarty	8	5	490	0	0	0	0
М	Drew Murphy (A)	1	0	5	0	0	0	0
М	Jeff Payeras (A)	1	0	45	0	0	0	0
GK	Brian Perk	5	5	450	0	0	0	0
GK	Donovan Ricketts	1	1	90	0	0	0	0
D	Dasan Robinson	1	1	90	0	0	0	0
F	Mario Rodriguez (A)	1	0	1	0	0	0	0
GK	Josh Saunders	3	3	270	0	0	0	0
М	Michael Stephens	5	4	248	0	0	2	- 1
D	Matt Tilley (A)	2	0	76	0	0	0	0
D	Javan Toure (A)	2	0	31	0	0	0	0
F	Jose Villarreal (A)	1	0	2	0	0	0	0
М	Riley Wolfe (A)	1	0	1	0	0	0	0
	Team Totals	9	9	810	- 11	9	5	1

GAME-WINNING GOALS: Adam Cristman (1) GAME-WINNING ASSISTS: Paolo Cardozo (1) PENALTY KICK GOALS/ATTEMPTS: Bryan Jordan 1-1

INDIVIDUAL GOALKEEPING

POS	GOALKEEPER	GP	GS	MIN	GA	GAA	PG	PA	W	L	Т	SO
GK	Brian Perk	5	5	450	10	2.00	0	0	-1	2	2	0
GK	Donovan Ricketts	1	1	90	2	2.00	0	0	0	-1	0	0
GK	Josh Saunders	3	3	270	8	2.66	1	- 1	0	3	0	0
	Team totals	9	9	810	20	2.22	1	1	1	6	2	0
(A) = A	adamy Player											

(A) – Acader (T) – Trialist



92





Front Row L-R:

Dema Kovalenko, Jovan Kirovski, Chris Klein, David Beckham, Gregg Berhalter, Landon Donovan, Eddie Lewis, Todd Dunivant, Sean Franklin, Chris Birchall, Juninho.

Second Row L-R:

Strength and Conditioning Coach Ben Yauss, Assistant Coach Cobi Jones, President of Business Operations Tom Payne, Edson Buddle, Omar Gonzalez, Josh Saunders, Donovan Ricketts, Brian Perk, Leonardo, Yohance Marshall, General Manager and Head Coach Bruce Arena, Associate Head Coach Dave Sarachan, Assistant Coach/Director of Player Development Trevor James.

Third Row L-R:

Goalkeeper Coach Ian Feuer, Assistant Athletic Trainer Cecelia Gutierrez, Chiropractor/Active Release Specialist Shunta Shimizu, Head Athletic Trainer Armando Rivas, Bryan Jordan, Mike Magee, Tristan Bowen, Alex Cazumba, Michael Stephens, A.J. DeLaGarza, Team Administrator Shant Kasparian, Equipment Manager Raul Vargas, Equipment Assistant Igor Pierra, Equipment Coordinator Rafael Verdin.

2010 SEASON

Final Record: 18-7-5, 59 pts. (First, Western Conference)

The LA Galaxy won their first Supporters' Shield since the 2002 season after finishing with a league-best 18-7-5 regular season record for 59 points. However, after dispatching the Seattle Sounders FC in their Western Conference Senifinal Series, LA was upset by FC Dallas in the Western Conference Championship at The Home Depot Center.

The Galaxy were undoubtedly the best team in MLS over the first half of the season, opening the year with an 11-game unbeaten run that saw them take 29 of a possible 33 points and outscore their opponents 20-3. Edson Buddle was the catalyst of that run, scoring nine of the club's first 10 goals en route to a career-high 17. His early season form caught the eye of U.S. National Team head coach Bob Bradley, who named Buddle in his squad for the summer? FIFA World Cup in South Africa, along with Galaxy captain Landon Donovan, who had a goal and nine assists, compared to Buddle's nine goals and two assists, in nine games before heading to South Africa.

With Buddle and Donovan away, Tristan Bowen and Jovan Kirovski stepped forward to lead the LA attack while the defense continued their astonishing improvement that began a year earlier. Eventual MLS Goalkeeper of the Year Donovan Ricketts kept seven clean sheets in the club's first 10 games, while Josh Saunders kept an eighth as the Galaxy threatened to shotter the MLS record for fewery goals allowed in league history. Playing in front of them, Omar Gorzalez continued to blossom into no ef the top young defenders in MLS, earning a spot on the league's Best XI and being named the Galaxy's Defender of the Year, as well as a finalist for the MLS Defender of the Year award.

A 1-0 loss to Real Salt Lake in their final game before June's two-week World Cup break snapped the club's record start to the season but could not dampen the excitement that the Galaxy's stunning first half of the season had generated.

Early July saw the Galaxy welcome Buddle and Donovan, with the pair combining for the club's first goal just 19 minutes into a comprehensive 3-1 win over Seattle in front of a capacity crowd in Carson. However, the club struggled over the next two months, winning just two of their eight league matches while being eliminated from the U.S. Open Cup and CONCACAF Champions League.

With Real Salt Lake closing in an LA's position at the top of the Western Conference, the Galaxy received a welcome boost in mid-September with the return of David Beckham, who had been out since March with an Achilles injury. His return, combined with more timely goal scoring from Buddle and Donovan helped the Galaxy win five of their final seven regular season games and claim their first Supporters' Shield in eight years with a 2-1 win over FC Dallas on the final day of the season.

Despite taking the Supporters' Shield, the Galaxy were projected by many as underdags in their Western Conference Semifinal Series against Seattle, who had been the best team in MLS over the second half of the year. However, an Edson Buddle wonder goal grove LA a 1-0 road win in the first leg at Qwest Field, while David Beckham set up a pair of goals a week later at The Home Depot Center as the Galaxy won 2-1 to take the series 3-1 on aggregate and set up a date with FC Dallas in the Western Conference Championship.

However, LA's amazing run would end there as Bruce Areno's side could not find a way past Kevin Hartman in the Dallas goal while David Ferreira, George John and Marvin Chavez each scored to give the visitors a 3-0 win and end the Galaxy's season one step shy of a return to MLS Cup.

DATE	OPPONENT	RESULT	ATT.	W-L-T	POS.	PTS	Galaxy Goals
03/27	New England	W 1-0	21,376	1-0-0	TI	3	Buddle 6'
04/01	Chivas USA	W 2-0	19,805	2-0-0	1	6	Buddle 7', Buddle 87'
04/10	at Houston	W 2-0	16,459	3-0-0	1	9	Buddle 27', Buddle 45'
04/17	Real Salt Lake	W 2-1	20,344	4-0-0	1	12	Buddle 12', Buddle 76'
04/24	at Kansas City	T 0-0	10,045	4-0-1	1	13	None
05/01	Philadelphia	W 3-1	15,453	5-0-1	1	16	DeLaGarza 1', Buddle 27', Buddle 45'
05/05	at Colorado	W 1-0	9,882	6-0-1	1	19	Gordon 21'
05/08	at Seattle	W 4-0	36,273	7-0-1	1	22	Kirovski 22', Gonzalez 52', Dunivant 57', Donovan 67'
05/15	Toronto FC	T 0-0	20,007	7-0-2	1	23	None
05/20	at FC Dallas	W 1-0	10,947	8-0-2	1	26	Magee 17'
05/29	at Columbus	W 2-0	18,139	9-0-2	1	29	Stephens 10', Bowen 87
06/05	Houston	W 4-1	20,826	10-0-2	1	32	Kirovski 1', Kirovski 21', Bowen 48', Cazumba 56'
06/09	at Real Salt Lake	L 0-1	19,513	10-1-2	1	32	None
06/26	at Toronto FC	T 0-0	18,809	10-1-3	1	33	None
07/04	Seattle	W 3-1	27,000	11-1-3	1	36	Buddle 19', Juninho 48', Own Goal 77'
07/10	at New England	L 0-2	20,155	11-2-3	1	36	None
07/18	at D.C. United	W 2-1	17,688	12-2-3	1	39	Buddle 38', Donovan 58'
07/22	San Jose	T 2-2	17,712	12-2-4	1	40	Buddle 59', Donovan 90'
08/01	Chicago	L 2-3	20,348	12-3-4	1	40	Donovan 37', Donovan 81'
08/14	at New York	W 1-0	25,000	13-3-4	1	43	Buddle 10'
08/21	at San Jose	L 0-1	10,799	13-4-4	1	43	None
08/28	Kansas City	L 0-2	20,112	13-5-4	1	43	None
09/04	at Chicago	T 1-1	21,068	13-5-5	1	44	Gonzalez 91+
09/11	Columbus	W 3-1	19,482	14-5-5	1	47	Buddle 13', Kovalenko 35', Kirovski 55'
09/18	D.C. United	W 2-1	20,094	15-5-5	1	50	Donovan 81', Donovan 86'
09/24	New York	L 0-2	27,000	15-6-5	1	50	None
10/03	at Chivas USA	W 2-1	24,283	16-6-5	1	53	Buddle 24', Beckham 39'
10/07	at Philadelphia	W 1-0	18,779	17-6-5	1	56	Buddle 27'
10/16	Colorado	L 1-3	27,000	17-7-5	1	56	Buddle 9'
10/24	FC Dallas	W 2-1	24,993	18-7-5	1	59	Beckham 33', Juninho 46'

2010 GOALS SCORED TIMELINE

Minute	0-15	16-30	31-45	46-60	61-75	76-90	Total
Goals	9	9	7	9	1	9	44

Minute	0-15	16-30	31-45	46-60	61-75	76-90	Total	
Goals	6	4	2	3	7	4	26	





STATISTICS (18-7-5, 59 pts.)

UNF	POS	PLAYER	GP	GS	MIN	G	Α	SHT	SOG	FC	FS	OFF	СК	С	Ε
14	F	Edson Buddle	25	25	2109	17	2	96	43	43	31	27	0	4	0
10	F	Landon Donovan	24	24	2141	7	16	44	20	25	32	14	88	3	0
9	М	Jovan Kirovski	21	-11	932	4	2	20	6	20	6	4	0	2	0
17	F	Tristan Bowen	17	10	878	2	2	22	11	10	9	4	0	3	0
19	М	Juninho	25	25	2006	2	2	30	9	37	26	0	6	5	0
23	М	David Beckham	7	5	466	2	1	9	6	4	6	0	23	2	0
4	D	Omar Gonzalez	28	28	2520	2	0	13	4	22	13	0	0	8	0
26	М	Michael Stephens	25	21	1884	-1	8	19	9	13	6	0	-1	4	0
88	М	Alex Cazumba	18	8	830	-1	1	10	3	10	18	1	12	-1	0
2	D	Todd Dunivant	27	27	2409	-1	-1	7	4	19	20	3	0	2	0
18	F	Mike Magee	16	9	789	-1	-1	19	8	10	9	5	-1	2	0
20	D	A.J. DeLaGarza	17	14	1307	-1	0	1	1	14	13	1	0	3	0
21	F	*Alan Gordon	12	4	467	-1	0	8	4	17	4	4	0	0	0
21	М	Dema Kovalenko	9	8	712	-1	0	8	6	18	16	0	0	-1	0
28	D	Sean Franklin	25	24	2126	0	6	9	2	14	9	2	0	-1	0
11	М	Chris Birchall	25	23	1973	0	2	31	8	28	13	0	0	5	0
7	М	Chris Klein	- 11	3	303	0	2	1	0	5	2	0	0	0	0
16	D	Gregg Berhalter	16	16	1399	0	0	3	0	22	10	1	0	-1	0
27	F	Bryan Jordan	8	2	268	0	0	1	0	6	2	0	0	-1	0
22	D	Leonardo	10	10	855	0	0	4	1	-11	8	0	0	0	0
6	М	Eddie Lewis	13	-1	250	0	0	6	1	2	5	2	4	0	-1
5	D	Yohance Marshall	2	2	180	0	0	0	0	5	1	0	0	2	0
84	М	Clint Mathis	9	0	182	0	0	0	0	1	2	0	5	0	0
- 1	GK	Donovan Ricketts	29	29	2610	0	0	0	0	0	2	0	0	0	0
12	GK	Josh Saunders	- 1	-1	90	0	0	0	0	0	1	0	0	0	0
24	GK	Brian Perk (TOT)	0	0	0	0	0	0	0	0	0	0	0	0	0
24	GK	Brian Perk (LA)	0	0	0	0	0	0	0	0	0	0	0	0	0
		Own-goals received				1									
		Team Totals	30	30	2700	44	46	361	146	356	295	68	140	50	-1
		Opponent totals	30	30	2700	26	14	289	105	296	353	137	114	38	4

GAME-WINNING GOALS: Edson Buddle 7, Jovan Kirovski 2, Juninho 2, Landon Donovan 2, Michael Stephens 1, Mike Magee 1, Dema Kovalenko 1, Alan Gordon 1, David Beckham 1

GAME-WINNING ASSISTS: Landon Donovan 5, Michael Stephens 3, Sean Franklin 3, Jovan Kirovski 2, Juninho 2, Tristan Bowen 2, Chris Klein 1, Chris Birchall 1, David Beckham 1

PENALTY KICK GOALS/ATTEMPTS: Landon Donovan 3-4

INDIVIDUAL GOALKEEPING

UNF	POS	GOALKEEPER	GP	GS	MIN	SHTS	SV	GA	GAA	PG	PA	W	L	т	so
12	GK	Josh Saunders	1	1	90	1	1	0	0.00	0	0	0	0	1	1
1	GK	Donovan Ricketts	29	29	2610	104	79	26	0.90	1	1	18	7	4	11
		Team totals	30	30	2700	105	80	26	0.87	1	1	18	7	5	12
		Opponent totals	30	30	2700	146	00	44	1 47	3	4	7	18	5	Ω

^{* =} Ended 2010 season with another club. Only Galaxy statistics listed here.

			Y	
vs. New England	vs. Chivas USA	at Houston	vs. Real Salt Lake	at Kansas City
W 1-0 March 27	W 2-0 April 1	W 2-0 April 10	W 2-1 April 17	T 0-0 April 24
GK – Ricketts	GK – Ricketts	GK – Ricketts	GK – Ricketts	GK – Ricketts
D – Dunivant	D – Dunivant	D – Dunivant	D – Dunivant	D – Dunivant
D – Leonardo	D – Leonardo	D – Leonardo	D – DeLaGarza	D - Berhalter
D – Gonzalez	D – Gonzalez	D – Gonzalez	D – Gonzalez	D – Gonzalez
D – Franklin	D – Franklin	D – DeLaGarza	D – Franklin (Jordan 43')	D – DeLaGarza
M – Kovalenko	M – Kovalenko	M – Birchall (Kirovski 84')	M – Birchall	M – Birchall (Kirovski 68')
M – Lewis (Cazumba 26') M – Juninho (Stephens 80')	M – Cazumba (DeLaGarza 78')	M – Magee	M – Magee (Cazumba 69')	M – Donovan©
M – Magee (Birchall 67')	M – Juninho (Stephens 88') M – Birchall (Magee 63')	M – Juninho (Stephens 79') M – Franklin	M – Juninho (Gordon 81') M – Stephens	M – Juninho (Klein 75') M – Stephens
F – Buddle 1	F – Buddle 2,3	F – Buddle 4,5 (Gordon 67')	F – Buddle 6,7	F – Buddle
F – Donovan©	F – Donovan©	F – Donovan©	F – Donovan©	F – Magee (Gordon 82')
				,
vs. Philadelphia	at Colorado	at Seattle	vs. Toronto FC	at FC Dallas
W 3-1 May 1	W 1-0 May 5	W 4-0 May 8	T 0-0 May 15	W 1-0 May 20
GK – Ricketts D – Dunivant	GK – Ricketts D – Dunivant	GK – Ricketts D – Dunivant 1	GK - Saunders D - Dunivant	GK – Ricketts D – Dunivant
D - Berhalter	D – Dunivant D – Berhalter	D - Berhalter	D - Dunivant D - Berhalter	D - Dunivant D - Berhalter©
D – Gonzalez	D – Gonzalez	D – Gonzalez 1	D – Gonzalez	D - Gonzalez I
D - DeLaGarza 1	D – DeLaGarza (Jordan 81')	D - Jordan	D – Jordan (Klein 69')	D - DeLaGarza
M – Birchall	M – Birchall	M – Birchall	M – Birchall	M – Birchall
M – Donovan©	M – Donovan©	M – Donovan© 1 (Mathis 71')		M – Klein (Franklin 70')
M – Juninho (Cazumba 62')	M – Juninho (Kirovski 62')	M - Klein (Bowen 63')	M – Juninho (Magee 73')	M – Juninho
M - Stephens	M - Stephens	M - Stephens	M - Stephens	M - Stephens
F - Buddle 8,9 (Bowen 75')	F – Buddle	F – Buddle (Cazumba 75')	F – Buddle	F – Bowen (Mathis 65')
F – Gordon (Mathis 70')	F – Gordon 1 (Mathis 71')	F – Kirovski 1	F - Donovan©	F – Magee 1 (Kirovski 74')
at Columbus	vs. Houston	at Real Salt Lake	at Toronto FC	vs. Seattle
W 2-0 May 29	W 4-1 June 5	L 0-1 June 9	T 0-0 June 26	W 3-1 July 4
GK – Ricketts	GK – Ricketts	GK – Ricketts	GK – Ricketts	GK – Ricketts
D – Dunivant	D – Dunivant	D – Dunivant	D – Dunivant	D – Dunivant
D - Berhalter©	D - Berhalter© (DeLaGarza 78')		D - Berhalter©	D – Berhalter
D – Gonzalez	D – Gonzalez	D – Gonzalez	D – Gonzalez	D - Gonzalez
D - DeLaGarza	D – Franklin	D – Franklin	D – Franklin	D – Franklin
M – Birchall (Jordan 83')	M - Birchall	M – Birchall	M - Birchall	M - Birchall
M – Franklin (Klein 83')	M – Cazumba 1	M – Cazumba (Lewis 78')	M – Cazumba (Mathis 76')	M – Donovan©
M – Kirovski	M – Juninho (Klein 61')	M – Juninho	M – Juninho	M – Juninho 1 (Cazumba 85'
M – Stephens 1	M – Stephens	M – Stephens	M – Stephens	M – Stephens
F - Bowen 1 F - Magee (Mathis 65')	F – Bowen 2 F – Kirovski 2,3 (Mathis 70')	F – Bowen (Gordon 72') F – Kirovski (Mathis 63')	F – Bowen (Lewis 84') F – Kirovski (Gordon 66')	F – Bowen (Klein 75') F – Buddle 10 (Gordon 62')
r – Magee (Matris 65)	F - Kirovski 2,3 (Mathis 70)	r – Kirovski (Matrils 03)	F - Kirovski (Gordon 66)	r – Buddle 10 (Gordon 62)
at New England	at D.C. United	vs. San Jose	vs. Chicago	at New York
L 0-2 July 10	W 2-1 July 18	T 2-2 July 22	L 2-3 August 1	W 1-0 August 14
GK – Ricketts	GK – Ricketts	GK – Ricketts	GK – Ricketts	GK – Ricketts
D - Dunivant	D – Dunivant	D – Dunivant (Lewis 77')	D – Dunivant	D – DeLaGarza
D – Berhalter©	D – Berhalter	D – Leonardo	D – Berhalter (Cazumba 78')	
D – Leonardo D – Franklin	D – Gonzalez D – DeLaGarza	D – Gonzalez D – Franklin	D – Gonzalez D – Franklin	D – Gonzalez D – Franklin
M – Birchall (Lewis 71')	M – Birchall	M – Kovalenko (Bowen 60')	M – Birchall (Kovalenko 54')	M – Birchall (Klein 83')
M – Cazumba (Klein 77')	M – Donovan© 2	M – Donovan© 3	M – Donovan© 4,5	M – Donovan©
M – Juninho	M – Juninho (Stephens 62')	M – Juninho	M – Kirovski	M – Juninho (Kirovski 90')
M – Stephens	M – Franklin	M – Stephens	M – Stephens (Gordon 71')	M – Stephens
F – Bowen (Gordon 63')	F – Buddle 11 (Lewis 77')	F – Buddle 12	F – Bowen	F – Bowen (Magee 61')
F – Buddle	F – Gordon (Kirovski 90')	F - Gordon (Kirovski 81')	F – Buddle	F – Buddle 13
at San Jose	vs. Kansas City	at Chicago	vs. Columbus	vs. D.C. United
L 0-1 August 21	L 0-2 August 28	T 1-1 September 4	W 3-1 September 11	W 2-1 September 18
GK – Ricketts	GK – Ricketts	GK – Ricketts	GK – Ricketts	GK – Ricketts
D - DeLaGarza (Jordan 77')	D – Dunivant	D - Dunivant (Magee 82')	D - Dunivant	D - Dunivant
D – Leonardo	D – Leonardo	D – Leonardo	D – Leonardo	D – Marshall
D – Gonzalez	D – Gonzalez	D – Gonzalez 1	D – Gonzalez	D – Gonzalez
D – Franklin	D – Franklin	D – Franklin	D – Franklin	D – Franklin
M - Birchall	M – Birchall (Kirovski 77')	M – Kovalenko	M – Kovalenko 1	M – Kovalenko
M - Donovan©	M - Donovan©	M – Cazumba (Lewis 71')	M – Cazumba	M – Cazumba (Lewis 63')
M – Juninho	M – Klein (Bowen 62')	M – Kirovski	M – Juninho (Beckham 70')	M – Juninho (Bowen 78')
M – Stephens (Cazumba 67')	M – Stephens	M – Bowen (Jordan 61')	M - Donovan©	M – Donovan© 6,7
F – Buddle	F – Buddle	F – Buddle	F – Buddle 14 (Birchall 45')	F - Buddle
F – Magee (Lewis 59')	F – Magee (Cazumba 73')	F - Donovan©	F – Kirovski 4 (Magee 60')	F – Kirovski (Beckham 53')

at Philadelphia W 1-0 October 7

GK - Ricketts

D - Dunivant

D – Gonzalez

D - Franklin

M - Birchall

F - Donovan©

F - Buddle 16

M – Stephens M – Stephens (Magee 91+)
M – Beckham 1 (Lewis 64', Sent Off 76') M – Beckham (Kirovski 76')

D - DeLaGarza

M - Juninho (Jordan 86')

vs Colorado L 1-3 October 16

GK - Ricketts

D - Gonzalez

M - Birchall (Lewis 42')

M - Stephens (Magee 76')

D - Franklin

M – Juninho

M - Beckham

F – Donovan© F – Buddle 17

D - DeLaGarza

vs. FC Dallas W 2-1 October 24

GK - Ricketts

D - Dunivant

D - Gonzalez

D - Franklin

M - Kovalenko

M – Juninho 2

M - Donovan

M - Beckham 2 (Klein 89')

F – Magee (Kirovski 84') F – Buddle (Lewis 90')

D – Berhalter (Cazumba 73') D – DeLaGarza

at Chivas USA W 2-1 October 3

GK - Ricketts

D - Dunivant

D - Franklin

M - Juninho

M – Birchall (Cazumba 85')

F - Donovan© F - Buddle 15 (Bowen 90')

D - DeLaGarza

vs. New York L 0-2 September 24

M – Kovalenko (Bowen 76')

F - Kirovski (Lewis 67')

D – Leonardo (DeLaGarza 45') D – Gonzalez

GK - Ricketts

D - Dunivant

D – Marshall

D - Franklin

M - Donovan©

M – Juninho

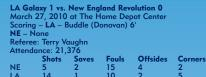
F - Buddle

M - Beckham









LA Galaxy 2 vs. Chivas USA 0

April 1, 2010 at The Home Depot Center Scoring – LA – Buddle (Franklin, Donovan) 7', Buddle (Donovan, Magee) 87' CHV - None Referee: Ricardo Salazar

Attena	Attendance: 19,005										
	Shots	Saves	Fouls	Offsides	Corners						
CHV	6	0	12	5	1						
LA	6	2	15	1	6						

LA Galaxy 2 at Houston Dynamo 0
April 10, 2010 at Robertson Stadium

Scoring – LA – Buddle (Unassisted) 27', Buddle (Franklin) 45' HOU – None

Referee: Baldomero Toledo Attendance: 16,459

	Shots	Saves	Fouls	Offsides	Corner
LA	12	0	18	-1	0
HOU	5	2	8	7	7

LA Galaxy 2 vs. Real Salt Lake 1

April 17, 2010 at The Home Depot Center Scoring – LA – Buddle (Donovan) 12', Buddle (Juninho) 76' RSL - Beckerman (Unassisted) 41' Referee: Mark Geiger

Attendunce. 20,544										
	Shots	Saves	Fouls	Offsides	Corners					
RSL	9	3	10	4	3					
LA	17	2	12	2	0					

LA Galaxy 0 at Kansas City Wizards 0 April 24, 2010 at CommunityAmerica Ballpark Scoring – LA – None

KC - None Referee: Hilario Grajeda Attendance: 10.045

	Shots	Saves	Fouls	Offsides	Corners
LA	11	6	17	4	3
KC	12	5	4	3	4

LA Galaxy 3 vs. Philadelphia Union 1 May 1, 2010 at The Home Depot Center Scoring - LA - DeLaGarza (Buddle, Stephens) 1', Buddle (Unassisted) 27', Buddle (Donovan, Stephens) 45' PHI - McInerney (Carreiro) 84' Referee: Yader Reves

	Shots		Fouls	Offsides	Corners
PHI	6	5	11	4	3
LA	14	2	10	5	5

LA Galaxy 1 at Colorado Rapids 0

May 5, 2010 at Dick's Sporting Goods Park Scoring - LA - Gordon (Donovan) 21' COL - None

Referee: Edvin Jurisevic Attendance: 9 882

96

	Shots	Saves	Fouls	Offsides	Corner
LA	15	6	12	1	5
COL	18	4	7	0	8

LA Galaxy 4 at Seattle Sounders FC 0 May 8, 2010 at Qwest Field

Scoring – LA – Kirovski (Donovan, Stephens) 22', Gonzalez (Donovan) 52', Dunivant (Donovan) 57', Donovan (Buddle) 67' Referee: Kevin Stott

	Shots		Fouls	Offsides	Corners
LA	13	4	15	2	2
SEA	9	3	9	10	6

LA Galaxy 0 vs. Toronto FC 0
May 15, 2010 at The Home Depot Center

Scoring - LA - None TFC - None Referee: Jair Marrufo

Attendunce. 20,007									
	Shots	Saves	Fouls	Offsides	Corners				
TFC	7	4	- 11	5	2				
LA	15	1	9	0	5				

LA Galaxy 1 at FC Dallas 0 May 20, 2010 at Pizza Hut Park Scoring – LA – Magee (Bowen, Klein) 17' DAL - None

Referee: Abiodun Okulaja Attendance: 10.947

	Shots	Saves	Fouls	Offsides	Corner
LA	7	3	14	2	3
DAL	7	2	8	5	2

LA Galaxy 2 at Columbus Crew 0

May 29, 2010 at Columbus Crew Stadium Scoring - LA - Stephens (Birchall, Kirovski) 10', Bowen (Klein)

CLB - None Referee: Michael Kennedy

Attendance: 10,139							
	Shots	Saves	Fouls	Offsides	Corners		
LA	3	4	12	1	0		
CLB	21	1	4	6	15		

LA Galaxy 4 vs. Houston Dynamo 1 June 5, 2010 at The Home Depot Center Scoring - LA - Kirovski (Franklin, Stephens) 1', Kirovski (Franklin, Stephens) 21', Bowen (Unassisted) 48', Alex Cazumba (Stephens) 56' HOU - Weaver (Unassisted) 7'

Referee: Paul Ward

Attendance: 20,020								
	Shots	Saves	Fouls	Offsides	Corners			
HOU	10	2	8	5	2			
-A	10	1	13	1	2			

LA Galaxy 0 at Real Salt Lake 1

June 9, 2010 at Rio Tinto Stadium Scoring - LA - None RSL - Morales (Unassisted) 80' Referee: Edvin Jurisevic Attendance: 19 513

	Shots	Saves	Fouls	Offsides	Corner
.A	7	2	12	2	4
SL	9	3	11	1	10

LA Galaxy 0 at Toronto FC 0 June 26, 2010 at BMO Field Scoring - LA - None TFC - None

Referee: Alex Prus Attendance: 18,809

	Shots	Saves	Fouls	Offsides	Corners
Α	7	1	8	4	3
ΓFC	6	4	7	7	1

LA Galaxy 3 vs. Seattle Sounders FC 1

July 4, 2010 at The Home Depot Center Scoring – LA – Buddle (Donovan) 19', Juninho (Stephens) 48', Own Goal (Riley) 77'; SEA - Zakuani (Montero) 66' Referee: Silviu Petrescu

Attendance: 27,000							
	Shots	Saves	Fouls	Offsides	Corner		
SEA	9	2	12	4	1		
ΙΔ	15	3	15	1	11		

LA Galaxy 0 at New England Revolution 2

July 10, 2010 at Gillette Stadium Scoring - LA - None

NE - Perovic (Unassisted) 67', Nyassi (Unassisted) 74' Referee: Paul Ward

	Shots	Saves	Fouls	Offsides	Corners		
LA	14	3	8	1	8		
NE	10	5	10	3	3		

LA Galaxy 2 at D.C. United 1 July 18, 2010 at RFK Stadium

Scoring - LA - Buddle (Unassisted) 38', Donovan (Penalty Kick) 58'; DC - Najar (Hernandez) 54'

Referee: Jasen Anno

	Shots	Saves	Fouls	Offsides	Corners
LA	11	4	15	2	0
DC	11	2	9	6	3

LA Galaxy 2 vs. San Jose Earthquakes 2 July 22, 2010 at The Home Depot Center

Scoring - LA - Buddle (Dunivant, Donovan) 59', Donovan (Unassisted) 90'

SJ - Convey (Unassisted) 2', McDonald (Unassisted) 72' Referee: Jair Marrufo

Attendance: 17 712

	Shots		Fouls	Offsides	Corners
SJ	7	6	7	4	1
LA	22	4	5	2	10

LA Galaxy 2 vs. Chicago Fire 3 August 1, 2010 at The Home Depot Center Scoring – LA – Donovan (Penalty Kick) 37', Donovan (Penalty Kick) 81'; CHI – Pappa (Husidic) 4', John (Nyarko) 5', Banner (Unassisted) 19'

Referee: Silviu Petrescu

Attendunce. 20,340								
	Shots	Saves	Fouls	Offsides	Corners			
CHI	4	4	15	5	1			
LA	19	1	8	2	5			

LA Galaxy 1 at New York Red Bulls 0

August 14, 2010 at Red Bull Arena Scoring - LA - Buddle (Juninho) 10'; NY - None Referee: Mark Geiger Attendance: 25,000

	Shots	Saves	Fouls	Offsides	Corners
LA	9	2	11	3	4
NY	12	2	7	8	7

LA Galaxy 0 at San Jose Earthquakes 1

August 21, 2010 at Buck Shaw Stadium Scoring - LA - None; SJ - Wondolowski (Convey) 4' Referee: Terry Vaughn Attendance: 10,799

	Shots	Saves	Fouls	Offsides	Corners
LA	18	4	11	5	11
SJ	15	7	15	3	1

LA Galaxy 0 vs. Kansas City Wizards 2 August 28, 2010 at The Home Depot Center

Scoring - LA - None KC - Arnaud (Kamara) 12', Conrad (Arnaud) 70' Referee: Yader Reyes

Attend	dance: 20,1	112
	Shots	Save

Shots	Saves	Fouls	Offsides	Corners
6	3	19	3	2
9	ĭ	13	3	9

LA Galaxy 1 at Chicago Fire 1 September 4, 2010 at Toyota Park coring - LA - Gonzalez (Donovan) 91'+ CHI - John (Unassisted) 88' Referee: Mark Geiger

	Shots	Saves	Fouls	Offsides	Corners
LA	20	1	14	0	4
CHI	9	7	8	3	4

LA Galaxy 3 vs. Columbus Crew 1

September 11, 2010 at The Home Depot Center Scoring – LA – Buddle (Franklin, Donovan) 13', Kovalenko (Donovan, Kirovski) 35', Kirovski (Cazumba) 55' CLB – Mendoza (Iro) 85'

Referee: Alex Prus

Attenu	unce. 17,	402			
	Shots	Saves	Fouls	Offsides	Corners
CLB	8	2	6	6	4
LA	11	4	15	2	1

LA Galaxy 2 vs. D.C. United 1 September 18, 2010 at The Home Depot Center Scoring – LA – Donovan (Unassisted) 81', Donovan (Bowen, Franklin) 86'; DC – Najar (Unassisted) 60' Referee: Baldomero Toledo

Attendance: 20.094

	Shots		Fouls	Offsides	Corner
DC	14	5	10	3	0
LA	- 11	5	13	6	3

LA Galaxy 0 vs. New York Red Bulls 2

September 24, 2010 at The Home Depot Center Scoring - LA - None

NY - Richards (Unassisted) 36', Angel (Penalty Kick) 60' Referee: Ricardo Salazar

	Shots	Saves	Fouls	Offsides	Corners
NY	9	6	7	7	7
LA	16	1	13	2	2

LA Galaxy 2 at Chivas USA 1 October 3, 2010 at The Home Depot Center Scoring – LA – Buddle (Stephens) 23', Beckham (Unassisted) 39'; CHV - Gordon (Bornstein) 63' Referee: Jair Marrufo Attendance: 24,283

Offsides Shots Saves Fouls 10 10 CHV 15

LA Galaxy 1 at Philadelphia Union 0
October 7, 2010 at PPL Park

Scoring - LA - Buddle (Beckham) 27'; PHI - None Referee: Jorge Gonzalez Attendance: 18,779

Offsides Corners Shots Saves Fouls 10 PHI 10

LA Galaxy 1 vs. Colorado Rapids 3 October 16, 2010 at The Home Depot Center

Scoring - LA - Buddle (Birchall, Donovan) 9' COL – Own Goal (Buddle) 18', Casey (Cummings, Mastroeni) 30', Cummings (Casey) 67' Referee: Kevin Stott

Attendance: 27,000

	Shots	Saves	Fouls	Offsides	Corners
COL	10	5	11	6	5
LA	19	2	9	2	7

LA Galaxy 2 vs. FC Dallas 1
October 24, 2010 at The Home Depot Center Scoring - LA - Beckham (Donovan) 33', Juninho (Unassisted) 46'; DAL - Harris (Alexander) 22'

Referee: Mark Geiger Attendance: 24,993

DAL LA	Shots 10 11	Saves 3 3	Fouls 14 12	Offsides 3 1	Corners 4 5







Front Row L-R:

Alecko Eskandarian, Mike Magee, Gregg Berhalter, Stefani Miglioranzi, David Beckham, Landon Donovan, Eddie Lewis, Chris Klein, Todd Dunivant, Dema Kovalenko, Sean Franklin.

Second Row L-R:

Strength and Conditioning Coach Ben Yauss, Assistant Coach Cobi Jones, President of Business Operations Tom Payne, Jovan Kirovski, Edson Buddle, Omar Gonzalez, Donovan Ricketts, Josh Saunders, Alan Gordon, Tony Sanneh, General Manager and Head Coach Bruce Arena, Associate Head Coach Dave Sarachan, Assistant Coach/Director of Player Development Trevor James.

Third Row L-R:

Goalkeeper Coach Ian Feuer, Assistant Athletic Trainer Cecelia Gutierrez, Chiropractor/Active Release Specialist Shunta Shimizu, Head Athletic Trainer Armando Rivas, Bryan Jordan, Chris Birchall, Leonard Griffin, Yohance Marshall, Julian Valentin, Kyle Patterson, A.J. DeLaGarza, Team Administrator Shant Kasparian, Director of Soccer Operations David Kammarman, Equipment Manager Raul Vargas, Equipment Assistant Igor Pierra.

2009 SEASON

Final Record: 12-6-12, 48 pts. (First, Western Conference)

The LA Galaxy snapped a three-year run of missing the postseason by winning the Western Conference Championship in 2009 and reaching MLS Cup. The Galaxy finished first in the Western Conference with a 12-6-12 record and dispatched Chivas USA and the Houston Dynamo in the Western Conference playoffs before falling on penalties to Real Salt Lake in MLS Cup 2009.

The Galaxy opened the season with a 2-1-9 record, including a 10-game unbeaten streak that saw the Galaxy go 2-0-8 following an early season loss to Colorado. But over the second half of the season, Bruce Arena's squad was able to turn many of those ties into wins and the club quickly vaulted up the Western Conference standings.

Landon Donovan was once again the attacking star for the Galaxy, scoring a team-best 12 goals to go along with six assists en route to being named the club and MLS Most Yaluable Player. He was aided in the attack by Edson Buddle and Alan Gordon, as well as offseason acquisitions Jovan Kirovski and Mike Magee. During the campaign, Alecko Eskandarian was brought in to provide goals, while David Beckham returned from his loan spell at AC Millan to further bolster the LA attack.

But while that group was taking care of matters at one end of the field, it was in the defensive third that the biggest improvement was seen. First year goalkeeper Donovan Ricketts immediately became a fan favorite, combining with Josh Saunders for a club record 12 clean sheets and allowing 31 fewer goals than in the season before, setting a new MLS record.

That due was helped out in large by a host of new faces, including 2009 MLS Rookie of the Year Omar Gonzalez, who combined with the 2008 Rookie of the Year Sean Franklin and his college teammate A.J. DeLaGarza to give the Galaxy one of the youngest and most talented backlines in MLS. Todd Dunivant and early season acquisition Gregg Berhalter provided a veteran influence in defense, as did the duo of Demo Kovalenko and Stefani Miglioranzi, who served as the link between the defense and the attack.

A 10-3-3 mark over the final four months of the regular season pushed the Galaxy to the top of the Western Conference standings for the first time since 2002 and set up a playoff meeting with Chivas USA.

Following a 2-2 draw in the opening game of the series, Landon Donovan scored to give the Galaxy a 1-0 win in front of a capacity crowd at The Home Depot Center and a berth in the Western Conference Championship against Houston.

That game was scoreless after 90 minutes and went to extra time, where Gregg Berhalter scored his first goal for the club to put LA up 1-0. Donovan added a late penalty to become the all-time leading scorer in the MLS Cup Playoffs, and send the Galaxy to MLS Cup 2009.

However, the dream of a third MLS Cup title would die in Seattle as, despite going ahead 1-0 through Mike Magee just before halftime, the Galaxy were unable to hold onto their lead. The score was tied after 90 minutes of regulation and 30 minutes of extra time, meaning that the match would be decided on penalties, where the Galaxy fell 5-4 to narrowly miss out on the MLS Cup championship.

DATE	OPPONENT	RESULT	ATT.	W-L-T	POS.	PTS	Galaxy Goals
03/22	D.C. United	T 2-2	18,013	0-0-1	Т3	1	Donovan 80' Donovan 85'
04/04	Colorado	L 2-3	16,709	0-1-1	Т6	1	Gonzalez 37' Gordon 48'
04/11	Chivas USA	T 0-0	23,317	0-1-2	Т6	2	None
04/18	at San Jose	T 1-1	15,862	0-1-3	6	3	Jordan 76'
04/25	at Colorado	T 1-1	12,180	0-1-4	T7	4	Donovan 82'
05/02	New York	W 1-0	21,006	1-1-4	5	7	Donovan 39'
05/06	at Real Salt Lake	T 2-2	16,155	1-1-5	T5	8	Donovan 91+ Magee 94+
05/10	at Seattle	T 1-1	29,025	1-1-6	6	9	Gordon 35'
05/17	Columbus	T 1-1	16,649	1-1-7	T5	10	Lewis 91+
05/23	at FC Dallas	T 1-1	9,595	1-1-8	T5	11	Donovan 3'
05/30	Kansas City	T 1-1	19,673	1-1-9	5	12	Buddle 87'
06/06	at Toronto FC	W 2-1	20,753	2-1-9	5	15	Gordon 5' Buddle 77'
06/13	Real Salt Lake	L 0-2	19,718	2-2-9	T5	15	None
06/20	at San Jose	L 1-2	17,128	2-3-9	6	15	Kirovski 65'
06/28	Houston	W 1-0	17,938	3-3-9	6	18	Dunivant 24'
07/04	New England	W 1-0	20,609	4-3-9	T4	21	Eskandarian 8'
07/11	at Chivas USA	W 1-0	23,409	5-3-9	T4	24	Buddle 30'
07/16	at New York	W 3-1	23,238	6-3-9	Т3	27	Eskandarian 3' Donovan 31' Lewis 45'
07/25	at Kansas City	T 1-1	11,906	6-3-10	3	28	Donovan 33'
08/08	at New England	W 2-1	26,623	7-3-10	2	31	Donovan 21' Kirovski 52'
08/15	Seattle	L 0-2	20,162	7-4-10	3	31	None
08/19	at Chicago	W 2-0	20,000	8-4-10	2	34	Magee 23' Donovan 54'
08/22	at D.C. United	T 0-0	22,134	8-4-11	2	35	None
08/29	Chivas USA	W 1-0	27,000	9-4-11	2	38	Beckham 80'
09/12	FC Dallas	L 3-6	18,148	9-5-11	2	38	Own Goal 26' DeLaGarza 42' Buddle 90'
09/19	Toronto FC	W 2-0	18,619	10-5-11	2	41	Beckham 9' Buddle 83'
09/26	at Columbus	L 0-2	20,966	10-6-11	2	41	None
10/02	Chicago	W 1-0	21,679	11-6-11	1	44	Donovan 42'
10/18	at Houston	T 0-0	29,470	11-6-12	TI	45	None
10/24	San Jose	W 2-0	27,000	12-6-12	1	48	Own Goal 24' Donovan 77'

2009 GOALS SCORED TIMELINE

Minute	0-15	16-30	31-45	46-60	61-75	76-90	Total	
Goals	5	6	8	3	1	13	36	

Minute	0-15	16-30	31-45	46-60	61-75	76-90	Total	
Goals	5	4	4	6	4	8	31	



2009 LINEUPS

HISTORY

STATISTICS (12-6-12, 48 pts.)

UNF	POS	PLAYER	GP	GS	MIN	G	A	SHT	SOG	FC	FS	OFF	СК	С	Ε
10	F	Landon Donovan	25	23	2152	12	6	56	29	25	38	11	46	1	0
14	F	Edson Buddle	19	13	1255	5	0	32	16	36	16	11	0	-1	0
21	F	Alan Gordon	22	13	1175	3	3	41	15	38	28	12	0	5	-1
11	F	Alecko Eskandarian (TOT)	10	5	462	3	0	12	6	14	4	3	0	3	0
-11	F	Alecko Eskandarian (LA)	3	3	213	2	0	9	5	5	2	0	0	2	0
18	М	Mike Magee	23	19	1507	2	6	24	8	17	26	3	23	3	0
6	M	Eddie Lewis	27	23	1903	2	4	27	14	22	29	3	38	4	2
23	M	David Beckham	11	-11	889	2	3	19	9	14	9	0	24	2	-1
9	F	Jovan Kirovski	22	13	1202	2	1	19	8	30	10	4	6	4	0
2	D	Todd Dunivant	25	24	2131	-1	2	8	5	16	19	0	0	0	0
20	D	A.J. DeLaGarza	22	21	1754	-1	1	3	2	14	32	0	0	2	0
4	D	Omar Gonzalez	30	30	2672	1	1	13	4	29	19	0	0	5	0
27	F	Bryan Jordan	19	2	470	1	0	7	3	10	13	1	0	2	0
7	М	Chris Klein	28	10	1158	0	3	16	10	10	4	3	0	2	0
8	М	Dema Kovalenko	15	15	1237	0	2	11	2	19	-11	1	0	2	-1
33	М	Chris Birchall	9	6	531	0	1	8	3	9	7	0	0	2	0
28	D	Sean Franklin	13	13	1125	0	1	5	2	7	4	0	0	0	0
30	M	Kyle Patterson	3	2	127	0	1	1	0	2	2	0	0	0	0
16	D	Gregg Berhalter	26	26	2298	0	0	6	0	41	29	1	-1	4	2
17	F	Tristan Bowen	1	0	1	0	0	0	0	0	0	0	0	0	0
3	D	Leonard Griffin	1	0	16	0	0	0	0	1	0	0	0	0	0
15	М	Stefani Miglioranzi	23	20	1719	0	0	6	2	33	13	0	0	4	0
1	GK	Donovan Ricketts	26	26	2274	0	0	0	0	1	1	0	0	-1	0
22	D	Tony Sanneh	13	5	627	0	0	1	0	7	5	0	0	2	0
12	GK	Josh Saunders	6	4	426	0	0	0	0	0	0	0	0	0	0
19	М	Josh Tudela	8	8	637	0	0	2	0	3	2	0	0	-1	0
5	D	Yohance Marshall	0	0	0	0	0	0	0	0	0	0	0	0	0
		Own-goals received				2									
		Team Totals	30	30	2700	36	35	314	137	389	343	50	138	49	7
		Opponent totals	30	30	2700	31	27	311	130	343	389	127	150	62	7

GAME-WINNING GOALS: Landon Donovan 3, Edson Buddle 2, David Beckham 2, Mike Magee 1, Jovan Kirovski 1, Alecko Eskandarian 1, Todd Dunivant 1

GAME-WINNING ASSISTS: Mike Magee 2, Eddie Lewis 2, Alan Gordon 2, Todd Dunivant 2, Chris Klein 1, Jovan Kirovski 1, Omar Gonzalez 1, A.J. DeLaGarza 1, Chris Birchall 1

PENALTY KICK GOALS/ATTEMPTS: Landon Donovan 3-3

INDIVIDUAL GOALKEEPING

UNF	POS	GOALKEEPER	GP	GS	MIN	SHTS	SV	GA	GAA	PG	PA	W	L	Т	SO
1	GK	Donovan Ricketts	26	26	2274	112	82	26	1.03	4	5	10	5	10	9
12	GK	Josh Saunders	6	4	426	18	12	5	1.06	1	1	2	1	2	2
		Team totals	30	30	2700	130	94	31	1.03	5	6	12	6	12	12
		Opponent totals	30	30	2700	127	07	26	1 20	2	2	6	12	12	6

^{* =} Ended 2009 season with another club. Only Galaxy statistics listed here.

vs. D.C. United	vs, Colorado	vs. Chivas USA	at San Jose	at Colorado
T 2-2 March 22	L 2-3 April 4	T 0-0 April 11	T 1-1 April 18	T 1-1 April 25
GK – Saunders	GK – Saunders	GK – Ricketts	GK – Ricketts	GK – Ricketts
D – DeLaGarza	D – Lewis (DeLaGarza 77')	D – Lewis	D – DeLaGarza (Klein 65')	D – Dunivant
D – Sanneh	D – Sanneh	D – Berhalter (Sent Off 79')	D – Sanneh	D – Berhalter
D – Gonzalez	D – Gonzalez 1	D – Gonzalez	D – Gonzalez	D – Gonzalez
D – Franklin	D – Franklin	D – DeLaGarza (Jordan 61')	M – Miglioranzi	D - Franklin
M - Tudela	M - Tudela	M – Tudela	M – Kovalenko	M – Miglioranzi
M – Kovalenko (Patterson 80')	M – Kovalenko (Sent Off 59')	M – Miglioranzi (Kirovski 58')	M – Lewis	M – Kovalenko (Buddle 69
M – Magee (Jordan 59')	M – Patterson (Miglioranzi 62')	M – Klein (Sanneh 81')	M – Franklin	M – Lewis
M – Klein	M – Klein	M – Franklin	M – Donovan©	M – Klein (Jordan 89')
F – Kirovski (Gordon 76')	F – Gordon 1 (Jordan 82')	F – Gordon (Sent Off 71')	F – Kirovski (Dunivant 79')	F – Gordon (Kirovski 80')
F – Donovan© 1, 2	F – Donovan©	F – Donovan©	F – Magee (Jordan 56')	F – Donovan© 3
	. Donovano	· Donovanie	. Magee (Jordan 30)	. 20.1014.119
vs. New York	at Real Salt Lake	at Seattle	vs. Columbus	at FC Dallas
W 1-0 May 2	T 2-2 May 6	T 1-1 May 10	T 1-1 May 17	T 1-1 May 23
GK – Ricketts	GK – Ricketts	GK – Ricketts	GK – Ricketts	GK – Ricketts
D – Dunivant	D - Dunivant	D - Dunivant	D – Lewis 1	D – Dunivant
D – Berhalter	D - Berhalter	D - Berhalter	D – Berhalter	D – Berhalter
D – Gonzalez	D – Gonzalez	D – Gonzalez	D – Gonzalez	D – Gonzalez
D – Franklin	D - Franklin	D - Sanneh	D - Franklin (Sanneh 46')	D – DeLaGarza
M – Tudela (Miglioranzi 68')	M – Miglioranzi (Magee 77' 1)		M – Miglioranzi (Kirovski 80')	M – Tudela (Klein 74')
M – Kovalenko	M – Kovalenko	M – Kovalenko (Buddle 48')	M – Kovalenko	M – Kovalenko
M – Lewis	M – Lewis (Gordon 69')	M - Magee	M – Magee	M – Lewis (Jordan 79')
M – Klein (Jordan 75')	M – Klein (Jordan 61)	M – Donovan©	M – Donovan©	M - Magee
F – Buddle (Kirovski 85')	F – Buddle	F – Gordon 2 (Lewis 76')	F – Gordon (Klein 70')	F – Gordon (Buddle 67')
F – Donovan© 4	F – Donovan© 5	F – Kirovski (Klein 63')	F – Jordan	F – Donovan© 6
1 - Dollovanie 4	1 = Dollovanie 3	i – Kilovski (Klelli 05)	i – Jordan	i - Dollovalie o
vs. Kansas City	at Toronto FC	vs. Real Salt Lake	at San Jose	vs. Houston
T 1-1 May 30	W 2-1 June 6	L 0-2 June 13	L 1-2 June 20	W 1-0 June 28
GK – Ricketts	GK – Ricketts	GK – Ricketts	GK – Ricketts	GK – Ricketts
D – Dunivant	D – Dunivant	D – Dunivant (Jordan 78')	D – Dunivant	D – Dunivant
D – Berhalter (Sent Off 59')	D – Sanneh (Griffin 74')	D - Berhalter	D – Berhalter	D – Berhalter
D – Gonzalez	D – Gonzalez	D - Gonzalez	D - Gonzalez	D - Gonzalez (Sanneh 62)
D - DeLaGarza	D - DeLaGarza	D - DeLaGarza	D - DeLaGarza (Jordan 76')	D – DeLaGarza
M - Tudela	M - Tudela	M - Tudela (Klein 46')	M – Miglioranzi	M – Miglioranzi
M – Kovalenko	M – Kovalenko	M – Kovalenko	M - Patterson (Gordon 55')	M - Lewis© (Klein 84')
M – Lewis (Klein 78')	M – Lewis©	M - Lewis© (Sent Off 65')	M - Klein© (Bowen 91+)	M – Magee
M – Magee (Sanneh 61')	M - Klein (Buddle 66' 2)	M – Magee (Kirovski 65')	M – Kirovski 1	M – Kirovski
F – Gordon (Buddle 66' 1)	F – Gordon 3	F – Gordon	F – Magee	F – Gordon (Jordan 72')
F – Donovan©	F – Magee (Miglioranzi 64')	F – Buddle	F – Buddle	F – Buddle 2
i – Dollovanie	1 = Magee (Miglioralizi 04)	i – buddie	i – buddie	i – buddie z
vs. New England	at Chivas USA	at New York	at Kansas City	at New England
W 1-0 July 4	W 1-0 July 11	W 3-1 July 16	T 1-1 July 25	W 2-1 August 8
GK – Saunders	GK – Saunders	GK – Ricketts	GK – Ricketts (Saunders 29')	GK – Ricketts
D – Dunivant	D – Dunivant	D – Dunivant	D – Dunivant	D – Dunivant
D – Berhalter	D - Berhalter	D - Berhalter	D – Berhalter	D – Berhalter
D – Gonzalez	D – Gonzalez	D – Gonzalez	D – Gonzalez	D – Gonzalez
D - DeLaGarza	D - DeLaGarza	D - DeLaGarza	D - DeLaGarza	D – DeLaGarza
M – Miglioranzi	M – Miglioranzi	M – Miglioranzi	M – Miglioranzi	M – Miglioranzi
M - Lewis© (Klein 64')	M - Donovan©	M - Lewis 2 (Klein 85')	M – Lewis	M - Lewis (Klein 80')
M - Magee (Sanneh 68')	M – Magee (Klein 78')	M - Beckham (Birchall 70')	M - Beckham	M - Beckham (Birchall 87
M – Kirovski	M – Kirovski (Sanneh 87')	M – Donovan© 7	M – Donovan© 8	M – Donovan© 9
F - Eskandarian 1 (Jordan 67')		F - Eskandarian 2 (Magee 72')	F – Gordon (Jordan 81')	F - Gordon (Jordan 92+)
F – Buddle	F – Buddle 3	F – Buddle	F – Magee (Klein 69')	F – Kirovski 2
vs. Seattle	at Chicago	at D.C. United	vs. Chivas USA	vs. FC Dallas
L 0-2 August 15	W 2-0 August 19	T 0-0 August 22	W 1-0 August 29	L 3-6 September 12
CV Distanta	CV Districts (County of the	CV Bi-li-H-	CV Districts	CV Bi-li-H-

L 0-2 August 15

vs. Toronto FC W 2-0 September 19 GK - Ricketts

M - Lewis (Klein 46')

F - Buddle 5 (Gordon 86')

D - Dunivant D - Berhalter

D - Gonzalez

M – Miglioranzi

D - Franklin

M - Birchall

F - Donovan©

at Chicago
W 2-0 August 19
GK – Ricketts (Saunders 8
D - Dunivant
D - Berhalter
D – Gonzalez

	D - Bernaiter
	D – Gonzalez
	D - DeLaGarza
)	M – Miglioranzi
	M - Kovalenko (Klein 46')
	M - Birchall (Sanneh 68')
	M - Donovan© 10
	F - Magee 2
	F – Kirovski

at Columbus L 0-2 September 26

D - Dunivant (Lewis 62')

D - DeLaGarza (Gordon 54')

M – Miglioranzi (Kirovski 34')

GK - Ricketts

D - Berhalter

D - Gonzalez

M - Donovan©

M - Birchall

M - Franklin

F – Jordan

F - Buddle

M – Donovan©
F - Magee (Gordon 60
F - Kirovski (Klein 65')
vs. Chicago
W 1-0 October 2
GK – Ricketts
D - DeLaGarza
D - Berhalter
D – Gonzalez

GK - Ricketts

D - Dunivant

D - Berhalter

D - Gonzalez

M - Beckham

D - DeLaGarza M – Miglioranzi

M - Lewis (Jordan 85')

s. Chicago
/ 1-0 October 2
K – Ricketts
- DeLaGarza
- Berhalter
– Gonzalez
– Franklin
1 – Birchall
l – Lewis (Jordan 73')
1 – Beckham
l – Klein (Magee 67')
– Donovan© 11
- Buddle (Gordon 88')

GK - Ricketts

D - Dunivant

D - Berhalter

D - Gonzalez

D - Dunivant

D - Berhalter

D - Gonzalez

M – Kovalenko

M - Beckham

M - Birchall

M - Lewis© (Kirovski 85')

F – Magee (Donovan 53') F – Buddle (Gordon 67')

D - Franklin

F - Magee
F – Kirovski (Buddle 69' 4)
vs. San Jose
W 2-0 October 24
GK - Ricketts
D - Dunivant
D - Berhalter
D - Gonzalez
D – Franklin
M - Kovalenko
M - Donovan© 12
M - Beckham (Kirovski 86')
M - Birchall (Klein 76')
F - Magee (Lewis 66')
F - Buddle

GK - Ricketts D – Dunivant D – Berhalter

D - Gonzalez

M - Miglioranzi

M - Beckham M - Donovan©

M - Lewis (Klein 74')

D - DeLaGarza 1 (Sanneh 46')







LA Galaxy 2 vs. D.C. United 2
March 22, 2009 at The Home Depot Center
Scoring – LA – Donovan (Penalty Kick) 80', Donovan
(Patterson) 85'
DC – Gomez (Penalty Kick) 44', Pontius (Wallace) 62'
Referee: Jair Marrufo
Attendance: 18.013

	Shots	Saves	Fouls	Offsides	Corners
DC	11	1	11	5	2
LA	14	4	8	1	5

LA	14	4	8	1	5	
	Galaxy 2 vs. I 4, 2009 at					

Franklin) 48'			
COL - Casey (Cummings, Ihemelu)	1',	Casey	(Cummings,
Ballouchy) 49', Casey (Clark) 84'			
Referee: Michael Kennedy			
Augustus 14 700			

	Shots	Saves	Fouls	Offsides	Corners
COL	6	0	- 11	3	1
LA	4	0	9	6	3

LA Galaxy 0 vs. Chivas April 11, 2009 at The H		nt Center	
Scoring – LA – None	ос Берс	. Come	
CHV - None			
Referee: Tim Weyland			
Attendance: 23,317			
Shots Saves	Fouls	Offsides	C

	Shots	Saves	Fouls	Offsides	Corners
CHV	12	4	16	2	4
LA	8	5	15	3	3
	laxy 1 at			akes 1	

April 16, 2009 at Oakland	a Alamed	ia Collseum	
Scoring - LA - Jordan (De	onovan,	Kovalenko)	76'
SJ - Campos (Leitch) 5'			
Referee: Terry Vaughn			
Attendance: 15.862			
Shots Saves	Fouls	Offsides	Cor

Attend	Attendunce. 13,002					
	Shots	Saves	Fouls	Offsides	Corners	
LA	12	4	15	2	3	
SJ	7	3	14	4	3	

I A Galaxy	at Colorado Rapids 1
	09 at Dick's Sporting Goods Park
	A – Donovan (Klein) 82'
ocorning .	4 - Donovan (Idicin) 02

Attendance: 12,180						
	Shots	Saves	Fouls	Offsides	Corners	
LA	14	4	9	2	6	
COL	7	3	6	3	6	

COL	7	3	6	3	6
		s. New You			
	j – LA -			/ Kick) 39'	

	e: Abiodu Iance: 21,		3		
Atten	Shots		Fouls	Offsides	Corners
NY	3	4	8	4	6
I A	6	1	11	2	2

	Shots	Saves	Fouls	Offsides	Corners
NY	3	4	8	4	6
LA	6	1	11	3	2
LA G	alaxy 2 at	Real Salt	Lake 2		

May 6, 2009 at Rio Tinto Stadium
Scoring - LA - Donovan (Penalty Kick) 91+, Magee
(Unassisted) 94+
RSL - Findley (Mathis) 34', Johnson (Penalty Kick) 92-

(Ollussisted) 74 i
RSL - Findley (Mathis) 34', Johnson (Penalty Kick) 92+
Referee: Michael Kennedy
Attendance: 16,115

	Shots	Saves	Fouls	Offsides	Corners
LA	9	2	6	0	3
RSL	11	1	11	7	6

102

LA Gal	axy 1	at Seattle	Sounders	FC	1
May 10), 2009	at Qwes	t Field		
Scoring	_ LA	- Gordon	(Magee) 3	35'	

	e: Tim Wo lance: 29,		,		
	Shots	Saves	Fouls	Offsides	Corn
LA	6	1	16	0	8
	_	_			_

LA Galaxy 1 vs. Columbus Crew 1
May 17, 2009 at The Home Depot Cente
Scoring – LA – Lewis (Unassisted) 91+
CLB - Barros Schelotto (Unassisted) 70'
Referee: Alex Prus
Attendance: 16,649

attendunce. 10,047								
	Shots	Saves	Fouls	Offsides	Corners			
LB	11	2	13	3	6			
.A	12	3	-11	3	2			

LA Galaxy 1 at FC Dallas 1
May 23, 2009 at Pizza Hut Park
Scoring - LA - Donovan (Lewis, Magee) 3'
DAL - Moor (van den Bergh) 31'
Referee: Paul Ward
Attendance: 9,595
Shate Sauce Faule Official

	Shots	Saves	Fouls	Offsides	Corners
LA	20	2	15	2	11
DAL	9	7	10	4	7

May 3	alaxy 1 vs. 30, 2009 a	t The Ho	mé Depo	t Center	0.71
	ig – LA – t Arnaud (G			Kovalenko)	87
	ee: Terry V		pilioza) o	7	
	dance: 19,				
	Shots	Saves	Fouls	Offsides	Corne

	Shots	Saves	Fouls	Offsides	Corners
KC	11	2	14	2	2
LA	13	2	11	1	3

LA Galaxy 2 at Toronto FC 1 June 6, 2009 at BMO Field
Scoring – LA – Gordon (Lewis) 5', Buddle (Gordon) 77' TOR – Dichio (Unassisted) 62'
Referee: Alex Prus
Attendance: 20.753

		Saves	Fouls	Offsides	Corners
LA	8	10	12	1	6
TOR	18	2	9	1	6

TOK	10	 7		U
		alt Lake 2 Home Dep	oot Center	

RSL – Movsisyan (Mathis) Referee: Jasen Anno	13',	Borchers	(Unassis	ted) 5	52
Attendance: 19,718					
Chata Causa	E	de Off	-:4 6		

	Shots		Fouls	Offsides	Corners
RSL	9	5	13	2	4
LA	10	3	9	1	6

LA	10	3	9	1	6
			se Earthq i and Alame		eum

Attend	iance: 17,				
	Shots	Saves	Fouls	Offsides	Corner
LA	7	2	12	2	9
SJ	10	0	14	6	2

LA Galaxy 1 vs. Houston Dynamo 0
June 28, 2009 at The Home Depot Center
Scoring - LA - Dunivant (Magee) 24'
HOU - None
Referee: Michael Kennedy

Attendance: 17,938						
	Shots	Saves	Fouls	Offsides	Corners	
HOU	5	2	11	5	8	
LA	12	3	15	0	4	

LA Galaxy 1 vs. New England Revolution 0
July 4, 2009 at The Home Depot Center
Scoring - LA - Eskandarian (Dunivant) 8'; NE - None
Referee: Mark Geiger

Arrenc	iance: 20,	009			
	Shots	Saves	Fouls	Offsides	Corners
NE	9	5	16	1	9
LA	14	4	21	1	-11

LA Galaxy 1 at Chivas USA 0
July 11, 2009 at The Home Depot Center
Scoring - LA - Buddle (DeLaGarza, Magee) 30'
CHV – None
Potovoo: Dicardo Salazar

Attendance: 23,409						
	Shots	Saves	Fouls	Offsides	Corners	
LA	11	2	17	1	3	
CHV	8	2	18	7	5	

LA Galaxy 3 at New York Red Bulls 1
July 16, 2009 at Giants Stadium
Scoring - LA - Eskandarian (Unassisted) 3', Donovan (Lewis)
31', Lewis (Donovan) 45'
NY - Angel (Penglty Kick) 87'

	e: Shane I Iance: 23.				
	Shots	Saves	Fouls	Offsides	Corners
LA	12	7	15	0	6

LA	12	7	15	0	6					
NY	15	4	- 11	4	7					
LA Galaxy 1 at Kansas City Wizards 1										
					e e e de					
			unity Am		park					
Scorin	g – LA –	Donovai	n (Beckha	m) 33'						
KC - I	Lopez (U	nassisted	1) 26'							
- 1			,							

	e: Terry Vo lance: 11,				
	Shots	Saves	Fouls	Offsides	Corners
LA	9	2	13	2	8

LA Galaxy 2 at New England Revolution 1	
August 8, 2009 at Gillette Stadium	
Searing I.A. Danavan (Unaccisted) 21' Kirovski (Go	-don

2011.57 02
NE – Ralston (Penalty Kick) 83'
THE - Ruiston (Femalty Rick) 05
Referee: Jorge Gonzalez
Referee. Jorge Gonzalez
Attendance: 26.623
Attendance: 20,023

	Shots	Saves	Fouls	Offsides	Corners
LA	12	3	15	2	1
NE	14	5	11	6	1

LA Galaxy 0 vs. Seattle Sounders FC 2
August 15, 2009 at The Home Depot Center
Scoring – LA – None

Scoring – LA – None
SEA - Zakuani (Evans) 22', Montero (Jagua, Vagenas) 54'
Referee: Ricardo Salazar
1

Attendunce. 20,102							
	Shots	Saves	Fouls	Offsides	Corners		
SEA	18	3	12	7	2		
LA	6	5	11	1	2		

LA	6	5	11	1	2	
		t Chicago	Fire 0	ŀ		

August 19, 2009 at TOYOTA Park
Scoring - LA - Magee (Kirovski) 23', Donovan (Magee) 54
CHI - None
Referee: Silviu Petrescu

Attendance: 20,000								
	Shots	Saves	Fouls	Offsides	Corners			
LA	6	0	9	3	4			
CHI	9	3	8	6	7			

LA Galaxy 0 at D.C. United 0
August 22, 2009 at RFK Stadium
Scoring - LA - None; DC - None
Referee: Mark Geiger
Attendance: 22,134
Chata Causa Faula

	Shots	Saves	Fouls	Offsides	Corner
A	10	3	15	0	3
С	13	5	10	8	6

	axy 1 vs.		pot Center	
	j – LA – E		z, Dunivant	80'
Refere	e: Baldon	lo		
Attend	ance: 27, Shot s	Fouls	Offsides	Cor

LA	10	- 3	Ü			
LA G	alaxy 3 vs	. FC Dal	llas 6			
Septe	mber 12,	2009 at	The Hon	ne Depot	Center	
Scorin	ıg – LA –	Own Go	oal (Benite	ez) 26 ⁱ , D	eLaGarza	
(Unas	sisted) 42	2', Buddl	e (Beckho	ım) 90'		
FCD -	van den	Bergh (Unassiste	d) 8', Cui	nningham (H	Harris)
25', N	Carty (Cunning	nam) 71',	Harris (N	(Carty) 82',	Ferreiro

Attendance: 18,148							
	Shots	Saves	Fouls	Offsides	Corners		
FCD	19	5	19	2	8		
1.4	14	4	0	1	0		

Toronto FC 0 2009 at The Home Depot Center Beckham (Birchall) 9', Buddle (Donovan,

Attend	Shots	Saves	Fouls	Offsides	Corners
TFC	9	6	7	7	7
LA	16	1	13	2	2

	nber 26, 2		rew Stad	ium	
Scorin	g – LA – N	None			
CLB -	Gaven (El	(po) 33',	Lenhart (Unassisted)	59'
Refere	e: Terry Vo	aughn			
Attend	lance: 20,	966			
	Shots	Saves	Fouls	Offsides	Corner
1.4	7	2	22	1	1

LA Galaxy 0 at Columbus Crew 2

LA	7	2	23	4	4
CLB	11	3	13	4	4
	axy 1 vs.				

		onovan (pot Center	
CHI - N	lone				
Referee:	: Alex Pro	us			
Attenda	nce: 21,	679			
	Shots	Saves	Fouls	Offsides	Corners
CHI	11	5	6	4	7
LA	12	4	12	1	6

LA Galaxy 0 at Houston Dynamo 0
October 18, 2009 at Robertson Stadium
Scoring – LA – None
HOU - None
Referee: Kevin Stott
Attendance: 29,470

Attendunce. 27,470							
	Shots	Saves	Fouls	Offsides	Corners		
LA	9	4	19	0	1		
HOU	11	3	12	9	8		

LA Galaxy 2 vs. San Jose Earthquakes 0
October 24, 2009 at The Home Depot Center
Scoring - LA - Own Goal (Burling) 24', Donovan (Klein) 77'
SJ – None
Referee: Silviu Petrescu
Attendance: 27 000

Attend					
	Shots	Saves	Fouls	Offsides	Corners
SJ	7	2	12	1	5
LA	9	2	16	4	3







Front Row L-R:

Greg Vanney, David Beckham, Assistant Coach Cobi Jones, Head Coach Rudd Gullit, Assistant General Manager Tom Payne, General Manager Alexi Lalas, Director of Soccer Paul Bravo, Goalkeeper Coach Ian Feuer, Assistant Coach Trevor James, Landon Donovan, Peter Vagenas.

Second Row L-R:

Fitness Coach Chris Neville, Assistant Athletic Trainer Cecelia Gutierrez, Head Athletic Trainer Armando Rivas, Ante Jazic, Chris Klein, Charles Alamo, Steve Cronin, Josh Wicks, Vito Higgins, Carlos Ruiz, Troy Roberts, Equipment Manager Raul Vargas, Equipment Coordinator Jose Vega, Equipment Assistant Igor Pierra.

Third Row L-R:

Chiropractor/Active Release Specialist Shunta Shimizu, Israel Sesay, Bryan Jordan, Josh Tudela, Alvaro Pires, Julian Valentin, Edson Buddle, Abel Xavier, Alan Gordon, Brandon McDonald, Ely Allen, Sean Franklin, Michael Gavin, Mike Randolph, Team Administrator Shant Kasparian.

2008 SEASON

Final Record: 8-13-9, 33 pts. (Sixth, Western Conference)

For the third consecutive season, the Galaxy failed to qualify for the MLS Cup Playoffs, finishing sixth in the Western Conference with a record of 8-13-9, despite scoring an MLS-best 55 goals on the season.

Despite a disappointing 4-0 loss to Colorado in the season opener, the Galaxy had a successful start to their first season under Ruud Gullit. Following their season opening loss, the club quickly found its footing and jumped to the top of the Western Conference standings. From May 18-June 14 the Galaxy won four of five games, scoring three or more goals in each win, to sit three points clear of their conference rivals. However, starting with a 3-3 home draw against Columbus on June 21, the Galaxy would go a club record 12 games (0-6-6) without a win and quickly faded from the postseason picture.

During that streak, on August 12, the club relieved General Manager Alexi Lalas of his responsibilities and Head Coach Ruud Gullit also left the club. A week later Bruce Arena was hired as the seventh coach in club history, bringing 2003 MLS Coach of the Year Dave Sarachan along with him as his Associate Head Coach.

That duo claimed their first win on September 20 with an emphatic 5-2 win over D.C. United, Arena's first club, with Landon Donovan scoring a hat trick and adding an assist. However, that result and a 3-2 win over Colorado in October were the Galaxy's only wins over the final four and a half months of the year and the club finished six points behind the final playoff spot, missing the postseason for the third straight season.

But despite the disappointing results, the 2008 season was full of individual honors for Galaxy players. Landon Donovan won the Budweiser MLS Golden Boot as the league's leading goalscorer with a career-high 20 goals to go along with nine assists. Donovan, who was also named the Galaxy's Most Valuable Player, had six multi-goal games in 2008 and was named the MLS Player of the Month in April and the MLS Player of the Week on four separate occasions. His fellow forward Edson Buddle was third in the league with 15 goals, which were also a career-high for the New York native. Both of those players were named to the MLS All-Star Team, which beat West Ham United 3-2 in Toronto, as was David Beckham who had five goals and a team-best 10 assists in his first full season with the Galaxy.

Sean Franklin, the Galaxy's first round pick in the 2008 MLS SuperDraft, was not named to the All-Star Team, but the Palmdale native did have an immediate impact on his new club. Franklin appeared in 27 games for the Galaxy and was named the club's Defender of the Year. Additionally, Franklin was named the Gatorade MLS Rookie of the Year, making him the first Galaxy player ever to win the award.

DATE	OPPONENT	RESULT	ATT.	W-L-T	POS.	PTS	Galaxy Goals
03/29	at Colorado	L 0-4	18,713	0-1-0	Т3	0	None
04/03	San Jose	W 2-0	27,000	1-1-0	TI	3	Beckham 9', Donovan 37'
04/13	Toronto FC	L 2-3	20,426	1-2-0	5	3	Donovan 43', Donovan 58'
04/19	Houston	T 2-2	23,401	1-2-1	Т3	4	Donovan 67', Donovan 84'
04/26	Chivas USA	W 5-2	27,000	2-2-1	2	7	Donovan 18', Donovan 59', Gordon 76', Donovan 77', Gordon 84'
05/03	at Real Salt Lake	T 2-2	25,571	2-2-2	2	8	Beckham 36', Beckham 40'
05/10	New York	L 1-2	27,000	2-3-2	Т3	8	Gordon 77'
05/18	at FC Dallas	W 5-1	22,331	3-3-2	2	11	Klein 25' Buddle 31', Own Goal 34', Buddle 39', Buddle 85'
05/24	Kansas City	W 3-1	24,176	4-3-2	1	14	Donovan 54' Buddle 74' Beckham 94+
05/31	at Toronto FC	L 0-2	20,096	4-4-2	TI	14	None
06/07	Colorado	W 3-2	25,129	5-4-2	1	17	Pires 4' Buddle 32' Allen 50'
06/14	at San Jose	W 3-0	39,872	6-4-2	1	20	Buddle 6', Buddle 63, Buddle 68'
06/21	Columbus	T 3-3	27,000	6-4-3	1	21	Donovan 4', Buddle 47', Donovan 83'
06/29	at D.C. United	L 1-4	35,979	6-5-3	1	21	Buddle 26'
07/04	New England	L 1-2	27,000	6-6-3	1	21	Beckham 66'
07/10	Chivas USA	T 1-1	27,000	6-6-4	TI	22	Buddle 72'
07/19	at New York	T 2-2	46,754	6-6-5	2	23	Ruiz 29', Donovan 92+
07/27	at FC Dallas	L 0-4	21,020	6-7-5	2	23	None
08/03	at San Jose	L 2-3	26,071	6-8-5	4	23	Donovan 42', Buddle 76'
08/14	at Chivas USA	T 2-2	27,000	6-8-6	4	24	Donovan 8', Gordon 92+
08/21	Chicago	L 0-1	27,000	6-9-6	T4	24	None
08/30	at New England	T 2-2	39,256	6-9-7	T5	25	Donovan 33', Donovan 55'
09/06	Real Salt Lake	T 2-2	27,000	6-9-8	T6	26	Jordan 9', Buddle 69'
09/13	at Kansas City	L 0-2	26,113	6-10-8	7	26	None
09/20	D.C. United	W 5-2	27,000	7-10-8	Т5	29	Donovan 23', Donovan 35', Gordon 38', Vagenas 81', Donovan 92+
09/25	at Chicago	L 1-3	20,156	7-11-8	T6	29	Lewis 35'
10/04	at Columbus	L 0-1	22,685	7-12-8	7	29	None
10/12	Colorado	W 3-2	27,000	8-12-8	6	32	Buddle 36', Own Goal 70', McDonald 80'
10/18	at Houston	L 0-3	30,361	8-13-8	6	32	None
10/26	FC Dallas	T 2-2	27,000	8-13-9	Т6	33	Buddle 21', Donovan 79'

2008 GOALS SCORED TIMELINE

Minute	0-15	16-30	31-45	46-60	61-75	76-90	Total	
Goals	6	6	14	6	8	15	55	

Minute	0-15	16-30	31-45	46-60	61-75	76-90	Total	
Goals	9	7	14	10	13	9	62	

vs. Houston T 2-2 April 19

D - Franklin

D – Vanney M – Beckhar

F - Buddle

M - McDonald

F - Donovan 4, 5

vs. Kansas City W 3-1 May 24

D – Vanney M – Beckham© 4

M - McDonald (Gordon 55')

M – Franchino (Allen 41') F – Buddle 4

F - Donovan 9 (Ruiz 84')

GK – Cronin

D - Klein

M – Pires

at D.C. United

L 1- 4 June 29

GK - Cronin

D - Franklin

D - Xavier

D - Randolph

M - Beckham©

F - Buddle 10

F - Donovan

at San Jose

GK - Cronin

D - Franklin

D - Vanney

M - Vagena M - Allen (Randolph 46')

D - Jazic

L 2-3 August 3

D - Klein (Ruiz 76')

M - Beckham©

M - Donovan 13

M – Allen (Tudela 45')

M - Pires (Gordon 64')

M - Jazic (Franchino 61')

D - Klein

M – Tudela (Xavier 46')

D - Randolph

GK - Cronin

D - Franklin

M – Allen

F - Donovan 2, 3

at FC Dallas W 5-1 May 18 GK – Cronin

D - Klein 1

D - Xavier

D - Vanney

F - Donova

vs. Columbus T 3-3 June 21

GK - Cronin

D - Franklin

D - Xavier

M - Allen

M - Pires

F - Buddle 9

at FC Dallas

L 0-4 July 27

GK - Cronin

D - Dominguez

M - Beckham©

M – Vagenas M – Donovan

F – Buddle F - Ruiz

D - Vanney (Gordon 80')

M - Pires (Franklin 46')

D - Klein

D - Jazic

D - Randolph

M - Beckham©

M - Jazic (Gordon 67')

F - Donovan 10, 11

D - Klein

M - McDonald

F - Buddle 1, 2, 3

D - Randolph

M - McDonald (Vagenas 77')

F – Gordon (Buddle 68')

M - Pires (Roberts 53')

M - Franchino (Tudela 46')

vs. Chivas USA W 5-2 April 26

GK - Cronin

D - Franklin

D - Xavier

D – Vanney M – Beckhan

M - McDonald

F - Buddle (Gordon 71' 1. 2)

F - Donovan 6, 7, 8

M - Randolph

at Toronto FC L 0-2 May 31 GK – Cronin

D – Vanney D – Franklin

D - Klein©

D - Roberts

M – Pires

M - McDonald

M – Franchino

vs. New England

M - Beckham© 5

F - Gordon (Donovan 46')

M - Pires (Gordon 74' 4)

L 1-2 July 4

GK - Cronin

D - Xavier

M - Pires M – Franchino (Ruiz 84') M – Randolph

F - Buddle

at Chivas USA

GK - Cronin

D - Klein D - Franklin

D - Jazic D – Vanney M – Beckham©

T 2-2 August 14

D - Klein D - Franklin


F - Gordon



HISTORY

106





UNF	POS	PLAYER	GP	GS	MIN	G	Α	SHT	SOG	FC	FS	OFF	СК	С	Ε
10	F	Landon Donovan	25	23	2136	20	9	65	40	18	39	15	28	4	0
14	F	Edson Buddle	27	26	2218	15	3	74	38	28	37	30	0	2	0
23	М	David Beckham	25	25	2248	5	10	35	12	14	37	4	69	6	0
21	F	Alan Gordon	26	14	1314	5	7	46	15	38	18	13	0	4	1
7	D	Chris Klein	30	30	2685	1	7	19	6	24	15	0	4	-1	0
8	М	Peter Vagenas	14	-11	933	1	3	7	1	14	19	0	0	3	0
6	М	Eddie Lewis	8	8	711	-1	2	11	8	14	9	4	- 1	2	0
26	М	Ely Allen	12	-11	848	-1	1	15	8	25	11	2	0	2	0
15	М	Alvaro Pires	19	16	1253	1	1	9	3	27	28	0	0	4	1
27	М	Bryan Jordan	8	4	366	1	1	5	4	11	5	2	0	-1	0
32	М	Brandon McDonald	16	10	1036	1	1	12	5	19	11	3	0	4	0
20	F	*Carlos Ruiz	10	3	386	1	0	9	6	7	8	9	0	0	0
4	D	Ante Jazic	15	14	1172	0	3	3	2	15	8	2	0	-1	0
2	D	Mike Randolph	20	15	1468	0	3	13	6	19	19	2	0	2	0
28	D	Sean Franklin	27	26	2385	0	1	12	2	22	15	0	0	3	0
19	М	Josh Tudela	6	3	346	0	1	1	0	7	5	0	0	2	0
3	D	Greg Vanney	25	24	2050	0	1	7	3	27	12	0	6	5	0
17	D	Abel Xavier	10	9	854	0	1	1	1	13	3	0	0	2	1
- 1	GK	Steve Cronin	22	22	1935	0	0	0	0	0	5	0	0	0	0
25	D	Eduardo Dominguez	3	2	155	0	0	0	0	3	2	0	0	0	0
16	М	Joe Franchino (TOT)	16	10	887	0	0	6	0	18	12	1	1	2	0
16	М	Joe Franchino (LA)	15	10	886	0	0	6	0	18	11	1	- 1	2	0
29	D	Michael Gavin	2	1	69	0	0	0	0	0	0	0	0	0	0
18	М	Mike Munoz	1	0	9	0	0	0	0	0	0	0	0	0	0
12	D	Troy Roberts	17	14	1316	0	0	3	1	17	9	0	1	2	0
22	GK	Josh Saunders	3	3	270	0	0	0	0	0	0	0	0	0	0
11	F	Israel Sesay	2	0	5	0	0	0	0	1	0	0	0	0	0
24	D	Julian Valentin	1	1	54	0	0	0	0	0	1	0	0	0	0
31	GK	Josh Wicks	6	5	495	0	0	0	0	0	0	0	0	0	0
34	D	Vardan Adzemian	0	0	0	0	0	0	0	0	0	0	0	0	0
20	М	Jeremy Barlow (TOT)	0	0	0	0	0	0	0	0	0	0	0	0	0
20	М	Jeremy Barlow (LA)	0	0	0	0	0	0	0	0	0	0	0	0	0
30	D	Scott Bolkan	0	0	0	0	0	0	0	0	0	0	0	0	0
		Own-goals received				2									
		Team Totals	30	30	2700	55	55	353	161	381	350	87	110	52	3
		Opponent totals	30	30	2700	62	52	389	187	350	381	107	127	41	5

GAME-WINNING GOALS: Edson Buddle 3, Alan Gordon 2, Brandon McDonald 1, David Beckham 1, Ely Allen 1 GAME-WINNING ASSISTS: Donovan 3, Peter Vagenas 1, Josh Tudela 1, Alan Gordon 1, Edson Buddle 1, David Beckham 1, Alvaro Pires 1

PENALTY KICK GOALS/ATTEMPTS: Landon Donovan 4-4

INDIVIDUAL GOALKEEPING

UNF	POS	GOALKEEPER	GP	GS	MIN	SHTS	SV	GA	GAA	PG	PA	W	L	Т	SO
22	GK	Josh Saunders	3	3	270	13	8	6	2.00	1	1	1	2	0	0
1	GK	Steve Cronin	22	22	1935	141	92	44	2.05	3	3	6	9	6	2
31	GK	Josh Wicks	6	5	495	33	20	12	2.18	0	0	1	2	3	0
		Team totals	30	30	2700	187	120	62	2.07	4	4	8	13	9	2
		Opponent totals	30	30	2700	161	98	55	1.83	4	4	13	8	9	7

^{* =} Ended 2008 season with another club. Only Galaxy statistics listed here.

at Colorado
L 0-4 March 29
GK – Cronin D – Gavin (Roberts 67')
D – Klein
GK – Cronin D – Gavin (Roberts 67') D – Klein D – Vanney D – Xavier (Sent Off 89') M – Allen (Gordon 46') M – Pires M – Vagenas (McDonald 46') E – Berthomo
D – Xavier (Sent Off 89')
M – Allen (Gordon 46')
M – Vagenas (McDonald 46')
F – Beckham© F – Donovan
F – Donovan
F – Ruiz
at Real Salt Lake
at Real Salt Lake T 2-2 May 3 GK — Cronin
GK – Cronin
D – Klein
D – Vannev
D - Roberts
M – Beckham© 2, 3
M – Franchino
M – Randolph
F – Buddle (Gordon 12')
GK – Cronin D – Klein D – Stein D – Franklin D – Vanney D – Roberts M – Beckham© 2, 3 M – Franchino M – McDonald M – Randolph F – Buddle (Gordon 12') F – Donovan
vs. Colorado
vs. Colorado W 3-2 June 7
GK – Cronin
D - Klein
D - Franklin D - Xavier
D – Randolph
M – Beckham©
M – Pires 1
M - Vagenas (Jazic 66') M - Allen 1 (Franchino 65')
F – Buddle 5 (Ruiz 59')
D – Klein D – Franklin D – Xavier D – Randolph M – Beckham© M – Pires 1 M – Vagenas (Jazic 68') M – Allen 1 (Franchino 65') F – Buddle 5 (Ruiz 59') F – Gordon (Sent Off 44')
vs Chivas USA
vs. Chivas USA T 1-1 July 10
GR - Cronin D - Klein D - Roberts D - Vanney D - Jazic (Franchino 35', Ruiz 58')
D - Koberts
D – Jazic (Franchino 35', Ruiz 58')
M – Allen M – Beckham©
M – Beckham©
M – Beckham® M – Vagenas (Pires 84') M – Randolph
F – Buddle 11
F – Buddle 11 F – Donovan
vs. Chicago
L 0-1 August 21
L 0-1 August 21 GK – Cronin
D - Roberts
D – Franklin
D = lazic
M – Klein©
M – Pires (Tudela 50')
GK – Cronin D – Roberts D – Franklin D – Vanney D – Jazic M – Klein© M – Pires (Tudela 50') M – Vagenas M – Allen (Randolph 67') F – Buddle
F – Buddle
F – Buddle F – Gordon (Sesay 86')
,,

at Chicago

GK - Wicks

D - Franklin

D - Roberts

M - Beckham©

M - Donovan

M - Vanney

M - Lewis 1

F - Gordon

F - Buddle

D - Jazic

D - Klein

L 1-3 September 25

D - Klein D - Franklin

M - McDonald

F - Donovan 1

vs. New York L 1-2 May 10

GK – Cronin D - Klein

D - Vanney

M - Beckham@

M - McDonald

F - Donova

F - Gordon 3

at San Jose

GK - Cronin

D - Franklin

D - Xavier

D - Klein

W 3-0 June 14

M - Franchino (Jordan 83')

M - Beckham© (Roberts 88')

M – Allen

D – Vanney D – Randolph (Gavin 86') M – Beckham© 1

M – Pires
M – Tudela M – Jazic
M – Jazic
F – Allen
F – Buddle 6, 7, 8
1 - buddle 0, 7, 0
at New York
T 2-2 July 19
GK – Cronin
D – Klein
D – Roberts
D - Vanney (Gordon 78'
D – Jazic
M – Donovan 12
M - Beckham©
M – Vagenas
M – Pires
F – Ruiz 1
F – Buddle
at New England
T 2-2 August 30
GK – Cronin (Wicks 46')
D – Franklin
D – Klein
D - Roberts
D - Roberts D - Jazic
M – Lewis (Dominguez 8
M - Beckham©
M – Vagenas
M – Vanney (Randolph 6
F – Donovan 15, 16
F – Buddle

at Columbus

D - Franklin

D - Vanney

M - Beckham®

M – Vagenas

M – Lewis

F - Buddle

F - Donovan

D - Klein

L 0-1 October 4

D - Roberts (Gordon 81')

M - Franchino (Jordan 69')

GK - Sounders

	vs. Real Salt Lake
	T 2-2 September 6
	GK – Wicks
	D - Klein©
	D – Franklin
	D - Roberts
	D - Randolph
')	M -Dominguez(McDonald 56'
	M – Tudela (Munoz 81')
	M - Vanney
')	M – Jordan 1
•	F - Buddle 13
	F - Gordon (Sesay 92+)
	vs. Colorado
	W 3-2 October 12
	GK – Saunders
	D – Franklin
	D – Roberts
	D – Vanney
	M - Klein

M - Franchino (Pires 79')

F - Gordon (Donovan 63')

M - Jordan

M - Lewis

F - Buddle 14

	F – Buddle 12
	F - Gordon
	at Kansas City
	L 0-2 September 13
	GK – Wicks
	D - Klein
	D - Roberts
	D – Franklin
	D – Jazic
56')	M - Beckham©
50)	M – Jordan (Gordon
	M – Donovan
	M – Lewis
	M – Vanney
	F – Buddle
	at Houston
	L 0-3 October 18
	GK – Saunders
	D - Klein

D - Franklin

D - Roberts

M - Lewis

F - Donovan ©

F - Buddle

M -Vagenas© (McDonald 38' 1) M - Jordan (Gordon 40')

M - Franchino

D - Vanney (Randolph 46')

M - McDonald (Pires 79')

M – Vagenas
M - Allen (Randolph 82')
F - Buddle (Ruiz 87')
F – Donovan 14
vs. D.C. United
W 5-2 September 20
GK – Wicks
D - Vanney (McDonald 80')
D - Franklin
D - Roberts
D – Jazic (Franchino 87')
M – Beckham©
M – Donovan 17, 18, 19

M - Lewis

M – Klein F – Buddle

F - Gordon 5 (Vagenas 62' 1)



M - Donovan 20 F - Buddle 15 F - Gordon (McDonald 46', Vanney 93+)









LA Galaxy 2 vs. San Jose Earthquakes 0
April 3, 2008 at The Home Depot Center
Scoring – LA – Beckham (Donovan) 9', Donovan (Beckham,
Gordon) 37', SJ – None

Attendance: 27,000									
	Shots	Saves	Fouls	Offsides	Corners				
SJ	3	5	13	3	5				
LA	16	2	9	2	4				

LA Galaxy 2 vs. Toronto FC 3
April 13, 2008 at The Home Depot Center
Scoring – LA – Donovan (Klein) 43', Donovan (Penalty Kick) 58'
TFC – Dichio (Guevara) 42', Smith (Unassisted) 53',
Cunningham (Robert) 88'
Referee: Alex Prus
Attendance: 20 426

	Shots	Saves	Fouls	Offsides	Corners			
TFC	10	4	9	7	3			
LA	15	3	9	3	3			

LA Galaxy 2 vs. Houston Dynamo 2 April 19, 2008 at The Home Depot Center Scoring – LA – Donovan (Beckham) 67', Donovan (Beckham, Klein) 84' HOU - Davis (Caraccio, Mullan) 36', Caraccio (Unassisted) 79'

Attendance: 23,401								
	Shots	Saves	Fouls	Offsides	Corners			
HOU	18	7	14	1	5			

Shots	Saves	Fouls	Offsides	Corners
18	7	14	1	5
19	4	17	2	3
 	-		_	

LA Galaxy 5 vs. Chivas USA 2
April 26, 2008 at The Home Depot Center
Scoring – LA – Donovan (Unassisted) 18', Donovan
(Unassisted) 59', Gordon (Unassisted) 76', Donovan (Gordon,
Vanney) 77', Gordon (Donovan, Beckham) 84'
CHY – Klijestan (Borstein) 38', Razov (Unassisted) 62'
Referee: Jair Marrufo

Attendance: 27,000

	Shots	Saves	Fouls	Offsides	Corners
CHV	17	4	8	5	7
LA	14	4	11	5	1

LA Galaxy 2 at Real Salt Lake 2 May 3, 2008 at Rice-Eccles Stadium Scoring – LA – Beckham (Donovan, Gordon) 36', Beckham (Unassisted) 40'

RSL – Espindola (Morales) 6', Deuchar (Morales) 18' Referee: Kevin Stott

	Shots	Saves	Fouls	Offsides	Corners
LA	13	5	10	3	6
RSL	17	4	8	2	10

LA Galaxy 1 vs. New York Red Bulls 2 May 10, 2008 at The Home Depot Center Scoring – LA – Gordon (Randolph) 77' NY – Borman (Unassisted) 21', Angel (Richards) 78'

Attendance: 27,000								
	Shots	Saves	Fouls	Offsides	Corners			
NY	7	3	14	1	1			
1 4	1.1	2	10	4	-			

LA Galaxy 5 at Dallas FC 1
May 18, 2008 at Pizza Hut Park
Scoring – LA – Klein (McDonald) 25', Buddle (Donovan) 31',
Own Goal (Davino) 34', Buddle (Unassisted) 39', Buddle
(Beckham, Donovan) 85'; DAL – Oduro (Cooper) 54' Referee: Baldomero Toledo

	Shots	Saves	Fouls	Offsides	Corners
LA	15	8	14	3	5
DAL	17	4	13	2	0
				_	

LA Galaxy 3 vs. Kansas City Wizards 1
May 24, 2008 at The Home Depot Center
Scoring - LA - Donovan (Penalty Kick) 54', Buddle (Donovan,
Gordon) 74', Beckham (Unassisted) 94+
KC – Lopez (Unassisted) 40'
Referee: Michael Kennedy
Attendance: 24,176

	Shots	Saves	Fouls	Offsides	Corners
KC	7	6	13	5	3
LA	15	3	19	3	-1

LA Galaxy 0 at Toronto FC 2 May 31, 2008 at BMO Field TFC – James (Ricketts) 48', Cunningham (Unassisted) 64' Referee: Mark Geiger Attendance: 20,096

LA TFC	Shots 4 12	Saves 4	Fouls 12 17	Offsides 7	Corners
	axv 3 vs.	Colorado	.,	° 2	2

June 7, 2008 at The Home Depot Center Scoring – LA – Pires (Unassisted) 4', Buddle (Xavier) 32', Allen (Vagenas, Buddle) 50' COL – Clark (Cummings) 73', Gomez (Unassisted) 82' Referee: Kevin Stott

	Shots	Saves	Fouls	Offsides	Corners
COL	11	1	- 11	4	7
LA	5	2	13	4	2

LA Galaxy 3 at San Jose Earthquakes 0 June 14, 2008 at McAfee Coliseum Scoring – LA – Buddle (Tudela, Beckham) 6', Buddle (Jazic, Allen) 63', Buddle (Randolph, Jazic) 68'; SJ – None Referee: Silviu Petrescu

Attendance: 39,872							
	Shots	Saves	Fouls	Offsides	Corners		
LA	11	1	18	3	4		
SJ	10	2	22	3	4		

LA Galaxy 3 vs. Columbus Crew 3 June 21, 2008 at The Home Depot Center Scoring – LA – Donovan (Unassisted) 4', Buddle (Randolph) 47', Donovan (Penalty Kick) 83'; CLB – Evans (Unassisted) 67', Schelotto (Penalty Kick) 71', Lenhart (Unassisted) 88' Referee: Mark Geiger

Attendance: 27,000							
	Shots	Saves	Fouls	Offsides	Corners		
CLB	18	1	8	3	10		
I A	1.1	1	17	^	1		

CLB LA	18 11	1 4	8 17	3	10
June 2	axy 1 at 1	t RFK Sto	adium	044	

DC - Moreno (Penalty Kick) 6', Emilio (Burch) 37', Gallardo (Emilio, Martinez) 60', Emilio (Fred, Gallardo) 68'

tendance: 35,979								
	Shots	Saves	Fouls	Offsides	Corners			
	10	9	11	4	4			
	22	5	5	3	3			

LA Galaxy 1 vs. New England Revolution 2 July 4, 2008 at The Home Depot Center Scoring - LA - Beckham (Unassisted) 66' NE – Cristman (Unassisted) 33', Cristman (Ralston) 37' Referee: Jorge Gonzalez

ndance: 27,000								
Shots	Saves	Fouls	Offsides	Corners				
11	2	14	1	8				
14	5	15	2	0				

72
es

LA Galaxy 2 at New York Red Bulls 2 July 19, 2008 at Giants Stadium Scoring – LA – Ruiz (Buddle) 29', Donovan (Unassisted) 92+ NY – van den Bergh (Rojas, Stammler) 35', Angel (Rojas) 71'							
Referee:	Baldome	ero Toledo)				
Attenda	nce: 46.7	54					
	Shots		Fouls	Offsides	Corners		
LA		8	8	1	7		
	21	3	17	6	5		
LA Galaxy 0 at FC Dallas 4 July 27, 2008 at Pizza Hut Park Scoring – LA – None FCD – Cooper (Unassisted) 15', Cooper (Oduro) 16', Oduro							

Attendance: 21,020								
	Shots	Saves	Fouls	Offsides	Corners			
LA	11	7	6	1	4			
FCD	25	2	4	2	0			

				Olisiacs	
LA	- 11	7	6	1	4
FCD	25	2	4	2	0

LA Galaxy 2 at San Jose Earthquakes 3 August 3, 2008 at McAfee Coliseum Scoring – LA – Donovan (Beckham, Gordon) 42', Buddle (Gordon) 76'

SJ – Alvarez (Sealy, Huckerby) 8', Huckerby (Denton) 40', Cochrane (Unassisted) 89' Referee: Abbey Okulaja

Atten	aance: ∠o,	U/ I			
	Shots	Saves	Fouls	Offsides	Corners
LA	14	6	11	2	2
SJ	16	5	9	4	8

LA Galaxy 2 at Chivas USA 2 August 14, 2008 at The Home Depot Center Scoring – LA – Donovan (Klein) 8', Gordon (Jazic) 92+ CHV – Harris (Nagamura) 50', Nagamura (Harris) 63' Referee: Alex Prus

Attend	ance: 27,	000			
	Shots	Saves	Fouls	Offsides	Corners
LA	12	6	14	5	4
CHV	12	0	10	2	1

LA Galaxy 0 vs. Chicago Fire 1 August 21, 2008 at The Home Depot Center Scoring — LA — None; CHI — Thorrington (McBride) 65' Referee: Ricardo Salazar Attendance: 27,000

Attendunce. 27,000								
	Shots	Saves	Fouls	Offsides	Corners			
CHI	11	5	11	2	2			
LA	10	5	13	0	4			

LA Galaxy 2 at New England Revolution 2 August 30, 2008 at Gillette Stadium Scoring – LA – Donovan (Vagenas) 33', Donovan (Lewis) 55' NE – Twellman (Smith) 22', Joseph (Parkhurst) 71'

Attendance: 39,256								
	Shots	Saves	Fouls	Offsides	Corners			
LA	8	3	14	3	2			
NE	10	4	16	0	2			

LA Galaxy 2 vs. Real Salt Lake 2 September 6, 2008 at The Home Depot Center Scoring - LA - Jordan (Unassisted) 9', Buddle (Gordon, Jordan) 69'

RSL - Movsisyan (Deuchar, Wingert) 21', Johnson (Movsisyan) 52' Referee: Michael Kennedy

Attenu	ance: Z/,	UUU			
	Shots	Saves	Fouls	Offsides	Corner
RSL	16	2	10	2	3
LA	10	6	13	0	2

LA	10	0	13	U	2	
LA Ga	laxy 0 at	Kansas	City Wiza	rds 2		
Septer	nbér 13,	2008 at	Arrowhea	d Stadiu	m	
	g – LA –					
KC - V	Volff (Arn	aud, Go	mez) 67',	Arnaud	(Espinoza)	69'

Referee: Paul Ward

Attendance: 26,113								
	Shots	Saves	Fouls	Offsides	Corners			
LA	12	4	11	1	4			
KC	12	2	12	3	3			

A G	ilaxy 5 vs.	D.C. Uni	ted Z			
eptei	mbér 20, 2	2008 at T	he Home	Depot Cen	ter	
corin	g – LA – [Donovan ((Klein) 23	3', Donovan	(Beckham) 3	5',
ordo	n (Unassis	sted) 38',	Vagenas	(Donovan)	81', Donovan	
Budd	le, Klein) 9	2+				
C - 1	McTavish (Guerrero) 2', Khui	nalo (Martii	nez) 48'	
efere	e: Terry Vo	aughn				
tten	dance: 27,	000				
	Shots	Saves	Fouls	Offsides	Corners	
C	- 11	7	7	3	5	
Α	17	3	13	5	6	

LA Ga	laxy 1 at (Chicago I	Fire 3		
Septer	nber 25, 2	2008 at T	OYOTA I	Park	
Scoring	g – LA – L	ewis (Kle	in, Dono	van) 35'	
CHI -	Rolfe (Un	assisted)	13', Blan	co (Rolfe) 5	7', Rolfe
(Segar	es, Blanco) 59'			
Refere	e: Alex Pri	us			
Attend	lance: 20,	156			
	Shots	Saves	Fouls	Offsides	Corners
LA	11	4	16	2	6
CHI	10	2	7	4	-

LA Galaxy 0 at Columbus Crew 1
October 4, 2008 at Columbus Crew Stadium
Scoring – LA – None
CLB – Moreno (O'Rourke) 43'
Referee: Jorge Gonzalez
Attendance: 22,685
Shots Saves Fouls Offsides C

LA Galaxy 3 vs. Colorado Rapids 2
October 12, 2008 at The Home Depot Center
Scoring - LA - Buddle (Franklin, Klein) 36', Own Goal
(Ihemelu) 70', McDonald (Pires) 80'
COL - Gibbs (Cooke) 43', McManus (Penalty Kick) 88
Referee: Michael Kennedy
Attendance: 27,000

	Shots	Saves	Fouls	Offsides	Corners
COL	12	2	13	4	4
LA	6	4	8	6	0

	alaxy 0 at					
Octob	er 18, 200	8 at Rob	ertson St	adium		
Scorin	ıg – LA – 1	lone				
HOU	Own Go	al (Jordar	1) 14', De	Rosario (Ur	nassisted) 20	ď,
Ching	(Boswell, .	Jagua) 23	3 ⁱ			
Refere	ee: Mark G	eiger				
Attend	dance: 30,	361				
	Shots	Saves	Fouls	Offsides	Corners	
LA	1.4	2	12	1	7	

LA Galaxy 2 vs. FC Dallas 2
October 26, 2008 at The Home Depot Center
Scoring – LA – Buddle (Beckham, Lewis) 21', Donovan
(Penalty Kick) 79'
FCD - Moor (Serioux) 34', Sikora (Davino) 39'
Referee: Tim Weyland
Attendance: 27,000
Shate Saves Fouls Offsides Corners

HOU

	Shots	Saves	Fouls	Offsides	Corners	
CD	9	3	16	8	5	
A	13	Ō	9	3	6	





EASTERN CONFERENCE	GP	W	L	т	PTS	GF	GA	+/-
Kansas City Wizards	- 11	8	1	2	26	31	13	+18
Toronto FC	- 11	6	4	1	19	14	20	-6
Chicago Fire	12	5	5	2	17	25	22	+3
D.C. United	10	5	4	1	16	19	21	-2
Columbus Crew	- 11	4	5	2	14	13	13	0
New York Red Bulls	12	3	7	2	11	16	23	-7
New England Revolution	- 11	2	7	2	8	12	18	-6
WESTERN CONFERENCE	GP	W	L	т	PTS	GF	GA	+/-
x-Houston Dynamo	12	9	1	2	29	33	15	+18
Real Salt Lake	12	7	3	2	23	31	24	+7
Chivas USA	12	4	5	3	15	19	21	-2
San Jose Earthquakes	12	4	5	3	15	18	22	-4
FC Dallas	12	4	5	3	15	19	24	-5
Colorado Rapids	12	4	6	2	14	16	21	-5
LA Galaxy	12	1	8	3	6	14	23	-9

x – Reserve Division Champions based on points per game

2011 LA GALAXY RESERVE LEAGUE RESULTS

DAY	DATE	OPPONENT	RESULT	GOALSCORERS
Sunday	March 30	at Colorado Rapids	1-1 T	Jordan
Friday	April 4	vs. San Jose Earthquakes	1-2 L	Buddle
Sunday	April 20	vs. Houston Dynamo	1-2 L	Jordan
Sunday	May 4	at Real Salt Lake	2-5 L	Jordan, Tudela
Friday	July 11	vs. Chivas USA	5-3 W	Gordon (2), Ruiz (2), Sesay
Monday	July 28	at FC Dallas	2-2 T	Jordan, Gordon
Sunday	August 3	at San Jose Earthquakes	0-1 L	<u> </u>
Sunday	September 28	at Chivas USA	1-2 L	Sesay
Sunday	October 12	vs. Colorado Rapids	0-1 L	_ ^
Wednesday	October 15	vs. Real Salt Lake	0-0 T	_
Saturday	October 18	at Houston Dynamo	1-2 L	Own Goal
Sunday	October 26	vs. FC Dallas	0.2 1	_

POS	PLAYER	GP	GS	MIN	G	Α	С	E
FWD	Bryan Jordan	7	7	585	4	0	2	0
FWD	Alan Gordon	3	3	245	3	1	1	0
FWD	Carlos Ruiz*	2	2	180	2	2	0	0
FWD	Israel Sesay	12	12	1055	2	2	1	0
MID	Josh Tudela	11	11	900	1	2	2	0
FWD	Edson Buddle	2	2	180	1	0	0	0
MID	Ely Allen	8	5	562	0	1	2	0
MID	Rodrigo Lopez (G)	1	1	90	0	1	0	0
MID	Mike Munoz	10	6	596	0	1	0	0
DEF	Mike Randolph	7	7	516	0	1	0	0
MID	Peter Vagenas	5	5	287	0	1	0	0
MID	Vardan Adzemian	6	6	540	0	0	2	0
GK	Charles Alamo	1	0	34	0	0	0	0
MID	Jeremy Barlow	4	1	153	0	0	0	0
DEF	Scott Bolkan	2	1	108	0	0	0	0
FWD	Tristan Bowen (G)	4	3	257	0	0	0	0
DEF	Taylor Canel (G)	1	1	90	0	0	0	0
DEF	Dan Cerwinske (G)	1	1	90	0	0	0	0
GK	Steve Cronin	4	1	225	0	0	0	0
DEF	Eduardo Dominguez	4	3	311	0	0	0	0
DEF	Greg Folk (G)	3	3	270	0	0	0	0
MID	Joe Franchino	1	1	45	0	0	0	0
DEF	Sean Franklin	1	1	90	0	0	0	0
DEF	Michael Gavin	11	7	696	0	0	3	0
MID	Leonard Griffin (G)	4	2	254	0	0	1	0
GK	Vito Higgins*	1	0	45	0	0	0	0
DEF	Ante Jazic	3	1	135	0	0	0	0
GK	Jordan King (G)	1	1	90	0	0	0	0
MID	Brandon McDonald	4	3	298	0	0	0	0
MID	Brandon Owens (G)	3	2	183	0	0	0	0
MID	Raul Palomares (G)	7	4	373	0	0	0	0
MID	Alvaro Pires	7	5	387	0	0	0	1
DEF	Troy Roberts	4	4	360	0	0	2	0
GK	Josh Saunders	1	1	90	0	0	0	0
DEF	Julian Valentin	10	10	900	0	0	1	0
GK	Josh Wicks	9	9	630	0	0	1	0
	Team Totals	12	12	1080	14	12	18	1

GAME-WINNING GOALS: Alan Gordon (1)
GAME-WINNING ASSISTS: Carlos Ruiz (1)

PENALTY KICK GOALS/ATTEMPTS: Edson Buddle 1-1, Bryan Jordan 1-1, Carlos Ruiz 1-1

INDIVIDUAL GOALKEEPING

POS	GOALKEEPER	GP	GS	MIN	GA	GAA	PG	PA	W	L	т	SO
DEF	Eduardo Dominguez	1	0	11	0	0.00	0	0	0	0	0	0
GK	Josh Wicks	9	9	630	12	1.70	3	3	0	3	2	0
GK	Steve Cronin	4	1	225	5	2.00	0	0	0	3	- 1	1
GK	Josh Saunders	1	1	90	2	2.00	0	0	0	-1	0	0
GK	Charles Alamo	1	0	34	1	2.65	0	0	0	- 1	0	0
GK	Jordan King (G)	1	1	90	3	3.00	1	1	1	0	0	0
	Team totals	12	12	1080	23	1 92	4	4	1	8	3	1

(G) - Guest Player







Front Row L-R:

Carlos Pavon, Kyle Martino, Peter Vagenas, Landon Donovan, Steve Cronin, Joe Cannon, Lance Friesz, Cobi Jones, David Beckham, Ante Jazic, Chris Klein.

Second Row L-R:

Josh Tudela, Team Administrator Anthony Garcia, Assistant Athletic Trainer Cecelia Gutierrez, Head Athletic Trainer Ivan Pierra, President and General Manager Alexi Lalas, Assistant Coach Trevor James, Head Coach Frank Yallop, Assistant Coach Paul Bravo, Assistant General Manager Tom Payne, Equipment Manager Raul Vargas, Equipment Coordinator Jose Vega, Equipment Assistant Igor Pierra, Mike Randolph.

Third Row L-R:

Edson Buddle, Kelly Gray, Troy Roberts, Ty Harden, Kyle Veris, Abel Xavier, Alan Gordon, Quavas Kirk, Kevin Harmse, Gavin Glinton, Mike Caso, Chris Albriaht.

2007 SEASON

Final Record: 9-14-7, 34 pts. (Fifth, Western Conference)

For the second consecutive season, the Galaxy failed to qualify for the MLS Cup Playoffs, finishing fifth in the Western Conference with a record of 9-14-7.

The year began with a bang for LA as the club announced the signing of David Beckham in early January, making him the club's first-ever Designated Player. The England international agreed to join the club after the completion of his season with Real Madrid, meaning that he would miss the first half of his new club's season.

The Galaxy's schedule was weighed heavily toward the back end of the season, giving the club the opportunity to have Beckham in the lineup for more than half the season, but also creating a heavy schedule from mid-July on through the end of the campaign. The schedule had definite effects over the first three months of the season as LA, despite strong showings from Landon Donovan, who again led the team in scoring, Kyle Martino, Joe Cannon and rookie Ty Harden, stood at just 3-5-4 and had been knocked out of the U.S. Open Cup by the July All-Star break.

A July 21 friendly against Chelsea saw Beckham make his LA debut, but the team continued to struggle, despite drawing massive crowds in every market to which they traveled, and sat in last place in the Western Conference heading into mid-September when the tide began to turn.

Following a 2-2 draw at Real Salt Lake on Sept. 19, the Galaxy won five straight, with Gavin Glinton, Chris Klein, Edson Buddle, Carlos Pavon, Kyle Martino and Troy Roberts all scoring huge goals for the club to give the Galaxy a chance at postseason qualification. A draw with New York in the regular season home finale meant that Frank Yallop's squad would need a win in Chicago on the season's final day to reach the postseason. However, despite a spirited performance, the Fire grabbed a late goal to win 1-0 and end the Galaxy's 2007 campaign.

The Galaxy also took fans on a wild and memorable ride in the inaugural SuperLiga tournament, which pitted four MLS teams against their Mexican counterparts. Wins over Pachuca and FC Dallas, in a thrilling 6-5 encounter, saw the Galaxy win their group and set up a semifinal matchup with D.C. United. David Beckham scored his first-ever goal for the Galaxy, beating Troy Perkins with a freekick from 25 yards out, and then set up Landon Donovan to seal the win and set up a SuperLiga Final meeting with Pachuca. A first half own goal and an injury to Beckham could have been enough to kill off LA, but the players kept fighting and grabbed an equalizer with the final kick of regulation, as Chris Klein scored with an acrobatic overhead kick, sending the match to extra time. The Galaxy had the better of the play in the extra session but could not conjure up a winner, sending the match to penalties where Pachuca eventually came out victorious, winning 4-3 to win SuperLiga.

The 2007 season will also be remembered as the final season in the long and illustrious playing career of Cobi Jones. A true Galaxy legend, Jones retired after the 2007 season as the club's all-time leader in every statistical category for the club. The 37-year old reminded fans just how good he is with a series of sensational showings, perhaps none greater than his two-goal performance off the bench to earn LA a 2-2 draw with the Kansas City Wizards on July 7 after falling behind 2-0 early in the second half.

DATE	OPPONENT	RESULT	ATT.	W-L-T	POS.	PTS	Galaxy Goals
04/08	at Houston	T 0-0	16,404	0-0-1	Т3	1	None
04/12	FC Dallas	L 1-2	23,596	0-1-1	T4	1	Findley 86'
04/28	Chivas USA	W 3-1	27,000	1-1-1	ТЗ	4	Donovan 8', Harmse 17', Jones 7
05/12	New England	L 2-3	22,715	1-2-1	T5	4	Martino 14', Marshall 84'
05/20	at Chivas USA	T 1-1	27,000	1-2-2	5	5	Donovan 50'
05/26	at Colorado	L 0-1	18,458	1-3-2	5	5	None
06/02	D.C. United	T 0-0	21,069	1-3-3	T5	6	None
06/09	at FC Dallas	L 1-3	14,640	1-4-3	T5	6	Findley 41'
06/17	Real Salt Lake	W 3-2	19,225	2-4-3	5	9	Jaqua 3', Buddle 25', Jones 65'
06/23	Columbus	L 2-3	20,109	2-5-3	T5	9	Glinton 66', Buddle 91+
07/04	Chicago	W 2-0	24,333	3-5-3	5	12	Donovan 16', Donovan 87'
07/07	Kansas City	T 2-2	22,637	3-5-4	5	13	Jones 61', Jones 75'
08/05	at Toronto FC	T 0-0	20,522	3-5-5	5	14	None
08/09	at D.C. United	L 0-1	46,686	3-6-5	5	14	None
08/12	at New England	L 0-1	35,402	3-7-5	5	14	None
08/18	at New York	L 4-5	66,237	3-8-5	5	14	Pavon 6', Pavon 8', Donovan 71', Buddle 82'
08/23	Chivas USA	L 0-3	27,000	3-9-5	5	14	None
08/26	at Colorado	L 0-3	18,086	3-10-5	5	14	None
09/01	Real Salt Lake	L 1-2	27,000	3-11-5	6	14	Gordon 6'
09/08	Colorado	W 3-1	22,881	4-11-5	6	17	Gordon 46', Buddle 63', Martino 70'
09/13	at Chivas USA	L 0-3	23,328	4-12-5	6	17	None
09/16	Houston	L 1-3	25,217	4-13-5	6	17	Gordon 26'
09/19	at Real Salt Lake	T 2-2	24,633	4-13-6	6	18	Donovan 79', Glinton 85'
09/23	FC Dallas	W 2-1	27,000	5-13-6	6	21	Donovan 25', Klein 72'
09/27	at Kansas City	W 1-0	32,867	6-13-6	5	24	Glinton 80'
09/30	at Columbus	W 2-1	24,300	7-13-6	5	27	Roberts 13', Martino 16'
10/07	at Houston	W 2-1	30,588	8-13-6	5	30	Pavon 45', Glinton 77'
10/13	Toronto FC	W 2-1	27,000	9-13-6	4	33	Donovan 56', Buddle 78'
10/18	New York	T 1-1	27,000	9-13-7	5	34	Roberts 15'
10/21	at Chicago	L 0-1	21,374	9-14-7	5	34	None

2007 GOALS SCORED TIMELINE

Minute	0-15	16-30	31-45	46-60	61-75	76-90	Total	
Goals	8	6	2	3	8	11	38	

Minute	0-15	16-30	31-45	46-60	61-75	76-90	Total	
Goals	5	7	6	11	10	9	48	



114



at Chivas USA T 1-1 May 20

D - Harden

M - Martino

vs. Columbus L 2-3 June 23

GK - Cannon D - Kirk (Vagenas 46')

D - Xavier

D - Harden

M - Harmse

M - Martino

M - Iones©

F - Buddle 2

at New England L 0-1 August 12 GK – Cannon

D - Klein

D – Randolph M - Vagenas

M - Harmse

M - Donovan

F - Buddle

M - Kirk (Glinton 46')

D - Jazic

D – Albright (Sturgis 15') D – Marshall

M – Jones (Findley 63')

F - Jaqua (Quaranta 81')

D - Veris (Roberts 52')

F - Jagua (Glinton 55' 1)

F - Donovan© 2

STATISTICS (9-14-7, 34 pts.)

UNF	POS	PLAYER	GP	GS	MIN	G	Α	SHT	SOG	FC	FS	OFF	СК	С	E
10	F	Landon Donovan	25	24	2191	8	13	44	20	19	40	11	80	3	0
14	F	Edson Buddle (TOT)	26	15	1251	5	2	47	23	29	21	19	2	3	0
14	F	Edson Buddle (LA)	16	10	770	5	0	38	17	17	16	13	2	2	0
13	М	Cobi Jones	25	19	1679	4	5	19	12	9	26	7	-1	0	0
9	F	Gavin Glinton	19	3	711	4	0	19	12	7	20	5	0	0	0
18	М	Kyle Martino	26	25	1928	3	1	29	10	36	43	9	17	6	2
21	F	Alan Gordon	14	-11	828	3	0	19	8	22	17	11	0	-1	0
20	F	Carlos Pavon	18	10	978	3	0	29	10	6	21	24	-1	0	0
7	М	Chris Klein (TOT)	32	32	2880	2	4	40	16	23	20	8	9	1	0
7	M	Chris Klein (LA)	21	21	1890	-1	3	18	6	15	14	4	8	0	0
20	F	*Robbie Findley	9	3	379	2	0	11	5	8	10	4	0	0	0
12	D	Troy Roberts	16	12	1140	2	0	4	2	25	11	1	0	3	1
6	М	Kevin Harmse	17	13	1171	-1	0	6	3	22	15	0	0	6	1
- 11	F	*Nate Jaqua	10	9	770	-1	0	23	8	19	17	3	0	3	0
14	D	*Tyrone Marshall	8	8	719	1	0	1	1	12	5	0	0	1	1
8	М	Peter Vagenas	24	20	1786	0	5	13	3	25	21	0	0	2	0
23	М	David Beckham	5	2	252	0	2	8	0	2	7	0	20	0	0
22	М	Kelly Gray (TOT)	15	13	1195	0	1	14	4	9	5	1	1	1	0
22	M-D	Kelly Gray (LA)	6	5	463	0	0	4	0	5	1	0	-1	1	0
2	D	Mike Randolph	19	15	1451	0	1	1	0	7	18	0	0	3	0
19	М	Josh Tudela	9	9	779	0	1	3	2	15	6	0	0	2	0
16	D	Kyle Veris	8	6	542	0	1	6	2	8	4	0	0	3	0
17	D	Abel Xavier	10	10	900	0	1	4	0	7	10	0	0	3	0
5	D	Chris Albright	5	5	375	0	0	9	3	7	5	0	0	1	0
- 1	GK	Joe Cannon	29	29	2610	0	0	0	0	2	5	0	0	1	0
27	F	Mike Caso	- 1	1	45	0	0	0	0	0	0	0	0	0	0
0	GK	Steve Cronin	- 1	1	90	0	0	0	0	0	0	0	0	0	0
3	D	Ty Harden	24	24	2086	0	0	1	1	27	9	0	0	4	0
4	D	Ante Jazic	18	16	1397	0	0	0	0	17	12	2	0	2	0
15	D	Quavas Kirk	- 11	5	438	0	0	1	0	4	3	1	0	0	0
25	М	*Santino Quaranta	6	3	218	0	0	2	1	2	2	0	7	0	0
7	D	Ian Russell	3	3	193	0	0	0	0	3	0	1	0	0	0
11	F	Israel Sesay	1	0	1	0	0	0	0	0	0	0	0	0	0
24	М	*Nathan Sturgis	9	8	773	0	0	3	1	6	7	0	0	1	0
		Team Totals	30	30	2700	38	33	315	127	354	385	96	137	48	5
		Opponent totals	30	30	2700	48	45	388	179	385	354	89	184	46	7

GAME-WINNING GOALS: Gavin Glinton 2, Edson Buddle 2, Kyle Martino 1, Chris Klein 1, Cobi Jones 1, Kevin Harmse 1,

GAME-WINNING ASSISTS: Cobi Jones 3, Landon Donovan 3, Kyle Veris 1, Peter Vagenas 1, Josh Tudela 1, Mike Randolph 1, Kyle Martino 1, Chris Klein 1

PENALTY KICK GOALS/ATTEMPTS: Landon Donovan 5-6, Kyle Martino 0-1

INDIVIDUAL GOALKEEPING

UNF	POS	GOALKEEPER	GP	GS	MIN	SHTS	SV	GA	GAA	PG	PA	W	L	т	SO
- 1	GK	Joe Cannon	29	29	2610	171	119	46	1.59	4	5	9	13	7	5
0	GK	Steve Cronin	1	1	90	8	6	2	2.00	0	0	0	1	0	0
		Team totals	30	30	2700	179	125	48	1.60	4	5	9	14	7	5
		Opponent totals	30	30	2700	127	81	38	1 27	5	7	14	9	7	10

^{* =} Ended 2007 season with another club. Only Galaxy statistics listed here.

at Houston T 0-0 April 8 GK – Cannon D – Russell (Quaranta 7: D – Marshall D – Harden D – Jazic M – Sturgis M – Albright M – Martino M – Jones (Findley 60') F – Donovan® F – Jaqua
et Colorado L 0-1 May 26 GK – Cannon D – Sturgis D – Marshall D – Harden D – Jazic M – Harmse M – Vagenas (Findley 75 M – Martino (Sent Off 2 M – Jaqua F – Donovan® F – Quaranta (Jones 46)
vs. Chicago W 2-0 July 4 GK – Cannon D – Klein D – Klein D – Xavier D – Harden D – Jazic M – Gray M – Vagenas M – Macrtino (Kirk 90') M – Jones (Pavon 56') F – Donovan® 3,4 F – Buddle (Glinton 73')
at New York L 4-5 August 18 GK – Cannon D – Klein D – Jazic (Glinton 17', B D – Harden D – Randolph M – Harmse M – Beckham® M – Martino M – Donovan 5 F – Pavon 1,2 F – Gordon (Veris 60')
at Chivas USA L 0-3 September 13 GK – Cannon D – Klein D – Skarin D – Narin D – Randolph M – Vagenas M – Martino (Sesay 89') M – Jones (Roberts 58') M – Donovarn© F – Pavon (Glinton 66') F – Gordon
.01.1

	D - F D - F D - F M - V M - I F - G F - G
71')	at H W 2- GK - D - F D - F D - S M - S M - S M - S F - C

at Columbus W 2-1 September 30

M - Martino 3 (Harmse

F - Gordon (Glinton 19')

M - Jones (Jazic 88')

GK - Cannon

D - Roberts 1

D - Randolph

M – Vagenas

F - Donovan©

M - Tudela

D - Harden

D - Klein

D – Russell (Randolph 70') D – Marshall	D – Sturgis D – Marshall (Sent Off 89')
D – Marshall	D – Marshall (Sent Off 89')
D – Veris	D – Veris D – Harden M – Vagenas M – Quaranta (Randolph 8 M – Martino
D - Vers D - Harden M - Sturgis M - Vagenas M - Quaranta (Findley 57') M - Jones F - Donovan©	D – Harden
M – Sturgis	M – Vagenas
M – Vagenas	M – Quaranta (Randolph 8
M – Quaranta (Findley 57')	M - Martino
M – Jones	
F – Donovan© F – Jaqua	F – Findley 2
F – Jaqua	F – Findley 2 F – Jaqua (Kirk 72')
vs. Kansas City	at Toronto FC
T 2-2 July 7	T 0-0 August 5
vs. Kansas City T 2-2 July 7 GK – Cannon D – Klein D – Xavier	GK – Cannon
D – Klein	D – Roberts (Martino 47') D – Xavier
D – Xavier	D – Xavier
D – Harden	D – Harden D – Jazic M – Gray M – Harmse (Kirk 70')
D – Jazic	D – Jazic
M – Gray	M – Gray
M – Vagenas	M – Harmse (Kirk 70')
M - Martino	M – Vagenas M – Klein
F – Donovan©	M – Klein
F – Pavon (Glinton 74')	M – Donovan© F – Gordon (Pavon 64')
D - Aover D - Harden D - Jazie M - Gray M - Vagenas M - Martino F - Donovan® F - Pavon (Glinton 74') F - Buddle (Jones 55' 3, 4)	F – Gordon (Pavon 64')
vs. Chivas USA	at Colorado
L 0-3 August 23	L 0-3 August 26
GK – Cannon	GK – Cannon©
D - Klein D - Xavier D - Veris D - Randolph	GR - Cannons D - Klein D - Roberts D - Veris D - Rondolph M - Tudela M - Caso (Vagenas 46') M - Martino (Jones 66') M - Glinton
D – Xavier	D – Roberts
D – Veris	D – Veris
D – Randolph	D – Randolph
	M – Tudela
M – Beckham©	M – Caso (Vagenas 46')
M – Martino (Gordon 72') M – Jones (Donovan 59')	M – Martino (Jones 66')
M – Jones (Donovan 59')	M – Glinton
F – Pavon	i – Gordon
F – Buddle (Roberts 46')	F – Buddle (Kirk 46')
vs. Houston	at Real Salt Lake
L 1-3 September 16	T 2-2 September 19
GK – Cannon D – Klein D – Roberts	GK – Cannon D – Klein D – Roberts
D – Klein	D – Klein
D – Roberts	D – Roberts
D – Harden	D – Harden
D – Randolph	D – Randolph
M – Vagenas (Pavon 79')	M – Gray
M - Vagenas (Pavon 79') M - Martino M - Jones M - Donovan©	M - Gray M - Tudela M - Martino (Kirk 68') M - Donovan© 6
M – Jones	M – Martino (Kirk 68')
M – Donovan©	M – Donovan© 6
F – Glinton (Gray 64') F – Gordon 3 (Buddle 69')	F – Buddle (Glinton 46' 2) F – Pavon
F – Gordon 3 (Buddle 69')	F – Pavon
at Houston	vs. Toronto FC
W 2-1 October 7	W 2-1 October 13
GK – Cannon	GK – Cannon
GK – Cannon D – Klein	GK – Cannon D – Klein D – Roberts
D – Roberts	D – Roberts
D - Harden (Randolph 26')	D – Jazic D – Randolph
D – Jazic	D – Randolph
M – Vagenas (Harmse 71')	M – Vagenas (Harmse 69')
M – Tudela	M – Vagenas (Harmse 69') M – Tudela (Buddle 77' 5)
M – Martino (Glinton 46' 4)	M – Martino (Glinton 53')
M - lones	M - lones

vs. FC Dallas L 1-2 April 12

D - Marshall

D - Harden

F - Donovan©

vs. D.C. United T 0-0 June 2

GK - Cannon

M – Jones

F - Donovan@

F - Payon 3

F – Jaqua

D - Russell (Harmse 46')

M – Sturgis (Randolph 81')
M – Albright
M – Martino

M - Jones (Findley 58' 1)

nta 78')

dley 75') Off 25')

es 46')

17'. Buddle 76' 3)

vs. Chivas USA W 3-1 April 28

D - Marshall

D - Harden

F - Donovan© 1

F – Jaqua

at FC Dallas L 1-3 June 9

GK - Cannor

M – Harmse 1 (Kirk 75') M – Martino (Jones 66' 1) F – Findley (Vagenas 61')

ranta (Randolph 82')

vs. New England L 2-3 May 12

D – Albright D – Marshall 1

F - Donovan©

M – Sturgis (Quaranta 77')

M – Vagenas (Jaqua 57') M – Martino 1

F - Findley (Jones 63')

vs. Real Salt Lake W 3-2 June 17

GK - Cannon

D - Veris

D - Harden

M - Sturgis

M – Jones© 2

at D.C. United L 0-1 August 9

GK - Cannon

M - Gray (Pavon 77')

M - Martino (Sent Off 67')

M - Kirk (Beckham 72')

F – Donovan© F – Buddle (Gordon 62')

M - Kirk (Pavon 65') M - Jones (Glinton 86')

F - Donovan© 7

vs. New York T 1-1 October 18

GK - Cannon

D - Roberts 2

D - Randolph

M - Tudela

M - Jones

F - Donovan©

M - Vagenas (Beckham 68')

M - Martino (Glinton 57')

F - Pavon (Buddle 64')

D - Klein

D - Jazic

F - Gordon

D - Klein D - Xavier D - Harden

D - Jazic

M - Harmse

M – Vagenas (Roberts 91+) M – Martino

F – Buddle 1 (Findley 62') F – Jaqua 1 (Glinton 79')

D - Harden

r – Gordon
F - Buddle (Kirk 46')
at Real Salt Lake
T 2-2 September 19
GK – Cannon
D - Klein
D - Roberts
D - Harden
D – Randolph
M – Gray
M – Tudela
M - Martino (Kirk 68')
M - Donovan© 6
F - Buddle (Glinton 46)
F - Payon
r – Pavon
vs. Toronto FC
W 2-1 October 13
GK - Cannon
D – Klein
D – Roberts
D – Jazic

F - Donovan© 8

F - Payon

rs. Real Salt Lake	vs. Colorado
_ 1-2 September 1	W 3-1 September 9
GK – Cronin	GK – Cannon
D – Klein	D – Klein
D – Roberts (Sent Off 77')	D – Xavier
O – Xavier	D - Harden (Veris 80')
D – Randolph	D - Randolph
M – Vagenas (Glinton 88')	M – Vagenas
M – Harmse	M – Harmse
M – Martino (Jones 65')	M – Martino 2
M – Donovan©	M – Jones©
- Buddle (Pavon 70')	F - Buddle 4 (Pavon 64')
- Gordon 1	F - Gordon 2 (Glinton 57')
rs. FC Dallas	at Kansas City
W 2-1 September 23	W 1-0 September 27
GK – Cannon	GK – Cannon
D – Klein 1	D – Klein
O – Roberts	D - Roberts
D – Harden	D – Harden
D – Randolph	D – Randolph
M – Harmse (Vagenas 67')	M – Vagenas
M = Tudela	M - Tudela

GK – Cannon
D – Klein
D - Roberts
D – Harden
D - Randolph
M – Vagenas
M – Tudela
M – Martino (Jazic 62')
M – Jones (Glinton 71' 3)
F – Donovan©
F – Gordon (Payon 77')
i – Gordon (ravon 77)
at Chicago
L 0-1 October 21
GK – Cannon
D – Klein
D – Roberts
D – Jazic
D – Randolph
M – Vagenas (Beckham 58')
M – Tudela (Gordon 72')
M – Jones
M – Donovan©
F – Glinton (Buddle 61')
F – Pavon









Attendance: 16.404					
	Shots	Saves	Fouls	Offsides	Corners
LA	- 11	4	16	0	4
HOU	11	4	13	2	2

I A Go	laxy 1 vs.	FC Dalla	٠,2		
	2, 2007 c			t Center	
	g – LA – F				
				per (Nunez) 43'
Refere	e: Terry V	aughn			
Attend	lance: 23,	596			
	Shots	Saves	Fouls	Offsides	Corne

FCD	Shots 8			Offsides 3	Corners 2
LA	15	2	13	1	11

April 28, 2007 at The Home Depot Center
Scoring – LA – Donovan (Unassisted) 8', Harmse (Donovan)
17', Jones (Donovan) 78'; CHV - Suarez (Merlin, Mendoza) 63'
Referee: Jair Marrufo
Attendance: 27 000

	Shots		Fouls	Offsides	Corners
CHV	16	4	13	2	9
LA	11	5	15	3	7

LA Guiday 2 vs. New Eligidila Revolution 5
May 12, 2007 at The Home Depot Center
Scoring - LA - Martino (Vagenas, Donovan) 14', Marshall
(Donovan) 84'; NE - Cristman (Ralston, Dorman) 47',
Twellman (Unassisted) 52', Twellman (Noonan, Joseph) 85'
Referee: Brian Hall
A44

Attenuance. 22,713						
	Shots	Saves	Fouls	Offsides	Corners	
NE	15	4	10	1	8	
LA	- 11	4	11	2	6	

LA	11	4	11	2	6
LA (Galaxy 1 at	Chivas	USA 1		

LA Galaxy I at Chivas USA I
May 20, 2007 at The Home Depot Center
Scoring – LA – Donovan (Unassisted) 50'
CHV - Galindo (Razov, Kljestan) 35'
Referee: Abbey Okulaja

	Shots	Saves	Fouls	Offsides	Corners	
LA	7	3	16	1	1	
CHV	10	2	12	4	5	

CHV	10	2	12	4	5	
LACO		Colonia	la Danida			

Scoring – LA – None; COL		Mastroeni) 71'
Referee: Baldomero Toledo		
Attendance: 18,458		
		C

	Shots	Saves	Fouls	Offsides	Corners
LA	5	4	- 11	1	1
COL	14	4	14	5	2

LA Galaxy V vs. D.C. United V	
June 2, 2007 at The Home Depot Center	
Scoring - LA - None; DC - None	
Referee: Ricardo Salazar	

Attend	iance: ZI,	009			
	Shots	Saves	Fouls	Offsides	Corners
DC	17	1	9	6	7
LA	9	5	7	6	3

L	A Galaxy 1 at FC Dallas 3
Jı	une 9, 2007 at Pizza Hut Park
S	coring – LA – Findley (Unassisted) 41'
F	CD - Toja (Thompson, Ricchetti) 24', Thompson (Penalty
K	ick) 53', Moor (McCarty) 73'
R	eferee: Jair Marrufo

Attend	ance: 14,	040			
	Shots	Saves	Fouls	Offsides	Corners
.A	13	3	12	1	5
CD	10	2	12	6	4

June 1 Scoring Jones (RSL – (Refere	(Martino,	t The Ho aqua (Un Veris) 65' (Unassist ieiger	me Depo assisted) ;	ot Center 3', Buddle Brown (Adi	` '	
DCI		Saves	Fouls 18	Offsides	Corners	

LA Galaxy 2 vs. Columbus Crew 3	
June 23, 2007 at The Home Depot Center	
Scoring - LA - Glinton (Jones, Klein) 66', Buddle	
(Unassisted) 91+	
CLB - Marshall (Schelotto) 15', Grabavoy (Gaven, Or	ughton
58', Moreno (Gaven) 84'	

Refere	oreno (Ga e: Michae	I Kenned	y			
Attend	lance: 20,	109				
	Shots	Saves	Fouls	Offsides	Corners	
CLB	10	4	14	3	6	

LA Galaxy 2 vs. Chicago Fire 0
July 4, 2007 at The Home Depot Center
Scoring - LA - Donovan (Penalty Kick) 16', Donovan
(Penalty Kick) 87'
CHI – None
Poforce: Brian Hall

Attend	ance: 24,	333			
	Shots	Saves	Fouls	Offsides	Corners
CHI	2	6	- 11	3	5
LA	14	0	12	5	4

LA Galaxy 2 vs. Kansas City Wizards 2
July 7, 2007 at The Home Depot Center
Scoring - LA - Jones (Unassisted) 61', Jones (Donovan) 75'
KC - Movsisyan (Jewsbury) 47', Arnaud (Unassisted) 51'
Referee: Richard Heron
4 1 00 (07

Attendo	Attendance: 22,037					
	Shots	Saves	Fouls	Offsides	Corners	
LA	8	1	18	0	4	
KC	14	2	12	5	4	

KC	14	2	12	
LA Ga	laxy 0 at	Toronto	FC 0	
August	5, 2007	at BM	O Field	
Scoring	j – LA –	None		
TFC -	None			
Doforo	a. Mai.	cia Nav	~~~	

Attenuance, 20,322					
	Shots	Saves	Fouls	Offsides	Corners
LA	2	5	19	4	2
TFC	14	1	15	4	11

LA Galaxy 0 at D.C. United 1
August 9, 2007 at RFK Stadium
Scoring – LA – None;
DC – Emilio (Burch) 27'
Referee: Jair Marrufo
A., 1 4/ /O/

Attendance: 40,000						
	Shots	Saves	Fouls	Offsides	Corners	
LA	10	4	8	0	1	
DC	17	2	12	1	9	

LA Galaxy 0 at New England 1
August 12, 2007 at Gillette Stadiun
Scoring – LA – None;
NE - Twellman (Unassisted) 55'
Referee: Abbey Okulaja
Attendance: 35,402
Shote Saves Fouls

	Shots	Saves	Fouls	Offsides	Corners
LA	13	5	10	3	6
NE	17	4	10	3	7

August	LA Galaxy 4 at New York Red Bulls 5 August 18, 2007 at Giants Stadium Scoring – LA – Pavon (Beckham) 6', Pavon (Beckham) 8',								
				Unassisted					
				(Unassisted)					
				den Bergh)					
(Unassis		47, Aitiu	ore (vari	den bergin	70, Aligei				
	Kevin St	ott							
	nce: 66,2								
			Fouls	Offsides	Corners				
LA	21	10	9	2	8				
NY	21	1	19	4	4				
August : Scoring CHV - C Galindo Referee:	23, 2007 - LA - N Galindo (l (Mendozo : Terry Va nce: 27,0	one Jnassiste a, Kljestar ughn 100	ome Dep d) 58', n) 69', Me		stan, Nunez) 88'				
CHV	Shots	Saves	Fouls 13						
LA	15 7	1	10	3	5				
LA	<i>'</i>	′	10	3	· ·				
LA Galaxy 0 at Colorado Rapids 3 August 26, 2007 at Dick's Sporting Goods Park Scoring – LA – None;									
		ovski, Ball							
			ke (Unas	sisted) 43'					
	Brian Ho								
Attenda	nce: 18,0 Shot s		E. J.	011.1	•				
LA	5	Javes 1	Fouls 7	Offsides	Corners				

	Shots	Saves	Fouls	Offsides	Corners
LA	5	1	7	1	3
COL	7	1	14	1	13

LA Galaxy 1 vs. Real Salt Lake 2
September 1, 2007 at The Home Depot Center
Scoring – LA – Gordon (Donovan, Vagenas) 6'
RSL - Findley (Williams) 67', Pope (Unassisted) 71'
Referee: Abbey Okulaja
Attendance: 27,000
Share Same Field Official Com-

	Shots	Saves	Fouls	Offsides	Corners
RSL	13	4	10	4	5
LA	16	6	11	5	8

LA Galaxy 3 vs. Colorado Rapids 1
September 8, 2007 at The Home Depot Center
Scoring - LA - Gordon (Vagenas) 46', Buddle (Jones,
Vagenas) 63', Martino (Klein, Jones) 70';
COL - Ballouchy (Unassisted) 89'
Referee: Richard Salazer

,	Shots		Fouls	Offsides	Corners
COL	17	4	12	6	8
LA	12	4	-11	7	4

Septem	axy 0 at 0 ber 13, 2 1 – LA – N	007 at T		Depot Cen	ter
CHV -	Razov (Va	ughn) 23	3',		
				nassisted) 9	1+
Referee	e: Alex Pro	us			
Attend	ance: 23,	328			
		Saves	Fouls	Offsides	Cor

LA Galaxy 1 vs. Houston Dynamo 3
September 16, 2007 at The Home Depot Center
Scoring – LA – Gordon (Donovan) 26';
HOU - Cochrane (Robinson, Mulrooney) 21', De Rosario
(Penalty Kick) 47', Clark (Ching) 73'
Referee: Brian Hall

Attend	ance: 25,	21/			
	Shots	Saves	Fouls	Offsides	Corners
HOU	9	3	15	1	4
LA	11	1	17	0	2

Septe	alaxy 2 at 1 mber 19, 2 ng – LA – I	2007 at R	ice-Eccle		inton (Donovan)
85' R	SL - Talley	(Penalty	Kick) 56',	Morales (U	Inassisted) 86'
Refer	ee: Terry Ý	aughn			
Atten	dance: 24,	633			
	Shots	Saves	Fouls	Offsides	Corners
1 /	0	6	12	6	2

LA Galaxy 2 vs. FC Dallas 1
September 23, 2007 at The Home Depot Center
Scoring - LA - Donovan (Penalty Kick) 25', Klein (Jones,
Tudela) 72' FCD – McCarty (C. Gbandi) 11'
Referee: Michael Kennedy

Arrena	ance: Z/,	UUU			
	Shots	Saves	Fouls	Offsides	Corners
FCD	10	2	9	0	7
LA	11	3	9	4	1

LA Galaxy 1 at Kansas City Wizards 0
September 27, 2007 at Arrowhead Stadium
Scoring - LA - Glinton (Randolph) 80' KC - None
Referee: Baldomero Toledo
Attendance: 32.867

orners	ides	Offside	Fouls	Saves	Shots	
		2	6	2	3	LA
		3	9	0	10	KC
		3	9	0	10	KC

LA Guiday 2 di Columbus Crew i
September 30, 2007 at Columbus Crew Stadium
Scoring – LA – Roberts (Unassisted) 13', Martino
(Unassisted) 16' CLB - Moreno (Herron, Oughton) 2
Referee: Kevin Stott
Attendance: 24,300

	Shots	Saves	Fouls	Offsides	Corners
LA	8	5	15	2	0
CLB	15	0	16	2	8

LA Galaxy 2 at Houston Dynamo I
October 7, 2007 at Robertson Stadium
Scoring - LA - Pavon (Donovan) 46+, Glinton (Jones
Donovan) 77'
HOU - Jagua (Nawenya, Waibel) 21'
Referee: Abbey Okulaja
Attendance: 30,588
Shots Saves Fouls Offsides Corne

	Shots	Saves	Fouls	Offsides	Corners
LA	10	2	9	2	1
HOU	10	5	12	4	7

LA Guiday 2 vs. Ididitio i C i
October 13, 2007 at The Home Depot Center
Scoring - LA - Donovan (Penalty Kick) 56',
Buddle (Klein, Donovan) 78'
TFC - Samuel (Pozniak) 68'
Referee: Terry Vaughn
A., 1 07 000

Attenu	Shots		Fouls	Offsides	Corners		
TFC	9	4	9	2	5		
LA	0	5	5	11	2		

	Galaxy 1 vs.				
Oct	ober 18, 200	7 at The	Home D	epot Center	
Sco	ring – LA – F	Roberts (D	onovan,	Vagenas) 1	5';
NY	- Altidore (v	an den B	ergh, And	gel) 16'	
Refe	eree: Kevin S	tott		•	
Atte	endance: 27.	000			
	Shots	Saves	Fouls	Offsides	C

Attend	Shots		Fouls	Offsides	Corners		
NY	13	4	12	3	6		
LA	12	3	9	8	11		

LA Galaxy 0 at 0									
October 21, 200	October 21, 2007 at TOYOTA Park								
Scoring - LA - N	lone								
CHI - Thorringto	on (Carr,	Blanco) 9	3+						
Referee: Alex Pri	us	,							
Attendance: 21,3	374								
	Saves	Fouls	Offsides						



Corners







RESERVE STANDINGS	GP	W	L	T	PTS	GF	GA	+/-
Colorado Rapids	10	7	0	3	24	22	8	+14
Chivas USA	11	6	3	2	20	25	23	+2
New England Revolution	12	6	4	2	20	20	14	+6
Kansas City Wizards	12	6	5	1	19	22	19	+3
D.C. United	12	4	3	5	17	16	12	+4
FC Dallas	12	4	4	4	16	17	18	-15
Columbus Crew	11	4	4	3	15	17	14	+3
New York Red Bulls	9	5	4	0	15	14	15	-1
Real Salt Lake	11	5	6	0	15	19	17	+2
Toronto FC	12	3	5	4	13	14	19	-5
Houston Dynamo	12	3	6	3	12	16	21	-5
Chicago Fire	11	2	6	3	9	12	19	-7
LA Galaxy	11	2	7	2	8	14	29	-15

2007 LA GALAXY RESERVE LEAGUE RESULTS

DAY	DATE	OPPONENT	RESULT	GOALSCORERS
Sunday	March 13	vs. New England Revolution	2-1 W	Quaranta (2)
Monday	May 21	at Chivas USA	3-4 L	Quaranta, Canal, Caso
Sunday	May 27	at Colorado Rapids	0-3 L	_
Sunday	June 3	vs. D.C. United	1-1 T	Findley
Sunday	July 8	vs. Kansas City Wizards	2-3 L	Glinton (2)
Sunday	September 2	vs. Real Salt Lake	4-2 W	Glinton (2), Schulte, Caso
Sunday	September 9	vs. Colorado Rapids	0-4 L	_
Sunday	September 23	vs. FC Dallas	0-0 T	_
Sunday	September 30	at Columbus Crew	0-5 L	_
Sunday	October 7	at Houston Dynamo	2-5 L	Bravo, Caso
Sunday	October 14	vs. Toronto FC	0-1 L	_

POS	PLAYER	GP	GS	MIN	G	Α	С	E
FWD	Gavin Glinton	4	4	350	4	0	0	0
MID	Santino Quaranta	3	2	162	3	0	0	0
FWD	Mike Caso	- 11	- 11	963	3	1	7	0
MID	Johnny Bravo (G)	9	8	718	1	1	2	0
MID	Taylor Canel (G)	- 11	10	945	1	0	1	0
FWD	Robbie Findley	4	1	196	1	0	1	0
DEF	Mark Schulte (G)	2	2	180	1	0	0	0
FWD	Israel Sesay	6	6	540	0	2	0	0
MID	Eric Denton (G)	2	2	180	0	1	1	0
GK	Lance Friesz	10	9	810	0	1	0	0
MID	Kyle Martino	1	1	58	0	1	1	0
MID	Quavas Kirk	5	3	273	0	1	0	0
MID	Josh Tudela	7	7	630	0	1	1	0
FWD	Jason Boyce (G)	2	1	77	0	0	1	0
FWD	Edson Buddle	2	2	109	0	0	0	0
GK	Steve Cronin	7	3	294	0	0	0	0
DEF	Cameron Dunn (G)	5	5	450	0	0	1	0
DEF	Omar Elminoufi (G)	2	2	180	0	0	0	0
MID	Josh Gardner (G)	2	2	180	0	0	0	0
FWD	Alan Gordon	1	1	90	0	0	1	0
DEF	Ty Harden	1	0	7	0	0	0	0
MID	Kevin Harmse	1	1	45	0	0	0	0
DEF	Ante Jazic	2	2	106	0	0	0	0
DEF	Gordon Kljestan (G)	6	6	513	0	0	0	0
MID	Wilmer Lopez (G)	6	4	444	0	0	0	0
DEF	Kevin Murray (G)	1	0	45	0	0	0	0
DEF	Andy O'Shay (G)	4	4	360	0	0	0	0
MID	Dan Paladini (G)	1	1	90	0	0	0	0
DEF	Mike Randolph	5	5	450	0	0	0	0
DEF	Troy Roberts	2	2	180	0	0	0	0
DEF	Ian Russell	3	3	250	0	0	1	0
MID	Nathan Sturgis	1	0	13	0	0	0	0
FWD	Matt Taylor (G)	1	1	90	0	0	0	0
DEF	Kyle Veris	8	8	640	0	0	2	0
DEF	Brent Whitfield (G)	3	3	212	0	0	1	0
	Team Totals	11	11	990	14	9	21	0

GAME-WINNING GOALS: Santino Quaranta (1); Gavin Glinton (1)
GAME-WINNING ASSISTS: Mike Caso (1), Lance Friesz (1); Israel Sesay (1)
PENALTY KICK GOALS/ATTEMPTS: Santino Quaranta 1-1

INDIVIDUAL GOALKEEPING

POS	GOALKEEPER	GP	GS	MIN	GA	GAA	PG	PA	W	L	т	SO
GK	Lance Friesz	10	9	754	22	2.63	0	0	2	5	2	1
GK	Steve Cronin	5	2	236	7	2.67	0	- 1	0	2	0	0
	Team totals	11	11	990	29	2.64	0	1	2	7	2	1

(G) - Guest Player







Front Row L-R:

HISTORY

Second Row L-R:

Steve Cronin, Landon Donovan, Peter Vagenas, Kyle Martino, Ante Jazic, Josh Gardner President and General Manager Alexi Lalas, Equipment Manager Raul Vargas, Head Athletic Trainer Ivan Pierra, Goalkeeper Coach Tim Hanley, Assistant Coach Trevor James, Head Coach Frank Yallop, Assistant Coach Paul Bravo, Team Administrator Anthony Garcia, Equipment Coordinator Jose Vega,

Third Row L-R:

Mike Randolph, Stefani Miglioranzi, Gavin Glinton, Tyrone Marshall, Alan Gordon, Kyle Veris, Troy Roberts, Ugo Ihemelu, Mike Enfield, Josh Hansen.

2006 SEASON

Final Record: 11-15-6, 39 pts. (Fifth, Western Conference)

Equipment Assistant Igor Pierra.

The LA Galaxy finished the 2006 regular season as the fifth place team in Major League Soccer's Western Conference, ending the season with an 11-15-6 record and collecting 39 points. For the first time in club history, the Galaxy did not qualify for the MLS Playoffs, snapping the longest playoff streak in League history at ten seasons (1996-2005).

The year began with tragedy with the passing of the club's President and General Manager Doug Hamilton as he returned from Costa Rica after seeing the club play in the CONCACAF Champions' Cup. Just how much he meant to the Galaxy organization might not be as easy to understand. Hamilton was the architect of the Galaxy's two MLS Cups. A perennial candidate for MLS' Executive of the Year -- and the person for whom the league award is now named -- Hamilton played an integral part in bringing veteran players like Tyrone Marshall, Chris Albright and Landon Donovan to the Southland. His impact on the team -- and the void he left -- was immeasurable at the start of the '06 campaign.

Knowing that no one person could fill Hamilton's shoes, AEG's first step was to announce Alexi Lalas as the President and General Manager of the club. Lalas, who played for the Galaxy from 2001-2003, returned to the club as their top executive to oversee all business and soccer operations. He had spent the last year as President and General Manager of the New York Red Bulls (formerly the MetroStars) after serving as General Manager of the San Jose Earthquakes from 2004-2005. In addition, AEG promoted Tom Payne to Assistant General Manager to help oversee the business operations for the team.

On the field, Los Angeles opened the season looking to defend their 2005 MLS Cup championship, but a 1-0 loss to the New England Revolution foreshadowed the struggles to come as the club posted a 2-2-1 record over the first five games of the year. The season continued to slip away as the club went on a six-game losing streak, falling to last place in the conference with a 2-8-1 record.

On June 6, the Galaxy announced that head coach Steve Sampson had been relieved of his duties. A day later, the club introduced Canadian National Team and former San Jose Earthquakes head coach Frank Yallop as the club's new head coach, whose job would be to turn around the struggling side.

With Yallop at the helm, the Galaxy slowly began to respond going 0-2-2 in his first four games before stringing together the club's first three-game winning streak of the season. The team gained momentum and fought to make the playoffs, but a home-andaway series with FC Dallas to end the season proved too much as the teams split the two games, knocking L.A. out of the playoffs for the first time ever.

At The Home Depot Center, Los Angeles finished with the eleventh-best home record in MLS at 6-6-4. On the road, the Galaxy recorded the third-best record in the league with a 5-9-2 mark. The Galaxy posted a 7-10-3 record against fellow Western Division foes and a 4-5-3 record against teams outside its division.

Los Angeles led the league in attendance for the fourth consecutive time and seventh overall (1996, 1998, 2000, 2003, 2004, 2005, and 2006). The club welcomed 333,016 fans to the The Home Depot Center for an average of 20,814 per game, including three sellouts (4/1, 9/30 and 10/14). In addition, LA defeated the Houston Dynamo, 1-0, in front 70,550 at Reliant Stadium in a double header that also featured FC Barcelona (Spain) versus Club America (Mexico).

DATE	OPPONENT	RESULT	ATT.	W-L-T	POS.	PTS	Galaxy Goals
04/01	New England	L 0-1	27,000	0-1-0	T2	0	None
04/08	Chicago	T 1-1	19,107	0-1-1	5	1	Albright 78'
04/15	at Chivas USA	W 2-1	27,000	1-1-1	T2	4	Glen 84', Glen 93+
04/22	Columbus	L 0-1	19,666	1-2-1	Т3	4	None
04/29	at Real Salt Lake	W 3-2	16,427	2-2-1	3	7	Donovan 11', Jones 26', Gomez 60'
05/06	at New England	L 0-4	11,419	2-3-1	Т3	7	None
05/10	at FC Dallas	L 0-1	14,234	2-4-1	Т3	7	None
05/13	Real Salt Lake	L 0-3	19,127	2-5-1	Т3	7	None
05/20	Colorado	L 0-1	19,713	2-6-1	T4	7	None
05/31	at Colorado	L 0-1	6,819	2-7-1	T5	7	None
06/03	at Houston	L 1-2	14,215	2-8-1	6	7	Wolyniec 45'
06/08	Chivas USA	L 1-2	18,260	2-9-1	6	7	Gomez 27'
06/11	D.C. United	T 1-1	17,538	2-9-2	6	8	Jones 88'
06/17	at New York	L 1-2	10,207	2-10-2	6	8	Gomez 25'
06/24	Houston	T 0-0	17,485	2-10-3	6	9	None
07/01	at Kansas City	W 2-0	21,936	3-10-3	T5	12	Donovan 36', Donovan 91+
07/04	New York	W 1-0	23,027	4-10-3	5	15	Donovan 65'
07/08	Real Salt Lake	W 2-0	16,369	5-10-3	5	18	Gomez 47', Gardner 50'
07/15	at Chivas USA	T 0-0	20,820	5-10-4	5	19	None
07/22	at Columbus	T 1-1	16,942	5-10-5	5	20	Vagenas 14'
08/09	at Houston	W 1-0	70,550	6-10-5	T5	23	Quaranta 69'
08/12	at Colorado	L 0-1	10,820	6-11-5	T5	23	None
08/20	FC Dallas	W 2-0	21,967	7-11-5	6	26	Donovan 26', Quaranta 45'
08/26	at D.C. United	W 5-2	24,159	8-11-5	Т5	29	Gordon 4', Albright 47', Donovan 66', Own Goal 71', Donovan 92+
08/30	at Real Salt Lake	L 0-1	14,451	8-12-5	6	29	None
09/02	Kansas City	W 2-1	18,763	9-12-5	T5	32	Gordon 47', Gordon 56'
09/10	Houston	L 1-2	20,145	9-13-5	6	32	Donovan 29'
09/16	Colorado	T 0-0	20,849	9-13-6	6	33	None
09/23	at Chicago	L 1-2	18,371	9-14-6	6	33	Donovan 78'
09/30	Chivas USA	W 3-0	27,000	10-14-6	6	36	Vagenas 29', Jones 67', Gordon 80'
10/07	at FC Dallas	L 1-2	20,500	10-15-6	6	36	Donovan 71'
10/14	FC Dallas	W 5-2	27,000	11-15-6	5	39	Donovan 25', Gomez 35', Donovan 38', Jones 52', Quaranta 79'

2006 GOALS SCORED TIMELINE

Minute	0-15	16-30	31-45	46-60	61-75	76-90	Total	
Goals	3	7	5	7	6	9	37	

2006 GOALS ALLOWED TIMELINE

Minute	0-15	16-30	31-45	46-60	61-75	76-90	Total	
Goals	8	10	4	5	4	6	37	



121

urch 80')





UNF	POS	PLAYER	GP	GS	MIN	G	Α	SHT	SOG	FC	FS	OFF	СК	С	Ε
10	F	Landon Donovan	24	24	2147	12	8	44	28	34	44	8	97	3	0
7	F	Herculez Gomez	30	19	1802	5	3	55	26	43	46	20	13	5	0
13	М	Cobi Jones	27	18	1710	4	4	14	6	9	32	6	9	0	0
21	F	Alan Gordon	17	-11	1021	4	2	38	20	33	16	18	0	1	0
25	F	Santino Quaranta (TOT)	16	10	837	3	0	15	5	7	13	3	3	2	0
25	F	Santino Quaranta (LA)	12	10	772	3	0	14	4	7	10	2	0	2	0
5	D	Chris Albright	23	23	2036	2	5	18	5	43	24	0	0	5	0
8	М	Peter Vagenas	25	24	2046	2	5	15	5	33	31	1	1	3	0
26	F	Cornell Glen (TOT)	5	3	248	2	0	7	5	8	6	3	0	2	0
26	F	*Cornell Glen	4	3	235	2	0	7	5	7	6	2	0	2	0
6	М	Josh Gardner	18	12	1058	1	3	13	5	22	17	4	8	3	0
18	М	Kyle Martino (TOT)	15	10	955	1	1	17	8	12	32	3	2	2	0
18	М	Kyle Martino (LA)	9	6	555	0	1	7	4	7	22	1	0	1	0
27	F	*John Wolyniec	10	8	651	1	0	17	9	-11	7	10	0	1	0
17	М	Paulo Nagamura	29	26	2372	0	4	30	9	48	51	2	0	5	0
23	М	Quavas Kirk	22	10	993	0	2	10	2	14	20	2	0	0	0
2	D	*Todd Dunivant	13	13	1133	0	1	6	5	12	9	2	14	2	0
12	D	Troy Roberts	14	10	892	0	1	3	1	12	6	0	0	2	0
3	D	Benjamin Benditson	1	1	85	0	0	0	0	0	1	0	0	0	0
25	F	*Marc Burch	3	0	27	0	0	0	0	0	1	0	0	0	0
- 1	GK	Steve Cronin	4	4	360	0	0	0	0	0	0	0	0	0	0
20	F	Ednaldo da Conceicao	1	0	19	0	0	1	0	0	0	0	0	0	0
30	F	Thiago	3	0	46	0	0	2	1	2	3	0	0	0	0
19	F	Michael Enfield	5	1	126	0	0	2	0	0	0	2	0	0	0
- 11	F	Gavin Glinton	- 1	0	26	0	0	1	1	-1	1	0	0	0	0
11	М	*Ned Grabavoy	7	2	350	0	0	7	2	7	5	0	0	0	0
22	GK	Kevin Hartman	28	28	2520	0	0	0	0	0	6	0	0	1	0
15	D	Ugo Ihemelu	29	29	2610	0	0	0	0	64	52	0	0	8	0
4	D	Ante Jazic	- 11	-11	990	0	0	3	0	6	14	2	0	-1	0
14	D	Tyrone Marshall	25	25	2149	0	0	13	3	53	16	1	0	7	0
3	М	Stefani Miglioranzi	3	0	25	0	0	0	0	0	0	0	0	0	0
18	F	*Joseph Ngwenya	2	1	123	0	0	2	0	1	3	2	0	0	0
4	М	*Marcelo Saragosa	10	10	822	0	0	5	2	35	15	0	0	4	0
24	M	Nathan Sturgis	15	15	1247	0	0	1	0	15	21	0	0	0	0
16	D	Kyle Veris	10	8	732	0	0	7	1	13	5	1	0	-1	0
		Own-goals received				1									
		Team Totals	32	32	2880	37	39	335	144	532	501	86	142	57	0
		Opponent totals	32	32	2880	37	42	332	136	510	529	118	140	68	4

GAME-WINNING GOALS: Landon Donovan 5, Herculez Gomez 2, Peter Vagenas 1, Santino Quaranta 1, Alan Gordon 1, Cornell Glen 1

GAME-WINNING ASSISTS: Landon Donovan 3, Peter Vagenas 2, Troy Roberts 1, Paulo Nagamura 1, Cobi Jones 1, Alan Gordon 1, Herculez Gomez 1, Chris Albright 1

PENALTY KICK GOALS/ATTEMPTS: Landon Donovan 1-1

INDIVIDUAL GOALKEEPING

122

UNF	POS	GOALKEEPER	GP	GS	MIN	SHTS	SV	GA	GAA	PG	PA	W	L	т	SO
22	GK	Kevin Hartman	28	28	2520	120	88	32	1.14	2	3	10	12	6	9
1	GK	Steve Cronin	4	4	360	16	-11	5	1.25	0	0	1	3	0	0
		Team totals	32	32	2880	136	99	37	1.16	2	3	11	15	6	9
		Opponent totals	32	32	2880	144	106	37	1.16	1	1	15	-11	6	12

^{* =} Played with other teams in 2006. Only Los Angeles Galaxy statistics listed here

at New England L 0-1 April 1 GK – Hartman D – Albright D – Internetu D – Marshall D – Sturgis (Noldo 71') M – Gardner (Grobavoy 62 M – Saragosa (Nagamura M – Vagenas® F – Donovan F – Gomez
et New England L 0.4 May 6 GK – Hartman D – Dunivant D – Ihemelu D – Marshall (Ngwenya 46 D – Veris M – Albright M – Nagamura M – Saragosa M – Jones (Thiago 76') F – Gomez F – Donovan® (Grabavoy 2
at Houston L 1-2 June 3 GK – Hartman D – Dunivant D – Ihermelu D – Strugis M – Gornez M – Martino M – Martino M – Gornez M – Martino M – Gornez F – Gordon (Kirk 81') F – Wolyniec 1
et Kansas City W 2-0 July 1 GK – Hartman D – Albright D – Ihernelu D – Marshall D – Roberts M – Gardner (Burch 83') M – Kirk M – Sturgis M – Vagenas F – Donovan© 2, 3 F – Gomez (Wolyneic 71')
at Houston W 1-0 August 9 GK - Hortman D - Albright D - Ihemelu D - Jozie D - Roberts M - Gardner (Quaranta 58 M - Kirk (Gordon 84') M - Nagamura M - Vagenas F - Donovan® F - Gomez (Jones 59')
vs. Kansas City W 2-1 September 2 GK – Hartman D – Albright

at New England L 0-1 April 1 GK – Hartman D – Albright D – Ihermelu D – Marshall D – Sturgis (Naldo 71') M – Gardner (Grabavoy 6: M – Jones M – Saragosa (Nagamura M – Vagenas® F – Donovan F – Gomez
at New England L 0-4 May 6 GK – Hortman D – Dunivant D – Ihemelu D – Veris H – Albright M – Albright M – Nagamura M – Saragosa M – Jones (Thiago 76') F – Gomez F – Donovan® (Grabavoy
at Houston L 1-2 June 3 GK – Hartman D – Dunivant D – Ibnemelu D – Marshall© (Roberts 8 D – Sturgis M – Gomez M – Martino M – Nagamura M – Sargosa F – Gordon (Kirk 81') F – Wolyniec 1
at Kansas City W 2-0 July 1 GK – Hartman D – Albright D – Ihernelu D – Marshall D – Roberts M – Gardner (Burch 83') M – Kirk M – Sturgis M – Vagenas F – Donovan© 2, 3 F – Gomez (Wolyneic 71')
at Houston W 1-0 August 9 GK – Hartman D – Albright D – Ihemelu D – Jazic D – Roberts M – Gardner (Quaranta 5 M – Kirk (Gordon 84') M – Nagamura M – Vagenas F – Donovan® F – Gomez (Jones 59')
vs. Kansas City W 2-1 September 2 GK – Hartman D – Albright D – Jazic D – Marshall D – Strugis (Veris 46') M – Jones M – Nagamura M – Quaranta (Kirk 58') M – Vagenas F – Donovan® F – Gordon 2, 3
at FC Dallas L 1-2 October 7 GK – Hartman D – Albright D – Ihemelu D – Jazic D – Marshall (Glinton 64') M – Jones (Kirk 59') M – Nagamura

M - Nagamura M - Vagenas F - Donovan© 10

vs. Chivas USA L 1-2 June 8 GK – Hartman D – Dunivant D – Ibnemelu D – Marshall® D – Sturgis M – Gardner (Kirk 68') M – Martino M – Saragosa M – Saragosa F – Gomez 2 F – Wolyniec (Gordon 63')
vs. New York W 1-0 July 4 GK – Hortman D – Albright D – Ihemelu D – Marshall D – Roberts M – Gardner (Jones 73') M – Kirk M – Sturgis M – Vagenas F – Donovan© 4 F – Gomez (Wolyneic 89')
at Colorado L 0-1 August 12 GK – Hartman D – Albright D – Ihemelu D – Jaric D – Roberts M – Jones (Martino 63') M – Kirk (Gordon 71') M – Nagamura M – Vagenas F – Donovan© F – Gomez (Quaranta 57')
vs. Houston L.1-2 September 10 GK – Hortman D – Albright D – Ilhemelu D – Jazie D – Marshall M – Jones M – Quaranta M – Quaranta M – Quaranta M – Vagenas (Gomez 68') F – Donovan⊕ 8 F – Gordon
vs. FC Dallas W 5-2 October 14 GK - Hartman D - Albright D - Ihemelu D - Jazic D - Veris M - Donovan® 11, 12 M - Nagamura M - Vagenas 3 F - Gomez 5 (Martino 81') F - Jones 4 F - Quaranta 6 (Kirk 81')
LAXY • LA

M – Gardner
M – Jones (Grabavoy 60')
M – Nagamura
M – Vagenas© (Glen 76')
F – Donovan
F – Gomez

D – Dunivant (Thiago 78') D – Ihemelu

amura 57')

oberts 88')

at Chivas USA W 2-1 April 15 GK – Hartman	vs. Columbus L 0-1 April 22 GK – Hartman	at Real Salt Lake W 3-2 April 29 GK – Cronin D – Albright D – Dunivant
GK – Hartman	GK – Hartman	GK – Cronin
D – Albright D – Dunivant	D - Albright	D – Albright
D – Ihemelu	D – Dunivant D – Ihemelu	D – Dunivant D – Ihemelu
D - Ihemelu D - Marshall (Roberts 63') M - Grabavoy M - Jones (Gomez 65') M - Macamura (Gordon 75')	D – Roberts	D – Veris
M – Grabavoy	M – Grabavoy (Enfield 89')	M – Nagamura
M – Nagamura (Gardner 75') M – Vagenas©	M – Nagamura (Gomez 66')	M – Vagenas© (Jones 10
M – Vagenas©	D – Dunivant D – Ilhemelu D – Roberts M – Grabavoy (Enfield 89') M – Jones (Gardner 75') M – Nagamura (Gomez 66') M – Vagenas® F – Donovan	D - Dunivant D - Ihemelu D - Veris M - Nagamura M - Saragosa M - Vagenas© (Jones 10' F - Donovan 1
F – Donovan F – Glen 1, 2	F – Donovan F – Glen	F – Glen (Grabavoy 41', B F – Gomez 1
vs. Real Salt Lake L 0-3 May 13 GK – Hartman	vs. Colorado L 0-1 May 20 GK – Cronin	at Colorado L 0-1 May 31 GK – Cronin
GK – Hartman	GK – Cronin	GK – Cronin
	D - Dunivant (Gordon 65')	D – Ihemelu D – Marshall© D – Veris (Gardner 52')
D – Ibemelu D – Marshall D – Veris M – Jones M – Martino	D - Ihemelu	D - Marshall© D Vovis (Gardner 52)
D – Warshall D – Veris	D – Warshall D – Veris	
M – Jones	M – Nagamura	M – Gomez M – Martino M – Nagamura M – Saragosa F – Gordon (Enfield 60')
M – Martino	M – Saragosa (Gomez 46')	M – Martino
M - Nagamura M - Vagenas® (Thiago 76')	M – Vagenas© F – Jones	M – Nagamura M – Saragosa
M – Nagamura M – Vagenas© (Thiago 76') F – Enfield (Gardner 57')	F – Martino	F – Gordon (Enfield 60')
F – Wolyniec	D – Dunivant (Gordon 65') D – Ihemelu D – Marshall D – Varis M – Nagamura M – Saragosa (Gomez 46') M – Vagenas® F – Jones F – Martino F – Wolyniec	F – Wolyniec
vs. D.C. United	at New York	vs. Houston
T 1-1 June 11 GK – Hartman	L 1-2 June 17	T 0-0 June 24
GK – Hartman	L 1-2 June 17 GK – Hartman D – Dunivant D – Ihemelu	GK - Hartman
D - Dunivant	D – Dunivant	D - Albright (Roberts 62')
D - Ihemelu D - Marshall© D - Sturgis	D – Marshall© (Roberts 93+)	D – Albright (Roberts 62) D – Ihemelu D – Marshall© D – Sturgis M – Gardner M – Kirk (Jones 62') M – Nagamura
D – Sturgis	D – Marshall© (Roberts 93+) D – Sturgis	D – Sturgis
M – Gardner (Kirk 80') M – Martino (Gordon 46') M – Nagamura	M – Gardner (Enfield 64') M – Kirk M – Nagamura M – Saragosa E – Gomer 3	M – Gardner
M = Nagamura	M = Nagamura	M - Kirk (Jones 62) M - Nagamura
M – Saragosa	M – Saragosa	
F – Gomez F – Wolyniec (Jones 67'2)	F – Gomez 3 F – Wolyniec (Gordon 67')	F – Gomez F – Wolyniec (Vagenas 74
F – Wolyniec (Jones 67'2)	F – Wolyniec (Gordon 67')	F – Wolyniec (Vagenas 74
at Real Salt Lake W 2-0 July 8	at Chivas USA T 0-0 July 15	at Columbus
W 2-0 July 8	1 0-0 July 15	T 1-1 July 22 GK – Hartman
D – Albright	D – Albright	D – Benditson (Veris 85')
GK – Hartman D – Albright D – Ihemelu	D - Albright D - Marshall D - Roberts D - Sturgis M - Gardner	D – Benditson (Veris 85') D – Ihemelu
D – Marshall D – Roberts M – Gardner 1 (Burch 80')	D – Roberts	D - Roberts
M – Gardner 1 (Burch 80')	M – Gardner	D - Roberts D - Sturgis M - Gardner (Jones 57') M - Kirk M - Nagamura (Martino M - Vagenas 1
M - Kirk (Jones 46') M - Sturgis (Nagamura 75') M - Vagenas	M - Kirk (Jones 55') M - Nagamura M - Vagenas	M – Kirk
M – Sturgis (Nagamura 75')	M – Nagamura	M - Nagamura (Martino
M – Vagenas F – Donovan©	M – Vagenas	
F – Gomez 4	F – Donovan© F – Gomez	F – Gomez
vs. EC Dellas	at D.C. United	at Doel Salt Lake
vs. FC Dallas W 2-0 August 20 GK – Hartman	at D.C. United W 5-2 August 26 GK – Hartman	at Real Salt Lake L 0-1 August 30 GK – Hartman
GK – Hartman	GK – Hartman	GK – Hartman
D – Albright	D – Albright 2	D – Albright
D – Ihemelu D – Jazic	D – Ihemelu D – Marshall	D - Jazic D - Marshall
	D D-L (N 241)	D – Albright D – Jazic D – Marshall D – Veris M – Kirk (Jones 71') M – Nagamura M – Quaranta (Gardner 5 M – Sturgis (Gomez 66') F – Donovan©
D – Roberts M – Jones (Kirk 79') M – Quaranta 2 (Gardner 62') M – Sturgis M – Vagenas E – Dopografio 5	M – Jones M – Quaranta (Kirk 60') M – Sturgis M – Vagenas F – Pagenas 6 7	M – Kirk (Jones 71')
M – Quaranta 2 (Garaner 62)	M - Quaranta (Kirk ou)	M - Nagamura M - Ougranta (Gardner 5
M – Vagenas	M – Vagenas	M – Sturgis (Gomez 66')
		F - Donovan©
F – Gordon (Gomez 85')	F – Gordon 1 (Gomez 75')	F – Gordon
vs. Colorado	at Chicago	vs. Chivas USA W 3-0 September 30 GK – Hartman D – Albright (Miglioranzi D – Ihemelu
T 0-0 September 16	L 1-2 September 23	W 3-0 September 30
D = Albright	D - Albright	D - Albright (Miglioranzi
T 0-0 September 16 GK – Hartman D – Albright D – Ihemelu	L 1-2 September 23 GK – Hartman D – Albright D – Ihemelu	D – Ihemelu
D – Jazic	D – Jazic D – Marshall	D – Jazic D – Marshall
D – Marshall M – Jones	M - lones (Kirk 66")	M - lones 3 (Vist 74)
M – Nagamura (Miglioranzi 85')	M – Nagamura (Miglioranzi 76')	M - Nagamura
M – Quaranta (Kirk 61')	M – Vagenas	M – Quaranta
M – Vagenas	M – Jones (Kirk 66') M – Nagamura (Miglioranzi 76') M – Vagenas F – Donovan© 9 F – Gordon (Gomez 56')	M – Vagenas 2
F – Donovan© F – Gordon (Gomez 69')	F – Gordon (Gomez 56') F – Quaranta	F - Donovan© F - Gordon 4
2	<	







	Shots	Saves	Fouls	Offsides	Corners
NE	3	4	22	3	4
LA	12	-1	17	2	8

LA Galaxy 1 vs. Chicago Fire 1 April 8, 2006 at The Home Depot Center Scoring – LA – Albright (Gardner) 78' CHI - Jim Curtin (Thiago) 86' Referee: Alex Prus Attendance: 19,107

	Shots	Saves	Fouls	Offsides	Corners
CHI	14	3	15	2	8
ΙΔ	7	4	14	4	5

LA Galaxy 2 at Chivas USA 1 April 15, 2006 at The Home Depot Center Scoring – LA – Glen (Donovan) 84', Glen (Donovan) 93+ CHV – Razov (J.P. Garcia) 46'

Attendance: 27,0	

	Shots	Saves	Fouls	Offsides	Corners
LA	11	3	17	1	5
CHV	9	3	14	6	1

LA Galaxy 0 vs. Columbus Crew 1 April 22, 2006 at The Home Depot Center Scoring – LA – None; CLB – Martino (Unassisted) 96+ Referee: Mauricio Navarro Attendance: 19.666

	Shots	Saves	Fouls	Offsides	Corners
CLB	13	3	21	6	8
LA	8	5	21	1	6

LA Galaxy 3 at Real Salt Lake 2 April 29, 2006 at Rice-Eccles Stadium

Scoring - LA - Donovan (Unassisted) 11', Jones (Albright, Donovan) 26', Gomez (Donovan, Nagmura) 60' RSL – Kreis (Williams, Talley) 6', Harris (Kreis, Ballouchy) 74'

Referee: Michael Kennedy

Attendance: 16,427								
	Shots	Saves	Fouls	Offsides	Corners			
LA	12	5	17	2	6			
RSL	13	0	17	6	3			

LA Galaxy 0 at New England Revolution 4

May 6, 2006 at Gillette Stadium Scoring - LA - None; NE - Twellman (Unassisted) 5', Ralston (Cancela) 39', Joseph (Cancela) 43', Joseph (Penalty Kick) 69' Referee: Ricardo Salazar Attendance: 11 419

	Shots	Saves	Fouls	Offsides	Corners
LA	6	4	21	2	4
NE	13	3	16	1	3

LA Galaxy 0 at FC Dallas 1

May 10, 2006 at Pizza Hut Park Scoring - LA - None; FCD - Ruiz (Unassisted) 20' Referee: Andrew Chapin

Attendance: 14,234

	Shots	Saves	Fouls	Offsides	Corners
LA	11	1	13	4	4
FCD	7	3	18	3	1

LA Galaxy 0 vs. Real Salt Lake 3

May 13, 2006 at The Home Depot Center Scoring – LA – None; RSL – Harris (Talley) 17', Cunningham (Talley, Klein) 72', Cunningham (Kreis, Klein) 87' Referee: Marcel Yonan

Attend	lance:	19,1	127
ALLEIL	unice.	.,,	2,

124

,			Fouls	Offsides	Corners
RSL	12	8	21	4	2
LA	13	3	19	3	6

LA Galaxy 0 vs. Colorado Rapids 1 May 20, 2006 at The Home Depot Center Scoring – LA – None COL – Peterson (Denton) 14'

Referee: Michael Kennedy

Shots	Saves	Fouls	Offsides	Corne			
7	5	15	2	2			
17	3	17	4	6			
	Shots 7	Shots Saves 7 5	Shots Saves Fouls 7 5 15	Shots Saves Fouls Offsides 7 5 15 2			

LA Galaxy 0 at Colorado Rapids 1 May 31, 2006 at INVESCO Field at Mile High Scoring - LA - None

COL – Ben Dayan (Cooke) 33' Referee: Jozef Batko

	Shots	Saves	Fouls	Offsides	Corners		
.A	7	2	14	7	3		
COL	16	4	6	4	6		

LA Galaxy 1 at Houston Dynamo 2

June 3, 2006 at Robertson Stadium

Scoring – LA – Wolyniec (Dunivant, Martino) 46+ HOU – DeRosario (Moreno, Davis) 22', Robinson (Davis) 85' Referee: Steven DePiero

Attend	ance: 14,	215			
	Shots	Saves	Fouls	Offsides	Corner
LA	9	4	17	1	4
HOU	14	2	10	1	10

LA Galaxy 1 vs. Chivas USA 2

June 8, 2006 at The Home Depot Center Scoring – LA – Gomez (Unassisted) 27'

CHV - Razov (Mendoza) 15', Razov (Kljestan, Palencia) 21'

Attendance: 18,260							
	Shots	Saves	Fouls	Offsides	Corners		
CHV	12	7	21	1	4		
LA	19	2	15	2	4		

LA Galaxy 1 vs. D.C. United 1

June 11, 2006 at The Home Depot Center Scoring – LA – Jones (Nagamura) 88' DC - Gomez (Erpen, Moreno) 21'

Referee:	Mic	hael	Kennedy
Attendan	ce:	17,5	38

	Shots	Saves	Fouls	Offsides	Corners
С	7	5	21	1	3
4	11	3	15	3	5

LA Galaxy 1 at New York Red Bulls 2 June 17, 2006 at Giants Stadium

Scoring – LA – Gomez (Nagamura, Gardner) 25' NY – Buddle (Djorkaeff) 27', Peguero (Stammler) 28' Referee: Abbey Okulaja

	Shots	Saves	Fouls	Offsides	Corne
LA	15	2	13	4	8
NY	8	3	19	6	2

LA Galaxy 0 vs. Houston Dynamo 0 June 24, 2006 at The Home Depot Center

Scoring - LA - None; HOU - None Referee: Alex Prus

Attendance: 17,485

	Shots	Saves	Fouls	Offsides	Corners
OU	12	3	20	2	3
A	8	2	20	1	4

LA Galaxy 2 at Kansas City Wizards 0

July 1, 2006 at Arrowhead Stadium Scoring - LA - Donovan (Unassisted) 36', Donovan (Kirk, Vagenas) 91+ KC - None

Referee: Shane Moody Attendance: 21.936

	Shots	Saves	Fouls	Offsides	Corners
LA	10	4	24	1	3
KC	11	2	12	6	8

LA Galaxy 1 vs. New York Red Bulls 0 July 4, 2006 at The Home Depot Center

Scoring – LA – Donovan (Vagenas) 65'; NY – None

Attend	Shots		Fouls	Offsides	Corne
NY	9	3	12	4	3
LA	9	3	15	2	3

LA Galaxy 2 vs. Real Salt Lake 0

July 8, 2006 at The Home Depot Center Scoring – LA – Gomez (Unassisted) 47', Gardner (Unassisted) 50' RSL – None

Referee: Ben Chouaf

Attendunce. 10,307								
	Shots	Saves	Fouls	Offsides	Corners			
RSL	6	0	19	6	2			
LA	7	-1	20	5	3			

LA Galaxy 0 at Chivas USA 0
July 15, 2006 at The Home Depot Center
Scoring – LA – None; CHV – None Referee: Abbey Okulaja

Attend	Shots		Fouls	Offsides	Corners
LA	3	4	7	6	5
CHV	10	2	17	5	3

LA Galaxy 1 at Columbus Crew 1 July 22, 2006 at Columbus Crew Stadium Scoring – LA – Vagenas (Gardner) 14' CLB – Gaven (Thomas, Coiner) 9' Referee: Richard Heron

Attend	dance: 16,	942			
	Shots	Saves	Fouls	Offsides	Corr
1 /	Ω	2	20	1	1

15

3 LA Galaxy 1 at Houston Dynamo 0

August 9, 2006 at Reliant Stadium Scoring - LA - Quaranta (Unassisted) 69' HOU - None

Referee: Ricardo Salazar

13

Attend	Shots		Fouls	Offsides	Corners
LA	5	4	22	1	1
HOU	-11	1	23	2	9

LA Galaxy 0 at Colorado Rapids 1

August 12, 2006 at INVESCO Field at Mile High Scoring - LA - None

COL - Hernandez (Beckerman, Martins) 41'

Referee: Tim Weyland Attendance: 10,820

	Shots	Saves	Fouls	Offsides	Corne
LA	4	3	14	3	4
COL	10	2	15	4	7

LA Galaxy 2 vs. FC Dallas 0

August 20, 2006 at The Home Depot Center Scoring - LA - Donovan (Roberts, Vagenas) 26', Quaranta (Unassisted) 48+; FCD - None Referee: Brian Hall

Attendance: 21,967

	Shots	Saves	Fouls	Offsides	Corners
FCD	17	3	13	5	3
LA	11	6	15	3	0

LA Galaxy 5 at D.C. United 2

August 26, 2006 at RFK Stadium

Scoring - LA - Gordon (Unassisted) 4', Albright (Vagenas) 47', Donovan (Penalty Kick) 66', Own Goal (Namoff) 71', Donovan (Gomez) 92+

DC - Own Goal (Albright) 9', Erpen (Gomez) 69' Referee: Mark Geiger Attendance: 24,159

	Shots	Saves	Fouls	Offsides	Corners
LA	9	5	15	2	1
DC	14	2	15	5	5

LA Galaxy 0 at Real Salt Lake 1 August 30, 2006 at Rice-Eccles Stadium Scoring – LA – None; RSL – Cunningham (Klein) 60'

,					_		
	Shots	Saves	Fouls	Offsides	Corners		
LA	9	4	6	5	5		
RSI	13	3	10	2	7		

LA Galaxy 2 vs. Kansas City Wizards 1 September 2, 2006 at The Home Depot Center Scoring - LA - Gordon (Jones, Donovan) 47', Gordon (Donovan) 56'; KC – Thomas (Burciaga) 52'

Referee: Michael Kennedy

	Shots		Fouls	Offsides	Corner
KC	12	0	15	0	9
LA	6	2	19	3	1

LA Galaxy 1 vs. Houston Dynamo 2 September 10, 2006 at The Home Depot Center Scoring - LA - Donovan (Gordon) 29'; HOU - Waibel (Davis) 32', DeRosario (Unassisted) 56' Referee: Abbey Okulaja Attendance: 20 145

	Shots	Saves	Fouls	Offsides	Corner					
HOU	7	6	26	8	1					
LA	17	2	20	2	6					

LA Galaxy 0 vs. Colorado Rapids 0

September 16, 2006 at The Home Depot Center Scoring – LA – None; COL – None

Referee: Brian Hall

	Shots		Fouls	Offsides	Corner
COL	6	3	10	6	3
ΙΔ	7	3	12	1	9

LA Galaxy 1 at Chicago Fire 2 September 23, 2006 at TOYOTA Park Scoring - LA - Donovan (Vagenas) 78;

CHI – Rolfe (Mapp, Sanneh) 1', Herron (Penalty Kick) 84' Referee: Hilario Grajeda Attendance: 18,371

	Shots	Saves	Fouls	Offsides	Corners
LA	21	2	18	1	4
CHI	6	10	8	3	2

LA Galaxy 3 vs. Chivas USA 0

September 30, 2006 at The Home Depot Center Scoring – LA – Vagenas (Gordon, Albright) 29', Jones (Unassisted) 67', Gordon (Albright, Kirk) 80'; CHV – None Referee: Tim Weyland Attendance: 27,000

Shots Saves Fouls Offsides Corners CHV 8 14 11

LA Galaxy 1 at FC Dallas 2 October 7, 2006 at Pizza Hut Park

Scoring - LA - Donovan (Albright) 71'

FCD - Ruiz (Mulrooney) 30', Cooper (O'Brien, Mulrooney) 47' Referee: Michael Kennedy Attendance: 20,500

Shots Saves Fouls 13 2 22 Offsides Corners 22 FCD 15

LA Galaxy 5 vs. FC Dallas 2

October 14, 2006 at The Home Depot Center Scoring - LA - Donovan (Gomez) 25', Gomez (Donovan, Jones) 35', Donovan (Gomez, Jones) 38', Jones (Nagamura, Albright) 52', Quaranta (Jones, Donovan) 79'; FCD -Thompson (O'Brien, Mulrooney) 14', Alvarez (O'Brien) 80' Referee: Colin Tait

Attend	lance:	27,	000

Attendunce. 27,000									
	Shots	Saves	Fouls	Offsides	Corners				
FCD	12	3	15	2	1				
LA	19	5	15	2	7				







RESERVE STANDINGS	GP	W	L	т	PTS	GF	GA	+/-
Colorado Rapids	12	9	3	0	27	24	14	+10
Kansas City Wizards	12	7	3	2	23	25	16	+9
Houston Dynamo	12	7	5	0	21	24	17	+7
Real Salt Lake	12	6	3	3	21	23	20	+3
D.C. United	12	6	5	1	19	22	- 11	+11
FC Dallas	12	4	3	5	17	20	13	+7
Red Bull New York	12	5	6	1	16	15	25	-10
Chivas USA	12	4	5	3	15	18	23	-5
LA Galaxy	12	4	6	2	14	21	20	+1
Chicago Fire	11	4	5	2	14	16	18	-2
Columbus Crew	12	3	8	1	10	14	23	-9
New England Revolution	11	0	7	4	4	9	31	-22

2006 LA GALAXY RESERVE LEAGUE RESULTS

DAY	DATE	OPPONENT	RESULT	GOALSCORERS
Sunday	April 9	vs. Chicago Fire	0-1 L	_
Sunday	April 23	vs. Columbus Crew	3-0 W	Gonzalez, Ngwenya, Gardner
Sunday	April 30	at Real Salt Lake	0-3 L	<u> </u>
Saturday	May 6	at New England Revolution	2-2 T	Ngwenya, Khalil
Sunday	July 2	at Kansas City Wizards	0-2 L	_
Sunday	August 13	at Colorado Rapids	1-3 L	Hansen
Sunday	September 3	vs. Kansas City Wizards	2-2 T	Boyce, Gomez
Sunday	September 17	vs. Colorado Rapids	4-1 W	Enfield, Gomez (2), Hansen
Sunday	September 24	at Chicago Fire	0-3 L	_
Sunday	October 1	vs. Chivas USA	4-0 W	Gardner, Glinton (2), Gomez
Wednesday	October 11	at Chivas USA	4-0 W	Glinton (2), Veris, Gomez
Monday	October 16	vs. Real Salt Lake	1-3 L	Glinton

POS	PLAYER	GP	GS	MIN	G	Α	С	E
FWD	Herculez Gomez	5	5	522	5	5	2	0
FWD	Gavin Glinton	3	3	270	5	0	- 1	0
MID	Josh Gardner	9	9	741	2	1	2	- 1
FWD	Joseph Ngwenya	4	4	207	2	1	0	0
FWD	Josh Hansen	5	5	462	2	0	0	0
FWD	Mike Enfield	12	10	914	- 1	5	2	0
FWD	Ahmed Khalil (G)	3	1	169	- 1	1	0	0
FWD	Jason Boyce (G)	4	2	299	- 1	0	- 1	0
MID	Guillermo Gonzalez	4	3	274	- 1	0	- 1	0
DEF	Kyle Veris	8	8	794	-1	0	3	0
MID	Quavas Kirk	6	6	345	0	1	0	0
DEF	Aaron Lopez (G)	2	- 1	136	0	1	0	1
DEF	Benjamin Benditson	2	- 1	117	0	0	0	0
MID	Emmanuel Bentil (G)	3	2	163	0	0	1	0
MID	Erick Bertsche (G)	1	0	11	0	0	0	0
MID	March Burch	5	5	423	0	0	- 1	0
FWD	Ante Cop (G)	1	0	18	0	0	0	0
GK	Steve Cronin	12	- 11	1019	0	0	- 1	0
FWD	Thiago de Souza	1	- 1	63	0	0	0	0
DEF	Brian Dunseth	4	4	356	0	0	- 1	0
DEF	Corey Farabi (G)	1	- 1	90	0	0	0	0
FWD	Cornell Glen	1	- 1	81	0	0	0	0
GK	Steve Gonzalez (G)	1	- 1	61	0	0	0	0
FWD	Alan Gordon	2	- 1	148	0	0	0	0
MID	Ned Grabavoy	3	3	200	0	0	0	0
MID	Jeff Heckman (G)	1	0	18	0	0	0	0
DEF	Ugo Ihemelu	1	1	90	0	0	- 1	0
MID	Roman Manak (G)	2	0	90	0	0	- 1	0
MID	Kyle Martino	2	2	236	0	0	0	0
MID	Stefani Miglioranzi	4	4	432	0	0	0	0
MID	Stoian Mladenov (G)	1	0	45	0	0	0	0
MID	Richard Mupfudze (G)	1	- 1	45	0	0	0	0
DEF	Andy O'Shay (G)	4	4	432	0	0	- 1	0
MID	Daniel Paladini	5	- 1	233	0	0	- 1	0
DEF	Raul Palomares (G)	1	- 1	90	0	0	1	0
DEF	Trevor Persons (G)	2	1	108	0	0	0	0
FWD	Santino Quaranta	1	0	55	0	0	0	0
DEF	Mike Randolph	4	4	424	0	0	0	0
DEF	Troy Roberts	4	4	316	0	0	0	0
FWD	Blake Ryan (G)	1	0	25	0	0	0	0
MID	Marcelo Saragosa	2	2	180	0	0	0	0
DEF	Lawrence Smalls (G)	4	2	240	0	0	0	0
MID	Darren Spicer (G)	1	1	90	0	0	0	0
DEF	Nathan Sturgis	6	6	541	0	0	0	0
MID	Carlos Torres (G)	1	0	7	0	0	0	0
DEF	Ryan Valdez (G)	1	- 1	90	0	0	0	0
MID	Will Weatherly (G)	1	- 1	90	0	0	0	0
FWD	John Wolyniec	2	2	155	0	0	0	0
	Team Totals	12	12	1080	21	15	21	2

GAME-WINNING GOALS: Herculez Gomez (2), Gavin Glinton (1), Guillermo Gonzalez (1)
GAME-WINNING ASSISTS: Aaron Lopez (1), Joseph Ngwenya (1)
PENALTY KICK GOALS/ATTEMPTS: None

INDIVIDUAL GOALKEEPING


POS	GOALKEEPER	GP	GS	MIN	GA	GAA	PG	PA	W	L	T	SO
GK	Steve Cronin	12	11	1019	16	1.41	0	0	4	5	2	2
GK	Steve Gonzalez (G)	1	1	61	2	2.95	0	0	0	-1	0	0
	Team totals	12	12	1,080	18	1.50	0	0	4	6	2	2

(G) - Denotes guest player



128





Front Row L-R:

Joseph Ngwenya, Pando Ramirez, Jovan Kirovski, Cobi Jones, Steve Cronin, President and General Manager Doug Hamilton, Kevin Hartman, Peter Vagenas, Landon Donovan,Ugo Ihemelu, Paulo Nagamura.

Second Row L-R:

David Johnson, Mike Enfield, Strength and Conditioning Coach Shad Forsythe, Equipment Manager Raul Vargas, Assistant Coach Afshin Ghotbi, Head Coach Steve Sampson, Assistant Coach Billy McNicol, Assistant Coach Ignacio Hernandez, Head Athletic Trainer Ivan Pierra,

Third Row L-R:

Team Administrator/Assistant Trainer Anthony Garcia, Ned Grabavoy, Mamba Chisoni.
Paul Broome, Herculez Gomez, Josh Gardner, Michael Umana, Pablo Chinchilla, Chris Albright,
Naldo de Conceicao, Alan Gordon, Tyrone Marshall, Todd Dunivent, Troy Roberts, Ben Benditson,
Guillermo Gonzalez.

2005 SEASON

Final Record 13-13-6, 45 pts. (Fourth, Western Conference)

The Galaxy finished the regular season with a 13-13-6 record for 45 points and a fourth place finish in the Western Conference. The 2005 campaign can best be described as a season of ebbs and flows for the Galaxy, but with an impressive finish that saw the club win the U.S. Open Cup and MLS Cup championships.

By season's end, the team had finished exactly where it started – at .500 with a 13-13-6 record – including a stellar record of 10-3-3 at The Home Depot Center, third-best in MLS and an 11-8-1 record against Western Conference foes.

Los Angeles led the League in attendance for the sixth time, welcoming 387,256 fans to The Home Depot Center for an average of 24,204 per game.

In the offseason, Head Coach Steve Sampson and General Manager Doug Hamilton took charge of re-tooling the roster. The Galaxy acquired international reinforcements in Pablo Chinchilla (Costa Rica), Ednaldo da Conceicao (Brazil), Paulo Nagamura (Brazil), Guillermo "El Pando" Ramirez (Guatemala), Michael Umaña (Costa Rica), in addition to Americans Steve Cronin, Todd Dunivant and Herculez Gomez

However, the biggest move was signing of U.S. National Team star Landon Donovan, preceded by the departure of Carlos Ruiz. In all, only 11 of the 28 players from the 2004 playoff roster remained as the team entered the 2005 playoffs.

A fast start, with only two losses through the first two months of the season (6-2-1) gave way to some difficult losses in June (1-3-2) and July (1-2-2). But it was during that time that the roster was ravaged by call-ups to national teams participating in the final round of CONCACAF qualifying to 2006 FIFA World Cup Germany.

The arrival of August provided yet another challenge, when the team entered the Lamar Hunt U.S. Open Cup. Entering the prestigious knockout tournament in the fourth round, they defeated inter-city rivals Chivas USA 5-2, the San Jose Earthquakes 2-0 at Spartan Stadium, and the Minnesota Thunder 5-2, setting up the Galaxy's first ever Cup Final of any sort at The Home Depot Center. In the Open Cup Final, the Galaxy defeated FC Dallas 1-0 with a goal from Gomez, his sixth of the tournament.

In the playoffs, Los Angeles captured the club's second MLS Cup title with an unexpected run through the playoffs. The Galaxy opened by defeating the top seeded San Jose Earthquakes 3-1 at home and then earned a 1-1 draw on the road to advance 4-2 on aggregate. In the Western Conference Championship, the Galaxy beat the Colorado Rapids 2-0 with two strikes from Donovan to earn a fifth trip to the MLS Cup.

At the MLS Cup final, the unlikely hero was Guatemalan international Guillermo "El Pando" Ramirez, whose overtime volley propelled the Galaxy to their second championship in club history.

DATE	OPPONENT	RESULT	ATT.	W-L-T	POS.	PTS	Galaxy Goals
04/02	at Columbus	L 0-3	14,358	0-1-0	T4	0	None
04/09	Real Salt Lake	W 3-1	27,000	1-1-0	T2	3	Donovan 9', Donovan 44', Jones 72'
04/23	Chivas USA	W 3-1	27,000	2-1-0	2	6	Jones 14', Vagenas 24', Kirovski 32'
04/30	FC Dallas	W 2-0	20,021	3-1-0	2	9	Donovan 9', Vagenas 39'
05/08	Colorado	W 3-2	20,104	4-1-0	1	12	Marshall 21', Donovan 86', Donovan 91+
05/14	at Real Salt Lake	L 1-2	18,621	4-2-0	TI	12	Kirovski 39'
05/21	San Jose	W 2-1	22,207	5-2-0	TI	15	Kirovski 39', Vagenas 77'
05/25	Columbus	T 0-0	18,066	5-2-1	2	16	None
05/28	at Chivas USA	W 2-0	20,916	6-2-1	2	19	Chinchilla 62', Vagenas 76'
06/04	MetroStars	T 2-2	20,331	6-2-2	2	20	Kirovski 19', Jones 34'
06/11	Real Salt Lake	W 1-0	23,544	7-2-2	2	23	Donovan 52'
06/15	at Colorado	L 0-1	10,425	7-3-2	2	23	None
06/18	at FC Dallas	L 0-1	11,044	7-4-2	2	23	None
06/22	at Real Salt Lake	T 1-1	15,112	7-4-3	2	24	da Conceicao 17'
06/25	at San Jose	L 0-3	15,917	7-5-3	2	24	None
07/04	New England	T 1-1	27,000	7-5-4	T2	25	Enfield 87'
07/09	at MetroStars	L 1-2	12,199	7-6-4	3	25	Gomez 49'
07/16	Chivas USA	W 2-0	27,000	8-6-4	T2	28	Gomez 64', Gomez 93+
07/23	D.C. United	L 0-1	27,000	8-7-4	3	28	None
07/27	at New England	T 1-1	8,954	8-7-5	3	29	Gomez 16'
08/06	at Colorado	L 0-2	14,714	8-8-5	3	29	None
08/10	at Chivas USA	W 1-0	88,816	9-8-5	3	32	Donovan 83'
08/13	at Chicago	L 1-2	14,899	9-9-5	3	32	Vagenas 53'
08/20	at D.C. United	W 3-2	16,863	10-9-5	T2	35	Own Goal 28', Donovan 53', Donovan 67'
08/27	at San Jose	L 1-2	24,112	10-10-5	3	35	Donovan 37'
09/04	Chicago	L 1-2	27,000	10-11-5	3	35	Gomez 24'
09/10	Colorado	W 4-1	25,874	11-11-5	2	38	Gomez 6', Donovan 24', Gomez 66', Ramirez 87'
09/17	at Kansas City	T 2-2	12,368	11-11-6	2	39	Albright 26', Gomez 36'
09/21	at FC Dallas	L 1-4	8,923	11-12-6	3	39	Own Goal 86'
09/25	Kansas City	W 2-1	22,552	12-12-6	3	42	Gomez 33', Saragosa 74'
10/01	FC Dallas	W 2-1	25,557	13-12-6	2	45	Gomez 12', Gomez 45'
10/15	San Jose	L 1-3	27,000	13-13-6	Т3	45	Donovan 68'

2005 GOALS SCORED TIMELINE

Minute	0-15	16-30	31-45	46-60	61-75	76-90	Total	
Goals	5	9	10	4	7	9	44	

Minute	0-15	16-30	31-45	46-60	61-75	76-90	Total	
Goals	6	6	10	6	9	8	45	







UNF POS PLAYER GP GS MIN G A SHT SOG FC FS	OFF C	к с	Ε
	12 83		0
	19 0		0
	4 7		0
	13 32	7	0
	14 1	3	0
	18 0		0
	1 0	7	0
	2 0	7	1
	3 2		0
	0 0	2	0
	1 1	0	0
	0 0	0	0
	0 9	0	0
	3 2	3	0
	0 0	7	0
	1 0	4	1
	0 0	0	0
	1 0	0	0
	3 0	1	0
	0 0	0	0
	0 0	0	0
	5 0	1	0
	0 0	Ö	0
	7 0	0	0
and the second s	1 0		0
	0 0	2	0
Own-goals received 2	0		0
	108 13	37 59	2
		37 37 29 72	

GAME-WINNING GOALS: Landon Donovan 7, Peter Vagenas 2, Herculez Gomez 2, Marcelo Saragosa 1, Pablo Chinchilla 1
GAME-WINNING ASSISTS: Cobi Jones 5, Landon Donovan 2, Peter Vagenas 1, Guillermo Ramirez 1, Paulo Nagamura 1,
Jovan Kirovski 1, Ednaldo da Conceicao 1, Chris Albright 1

PENALTY KICK GOALS/ATTEMPTS: Landon Donovan 4-4, Guillermo Ramirez 1-1, Jovan Kirovski 1-1

INDIVIDUAL GOALKEEPING

UNF	POS	GOALKEEPER	GP	GS	MIN	SHTS	SV	GA	GAA	PG	PA	W	L	Т	SO
22	GK	Kevin Hartman	31	31	2790	138	94	43	1.39	6	6	13	13	5	6
- 1	GK	Steve Cronin	1	1	90	5	3	2	2.00	0	0	0	0	1	0
		Team totals	32	32	2880	143	97	45	1.41	6	6	13	13	6	6
		Opponent totals	32	32	2880	183	136	44	1.38	6	6	13	13	6	7

^{* =} Ended 2005 season with another club. Only Galaxy statistics listed here.

at Columbus	vs. Real Salt Lake	vs. Chivas USA	vs. FC Dallas	vs. Colorado
L 0-3 April 2 GK – Hartman	vs. Real Salt Lake W 3-1 April 9	vs. Chivas USA W 3-1 April 23 GK – Hartman	vs. FC Dallas W 2-0 April 30	vs. Colorado W 3-2 May 8
GK – Hartman	GK – Hartman	GK – Hartman	GK - Hartman	GK - Hartman
D – Albright D – Dunivant	GK – Hartman D – Albright D – Dunivant	D – Albright (Umana 54') D – Dunivant	D – Albright (Umana 84')	D – Albright D – Dunivant
D – Dunivant	D – Dunivant	D – Dunivant		D – Dunivant
D – Marshall D – Umana (Chinchilla 59')	D – Ihemelu D – Marshall	D – Ihemelu D – Marshall	D – Ihemelu D – Marshall	D – Ihemelu D – Marshall 1
M – Nagamura	M – Nagamura (Chisoni 46')	M – Jones 2 (Grabavoy 80')	M – Jones (Grabavoy 90')	M – Jones
M – Ramirez	M – Ramirez	M – Nagamura	M – Nagamura	M - Nagamura (Chisoni 69')
M Vaconac®	M – Vagenas©	M – Ramirez M – Vagenas© 1	M – Ramirez M – Vagenas© 2	M – Ramirez (Umana 91+) M – Vagenas©
M – Broome (Chisoni 46')	M – Jones I (Ngwenya 85')	M – Vagenas© 1	M – Vagenas© 2	M – Vagenas©
M – Broome (Chisoni 46') F – Jones (Ngwenya 67')	F – Donovan 1, 2	F – Donovan	F – Donovan 3 (Naldo 87')	F – Donovan 4, 5
F – Kirovski	F – Kirovski (Naldo 74')	F – Kirovski 1 (Naldo 64')	F – Kirovski	F – Kirovski (Naldo 78')
at Real Salt Lake	vs. San Jose W 2-1 May 21 GK – Hartman	vs. Columbus T 0-0 May 25 GK – Hartman	at Chivas USA W 2-0 May 28 GK – Hartman	vs. MetroStars T 2-2 June 4
1-2 L May 14 GK – Hartman	GK - Hartman	GK – Hartman	GK - Hartman	GK – Hartman
D - Albright		D – Albright (Benditson 69') D – Chinchilla D – Dunivant	D – Chinchilla 1	D – Chinchilla
D – Dunivant D – Ihemelu	D – Dunivant	D – Chinchilla	D – Dunivant	D – Dunivant D – Ihemelu
D – Ihemelu	D – Dunivant D – Ihemelu (Sent Off 63')	D – Dunivant	D – Ihemelu	D – Ihemelu
D – Marshall	D - Marshall M - Jones (Chinchilla 80') M - Nagamura	D – Marshall M – Jones (Chisoni 57')	D - Marshall	D – Roberts
M – Jones M – Nagamura (Chisoni 78')	M – Jones (Chinchilla 80')	M - Jones (Chisoni 57) M - Nagamura	M – Jones (Umana 84') M – Nagamura	M – Grabavoy (Gomez 45')
M – Ramirez	M – Nagamura M – Raginoz (Naldo 77')	M – Nagamura M – Nagamura (Nawawa 64)	M – Ramirez (Broome 65')	M – Nagamura M – Vagenas©
M - Vagenas© (Naldo 69')	M - Ramirez (Naldo 77') M - Vagenas© 3	M – Ramirez (Ngwenya 64') M – Vagenas©	M – Vagenas© 4	M – Vagerias M – Jones 3
F – Donovan	r – Donovan	F – Naldo	M – Vagenas© 4 F – Naldo (Gomez 77')	M – Jones 3 F – Naldo (Broome 76')
F – Kirovski 2	F – Kirovski 3 (Umana 66')	F – Kirovski	F – Kirovski	F – Kirovski 4
vs. Real Salt Lake W 1-0 June 11	at Colorado	at FC Dallas	at Real Salt Lake	at San Jose
W 1-0 June 11	L 0-1 June 15	L 0-1 June 18	T 1-1 June 22	L 0-3 June 25
GK – Hartman D – Chinchilla	GK – Hartman D – Chinchilla	GK – Hartman D – Chinchilla	GK – Hartman D – Chinchilla	GK – Hartman D – Dunivant
D - Chinchilla D - Dunivant	D – Chinchilla D – Dunivant	D - Chinchilla D - Dunivant	D - Chinchilla D - Dunivant	D = lhemelu
D – Ihemelu	D – Ihemelu (Umana 46')	D – Ihemelu	D – Ihemelu	D = Marshall©
D = Marshall	D - Marshall	D – Marshall	D – Umana	D – Marshall© D – Umana
M – Jones	M – Naldo (Chisoni 73')	M – Gomez (Chisoni 76')	M – Chisoni (Nagamura 51') M – Gomez (Jones 54')	M - Naldo
M – Jones M – Nagamura M – Ramirez	M – Naldo (Chisoni 73') M – Jones M – Nagamura	M – Jones	M – Gomez (Jones 54')	M – Naldo M – Jones (Gordon 58')
M – Ramirez	M – Nagamura	M – Umana (Enfield 82')	M – Vagenas© M – Naldo 1	M – Nagamura
M – Vagenas© F – Donovan 6	M – Vagenas© F – Donovan	M – Vagenas© F – Donovan	M – Naldo I	M – Ramirez F – Donovan
F – Kirovski (Naldo 78')	F – Kirovski	F – Kirovski	F – Donovan F – Kirovski	F – Kirovski
vs. New England	at MetroStars	vs. Chivas USA	vs. D.C. United	at New England
T 1-1 July 4	L 1-2 July 9	vs. Chivas USA W 2-0 July 16	L 0-1 July 23	at New England T 1-1 July 27
GK – Hartman©	GK – Hartman© D – Chinchilla	GK – Hartman	GK – Hartman	GK – Hartman
D – Chinchilla	D – Chinchilla	D - Chinchilla (Albright 46')	D – Albright	D – Dunivant
D – Dunivant D – Ihemelu	D – Dunivant D – Ihemelu	D – Dunivant D – Ihemelu	D – Dunivant D – Ihemelu	D – Ihemelu D – Marshall (Umana 5')
D = Marshall	D – Roberts	D – Roberts	D - Marshall	D – Roberts
D – Marshall M – Grabavoy	M – Grabayoy (Gardner 77')	M – Enfield	M - lones	M Albright (Pamiroz 751)
M – Nagamura	M – Nagamura	M – Nagamura	M – Nagamura	M – Jones
M – Ramirez (Chisoni 62')	M – Nagamura M – Naldo (Jones 73') M – Enfield	M – Ramirez	M – Nagamura M – Ramirez (Ngwenya 63')	M – Nagamura
M – Nagamura M – Ramirez (Chisoni 62') M – Jones (Enfield 81' 1)	M - Entield	M – Vagenas© (Gomez 61' 2,3)	m – vagenas⊎	M – Albright (Ruffille2 73) M – Jones M – Nagamura M – Vagenas© E – Donorge
F – Gordon (Gomez 64') F – Naldo	F – Gomez 1 F – Gordon (Kirovski 57')	F – Naldo F – Kirovski (Jones 46')	F – Gomez F – Gordon (Enfield 46')	F – Donovan F – Gomez 4 (Ngwenya 81')
1 - Malao	1 - Gordon (Kilovski 37)	i – Kilovski (Jolies 40)	1 - Gordon (Elineid 40)	1 - Coniez 4 (rigwenyd 01)
at Colorado	at Chives USA	at Chicago	at D.C. United	at San Jose
I 0-2 August 6	at Chivas USA W 1-0 August 10	I 1-2 August 13	W 3-2 August 20	I 1-2 Δυσυst 27
L 0-2 August 6 GK – Hartman	GK – Hartman	at Chicago L 1-2 August 13 GK – Hartman	at D.C. United W 3-2 August 20 GK – Hartman	L 1-2 August 27 GK – Hartman
D – Albright	D – Chinchilla	D – Albright D – Chinchilla (Ngwenya 77')	D – Albright	D – Albright
D – Dunivant	D – Dunivant	D – Chinchilla (Ngwenya 77')	D - Chinchilla (Ihemelu 61')	D – Chinchilla
D – Ihemelu D – Roberts (Umana 46')	D – Roberts (Naldo 66') D – Umana	D – Dunivant D – Umana	D – Dunivant D – Marshall	D – Dunivant D – Marshall
M – Koberts (Umana 46') M – Jones	M – Albright	M – Umana M – Jones	M - Grabayoy (Kirovski 58')	M – Marshall M – Grabavoy (Naldo 60')
M - Nagamura (Ramirez 46')	M – Jones	M - Nagamura	M – Grabavoy (Kirovski 58') M – Nagamura	M – Jones
M - Vagenas©	M = Ramirez	M – Ramirez (Roberts43') M – Vagenas© 5	M Vacanas®	M – Ramirez
M - Donovan	M - Vagenas©	M – Vagenas© 5	M – Jones (Ngwenya 46')	M – Vagenas©
F – Gomez (Ngwenya 65') F – Kirovski	F – Gomez (Kirovski 79') F – Ngwenya (Donovan 46' 7)	F – Donovan	M – Vagerias M – Jones (Ngwenya 46') F – Donovan 8,9 F – Kirovski (Gomez 37')	F – Donovan 10 F – Kirovski (Gomez 37')
r – Kirovski	r – Ingwenya (Donovan 46' 7)	F – Gomez	r – Kirovski (Gomez 3/')	r – Nrovski (Gomez 3/')
vs Chicago	vs. Colorado	at Kansas City	at FC Dallas	vs. Kansas City
vs. Chicago L 1-2 September 4	vs. Colorado W 4-1 September 10 GK – Hartman D – Albright (Roberts 69')	T 2-2 September 17	L 1-4 September 21	W 2-1 September 25
GK – Hartman	GK – Hartman	T 2-2 September 17 GK – Cronin	GK – Hartman	W 2-1 September 25 GK – Hartman
L 1-2 September 4 GK – Hartman D – Chinchilla	D - Albright (Roberts 69')	D – Dunivant	L 1-4 September 21 GK – Hartman D – Chinchilla (Ramirez 77')	D – Albright
D – Dunivant	D – Chinchilla	D – Ihemelu	D – Dunivant	D - Dunivant
D - Marshall	D – Dunivant D – Marshall	D – Marshall© (Umana 83') D – Roberts	D – Marshall	D – Ihemelu D – Marshall
D – Roberts (Ihemelu 86') M – Grabavoy (Chisoni 71')	M – Grabavoy (Ngwenya 84')	M = Albright 1 (lones 52")	M - Albright M - Grabayov (Saragosa 46')	M – Marshall M – Donovan
M – Jones	M – Jones	M – Albright 1 (Jones 52') M – Grabavoy (Saragosa 46') M – Nagamura	M – Grabavoy (Saragosa 46') M – Nagamura	M – Donovan M – Jones (Roberts 90')
M – Kirovski	M – Kirovski (Ramirez 61' 1)	M – Nagamura	M - Vagenas©	M – Nagamura (Saragosa 42'
M - Vagenas©	M - Vagenas©		M – Roberts (Nawenya 46')	M - Vagenas©
F – Gomez 5	F – Donovan 11	F - Gomez 8 (Vagenas 61')	F – Donovan	F – Gomez 9
F – Ngwenya (Enfield 83')	F – Gomez 6, 7	F – Ngwenya	F – Gomez	F – Ngwenya (Chisoni 67')
F0.0. II				
vs. FC Dallas W 2-1 October 1	vs. San Jose L 1-3 October 15			
GK – Hartman	GV Hartman			
D – Albright (Roberts 65')	D - Albright D - Dunivant			
D – Albright (Roberts 65') D – Dunivant	D – Dunivant			
D – Ihemelu	D – Ihemelu			
D – Marshall	D - Marshall (Sent Off 17')			
M – Grabavoy	M – Donovan 12			



F - Ngwenya (Roberts 54')

133



LA Galaxy 0 at Columbus Crew 3
April 1, 2005 at Columbus Crew Stadium
Scoring – LA – None; CLB – Buddle (Lagos) 8', Buddle (Razov) 47', Razov (Unassisted) 54'

Referee: Mark Geiger Attendance: 14,358

	Shots	Saves	Fouls	Offsides	Corners
LA	14	3	17	4	6
CLB	8	3	16	7	2

LA Galaxy 3 vs. Real Salt Lake 1

April 9, 2005 at The Home Depot Center Scoring – LA – Donovan (Kirovski, Albright) 9', Donovan (Ramirez) 44', Jones (Donovan) 72'; RSL – Kreis (Unassisted) 29' Referee: Jair Marrufo Attendance: 27,000

	Shots	Saves	Fouls	Offsides	Corners
RSL	8	7	15	5	6
LA	19	3	14	7	7

LA Galaxy 3 vs. Chivas USA 1 April 23, 2005 at The Home Depot Center

Scoring – LA – Jones (Unassisted) 14, Vagenas (Donovan, Jones) 24, Kirovski (Unassisted) 32'; CHV – Romo (Ramirez) 49' Referee: Brian Hall Attendance: 27,000

	Shots	Saves	Fouls	Offsides	Corners	
CHV	4	11	14	6	1	
LA	19	- 1	19	2	5	

LA Galaxy 2 vs. FC Dallas 0
April 30, 2005 at The Home Depot Center
Scoring – LA – Donovan (Jones,) 9', Vagenas (Marshall, Kirovski) 39'; FCD - None Referee: Terry Vaughn Attendance: 20,021

	Shots	Saves	Fouls	Offsides	Corners
FCD	15	1	17	4	4
ΙΔ	11	4	19	3	2

LA Galaxy 3 vs. Colorado Rapids 2 May 8, 2005 at The Home Depot Center

Scoring - LA - Marshall (Donovan) 21', Donovan (Penalty Kick) 86', Donovan (Penalty Kick) 91+; COL – Peguero (Henderson, Cullen) 27', Cunningham (Penalty Kick) 88' Referee: Jair Marrufo

Attena	ance: ZU,	104			
	Shots	Saves	Fouls	Offsides	Corners
COL	3	4	18	6	3
LA	18	0	20	1	10

LA Galaxy 1 at Real Salt Lake 2

May 14, 2005 at Rice-Eccles Stadium Scoring - LA - Kirovski (Unassisted) 39' RSL - Pope (Unassisted) 49', Kreis (Mathis) 65' Referee: Alex Prus

Attendance: 18,621

	Shots	Saves	Fouls	Offsides	Corners
LA	16	5	17	1	5
RSL	13	9	10	2	5

LA Galaxy 2 vs. San Jose Earthquakes 1

May 21, 2005 at The Home Depot Center Scoring - LA - Kirovski (Vagenas, Donovan) 39', Vagenas (Naldo) 77'; SJ - Cerritos (Chung, DeRosario) 69' Referee: Kevin Terry

	Shots	Saves	Fouls	Offsides	Corners
SJ	8	2	19	5	1
LA	- 11	1	15	2	2

LA Galaxy 0 vs. Columbus Crew 0

May 25, 2005 at The Home Depot Center Scoring - LA - None; CLB - None Referee: Ramon Hernandez Attendance: 18 066

	Shots	Saves	Fouls	Offsides	Corners				
CLB	6	5	12	2	3				
LA	12	4	15	1	1				

LA Galaxy 2 at Chivas USA 0

May 28, 2005 at The Home Depot Center Scoring – LA – Chinchilla (Kirovski) 62', Vagenas (Kirovski) 76'

Referee: Kevin Stott

	Shots	Saves	Fouls	Offsides	Corner				
	18	5	-11	6	3				
٧	12	7	15	1	2				

LA Galaxy 2 vs. MetroStars 2 June 4, 2005 at The Home Depot Center Scoring – LA – Kirovski (Penalty Kick) 19°, Jones (Dunivant, Ihemelu) 34°; MET – Ibrahim (Guevara) 5°, Galvan Rey (Lisi, Magee) 72' Referee: Abbey Okulaja

Attend	Offsides	C			
	Snots	Javes	rouis	Offsides	Corners
MET	13	3	12	10	10
LA	- 11	2	13	10	5

LA Galaxy 1 vs. Real Salt Lake 0
June 11, 2005 at The Home Depot Center
Scoring – LA – Donovan (Jones) 52'; RSL – None Referee: Marcel Yonan

Attend	Attendance: 23,544										
	Shots	Saves	Fouls	Offsides	С						
RSL	5	6	13	9	0						

LA Galaxy 0 at Colorado 1 June 15, 2005 at INVESCO Field at Mile High Scoring – LA – None; COL – Cunningham (Penalty Kick) 9' Referee: Ricardo Valenzuela

Attendance: 10,425									
	Shots	Saves	Fouls	Offsides	Corners				
LA	20	0	10	3	7				
COL	4	7	14	6	1				

LA Galaxy 0 at FC Dallas 1
June 18, 2005 at Cotton Bowl

Scoring – LA – None FCD - Mina (Unassisted) 32' Referee: Gus St. Silva

Attendance: 11,044									
	Shots	Saves	Fouls	Offsides	Corner				
LA	10	3	6	3	3				
FCD	10	-	17	•	2				

LA Galaxy 1 at Real Salt Lake 1

June 22, 2005 at Rice-Eccles Stadium Scoring - LA - Naldo (Vagenas) 17' RSL - Watson (Williams, Kreis) 56 Referee: Lee Suckle Attendance: 15.112

Shots Saves Fouls Offsides Corners 6 12 RSL 16

LA Galaxy 0 at San Jose Earthquakes 3 June 25, 2005 at Spartan Stadium

Scoring - LA - None SJ - Moreno (Cerritos, Davis) 37', Own Goal (Umana) 65', Own Goal (Marshall 68') Referee: Jair Marrufo

Attendance: 15,917 Fouls Offsides Corners Shots Saves 10 15

LA Galaxy 1 vs. New England Revolution 1 July 4, 2005 at The Home Depot Center

Scoring - LA - Enfield (Gomez, Dunivant) 87'; NE - Dorman (Joseph, Twellman) 94+ Referee: Michael Kennedy

Attendunce. 27,000									
	Shots	Saves	Fouls	Offsides	Corners				
NE	10	4	12	6	3				
LA	12	4	14	8	7				

LA Galaxy 1 at MetroStars 2

July 9, 2005 at Giants Stadium Scoring – LA – Gomez (Naldo, Nagamura) 49' MET - Guevara (Penalty Kick) 14', Gaven (Unassisted) 67' Referee: Abbey Okulaja

Attendunce. 12,177									
	Shots	Saves	Fouls	Offsides	Corners				
LA	10	5	17	4	0				
MET	17	0	16	6	4				

LA Galaxy 2 vs. Chivas USA 0

July 16, 2005 at The Home Depot Center Scoring – LA – Gomez (Nagamura) 64', Gomez (Naldo, Jones) 93+; CHV – None Referee: Brian Hall Attendance: 27,000

	Shots	Saves	Fouls	Offsides	Corners
CHV	13	4	15	3	5
LA	12	5	13	4	3

LA Galaxy 0 vs. D.C. United 1
July 23, 2005 at The Home Depot Center Scoring – LA – None; DC – Adu (Unassisted) 92+ Referee: Kevin Stott Attendance: 27 000

	Shots	Saves	Fouls	Offsides	Corners
DC	13	2	19	0	4
LA	8	1	16	2	4

LA Galaxy 1 at New England Revolution 1

July 27, 2005 at Gillette Stadium Scoring – LA – Gomez (Donovan, Ihemelu) 16 NE – Joseph (Penalty Kick) 26'

Referee: Marcel Yonan Attendance: 8.954

	Shots	Saves	Fouls	Offsides	Corners
LA	10	4	9	1	3
NE	6	2	12	0	6

LA Galaxy 0 at Colorado Rapids 2

August 6, 2005 at INVESCO Field at Mile High Scoring - LA - None

COL – Cunningham (Cooke) 7', Peguero (Unassisted) 30' Referee: Erich Simmons Attendance: 14.714

	Shots	Saves	Fouls	Offsides	Corners
LA	6	6	6	0	4
COL	11	1	15	0	3

LA Galaxy 1 at Chivas USA 0

August 10, 2005 at L.A. Memorial Coliseum Scoring - LA - Donovan (Penalty Kick) 83' Referee: Abbey Okulaja

Attendance: 88.816

	Shots	Saves	Fouls	Offsides	Corners
LA	17	3	14	2	3
CHV	8	5	20	1	1

LA Galaxy 1 at Chicago Fire 2 August 13, 2005 at Soldier Field

Scoring - LA - Vagenas (Donovan) 53'

CHI - Marsch (Penalty Kick) 20', Thorrington (Mapp) 38' Referee: Alex Prus Attendance: 14,899

	Shots	Saves	Fouls	Offsides	Corners
LA	12	3	11	3	7
CHI	10	4	16	3	4

LA Galaxy 3 at D.C. United 2

August 20, 2005 at RFK Stadium Scoring - LA - Own Goal (Boswell) 28', Donovan (Unassisted) 53', Donovan (Jones, Vagenas) 67'

DC - Namoff (Gomez) 37', Moreno (Penalty Kick) 66' Referee: Jair Marrufo

tten	ttendance: 18,863										
	Shots	Saves	Fouls	Offsides	Corners						
.A	9	3	11	6	1						
C	17	4	15	3	4						

LA Galaxy 1 at San Jose Earthquakes 2

August 27, 2005 at Spartan Stadium Scoring – LA – Donovan (Gomez) 37; SJ – Moreno (Chung) 23', Califf (Cerritos) 75' Referee: Abbey Okulaja Attendance: 24,112

	Shots		Fouls	Offsides	Corners
LA	10	7	21	1	4
SJ	13	2	21	3	3

LA Galaxy 1 vs. Chicago Fire 2

September 4, 2005 at The Home Depot Center Scoring – LA – Gomez (Grabavoy) 24' CHI – Rolfe (Barrett, Mapp) 11', Mapp (John) 92+

Attendance: 27,000										
	Shots	Saves	Fouls	Offsides	Corner					
CHI	8	5	18	1	5					
1.4	1//	2	1//	1	7					

LA Galaxy 4 vs. Colorado Rapids 1

September 10, 2005 at The Home Depot Center Scoring – LA – Gomez (Unassisted) 6', Donovan (Albright, Jones) 24', Gomez (Grabavoy) 66', Ramirez (Penalty Kick) 87'; COL – Beckerman (Unassisted) 48' Referee: Brian Hall

	Shots	Saves	Fouls	Offsides	Corners
COL	8	4	10	3	8
LA	16	2	13	2	5

LA Galaxy 2 at Kansas City Wizards 2

September 17, 2005 at Arrowhead Stadium Scoring - LA - Albright (Donovan) 26', Gomez (Donovan) 36' KC - Arnaud (Klein, Preki) 81', Wolff (Unassisted) 86' Referee: Michael Kennedy

	Shots	Saves	Fouls	Offsides	Corners
LA	12	3	18	5	4
KC	17	6	10	1	9

LA Galaxy 1 at FC Dallas 4
September 21, 2005 at Pizza Hut Park Scoring – LA – Own Goal (Rhine) 86'
FCD – Own Goal (Roberts) 34', Mina (Unassisted) 37', Mina (Unassisted) 45', Thompson (O'Brien, Talley) 91+ Referee: Ricardo Salazar

Attendance: 8.923 Shots Saves Fouls

Offsides Corners 14 FCD 16

Galaxy 2 vs. Kansas City Wizards 1 September 25, 2005 at The Home Depot Center

Scoring – LA – Gomez (Donovan, Vagenas) 33', Saragosa (Donovan) 74'; KC – Wolff (Conrad) 72' Referee: Abbey Okulaja Attendance: 22,552

Shots Saves Fouls Offsides Corners 11 16

23

LA Galaxy 2 vs. FC Dallas 1 October 1, 2005 at The Home Depot Center

Scoring – LA – Gomez (Grabavoy, Marshall) 12', Gomez (Unassisted) 46+; FCD – Pitchkolan (Mina, Rhine) 42' Referee: Terry Vaughn Attendance: 25,557

Shots Saves Fouls Offsides Corners 11 6 21 0

LA Galaxy 1 vs. San Jose Earthquakes 3 October 15, 2005 at The Home Depot Center

Scoring - LA - Donovan (Penalty Kick) 68'; SJ - Chung (Mullan) 42', DeRosario (Unassisted) 45', Mullan (Chung, Ching) 77

Referee: Jair Marrufo Attendance: 27.000

SJ	5 5	Saves 2	20	l	4
LA	9	0	14	0	3





RESERVE STANDINGS	GP	W	L	т	PTS	GF	GA	+/-
D.C. United	12	8	4	0	24	26	21	+5
MetroStars	12	5	3	4	19	16	12	+4
New England Revolution	12	5	3	4	19	20	18	+2
FC Dallas	12	6	5	1	19	24	24	0
Colorado Rapids	12	5	4	3	18	29	22	+7
Chicago Fire	12	5	4	3	18	24	20	+4
Kansas City Wizards	12	5	4	3	18	20	18	+2
San Jose Earthquakes	12	5	4	3	18	23	20	+3
LA Galaxy	12	4	5	3	15	20	28	-8
Real Salt Lake	12	4	6	2	14	29	34	-5
Columbus Crew	12	4	7	1	13	19	25	-6
Chivas USA	12	2	9	1	7	15	23	-8

2005 LA GALAXY RESERVE LEAGUE RESULTS

DAY	DATE	OPPONENT	RESULT	GOALSCORERS
Sunday	April 10	vs. Real Salt Lake	4-2 W	Roberts, Ngwenya (2), Gomez
Sunday	April 24	vs. Chivas USA	1-0 W	Gomez
Sunday	May 15	at Real Salt Lake	3-1 W	Ngwenya (2), Gomez
Sunday	May 29	at Chivas USA	2-1 W	Grabavoy, Chisoni
Sunday	June 19	at FC Dallas	2-2 T	Chisoni (2)
Sunday	June 26	at San Jose Earthquakes	0-3 L	_
Sunday	July 10	at MetroStars	0-3 L	_
Monday	September 5	vs. Chicago Fire	2-2 T	Johnson, Ihemelu
Sunday	September 11	vs. Colorado Rapids	2-6 L	Ramirez, Chisoni
Sunday	September 18	at Kansas City Wizards	2-4 L	Chisoni, Gordon
Sunday	October 2	vs. FC Dallas	0-2 L	_
Sunday	October 16	vs. San Jose Earthquakes	2-2 T	Gardner, Nagamura

POS PLAYER GP GS MIN G A C E									
FWD Joseph Ngwenya 5 3 291 4 1 0 0		PLAYER			MIN			С	
MID Herculez Gomez 6 5 445 3 1 0 0 0 0 0 0 0 0 0		Mamba Chisoni							
MID Ned Grabavoy 7 6 494 1 3 3 0 MID Josh Gardner 10 8 678 1 1 2 0 FWD Alan Gordon 7 5 374 1 1 0 0 MID Ugo Ihemelu 1 0 11 1 0 0 0 MID David Johnson 6 5 468 1 0 1 0 0 0 MID Paulo Nagamura 1 1 90 1 0 1 0		. 3 ,							
MID									
FWD Alan Gordon 7 5 374 1 1 0 0 0 MID Ugo Ihemelu 1 0 11 1 0 0 0 0 0		Ned Grabavoy			494				
MID Ugo Ihemelu 1 0 11 1 0 0 MID David Johnson 6 5 468 1 0 1 0 MID Paulo Nagamura 1 1 9 1 0 1 0 MID Guillermo Romirez 2 2 135 1 0 0 0 FWD Ednaldo da Conceicao 10 7 539 0 4 1 0 FWD Ednaldo da Conceicao 10 7 539 0 4 1 0 MID Guillermo Gonzalez 11 10 735 0 4 1 0 MID Guillermo Gonzalez 11 10 735 0 4 1 0 MID Guillermo Gonzalez 11 1 0 4 1 0 MID Josa Maria 4 4 33 0 1 1 0					678				
MID David Johnson 6 5 468 1 0 1 0 MID Paulo Nagamura 1 1 90 1 0 1 0 MID Guillermo Ramirez 2 2 135 1 0 0 0 EWD Ednaldo da Conceicao 10 7 539 0 4 1 0 MID Guillermo Gonzalez 11 10 735 0 4 1 0 MID Guillermo Gonzalez 11 10 735 0 4 1 0 MID Guillermo Gonzalez 11 10 735 0 4 1 0 MID Guillermo Gonzalez 11 10 4 1 0 0 MID Authorical 6 6 483 0 1 1 0 MID Authorical 3 0 58 0 0 0	FWD	Alan Gordon			374				
MID Paulo Nagamura 1 1 90 1 0 1 MID Guillermo Ramirez 2 2 135 1 0 0 0 DEF Troy Roberts 9 8 707 1 0 1 0 FWD Ednaldo da Conceicao 10 7 539 0 4 1 0 MID Guillermo Gonzalez 11 10 735 0 4 1 0 DEF Pablo Chinchilla 6 6 483 0 1 0 0 MID Michael Enfeild 11 7 659 0 1 2 0 MID Kvin Ara (G) 3 3 5 4 353 0 1 1 2 MID Revin Ara (G) 3 3 0 5 4 353 0 1 1 0 MID Federico Bianchi (G) 1	MID	Ugo Ihemelu	1		11				0
MID Guillermo Ramirez 2 2 135 1 0 0 0 DEF Troy Roberts 9 8 707 1 0 1 0 FWD Ednaldo da Conceicao 10 7 539 0 4 1 0 MID Guillermo Gonzalez 11 10 735 0 4 1 0 DEF Pablo Chinchilla 6 6 483 0 1 0 0 MID Michael Enfield 11 7 659 0 1 2 0 MID Probin Hoshimiya (G) 2 2 180 0 1 1 2 0 MID Ryan Shaw (G) 5 4 353 0 1 1 2 0 0 0 0 0 0 0 0 0 0 0 0 0 0 0 0 0 0 0<	MID	David Johnson	6	5	468	- 1	0	- 1	0
DEF	MID	Paulo Nagamura			90			-	
FWD Ednaldo da Conceicao 10 7 539 0 4 1 0	MID	Guillermo Ramirez		2	135	- 1	0	0	0
MID Guillermo Gonzalez 11 10 735 0 4 1 0 DEF Pablo Chinchilla 6 6 6 483 0 1 0 0 MID Michael Enfield 11 7 659 0 1 2 0 MID Dru Hoshimiya (G) 2 2 180 0 1 1 2 MID Ryan Shaw (G) 5 4 353 0 1 1 0 MID Kevin Ara (G) 3 0 58 0 0 0 0 DEF Ben Benditson 4 4 4 360 0 0 0 0 MID Federico Bianchi (G) 1 1 1 90 0 0 0 MID Jason Boyce (G) 1 1 0 45 0 0 0 0 DEF Paul Broome* 4 4 4 329 0 0 1 0 0 DEF Paul Broome* 4 4 4 329 0 0 1 0 0 DEF Paul Broome* 5 4 333 0 0 0 0 0 0 0 DEF Paul Broome* 6 4 4 4 329 0 0 0 1 0 0 DEF David Hernandez (G) 1 0 60 0 0 0 0 DEF John Jones (G) 1 0 45 0 0 0 0 DEF John Jones (G) 1 0 45 0 0 0 0 DEF Athanasios Koubouras (G) 1 0 45 0 0 0 0 DEF Athanasios Koubouras (G) 1 0 15 0 0 0 DEF Aaron Lopez (G) 3 3 246 0 0 0 0 DEF Aaron Lopez (G) 3 3 1 145 0 0 0 DEF Michael Nsien (G) 5 4 367 0 0 0 DEF Michael Nsien (G) 1 0 13 0 0 0 DEF Michael Nsien (G) 1 1 0 13 0 0 0 DEF Tim Roty (G) 1 1 0 13 0 0 0 DEF Tim Roty (G) 1 1 0 145 0 0 0 DEF Tim Roty (G) 1 1 0 145 0 0 0 DEF Tim Roty (G) 1 1 0 145 0 0 0 DEF Tim Roty (G) 1 1 0 13 0 0 0 0 DEF Tim Roty (G) 1 1 1 1 45 0 0 0 0 DEF Tim Roty (G) 1 1 1 45 0 0 0 0 DEF Tim Roty (G) 1 1 1 45 0 0 0 0 DEF Tim Roty (G) 1 1 1 45 0 0 0 0 DEF Tim Roty (G) 1 1 1 45 0 0 0 0 DEF Tim Roty (G) 1 1 1 45 0 0 0 0 DEF Tim Roty (G) 1 1 1 45 0 0 0 0 DEF Tim Roty (G) 1 1 1 45 0 0 0 0 DEF Tim Roty (G) 1 1 1 45 0 0 0 0 DEF Tim Roty (G) 1 1 1 45 0 0 0 0 DEF Tim Roty (G) 1 1 1 45 0 0 0 0 DEF Tim Roty (G) 1 1 1 45 0 0 0 0 DEF Tim Roty (G) 1 1 1 45 0 0 0 0 DEF Tim Roty (G) 1 1 1 45 0 0 0 0 DEF Tim Roty (G) 1 1 1 45 0 0 0 0 DEF Tim Roty (G) 1 1 1 45 0 0 0 0 DEF Tim Roty (G) 1 1 1 45 0 0 0 0 DEF Tim Roty (G) 1 1 1 45 0 0 0 0 DEF Tim Roty (G) 1 1 1 45 0 0 0 0 0 DEF Tim Roty (G) 1 1 1 45 0 0 0 0 0 DEF Tim Roty (G) 1 1 1 45 0 0 0 0 0 DEF Tim Roty (G) 1 1 1 45 0 0 0 0 0 DEF Tim Roty (G) 1 1 1 1 45 0 0 0 0 0 DEF Tim Roty (G) 1 1 1 1 45 0 0 0 0 0 DEF Tim Roty (G) 1 1 1 1 45 0 0 0 0 0 DEF Tim Roty (G) 1 1 1 1 45 0 0 0 0 0 DEF Tim Roty (G) 1 1 1 1 45 0 0 0 0 0 DEF Tim Roty (G	DEF	Troy Roberts	9	8	707	- 1	0	- 1	0
DEF	FWD	Ednaldo da Conceicao	10	7	539	0	4	- 1	0
MID Michael Enfield 11 7 659 0 1 2 0 MID Dru Hoshimiya (G) 2 2 2 180 0 1 1 2 MID Ryan Shaw (G) 5 4 353 0 1 1 0 MID Kevin Ara (G) 3 0 58 0 0 0 0 DEF Ben Benditson 4 4 360 0 0 0 0 MID Jason Boyce (G) 1 1 90 0 0 0 MID Jason Boyce (G) 1 1 90 0 0 0 MID Jason Boyce (G) 1 1 90 0 0 0 MID Jason Boyce (G) 1 0 45 0 0 0 MID Jason Goyce (G) 1 1 0 45 0 0 0 FWD	MID	Guillermo Gonzalez	- 11	10	735	0	4	- 1	0
MID Dru Hoshimiya (G) 2 2 180 0 1 1 2 MID Ryan Shaw (G) 5 4 353 0 1 1 0 MID Kevin Ara (G) 3 0 58 0 0 0 0 DEF Ben Benditson 4 4 360 0 0 0 MID Jesenditson 4 4 360 0 0 0 MID Jason Boyce (G) 1 1 90 0 0 0 MID Jason Boyce (G) 1 0 45 0 0 0 MID Jason Boyce (G) 1 0 45 0 0 0 0 MID Jason Boyce (G) 1 0 45 0 0 0 0 MID Joboid Goodfellow (G) 2 2 180 0 0 0 0 FWD David	DEF	Pablo Chinchilla	6	6	483	0	- 1	0	0
MID Ryan Shaw (G) 5 4 353 0 1 1 0 MID Kevin Ara (G) 3 0 58 0 0 0 0 DEF Ben Benditson 4 4 360 0 0 0 0 MID Federico Bianchi (G) 1 1 90 0 0 0 0 MID Josoph Boyce (G) 1 1 90 0 0 0 0 DEF Paul Broome* 4 4 329 0 0 1 0 MID Jobobi Goodfellow (G) 2 2 180 0 0 0 0 FWD Steve Gonzales (G) 1 0 60 0	MID	Michael Enfield	- 11	7	659	0	1	2	0
MID Kevin Ara (G) 3 0 58 0 0 0 DEF Ben Benditson 4 4 360 0 0 0 MID Federico Bianchi (G) 1 1 90 0 0 0 MID Jason Boyce (G) 1 0 45 0 0 0 0 DEF Paul Broome* 4 4 329 0 0 1 0 MID Jobobi Goodfellow (G) 2 2 180 0 0 0 0 FWD Steve Gonzales (G) 1 0 60 0	MID	Dru Hoshimiya (G)	2	2	180	0	1	1	2
DEF Ben Benditson 4 4 360 0 0 0 MID Federico Bianchi (G) 1 1 90 0 0 0 MID Jason Boyce (G) 1 0 45 0 0 0 0 DEF Paul Broome* 4 4 329 0 0 1 0 MID Jobobi Goodfellow (G) 2 2 180 0 0 0 0 FWD Steve Gonzales (G) 1 0 60 0	MID	Ryan Shaw (G)	5	4	353	0	1	1	0
MID Federico Bianchi (G) 1 1 90 0 0 0 MID Jason Boyce (G) 1 0 45 0 0 0 0 DEF Paul Broome* 4 4 329 0 0 1 0 MID Jobobi Goodfellow (G) 2 2 180 0 0 0 0 FWD Steve Gonzales (G) 1 0 60 0 0 0 0 FWD David Hernandez (G) 1 0 45 0 0 0 0 FWD David Hernandez (G) 1 0 45 0 0 0 0 DEF John Jones (G) 1 0 33 0 0 0 0 MID Chuck Kim (G) 2 0 69 0 0 1 0 0 0 0 MID Tohuchasian (G) 1 0 15	MID	Kevin Ara (G)	3	0	58	0	0	0	0
MID Jason Boyce (G) 1 0 45 0 0 0 DEF Paul Broome* 4 4 329 0 0 1 0 MID Jobobi Goodfellow (G) 2 2 180 0 0 0 0 FWD Steve Gonzales (G) 1 0 60 0 0 0 0 FWD David Hernandez (G) 1 0 45 0	DEF	Ben Benditson	4	4	360	0	0	0	0
DEF Paul Broome*	MID	Federico Bianchi (G)	1	1	90	0	0	0	0
MID Jobobi Goodfellow (G) 2 2 180 0 0 0 FWD Steve Gonzales (G) 1 0 60 0 0 0 FWD David Hernandez (G) 1 0 45 0 0 0 DEF John Jones (G) 1 0 33 0 0 0 MID Chuck Kim (G) 2 0 69 0 1 0 DEF Athanasios Koubouras (G) 1 0 45 0 0 0 MID Tony Lawson (G) 1 0 45 0 0 0 MID Tony Lawson (G) 1 0 15 0 0 0 0 MID Tony Lawson (G) 3 3 246 0 0 0 0 MID Ty Maurin (G) 3 1 145 0 0 0 0 MID Joel Murphy (G) 1	MID	Jason Boyce (G)	1	0	45	0	0	0	0
FWD Steve Gonzales (G) 1 0 60 0 0 0 0 FWD David Hernandez (G) 1 0 45 0 0 0 0 0 0 0 0 0 0 0 0 0 0 0 0 0	DEF	Paul Broome*	4	4	329	0	0	- 1	0
FWD David Hernandez (G)	MID	Jobobi Goodfellow (G)	2	2	180	0	0	0	0
DEF John Jones (G) 1 0 33 0 0 0 MID Chuck Kim (G) 2 0 69 0 0 1 0 DEF Athanasios Koubouras (G) 1 0 45 0 0 0 0 MID Tony Lawson (G) 1 0 15 0 0 0 0 DEF Aaron Lopez (G) 3 3 246 0 0 0 0 MID Ty Maurin (G) 1 1 45 0 0 0 0 MID Carlos Menjivar (G) 3 1 145 0 0 0 0 MID Joel Murphy (G) 1 0 13 0 0 0 0 DEF Michael Nsien (G) 5 5 450 0 0 0 0 DEF Tim Roty (G) 1 1 90 0 0 0	FWD	Steve Gonzales (G)	1	0	60	0	0	0	0
MID Chuck Kim (G) 2 0 69 0 0 1 0 DEF Athanasios Koubouras (G) 1 0 45 0	FWD	David Hernandez (G)	1	0	45	0	0	0	0
DEF Athanasios Koubouras (G) 1 0 45 0 0 0 MID Tony Lawson (G) 1 0 15 0 0 0 0 DEF Aaron Lopez (G) 3 3 246 0 0 0 0 MID Ty Maurin (G) 1 1 45 0 0 0 0 MID Carlos Menjivar (G) 3 1 145 0 0 0 0 MID Joel Murphy (G) 1 0 13 0 0 0 0 MID Chris Rosselli (G) 5 5 450 0 0 2 0 MID Chris Rosselli (G) 1 0 10 0 0 0 0 DEF Tim Roty (G) 1 1 90 0 0 0 0 DEF Khari Stephenson (G) 1 1 69 0 0 0	DEF	John Jones (G)	1	0	33	0	0	0	0
MID Tony Lawson (G) 1 0 15 0 0 0 DEF Aaron Lopez (G) 3 3 246 0 0 0 0 MID Ty Maurin (G) 1 1 45 0 0 0 0 MID Carlos Menjivar (G) 3 1 145 0 0 0 0 MID Joel Murphy (G) 1 0 13 0 0	MID	Chuck Kim (G)	2	0	69	0	0	- 1	0
DEF Aaron Lopez (G) 3 3 3 246 0 0 0 0 0 0 MID Ty Maurin (G) 1 1 1 45 0 0 0 0 0 0 MID Carlos Menjivar (G) 3 1 145 0 0 0 0 0 0 0 0 0 0 0 0 0 0 0 0 0 0 0	DEF	Athanasios Koubouras (G)	1	0	45	0	0	0	0
MID Ty Maurin (G) 1 1 45 0 0 0 MID Carlos Menjivar (G) 3 1 145 0 0 0 0 MID Joel Murphy (G) 1 0 13 0 0 0 0 0 DEF Michael Nsien (G) 5 5 450 0 0 2 0 MID Chris Rosselli (G) 1 0 10 0 0 0 0 DEF Tim Roty (G) 1 1 90 0 0 0 0 DEF Khari Stephenson (G) 1 1 69 0 0 0 0 MID Marcelo Saragosa 1 1 45 0 0 1 0 DEF Michael Umana 5 4 367 0 1 0 MID Diego Walsh (G) 1 1 45 0 0 0	MID	Tony Lawson (G)	1	0	15	0	0	0	0
MID Carlos Menjivar (G) 3 1 145 0 0 0 MID Joel Murphy (G) 1 0 13 0 0 0 0 DEF Michael Nsien (G) 5 5 450 0 0 2 0 MID Chris Rosselli (G) 1 0 10 0 0 0 0 DEF Tim Roty (G) 1 1 90 0 0 0 0 DEF Khari Stephenson (G) 1 1 69 0 0 0 0 MID Marcelo Saragosa 1 1 45 0 0 1 0 DEF Michael Umana 5 4 367 0 0 1 0 MID Diego Walsh (G) 1 1 45 0 0 0 0 DEF Darren Williams (G) 2 2 147 0 0 1 0 DEF Kevin Wilson (G) 1 1 1 90 0 <td>DEF</td> <td>Agron Lopez (G)</td> <td>3</td> <td>3</td> <td>246</td> <td>0</td> <td>0</td> <td>0</td> <td>0</td>	DEF	Agron Lopez (G)	3	3	246	0	0	0	0
MID Joel Murphy (G) 1 0 13 0 0 0 0 DEF Michael Nsien (G) 5 5 450 0 0 2 0 MID Chris Rosselli (G) 1 0 10 0 0 0 0 DEF Tim Roty (G) 1 1 90 0 0 0 0 DEF Khari Stephenson (G) 1 1 69 0 0 0 0 MID Marcelo Saragosa 1 1 45 0 0 1 0 DEF Michael Umana 5 4 367 0 0 1 0 MID Diego Walsh (G) 1 1 45 0 0 0 0 DEF Darren Williams (G) 2 2 147 0 0 1 0 DEF Kevin Wilson (G) 1 1 1 90 0 0 0 0	MID	Ty Maurin (G)	1	1	45	0	0	0	0
DEF Michael Nsien (G) 5 5 450 0 0 2 0 MID Chris Rosselli (G) 1 0 10 0	MID	Carlos Menjivar (G)	3	1	145	0	0	0	0
MID Chris Rosselli (G) 1 0 10 0 0 0 0 DEF Tim Roty (G) 1 1 90 0 0 0 0 DEF Khari Stephenson (G) 1 1 69 0 0 0 0 MID Marcelo Saragosa 1 1 45 0 0 1 0 DEF Michael Umana 5 4 367 0 0 1 0 MID Diego Walsh (G) 1 1 45 0 0 0 0 DEF Darren Williams (G) 2 2 2 147 0 0 1 0 DEF Kevin Wilson (G) 1 1 1 90 0 0 0 0	MID	Joel Murphy (G)	1	0	13	0	0	0	0
DEF Tim Roty (G) 1 1 90 0 0 0 0 DEF Khari Stephenson (G) 1 1 69 0 0 0 0 MID Marcelo Saragosa 1 1 45 0 0 1 0 DEF Michael Umana 5 4 367 0 0 1 0 MID Diego Walsh (G) 1 1 45 0 0 0 0 DEF Darren Williams (G) 2 2 147 0 0 1 0 DEF Kevin Wilson (G) 1 1 90 0 0 0 0	DEF	Michael Nsien (G)	5	5	450	0	0	2	0
DEF Khari Stephenson (G) 1 1 69 0 0 0 MID Marcelo Saragosa 1 1 45 0 0 1 0 DEF Michael Umana 5 4 367 0 0 1 0 MID Diego Walsh (G) 1 1 45 0 0 0 0 DEF Darren Williams (G) 2 2 147 0 0 1 0 DEF Kevin Wilson (G) 1 1 90 0 0 0 0	MID	Chris Rosselli (G)	1	0	10	0	0	0	0
MID Marcelo Saragosa 1 1 45 0 0 1 0 DEF Michael Umana 5 4 367 0 0 1 0 MID Diego Walsh (G) 1 1 45 0 0 0 0 DEF Darren Williams (G) 2 2 147 0 0 1 0 DEF Kevin Wilson (G) 1 1 90 0 0 0 0	DEF	Tim Roty (G)	1	1	90	0	0	0	0
DEF Michael Umana 5 4 367 0 0 1 0 MID Diego Walsh (G) 1 1 45 0 0 0 0 0 DEF Darren Williams (G) 2 2 147 0 0 1 0 DEF Kevin Wilson (G) 1 1 90 0 0 0 0	DEF	Khari Stephenson (G)	1	1	69	0	0	0	0
MID Diego Walsh (G) 1 1 45 0 0 0 0 DEF Darren Williams (G) 2 2 147 0 0 1 0 DEF Kevin Wilson (G) 1 1 90 0 0 0 0	MID	Marcelo Saragosa	1	1	45	0	0	1	0
DEF Darren Williams (G) 2 2 147 0 0 1 0 DEF Kevin Wilson (G) 1 1 90 0 0 0 0	DEF	Michael Umana	5	4	367	0	0	1	0
DEF Kevin Wilson (G) 1 1 90 0 0 0 0	MID	Diego Walsh (G)	1	1	45	0	0	0	0
	DEF	Darren Williams (G)	2	2	147	0	0	1	0
Totals 12 12 1,080 20 19 17 0	DEF	Kevin Wilson (G)	1	1	90	0	0	0	0
		Totals	12	12	1,080	20	19	17	0

GAME-WINNING GOALS: Herculez Gomez (2), Joseph Ngwenya (1), Mamba Chisoni (1) GAME-WINNING ASSISTS: Pablo Chinchilla (1), Josh Gardner (1), Guillermo Gonzalez (1) PENALTY KICK GOALS/ATTEMPTS: 1/1 Joseph Ngwenya, 1/1 Ned Grabavoy

INDIVIDUAL GOALKEEPING

POS	GOALKEEPER	GP	GS	MIN	GA	GAA	PG	PA	W	L	т	SO
GK	Josh Saunders	1	0	15	0	0.00	0	0	0	0	0	0
GK	Steve Cronin	11	- 11	975	24	2.18	1	2	4	4	3	1
GK	Steve Gonzalez	1	1	90	4	4.00	0	0	0	-1	0	0
	Team totals	12	12	1,080	28	2.33	1	2	4	5	3	1







Front Row L-R:

Second Row L-R:

Paul Broome, Jovan Kirovski, Alejandro Moreno, Cobi Jones, Kevin Hartman, President and General Manager Doug Hamilton, Dan Popik, Peter Vagenas, Carlos Ruiz, Marcelo Saragosa, Ned Grabavoy. Chris Aloisi, Equipment Manager Raul Vargas, Strength and Conditioning Coach Shad Forsythe, Technical Advisor Jürgen Kinsmann, Assistant Coach Martin Vasquez, Head Coach Sigi Schmid, Goalkeeper Coach Zak Abdel, Assistant Coach Kevin Esparza, Head Athletic Trainer Ivan Pierra, Team Administrator Anthony Garcia, Josh Gardner.

Third Row L-R:

Chris Albright, Sasha Victorine, Andreas Herzog, Danny Califf, Hong Myung Bo, Tyrone Marshall, Ryan Suarez, Joseph Ngwenya, Ricky Lewis, Arturo Torres, Scot Thompson, Guillermo Gonzalez.

2004 SEASON

Final Record 11-9-10, 43 pts. (Second, Western Conference)

The Galaxy finished the regular season as the second place team in the Western Conference, ending the season with an 11-9-10 record and collecting 43 points in the process.

At The Home Depot Center, Los Angeles finished the season tied for the second best home record 8-2-5 in MLS. On the road, the Galaxy finished tied for the fourth best record in MLS at 3-7-5.

For the second consecutive season, the Galaxy topped Major League Soccer in average attendance with an impressive 23,809 per contest. In addition, the Galaxy became the first club in MLS history to draw more than 20,000 fans per game in thirteen of fifteen home games, including closing out the season with three consecutive sell out crowds for a total of five on the season.

The Galaxy jumped out to a quick start, going unbeaten in their first four games before finishing at 7-5-3, 24 pts over the first 15 games. It was stalwart forward Carlos Ruiz and offseason acquisitions, forward Jovan Kirovski and midfielder Andreas Herzog that sparked the club's fast start combining for 16 goals and seven assists. All three were later voted to the 2004 MLS All-Star squad along with teammates Chris Albright and Cobi Jones.

In the second half, the Galaxy won their first two games before going winless over the next seven games (0-2-5) and posted a 4-4-7 record for 19 points. On August 18, LA appointed former U.S. and Costa Rica National Team manager Steve Sampson as head coach. With seven games remaining in the season, Sampson needed only two games to get his first victory and helped the Galaxy clinch a playoff berth for the ninth straight season.

In the conference semifinal, the Galaxy lost the first leg on the road to the Colorado Rapids 1-0 before winning the return leg at home 2-0 to advance to the Western Conference Final. However, the Galaxy were unable to find a breakthrough against the home side, the Kansas City Wizards, losing 2-0 to end the club's postseason run.

DATE	OPPONENT	RESULT	ATT.	W-L-T	POS.	PTS	Galaxy Goals
04/03	New England	W 3-2	25,152	1-0-0	1	3	Ruiz 30', Herzog 59', Kirovski 69'
04/10	D.C. United	T 1-1	27,000	1-0-1	1	4	Ruiz 85'
04/17	at Colorado	T 1-1	13,417	1-0-2	1	5	Ruiz 20'
04/24	Columbus	W 2-0	20,317	2-0-2	1	8	Ruiz 59', Ruiz 83'
05/01	at New England	L 1-2	13,811	2-1-2	TI	8	Moreno 90'
05/08	at Dallas	W 3-1	6,755	3-1-2	1	11	Kirovski 57', Kirovski 65', Ruiz 90
05/15	Colorado	T 1-1	20,882	3-1-3	1	12	Moreno 61'
05/19	at D.C. United	W 4-2	13,043	4-1-3	1	15	Moreno 35', Moreno 39', Moreno 43', Ngwenya 44'
05/22	at San Jose	L 2-4	12,207	4-2-3	1	15	Herzog 61', Ngwenya 74'
05/29	Dallas	W 4-1	18,460	5-2-3	1	18	Victorine 9', own goal 65', Kirovski 72', Kirovski 94+
06/05	Kansas City	L 1-2	2,774	5-3-3	1	18	Moreno 59'
06/12	Chicago	W 3-2	23,358	6-3-3	1	21	Herzog 10', Ngwenya 81', Albright 93+
06/19	at MetroStars	L 1-2	14,371	6-4-3	TI	21	Herzog 47'
06/23	MetroStars	L 0-3	18,342	6-5-3	TI	21	None
06/27	at Chicago	W 1-0	14,212	7-5-3	1	24	Kirovski 79'
07/04	San Jose	W 2-1	27,000	8-5-3	1	27	Ruiz 45', Ruiz 55'
07/10	Colorado	W 2-0	24,895	9-5-3	1	30	Grabavoy 39', Ruiz 80'
07/14	at Colorado	T 0-0	13,050	9-5-4	1	31	None
07/17	at D.C. United	T 1-1	17,671	9-5-5	1	32	Ruiz 66'
07/24	at Kansas City	T 2-2	9,505	9-5-6	1	33	Victorine 67', Marshall 95+
08/08	at MetroStars	L 0-3	14,687	9-6-6	1	33	None
08/14	Columbus	T 0-0	21,285	9-6-7	1	34	None
08/21	Chicago	T 1-1	26,672	9-6-8	TI	35	Ruiz 89'
09/04	at Columbus	L 1-3	17,928	9-7-8	3	35	Ngwenya 45'
09/11	San Jose	W 2-1	27,000	10-7-8	T2	38	Victorine 36', Torres 75'
09/18	at Dallas	L 0-2	9,289	10-8-8	3	38	None
09/25	at San Jose	T 0-0	27,030	10-8-9	T2	39	None
10/02	Kansas City	T 1-1	27,000	10-8-10	T2	40	Marshall 65'
10/09	Dallas	W 2-0	27,000	11-8-10	2	43	Kirovski 68', Kirovski 85'
10/16	at Kansas City	L 0-1	20,435	11-9-10	2	43	None

2004 GOALS SCORED TIMELINE

Minute	0-15	16-30	31-45	46-60	61-75	76-90	Total	
Goals	2	2	8	6	12	12	42	

Minute	0-15	16-30	31-45	46-60	61-75	76-90	Total	
Goals	4	4	10	4	13	5	40	



y (Moreno 76' 1) a (Torres 57') Gonzalez 85"

2004 LINEUPS

HISTORY



HISTORY



		ANCES				_									
UNF	POS	PLAYER	GP	GS	MIN	G	Α	SHT	SOG	FC	FS	OFF	СК	С	Ε
20	F	Carlos Ruiz	20	18	1587	-11	2	63	36	46	41	25	0	5	0
7	F	Jovan Kirovski	24	23	1984	8	2	59	25	21	23	19	34	2	0
15	F	Alejandro Moreno	25	12	1297	6	2	29	12	26	41	10	0	0	0
10	М	Andreas Herzog	27	25	2048	4	7	68	26	27	48	2	97	7	0
27	F-M	Joseph Ngwenya	22	8	880	4	2	17	8	18	26	7	0	0	0
- 11	М	Sasha Victorine	26	25	2265	3	3	21	9	26	24	4	0	0	0
14	D	Tyrone Marshall	18	17	1449	2	-1	3	3	31	12	0	0	4	0
5	D	Chris Albright	24	24	2111	-1	6	15	6	37	33	1	0	7	-1
12	М	Ned Grabavoy	15	-11	928	-1	3	7	7	15	14	1	19	2	0
21	М	Arturo Torres	18	5	599	-1	2	13	6	9	3	0	0	0	0
13	М	Cobi Jones	23	20	1751	0	5	19	6	12	30	5	15	-1	0
2	D	*Ricky Lewis	13	8	855	0	2	0	0	15	9	0	0	0	0
4	D	Paul Broome	22	20	1758	0	1	5	3	30	23	0	0	7	0
26	М	Marcelo Saragosa	26	24	2123	0	1	9	1	62	60	0	0	6	0
8	М	Peter Vagenas	12	10	913	0	1	2	0	12	15	0	0	3	0
28	D	Chris Aloisi	4	3	281	0	0	1	0	10	7	0	0	3	0
23	D	Danny Califf	13	10	855	0	0	3	2	18	11	0	0	2	0
6	М	Josh Gardner	2	0	25	0	0	1	0	1	0	0	0	0	0
9	М	Guillermo Gonzalez	6	1	114	0	0	3	0	1	0	1	- 1	1	0
16	F	Alan Gordon	3	2	142	0	0	4	2	4	1	0	0	0	0
22	GK	Kevin Hartman	30	30	2655	0	0	0	0	0	7	0	0	0	0
18	D	Hong Myung Bo	13	9	858	0	0	1	1	12	2	0	0	2	0
1	GK	Dan Popik	1	0	45	0	0	0	0	0	0	0	0	0	0
3	D	Ryan Suarez	26	25	2154	0	0	4	3	51	31	0	0	8	0
17	D	Scot Thompson	1	0	1	0	0	0	0	0	0	0	0	0	0
		Own-goals received				1									
		Team Totals	30	30	2700	42	40	347	156	484	469	75	166	60	1
		Opponent totals	30	30	2700	40	36	382	167	488	462	46	163	47	1

GAME-WINNING GOALS: Jovan Kirovski 4, Carlos Ruiz 2, Arturo Torres 1, Alejandro Moreno 1, Ned Grabavoy 1, Chris Albright 1

GAME-WINNING ASSISTS: Sasha Victorine 2, Ned Grabavoy 2, Peter Vagenas 1, Carlos Ruiz 1, Tyrone Marshall 1, Ricky Lewis 1, Andreas Herzog 1, Chris Albright 1S

PENALTY KICK GOALS/ATTEMPTS: Carlos Ruiz 2-3, Jovan Kirovski 1-1, Andreas Herzog 1-1

INDIVIDUAL GOALKEEPING

UNF	POS	GOALKEEPER	GP	GS	MIN	SHTS	SV	GA	GAA	PG	PA	W	L	Т	SO
22	GK	Kevin Hartman	30	30	2655	164	117	39	1.32	4	5	-11	8	10	7
1	GK	Dan Popik	1	0	45	3	2	1	2.00	0	0	0	-1	0	0
		Team totals	30	30	2700	167	119	40	1.33	4	5	11	9	10	7
		Opponent totals	30	30	2700	156	109	42	1.40	4	5	9	-11	10	7

^{* =} Ended 2004 season with another club. Only Galaxy statistics listed here.

vs. New England	vs. D.C. United	at Colorado	vs. Columbus	at New England
W 3-2 April 3	T 1-1 April 10	T 1-1 April 17	W 2-0 April 24	L 1-2 May 1
GK – Hartman	GK – Hartman	GK – Hartman	GK – Hartman	GK – Hartman©
D – Albright	D – Albright	D – Albright	D – Albright	D – Albright
D – Califf	D – Califf	D – Califf	D – Califf© (Suarez 67')	D – Suarez
D – Suarez	D – Hong	D – Marshall	D – Marshall	D – Marshall
D – Marshall (Lewis 46')	D – Broome (Marshall 61')	D – Lewis	D – Broome	D – Broome
M – Torres (Saragosa 69') M – Vagenas©	M – Torres (Jones 67') M – Vagenas© (Ngwenya 72')	M – Vagenas© M – Herzog (Saragosa 68')	M – Grabavoy M – Saragosa	M – Grabavoy (Moreno 76' M – Saragosa
M – Vagenase M – Herzog 1 (Moreno 89')	M - Herzog	M – Victorine	M – Saragosa M – Ngwenya (Torres 74')	M - Ngwenya (Torres 57')
M – Victorine	M – Victorine	M – Torres (Ngwenya 46')	M – Herzog (Moreno 89')	M – Herzog
F – Kirovski 1	F – Kirovski	F – Kirovski	F – Kirovski	F – Kirovski (Gonzalez 85')
F – Ruiz 1	F – Ruiz 2	F – Ruiz 3	F – Ruiz 4, 5	F – Ruiz
at Dallas	vs. Colorado	at DC United	at San Jose	vs. Dallas
W 3-1 May 8	T 1-1 May 15	W 4-2 May 19	L 2-4 May 22	W 4-1 May 29
GK - Hartman©	GK – Hartman©	GK – Hartman©	GK – Hartman©	GK – Hartman©
D – Albright	D – Albright	D – Albright	D – Albright	D – Albright
D – Suarez	D – Lewis	D – Suarez	D – Suarez	D – Suarez
D – Marshall (Hong 81')	D – Suarez	D – Hong	D – Hong	D – Hong
D – Lewis	D – Hong	D – Broome M – Victorine	D – Broome (Lewis 58')	D – Lewis
M – Grabavoy	M – Victorine		M – Jones (Torres 69') M – Victorine	M – Jones (Gonzalez 89')
M - Saragosa	M – Saragosa	M – Saragosa M – Herzog (Grabavoy 74')	M - Victorine M - Saragosa	M – Saragosa M – Victorine 1
M – Ngwenya (Jones 46') M – Herzog (Moreno 72')	M – Herzog M – Jones (Ngwenya 71')	M – Herzog (Grabavoy 74) M – Jones (Lewis 94+)	M – Saragosa M – Herzog 2 (Grabavoy 73')	M – Victorine 1 M – Herzog (Broome 82')
F – Kirovski 2, 3	F – Kirovski	F – Ngwenya 1 (Torres 71')	F – Ngwenya 2	F – Kirovski 4, 5
F – Ruiz 6	F – Ruiz (Moreno 28' 2)	F – Moreno 3, 4, 5	F – Moreno	F – Moreno (Ngwenya 85')
	(
vs. Kansas City	vs. Chicago	at MetroStars	vs. MetroStars	at Chicago
L 1-2 June 5	W 3-2 June 12	L 1-2 June 19	L 0-3 June 23	W 1-0 June 27
GK - Hartman©	GK - Hartman©	GK - Hartman© (Popik 46')	GK – Hartman©	GK - Hartman©
D – Albright	D - Albright 1 (Thompson 95+)		D – Broome	D – Albright
D - Suarez	D – Aloisi	D - Califf (Hong 64')	D - Califf	D – Broome
D – Hong	D – Lewis	D – Suarez	D - Lewis (Victorine 46')	D - Califf (Hong 46')
D – Lewis	D – Suarez (Broome 60')	D – Lewis	D – Suarez (Ngwenya 67')	D – Suarez
M – Jones	M – Jones	M – Jones	M – Jones	M – Grabavoy (Ruiz 70')
M – Saragosa	M – Saragosa	M – Saragosa	M – Saragosa	M – Herzog
M – Victorine	M – Victorine	M – Victorine	M – Grabavoy (Moreno 73')	M – Saragosa (Torres 65')
M – Herzog	M – Herzog 3 (Grabavoy 78')	M – Herzog 4	M – Herzog	M – Victorine
F – Kirovski (Torres 82')	F – Moreno	F - Moreno	F – Kirovski F – Ruiz	F – Kirovski 6 F – Moreno
F – Moreno 6 (Ngwenya 68')	F – Ngwenya 3	F – Ngwenya (Grabavoy 78')	r – Kuiz	r – Moreno
C I	Calaurada	at Calaurala	at D.C. United	-t V Cit
vs. San Jose W 2-1 July 4	vs. Colorado W 2-0 July 10	at Colorado T 0-0 July 14	T 1-1 July 17	at Kansas City T 2-2 July 24
GK – Hartman©	GK – Hartman©	GK - Hartman©	GK – Hartman©	GK - Hartman©
D – Albright	D – Aloisi	D – Albright	D – Broome	D – Albright
D – Aloisi	D – Suarez	D – Marshall	D – Marshall (Lewis 35')	D – Marshall 1
D – Marshall	D – Marshall	D – Suarez	D – Hong	D – Sugrez
D - Suarez	D – Broome	D – Broome	D – Suarez	D – Broome
M – Saragosa (Lewis 46')	M – Jones	M – Jones (Moreno 66')	M - Herzog (Kirovski 49+)	M - Saragosa (Moreno 87')
M – Jones	M – Victorine	M – Grabavoy (Aloisi 79')	M – Saragosa	M – Jones
M – Grabavoy	M – Gonzalez (Moreno 54')	M - Victorine	M - Victorine	M – Victorine 2
M – Herzog	M – Grabavoy 1	M – Herzog (Ngwenya 66')	M - Torres (Jones 68')	M – Herzog
F – Kirovski (Moreno 84')	F – Kirovski	F – Kirovski	F – Ruiz 10	F – Ruiz
F – Ruiz 7, 8 (Ngwenya 88')	F – Ruiz 9 (Ngwenya 90')	F – Ruiz	F – Moreno	F – Kirovski
at MetroStars	vs. Columbus	vs. Chicago	at Columbus	vs. San Jose
L 0-3 August 8	T 0-0 August 14	T 1-1 August 21	L 1-3 September 4	W 2-1 September 11
GK - Hartman©	GK - Hartman©	GK - Hartman©	GK – Hartman© D – Califf	GK - Hartman
D - Albright (Sent Off 68')	D - Broome	D – Broome D – Marshall		D – Albright D – Broome
D – Marshall D – Suarez (Hong 75')	D — Marshall D — Hong	D – Marshall D – Suarez	D – Hong (Torres 42') D – Suarez	D – Broome D – Marshall
D - Suarez (Hong 75) D - Broome (Vagenas 71')	D – Hong D – Victorine	D - Suarez D - Victorine	M - Albright	D - Marshall D - Suarez (Califf 86')
M - Saragosa	M – Saragosa	M - Grabavoy (Gonzalez 76')	M – Albright M – Grabavoy (Gonzalez 58')	M – Jones© (Torres 72' 1)
M – Herzog	M – Saragosa M – Grabavoy (Vagenas 78')	M – Jones	M - Herzog (Gardner 76')	M - Saragosa
M – Jones	M – Herzog	M – Herzog (Torres 76')	M – Vagenas	M - Vagenas
M – Victorine	M – Jones (Torres 70')	M – Saragosa	M – Victorine	M – Victorine 3
E Duis	E Duiz	E Puis 11	E Nawanya 4	E Horzog (Nawanya 641)

GK - Hartman D - Albright (Torres 64')

F – Kirovski (Moreno 71')

D - Broome D - Marshall

F - Ruiz

 $\mathsf{D}-\mathsf{Suarez}$ M – Jones© M - Saragosa (Gonzalez 82')

M – Vagenas M - Victorine F - Herzog (Ngwenya 64') M - Saragosa F - Ruiz (Gordon 92+)

at San Jose T 0-0 September 25 GK - Hartman D - Broome D - Marshall

F - Kirovski (Moreno 64')

D – Suarez D - Victorine M - Jones© M - Kirovski (Califf 89') M - Moreno (Torres 65')

vs. Kansas City T 1-1 October 2 vs. Dallas W 2-0 October 9 GK - Hartman GK - Hartman© D - Albright D - Albright D - Broome D - Marshall 2 D - Suarez (Califf 46') M - Jones© (Torres 86') M – Saragosa

M – Vagenas

M - Victorine

M – Kirovski

F - Ruiz (Ngwenya 82')

F - Kirovski (Moreno 26')

D - Victorine D - Califf D - Broome M - Moreno (Herzog 61') M - Saragosa Torres (Gardner 79') M - Vagenas M - Kirovski 7, 8

F - Gordon (Ngwenya 73')

F – Ngwenya 4 F – Kirovski

F - Moreno at Kansas City L 0-1 October 16 GK - Hartman D - Albright D - Califf

F - Herzog (Ngwenya 64')

D - Suarez D - Broome M - Jones© (Herzog 61') M – Kirovski M - Saragosa

M – Victorine (Ngwenya 60') F – Gordon (Ruiz 68')







LA Galaxy 3 vs. New England Revolution 2 April 3, 2004 at The Home Depot Center Scoring – LA – Ruiz (Torres, Herzog) 30', Herzog (Ruiz) 59', Kirovski (Victorine) 69'; NE – Heaps (Cancela) 48', Noonan (Unassisted) 68 Referee: Alex Prus

Attendance: 25,152 Shots Saves Fouls 13 7 12 Offsides Corners

LA Galaxy 1 vs. D.C. United 1 April 10, 2004 at The Home Depot Center Scoring – LA – Ruiz (Unassisted) 85' DC – Cerritos (Gros, Stewart) 68' Referee: Terry Vaughn Attendance: 27,000

Shots Saves Fouls 9 1 17 Offsides

LA Galaxy 1 at Colorado Rapids 1 April 17, 2004 at INVESCO Field at Mile High Scoring – LA – Ruiz (Kirovski) 20'
COL – Peguero (De La Torre) 9'
Referee: Michael Kennedy Attendance: 13,417

Shots Saves Fouls

LA Galaxy 2 vs. Columbus Crew 0 April 24, 2004 at The Home Depot Center Scoring – LA – Ruiz (Penalty Kick) 59', Ruiz (Broome) 83'

Referee: Ricardo Salazar
Attendance: 20,317
Shots Saves Fouls
CLB 9 3 15 Offsides Corners

LA Galaxy 1 at New England Revolution 2 May 1, 2004 at Gillette Stadium

Scoring – LA – Moreno (Unassisted) 94+; NE – Franchino (Twellman, Noonan) 4', Cancela (Penalty Kick) 71' Referee: Kevin Terry

Attendance: 13,81 Shots Saves Fouls 8 2 23 Offsides Corners LA NE

LA Galaxy 3 at Dallas Burn 1 May 8, 2004 at Cotton Bowl

Scoring – LA – Kirovski (Albright, Jones) 57', Kirovski (Ruiz, Albright) 65', Ruiz (Unassisted) 94+; DAL – Nhleko (O'Brien, Valakari) 6'

Referee: Abbey Okulaja Attendance: 6,755

Shots Saves Fouls Offsides Corners DAL

LA Galaxy 1 vs. Colorado Rapids 1 May 15, 2004 at The Home Depot Center Scoring - LA - Moreno (Unassisted) 61'

COL - Peguero (Henderson, Crawford) 71' Referee: Erich Simmons

Attendance: 20,882

Shots Saves Fouls Offsides Corners COL

LA Galaxy 4 at D.C. United 2 May 19, 2004 at RFK Stadium

Scoring – LA – Moreno (Herzog) 35', Moreno (Herzog) 39', Moreno (Herzog) 43', Ngwenya (Moreno, Albright) 44' DC - Cerritos (Namoff) 47+, Adu (Unassisted) 67'

Referee: Alex Prus

Attendance: 13,043 Shots Saves Fouls Offsides Corners LA DC 10 10 20

LA Galaxy 2 at San Jose Earthquakes 4 May 22, 2004 at Spartan Stadium

Scoring – LA – Herzog (Ngwenya, Albright) 61', Ngwenya

SJ – Ching (Mulrooney) 45', Ching (DeRosario, Mulrooney) 48', Mullan (De Rosario) 54', DeRosario (Unassisted) 79' Referee: Jair Marrufo

Attendance: 12, 207 Shots Saves Fouls Offsides Corners

LA Galaxy 4 vs. Dallas Burn 1 May 29, 2004 at The Home Depot Center Scoring – LA – Victorine (Jones, Moreno) 9', Own Goal (Jolley) 65', Kirovski (Saragosa, Jones) 72', Kirovski (Penalty

DAL – O'Brien (Unassisted) 71' Referee: Michael Kennedy

Attendance: 18,460

Shots Saves Fouls Offsides Corners

DAL 11 4 20 2 5

LA Galaxy 1 vs. Kansas City Wizards 2
June 5, 2004 at The Home Depot Center
Scoring – LA – Moreno (Lewis, Victorine) 59

KC – Gomez (Unassisted) 65', Gutierrez (Wolff, Klein) 86' Referee: Ricardo Valenzuela Attendance: 22,774

Shots Saves Offsides

LA Galaxy 3 vs. Chicago Fire 2 June 12, 2004 at The Home Depot Center Scoring – LA – Herzog (Ngwenya) 10', Ngwenya (Albright) 81', Albright (Victorine, Grabavoy) 93+ CHI - Razov (Unassisted) 28', Razov (Penalty Kick) 67' Referee: Hector Tobon

Attendance: 23,358 Shots Saves Fouls Offsides Corners

LA Galaxy 1 at MetroStars 2 June 19, 2004 at Giants Stadium

Scoring - LA - Herzog (Penalty Kick) 47' MET – Arena (Magee) 42', Magee (Flores) 90' Referee: Ricardo Salazar

Attendance: 14,371

Shots Saves Fouls Offsides Corners MET

LA Galaxy 0 vs. MetroStars 3
June 23, 2004 at The Home Depot Center
Scoring – LA – None; MET – Guevara (Clark) 16', Gaven (Guevara) 39', Gaven (Guevara) 43'

Referee: Abbey Okulaja Attendance: 18,342

Shots Saves Fouls Offsides Corners MET

LA Galaxy 1 at Chicago Fire 0 June 27, 2004 at Soldier Field

Scoring – LA – Kirovski (Unassisted) 79' CHI - None

Referee: Terry Vaughn Attendance: 14,212

11

Offsides Corners Shots Saves Fouls 19 CHI

LA Galaxy 2 vs. San Jose Earthquakes 1 July 4, 2004 at The Home Depot Center

Scoring – LA – Ruiz (Albright, Herzog) 46+, Ruiz (Grabavoy, Lewis) 55'; SJ – DeRosario (Ching) 41' Referee: Kevin Scott

23

Attendance: 27,000 Shots Saves Offsides 18 23

LA Galaxy 2 vs. Colorado Rapids 0
July 10, 2004 at The Home Depot Center
Scoring – LA – Grabavoy (Unassisted) 39', Ruiz (Unassisted) 80' COL - None Referee: Abbey Okulaja Attendance: 24,895

Shots Saves Fouls Offsides Corners

LA Galaxy 0 at Colorado Rapids 0
July 14, 2004 at INVESCO Field at Mile High Scoring - LA - None COL - None

Referee: Ricardo Salazar Attendance: 13,050

Offsides Corners Shots Saves COL

LA Galaxy 1 at D.C. United 1 July 17, 2004 at RFK Stadium Scoring – LA – Ruiz (Penalty Kick) 66' DC – Nelsen (Moreno, Kovalenko) 46+ Referee: Kevin Stott Attendance: 17,671

Shots Saves

LA Galaxy 2 at Kansas City Wizards 2 July 24, 2004 at Arrowhead Stadium

Scoring - LA - Victorine (Jones) 67', Marshall (Herzog) 95+ KC - Arnaud (Jewsbury, Gutierrez) 59', Jewsbury (Klein, Arnaud) 61' Referee: Hector Tobon

Attendance: 9,505

Shots Saves 18 3 Fouls Offsides Corners

LA Galaxy 0 at MetroStars 3 August 8, 2004 at Giants Stadium

Scoring – LA – None MET – Guevara (Penalty Kick) 36', Gaven (Magee, Wolyniec) 61', Wolyniec (Glen, Guervara) 64

Referee: Alex Prus Attendance: 14,687

Shots Saves Fouls Offsides Corners

LA Galaxy 0 vs. Columbus Crew 0 August 14, 2004 at The Home Depot Center

Scoring - LA - None CLB - None

Referee: Michael Kennedy Attendance: 21,285

Shots Saves Fouls 12 2 16 Offsides Corners

LA Galaxy 1 vs. Chicago Fire 1 August 21, 2004 at The Home Depot Center

Scoring - LA - Ruiz (Torres, Jones) 89' CHI - Ralph (Whitfield) 67 Referee: Kevin Scott

Attendance: 26,672

Shots Saves Offsides Fouls Corners CHI 16

LA Galaxy 1 at Columbus Crew 3 September 4, 2004 at Columbus Crew Stadium

Scoring – LA – Ngwenya (Herzog) 46+ CLB – Paule (Buddle, Sanneh) 26', Paule (Unassisted) 41', Paule (Penalty Kick) 68'

Referee: Mark Geiger Attendance: 17,928

Offsides Shots Saves Fouls 12 CLB 16 15

LA Galaxy 2 vs. San Jose Earthquakes 1
September 11, 2004 at The Home Depot Center
Scoring – LA – Victorine (Unassisted) 36', Torres (Vagenas,

SJ - Ekelund (Unassisted) 77' Referee: Terry Vaughn Attendance: 27,000

Shots Saves Fouls 17 Offsides Corners

LA Galaxy 0 at Dallas Burn 2 September 18, 2004 at Cotton Bowl Scoring – LA – None

DAL - Johnson (Unassisted) 10', Johnson (Unassisted) 44' Referee: Abbey Okulaja

Attendance: 9,289

Saves Shots Fouls Offsides Corners DAL

LA Galaxy 0 at San Jose Earthquakes 0 September 25, 2004 at Spartan Stadium

Scoring – LA – None SJ - None Referee: Kevin Terry Attendance: 27,030

Shots

LA Galaxy 1 vs. Kansas City Wizards 1 October 2, 2004 at The Home Depot Center Scoring - LA - Marshall (Kirovski) 65' KC - Own Goal (Victorine) 89' Referee: Michael Kennedy

Attendance: 27,000 Shots Saves

Fouls 10 Offsides Corners

LA Galaxy 2 vs. Dallas Burn 0 October 9, 2004 at The Home Depot Center Scoring – LA – Kirovski (Unassisted) 68', Kirovski

(Unassisted) 85' DAL - None Referee: Jair Marrufo Attendance: 27,000

Shots Saves Fouls 19 Offsides DAL 13

LA Galaxy 0 at Kansas City Wizards 1 October 16, 2004 at Arrowhead Stadium Scoring – LA – None KC – Wolff (Unassisted) 23'

Referee: Alex Prus Attendance: 20,435

Saves 4 Shots Fouls 22 Offsides Corners

142





Front Row L-R:

Herculez Gomez, Ricky Lewis, Simon Elliott, Cobi Jones, Kevin Hartman, President and General Manager Doug Hamilton, Dan Popik, Mauricio Cienfuegos, Carlos Ruiz, Alex Pineda Chacon,

Second Row L-R:

Jose Retiz, Assistant Coach Kevin Esparza, Equipment Manager Raul Vargas, Strength and Conditioning Coach Jim Liston, Assistant Coach Ralph Perez, Head Coach Sigi Schmid,

Goalkeeper Coach Zak Abdel, Head Athletic Trainer Ivan Pierra, Team Administrator Eddie Hidalgo,

Third Row L-R:

Jesus Ochoa Isaias Bardales Jr., Scot Thompson, Chris Albright, Sasha Victorine, Danny Califf,

Alexi Lalas, Hong Myung Bo, Ezra Hendrickson, Tyrone Marshall, Gavin Glinton.

2003 SEASON

Final Record 9-12-9, 36 pts. (Fourth, Western Conference)

The LA Galaxy finished the regular season as the fourth place team in the Western Conference, ending the season with a 9-12-9 record and collecting 36 points in the process. The 2003 season also marked the first time in Major League Soccer's eight year history that one team hosted both the Pepsi MLS All-Star Game and the MLS Cup final in the same season.

Los Angles finished with a 9-3-3 record at home, the second-best home mark in MLS and led the league in attendance, drawing 329,752 fans to The Home Depot Center. That number was good enough for an average of 21,983, up 15.4 percent from the 19,047 they drew in 2002, the club's last season in the Rose Bowl.

Forced to play a league-record eight games at the start of the season on the road while construction was completed at The Home Depot Center, the defending MLS Cup Champions posted a 0-4-4 record over the first two months and went on to post an 0-9-6 road mark on the year.

In June, the team settled into a comfortable rhythm, posting a 3-1-2, including a record of 3-0-1 at the new cathedral for soccer in the Americas. July was a light month in league play for the Galaxy as the team spent nearly two weeks competing against some of the best club sides in the world at Peace Cup Korea 2003.

After returning stateside, the team ran off a 4-1-1 mark over the remainder of July and all of August, bolstered by a three-pronged strike force of Guatemalan Carlos Ruiz, Alejandro Moreno and mid-season acquisition, Diego Serna.

The Galaxy and The Home Depot Center presented the 2003 MLS All-Star Game on August 2. The All-Star Game was a hotly contested battle between a team of MLS All-Stars and Mexican club CD Guadalajara in front of a sold-out crowd of 27,000 that resulted in a 3-1 victory for the MLS side, thanks to MVP and hometown hero, Galaxy striker Carlos Ruiz.

In the last two months of the season, the Galaxy faded but were able to maintain their position in the MLS Cup Playoff race, despite posting losing records in September (1-3-0) and October (1-2-1). For the eighth time in club history, the Galaxy would qualify for the playoffs, only to come up against the top seeded San Jose Earthquakes.

In the first leg of the home-and-home, aggregate goal, conference semifinal at The Home Depot Center, the Galaxy would shock the Earthquakes 2-0. In the return leg in San Jose, LA would jump out to a 2-0 lead and a 4-0 aggregate goal lead, only for San Jose to respond in one of the best comebacks in MLS History, scoring five consecutive goals to knock LA out of the playoffs.

DATE	OPPONENT	RESULT	ATT.	W-L-T	POS.	PTS	Galaxy Goals
04/05	at Columbus	T 1-1	22,058	0-0-1	1	1	Ruiz 63'
04/12	at Dallas	T 1-1	9,098	0-0-2	3	2	Ruiz 30'
04/19	at MetroStars	T 1-1	19,801	0-0-3	3	3	Jones 20'
04/26	at San Jose	L 0-1	9,187	0-1-3	3	3	None
05/10	at New England	I L 0-2	11,278	0-2-3	3	3	None
05/17	at Dallas	T 1-1	8,085	0-2-4	3	4	Glinton 43'
05/24	at Kansas City	L 1-2	15,944	0-3-4	3	4	Ruiz 75'
05/31	at Colorado	L 0-1	13,368	0-4-4	T4	4	None
06/07	Colorado	W 2-0	27,000	1-4-4	3	7	Ruiz 50', Ruiz 91+
06/14	Kansas City	W 2-1	18,683	2-4-4	3	10	Jones 54', Ruiz 73'
06/18	San Jose	T 1-1	13,867	2-4-5	3	11	Victorine 21'
06/21	at MetroStars	L 0-1	22,274	2-5-5	3	11	None
06/25	at Colorado	T 2-2	8,353	2-5-6	3	12	Albright 66', Albright 70'
06/28	Dallas	W 3-0	18,165	3-5-6	3	15	Victorine 20', Albright 60', Ruiz 63'
07/04	New England	T 2-2	27,000	3-5-7	3	16	Ruiz 28', Moreno 60'
07/09	Colorado	L 0-1	17,763	3-6-7	3	16	None
07/30	Columbus	W 2-1	21,806	4-6-7	4	19	Martinez 44', Lalas 52'
08/09	Columbus	W 3-1	22,063	5-6-7	4	22	Ruiz 68', Ruiz 86', Serna 89'
08/16	MetroStars	T 1-1	22,189	5-6-8	4	23	Serna 13'
08/20	at Chicago	L 0-1	11,052	5-7-8	4	23	None
08/23	New England	W 2-1 (OT)	20,377	6-7-8	4	26	Ruiz 22', Ruiz 98'
08/30	Dallas	W 2-1	23,263	7-7-8	Т3	29	Ruiz 50', Moreno 90'
09/06	at D.C. United	L 1-2	21,077	7-8-8	Т3	29	Serna 51'
09/13	Chicago	L 0-2	23,799	7-9-8	Т3	29	None
09/20	D.C. United	W 1-0 (OT)	23,140	8-9-8	3	32	Ruiz 99'
09/27	Kansas City	L 1-2	23,637	8-10-8	Т3	32	Moreno 5'
10/04	at Chicago	L 0-2	11,874	8-11-8	4	32	None
10/11	at Kansas City	L 1-2 (OT)	9,360	8-12-8	4	32	Ruiz 67'
10/18	San Jose	W 3-0	27,000	9-12-8	4	35	Moreno 6', Moreno 35', Elliott 61'
10/25	at San Jose	T 1-1	16,282	9-12-9	4	36	Moreno 56'

2003 GOALS SCORED TIMELINE

Minute	0-15	16-30	31-45	46-60	61-75	76-90	Overtime	Total	
Goals	3	6	3	8	9	4	2	35	

Minute	0-15	16-30	31-45	46-60	61-75	76-90	Overtime	Total	
Goals	5	3	3	7	6	10	1	35	



2003 LINEUPS





UNF	POS	PLAYER	GP	GS	MIN	G	Α	SHT	SOG	FC	FS	OFF	СК	С	E
20	F	Carlos Ruiz	26	25	2331	15	5	84	51	76	87	46	0	7	1
15	F	Alejandro Moreno	24	10	1117	6	2	19	12	22	40	8	0	1	0
5	D	Chris Albright	27	23	1966	3	4	48	24	56	38	4	0	5	0
17	F	Diego Serna	10	8	660	3	2	8	5	14	14	1	3	1	0
13	М	Cobi Jones	28	28	2574	2	8	34	8	21	65	7	129	4	0
11	М	Sasha Victorine	20	20	1797	2	1	30	17	25	23	1	1	3	0
12	М	Simon Elliott	24	23	2141	1	2	39	16	25	25	1	17	1	0
2	F	*Gavin Glinton	9	4	399	1	1	12	8	4	9	5	0	0	0
30	D	Alexi Lalas	22	19	1760	1	1	11	5	32	13	2	0	4	0
7	М	Antonio Martinez (TOT)	14	8	776	1	1	13	5	7	19	2	14	0	0
7	М	Antonio Martinez (LA)	4	3	212	1	0	2	1	3	4	1	0	0	0
2	D	Ryan Suarez (TOT)	15	15	1356	1	0	9	3	36	14	2	0	5	1
2	D	Ryan Suarez (LA)	3	3	246	0	0	0	0	7	1	0	0	1	0
23	D	Danny Califf	23	23	2162	0	2	13	5	38	17	0	0	3	0
10	М	Mauricio Cienfuegos	20	15	1344	0	2	13	6	14	21	1	5	3	1
18	D	Hong Myung Bo	25	25	2296	0	2	7	0	27	17	0	7	4	0
4	D	Paul Broome (TOT)	- 11	8	749	0	1	3	1	15	12	1	0	2	1
4	D	Paul Broome (LA)	4	2	186	0	0	0	0	2	1	1	0	0	0
22	GK	Kevin Hartman	30	30	2796	0	1	0	0	0	3	0	0	0	0
7	F	Isaias Bardales Jr.	- 1	0	21	0	0	0	0	2	0	0	0	0	0
19	F	Herculez Gomez	1	0	5	0	0	0	0	0	0	0	0	0	0
6	М	Guillermo Gonzalez	6	1	129	0	0	2	1	0	2	0	8	0	0
17	М	*Ezra Hendrickson	12	10	938	0	0	12	3	17	3	0	0	2	1
29	D	Ricky Lewis	13	7	798	0	0	0	0	10	10	1	0	1	0
14	D	Tyrone Marshall	25	19	1882	0	0	9	0	47	21	1	0	6	0
26	М	Jesus Ochoa	10	7	571	0	0	5	0	3	10	0	3	0	0
9	М	*Alex Pineda Chacon	6	4	378	0	0	7	3	2	6	4	0	0	0
- 1	GK	Dan Popik	- 1	0	16	0	0	0	0	0	0	0	0	0	0
4	М	Jose Retiz	5	0	111	0	0	0	0	5	10	0	0	2	0
21	F	Arturo Torres	9	3	335	0	0	6	4	11	5	0	0	1	0
8	М	Peter Vagenas	20	18	1724	0	0	7	3	31	23	1	0	3	0
		Team Totals	30	30	2812	35	33	367	171	494	468	85	173	52	3
		Opponent totals	30	30	2812	35	34	434	190	496	470	86	146	64	3

GAME-WINNING GOALS: Carlos Ruiz 5, Alejandro Moreno 2, Sasha Victorine 1, Alexi Lalas 1
GAME-WINNING ASSISTS: Hong Myung Bo 2, Diego Serna 1, Alejandro Moreno 1, Cobi Jones 1, Simon Elliott 1,
Mauricio Cienfuegos 1, Danny Califf 1, Chris Albright 1
PENALTY KICK GOALS/ATTEMPTS: Carlos Ruiz 7-8

INDIVIDUAL GOALKEEPING

UNF	POS	GOALKEEPER	GP	GS	MIN	SHTS	SV	GA	GAA	PG	PA	W	L	т	SO
1	GK	Dan Popik	1	0	16	0	0	0	0.00	0	0	0	0	0	0
22	GK	Kevin Hartman	30	30	2796	190	149	35	1.13	3	4	9	12	9	3
		Team totals	30	30	2812	190	149	35	1.12	3	4	9	12	9	4
		Opponent totals	20	20	2012	172	127	25	1 12	7	0	12	0	0	0

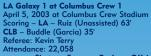
^{* =} Ended 2003 season with another club. Only Galaxy statistics listed here.

			and the experience of the expe	
at Columbus	at Dallas	at MetroStars	at San Jose	at New England
T 1-1 April 5	T 1-1 April 12	T 1-1 April 19	L 0-1 April 26	L 0-2 May 10
GK – Hartman	GK – Hartman	GK - Hartman	GK – Hartman	GK – Hartman
D – Califf	D – Califf	D – Califf	D – Califf	D – Califf
D – Lalas	D – Lalas	D – Hong	D – Hong (Lalas 84')	D – Lalas
D – Marshall	D – Elliott	D – Marshall	D – Marshall	D – Marshall (Lewis 73')
M – Albright (Bardales 79')	D – Marshall	M – Hendrickson M – Vagenas	M – Hendrickson	M – Hendrickson
M – Vagenas M – Elliott	M – Hendrickson M – Jones©	M – Vagenas M – Jones© 1	M – Vagenas M – Jones©	M – Jones© M – Hong (Albright 88')
M – Hong	M - Vagenas	M – Elliott	M – Bliott	M – Hong (Albright 66) M – Elliott
M – Victorine	M – Victorine	M – Victorine	M – Victorine	M – Victorine
F – Ruiz 1	F – Ruiz 2	F – Ruiz	F – Ruiz	F – Ruiz
F – Jones©	F - Pineda Chacon (Moreno 74')	F - Albright (Moreno 65')	F - Albright (Moreno 72')	F – Moreno (Glinton 63')
at Dallas	at Kansas City	at Colorado	vs. Colorado	vs. Kansas City
T 1-1 May 17 GK – Hartman	L 1-2 May 24 GK – Hartman	L 0-1 May 31 GK — Hartman	W 2-0 June 7 GK – Hartman	W 2-1 June 1 GK – Hartman
D - Califf	D - Califf	D - Califf	D - Califf	D – Lalas
D – Lalas	D – Lalas	D - Hong	D – Hong	D – Hong (Marshall 79')
D – Marshall	D – Marshall	D – Marshall	D – Marshall (Lalas 80')	D – Lewis
M – Hendrickson (Sent Off 63')	M – Jones©	M – Hendrickson	M – Hendrickson	M – Hendrickson
M – Jones©	M – Ochoa	M – Ochoa (Retiz 73')	M – Elliott	M – Ochoa
M – Hong (Retiz 78')	M – Cienfuegos	M – Cienfuegos (Moreno 80')	M – Cienfuegos (Lewis 83')	M - Cienfuegos (Glinton 87') (Sent Off 98+)
M – Cienfuegos (Lewis 69')	M – Hong	M – Elliott	M – Victorine	M – Victorine
M – Victorine	M – Victorine	M – Jones©	M – Jones©	M – Albright
F - Ruiz	F - Ruiz 3 (Sent Off 94+)	F – Glinton (Albright 65')	F – Ruiz 4, 5	F – Jones© 2
F – Glinton 1 (Elliott 64')	F – Glinton (Albright 67')	F – Victorine	F – Albright (Glinton 74')	F – Ruiz 6 (Moreno 95+)
vs. San Jose	at MetroStars	at Colorado	vs. Dallas	vs. New England
T 1-1 June 18	L 0-1 June 21	T 2-2 June 25	W 3-1 June 28	T 2-2 July 4
GK – Hartman	GK – Hartman	GK – Hartman	GK – Hartman	GK – Hartman
D – Marshall	D – Marshall	D – Lalas	D – Califf	D – Califf
D – Lalas	D – Lalas	D – Hong	D – Hong	D – Hong
D – Lewis	D – Lewis	D - Marshall	D – Lalas	D – Marshall
M – Hendrickson	M – Hendrickson	M – Albright 1, 2 (Gonzalez 89')	M – Jones© (Gonzalez 74')	M – Jones©
M – Ochoa (Retiz 81')	M – Ochoa (Retiz 61')	M – Ochoa (Glinton 32')	M - Elliott	M - Elliott M - Cienfuegos (Vagenas 66')
M – Jones© M – Victorine 1	M – Cienfuegos (Gonzalez 70') M – Victorine	M – Cienfuegos M – Victorine	M – Pineda Chacon (Cienfuegos 65') M – Victorine 2	M – Cientuegos (vagenas oo) M – Victorine
M – Glinton (Moreno 70')	M – Victorine M – Jones©	M – Victorine M – Jones©	M – Albright 3 (Vagenas 82')	M – Albright (Hendrickson 69')
F – Ruiz	F – Pineda Chacon	F – Pineda Chacon	F – Ruiz 7	F – Ruiz 8
F - Albright (Pineda Chacon 74')	F – Albright (Glinton 71')	F – Moreno (Retiz 76')	F – Moreno	F – Moreno 1
				. 011
vs. Colorado L 0-1 July 9	vs. Columbus W 2-1 July 30	vs. Columbus	vs. MetroStars	at Chicago
GK – Hartman	GK – Hartman	W 3-1 August 9 GK – Hartman	T 1-1 August 16 GK – Hartman	L 0-1 August 20 GK – Hartman
D – Lalas	D - Califf	D - Califf	D – Califf	D – Califf
D – Hong	D – Hong	D - Hong	D – Hong	D – Hong
D - Lewis (Hendrickson 86')	D – Lalas 1	D - Lalas (Marshall 81')	D - Lalas (Cienfuegos 64')	D – Lalas
M – Jones©	M - Jones© (Cienfuegos 83')	M - Albright (Torres 91+)	M – Albright	D - Marshall (Torres 79')
M – Elliott	M – Victorine	M – Elliott	M – Elliott	M – Jones©
M – Cienfuegos (Pineda Chacon 67')		M – Jones©	M – Jones©	M - Vagenas
M – Victorine	M – Vagenas	M – Vagenas	M – Vagenas	M – Elliott (Moreno 84')
M – Albright	M – Martinez 1 (Moreno 59')	M – Victorine	M – Victorine (Marshall 45')	M – Martinez (Broome 64')
F – Ruiz F – Moreno	F – Ruiz	F - Ruiz 9, 10	F - Ruiz	F – Ruiz F – Serna
r – moreno	F – Albright	F – Moreno (Sema 60' 1)	F - Serna 2 (Moreno 93+)	r – Serna
vs. New England	vs. Dallas	at D.C. United	vs. Chicago	vs. D.C. United
W 2-1 (OT) August 23	W 2-1 August 30	L 1-2 September 6	L 0-2 September 13	W 1-0 (OT) September 20
GK – Hartman	GK – Hartman	GK – Hartman	GK – Hartman	GK – Hartman
D – Califf	D – Califf	D - Califf	D – Califf	D – Califf
D – Hong	D – Hong	D – Hong	D - Hong	D – Hong
D - Suarez M - Albright (Broome 88')	D - Suarez M - Albright (Torres 88')	D – Lalas M – Jones©	D – Lalas (Marshall 78') M – Jones©	D – Marshall M – Jones©
M – Albright (broome oo) M – Elliott	M – Albright (Torres 00)	M – Elliott	M - Elliott (Ochoa 67')	M – Jones⊚ M – Cienfuegos (Torres 91')
M – Jones©	M – Jones©	M - Cienfuegos	M – Cienfuegos	M – Elliott
M - Vagenas	M - Vagenas	M – Vagenas	M – Vagenas	M - Vagenas
M – Lewis (Marshall 77')	M - Martinez (Cienfuegos 64')	M - Albright (Moreno 68')	M – Albright	M – Albright (Martinez 74')
F – Serna (Moreno 66')	F – Serna (Moreno 71' 2)	F – Serna 3	F – Serna (Moreno 61')	F – Moreno (Serna 77')
F – Ruiz 11, 12	F – Ruiz 13	F – Ruiz	F – Ruiz	F – Ruiz 14
vs Vancas City	at Chicago	at Kausas Citu	ve San laco	at San Jaco
vs. Kansas City L 1-2 September 27	at Chicago L 0-2 October 4	at Kansas City L 1-2 (OT) October 11	vs. San Jose W 3-0 October 18	at San Jose T 1-1 October 25
GK - Hartman	GK – Hartman	GK – Hartman©	GK – Hartman (Popik 74')	GK – Hartman
D – Suarez (Lewis 58')	D – Lewis	D - Califf	D – Califf	D – Califf
D – Lalas	D – Hong	D – Lalas	D – Hong	D – Hong
D – Marshall	D – Marshall	D – Lewis	D – Marshall	D – Marshall
M – Jones©	M – Jones©	M - Albright (Gomez 90')	M – Torres	M – Albright
M – Cienfuegos (Gonzalez 86')	M – Cienfuegos (Lalas 64')	M – Ochoa	M – Elliott 1	M – Elliott
M – Elliott	M – Elliott	M – Gonzalez (Torres 75')	M – Cienfuegos© (Gonzalez 87')	M – Jones© (Cienfuegos 70')
M – Vagenas	M - Vagenas	M - Vagenas	M - Vagenas M - Victorino (Louis 62)	M – Vagenas (Ochoa 91+) F – Ruiz (Lewis 46+)
M – Albright F – Serna (Torres 77')	M – Broome (Ruiz 55') F – Torres	M – Broome F – Ruiz 15	M – Victorine (Lewis 62') F – Moreno 4, 5 (Albright 70')	F – Kuiz (Lewis 46+) F – Moreno 6
F – Sema (lorres //) F – Moreno 3	F – Iorres F – Albright (Ochoa 74')	F - Kuiz 15 F - Serna (Moreno 63')	F – Moreno 4, 5 (Albright 70)	F – Moreno o F – Torres

147







	Shots	Saves	Fouls	Offsides	Corners
LA	11	5	15	3	7
CLB	18	3	-11	4	6

LA Galaxy 1 at Dallas Burn 1 April 12, 2003 at Dragon Stadium Scoring - LA - Ruiz (Hartman) 30' DAL - O'Brien (Kries, Rhine) 4' Referee: Alex Prus

Attend	ittendance: 9,098										
	Shots	Saves	Fouls	Offsides	Corners						
.A	12	5	13	7	2						
DAL	14	5	15	4	7						

LA Galaxy 1 at MetroStars 1 April 19, 2003 at Giants Stadium

Scoring - LA - Jones (Victorine, Albright) 20;

MEI - Moreno (rendity Kick) 4
Referee: Terry Vaughn
Attendance: 19 801

	Shots		Fouls	Offsides	Corners
LA	15	5	20	2	4
MET	13	4	15	2	8

LA Galaxy 0 at San Jose Earthquakes 1 April 26, 2003 at Spartan Stadium

Scoring - LA - None; SJ - Donovan (Penalty Kick) 54' Referee: Jair Marrufo

Atten	Attendance: 9,107										
	Shots	Saves	Fouls	Offsides	Corners						
LA	13	7	16	2	7						
SI.	15	5	24	2	8						

LA Galaxy 0 at New England Revolution 2

May 10, 2003 at Gillette Stadium Scoring - LA - None; NE - Kamler (Unassisted) 59', Twellman (Hernandez, J-M Moore) 66' Referee: Terry Vaughn

~	adrice. II,	_, 0			
	Shots	Saves	Fouls	Offsides	Corners
LA	9	6	14	2	3
NE	17	3	15	3	7

LA Galaxy 1 at Dallas Burn 1

May 17, 2003 at Dragon Stadium Scoring - LA - Glinton (Unassisted) 43' DAL - Davis (Martinez) 82' Referee: Ricardo Valenzuela

Attendunce. 0,005								
	Shots	Saves	Fouls	Offsides	Corners			
LA	15	3	15	1	6			
DAL	15	8	27	2	8			

LA Galaxy 1 at Kansas City Wizards 2

May 24, 2003 at Arrowhead Stadium Scoring - LA - Ruiz (Albright) 75' KC - Simutenkov (Klein) 21', Preki (Brown) 89' Referee: Kevin Terry

Attendance: 15,944									
	Shots	Saves	Fouls	Offsides	Corners				
LA	10	6	10	4	8				
KC	12	3	20	5	4				

LA Galaxy 0 at Colorado Rapids 1

146

May 31, 2003 at INVESCO Field at Mile High Scoring - LA - None; COL - Carrieri (Chung) 77' Referee: Ali Saheli

Attendance: 13,368									
	Shots	Saves	Fouls	Offsides	Corners				
LA	8	4	9	3	4				
COL	13	0	14	3	4				

LA Galaxy 2 vs. Colorado Rapids 0
June 7, 2003 at The Home Depot Center Scoring – LA – Ruiz (Unassisted) 50', Ruiz (Penalty Kick) 91+

Referee: k	(evin	Stott
Attendance	e: 27	7,000
•	hote	Say

	Shots	Saves	Fouls	Offsides	Corners				
OL	7	5	15	4	3				
Α	19	2	14	3	3				

LA Galaxy 2 vs. Kansas City Wizards 1 June 14, 2003 at The Home Depot Center

Scoring – LA – Jones (Cienfuegos) 54', Ruiz (Penalty Kick) 73' KC – Wolff (Simutenkov, Zavagnin) 49' Referee: Ricardo Salazar

Atter	ndar	ice:	1	8	.6	8	3	
		CL.						

	Shots	Saves	Fouls	Offsides	Corners
KC	16	5	15	0	1
LA	17	6	23	5	6

LA Galaxy 1 vs. San Jose Earthquakes 1 June 18, 2003 at The Home Depot Center Scoring – LA – Victorine (Jones) 21' SJ- Walker (Russell, Mullan) 63'

Referee: Alex Prus

,	Shots		Fouls	Offsides	Corner
SJ	13	10	17	5	5
LA	21	3	19	3	11

LA Galaxy 0 at MetroStars 1 June 5, 2003 at Giants Stadium

Scoring - LA - None MET – Magee (Lisi) 65' Referee: Noel Kenny

Attendunce: 22,274								
	Shots	Saves	Fouls	Offsides	Corner			
LA	9	10	15	2	8			
MET	21	1	10	2	1			

LA Galaxy 2 at Colorado Rapids 2

June 25, 2003 at INVESCO Field at Mile High Scoring - LA - Albright (Unassisted) 66', Albright (Glinton)

COL - Chung (Carrieri) 12', Spencer (Unassisted) 29' Referee: Abbey Okulajo

Attendance: 8,353								
	Shots	Saves	Fouls	Offsides	Corr			
LA	14	7	11	5	4			
COL	18	2	8	2	9			

ers

LA Galaxy 3 vs. Dallas Burn 0
June 28, 2003 at The Home Depot Center Scoring - LA - Victorine (Albright, Moreno) 20', Albright (Ruiz, Jones) 60', Ruiz (Penalty Kick) 63' DAL - None

Referee: Ali Saheli Attendance: 18,165

	Shots	Saves	Fouls	Offsides	Corner
DAL	16	6	14	2	3
LA	12	3	15	2	6

LA Galaxy 2 vs. New England Revolution 2

July 4, 2003 at The Home Depot Center Scoring - LA - Ruiz (Penalty Kick) 28', Moreno (Ruiz, Albright) 60'

NE - Twellman (Ralston) 52', Heaps (Twellman) 54' Referee: Michael Kennedy

Attendance: 27,000								
	Shots	Saves	Fouls	Offsides	Corners			
NE	15	2	17	2	3			
LA	11	5	22	7	6			

LA Galaxy 0 vs. Colorado Rapids 1 July 9, 2003 at The Home Depot Center Scoring – LA – None; COL – Spencer (Carrieri) 77' Referee: Richard Hernon

,	Shots		Fouls	Offsides	Corner
COL	12	2	25	4	3
LA	15	3	13	2	3

LA Galaxy 2 vs. Columbus Crew 1 July 30, 2003 at The Home Depot Center Scoring – LA – Martinez (Jones) 44', Lalas (Elliot) 52' CLB - Maisonneuve (Hejduk, Cunningham) 79' Referee: Noel Kenny

Attendance:	21	,806
CI		

	Shots	Saves	Fouls	Offsides	Corners
CLB	17	3	22	0	3
LA	10	8	19	3	5

LA Galaxy 3 vs. Columbus Crew 1

August 9, 2003 at The Home Depot Center Scoring - LA - Ruiz (Penalty Kick) 68', Ruiz (Jones) 86', Serna (Ruiz) 89' CLB - Buddle (Clark) 74'

Referee: Alex Prus

Attend	ance: ZZ,	003			
	Shots	Saves	Fouls	Offsides	Corners
CLB	13	8	14	0	1
LA	16	4	-11	1	-11

LA Galaxy 1 vs. MetroStars 1

August 16, 2003 at The Home Depot Center Scoring - LA - Serna (Jones) 13' MET - Wolyniec (Unassisted) 86'

Referee: Terry Vaughn Attendance: 22,189

	Shots	Saves	Fouls	Offsides	Corners
MET	13	6	16	-1	4
LA	17	4	19	1	6

LA Galaxy 0 at Chicago Fire 1 August 20, 2003 at Cardinal Stadium

Scoring – LA – None; CHI – Perez (Ralph) 73' Referee: Ricardo Valenzuela

Attend	ance: 11,	032			
	Shots	Saves	Fouls	Offsides	Corner
LA	2	11	18	5	4
CHI	23	1	12	9	4

CHI	23	1		12	9	4
			_			

LA Galaxy 2 vs. New England 1 August 23, 2003 at The Home Depot Center

Scoring - LA - Ruiz (Jones) 22', Ruiz (Myung-Bo) 98' NE - Cancela (Penalty Kick) 86' Referee: Michael Kennedy

Attendance: 20.377

	Shots		Fouls	Offsides	Corners
NE	15	3	18	3	6
LA	12	3	23	4	4

LA Galaxy 2 vs. Dallas Burn 1

August 30, 2003 at The Home Depot Center Scoring - LA - Ruiz (Penalty Kick) 50', Moreno (Unassisted) 90'; DAL - Davis (Vaca, Pareja) 12' Referee: Noel Kenny

Attendance: 23.263

	Shots	Saves	Fouls	Offsides	Corners
DAL	9	9	17	2	8
LA	20	1	17	0	11

LA Galaxy 1 at D.C. United 2

September 6, 2003 at RFK Stadium Scoring - LA - Serna (Lalas, Jones) 51'

DC - Kovalenko (Quintanilla) 3', Olsen (Stewart) 29 Referee: Abbey Okulaja

Attend	lance: 21,	077
	Shots	Saves

	Snots	Saves	rouis	Offsides	Corner
LA	8	3	21	3	7
DC	10	1	20	2	5

LA Galaxy 0 vs. Chicago Fire 2

September 13, 2003 at The Home Depot Center Scoring - LA - None

CHI - Ralph (Razov, Gray) 58', Jaqua (Armas) 94+ Referee: Ali Saheli

Attendance: 23,799

	Shots	Saves	Fouls	Offsides	Corner
CHI	13	4	19	9	1
LA	11	4	15	2	5

LA Galaxy 1 vs. D.C. United 0 (OT) September 20, 2003 at The Home Depot Center Scoring – LA – Ruiz (Serna, Califf) 99'

Referee: Brian Hall

Attendance: 23,140										
	Shots	Saves	Fouls	Offsides	Corner					
DC	8	5	22	0	3					
I A	1.4	-	10	1	0					

LA Galaxy 1 vs. Kansas City Wizards 2

September 27, 2003 at The Home Depot Center Scoring – LA – Moreno (Serna) 5' KC - Klein (Unassisted) 40', Klein (Preki) 81'

Referee: Alex Prus Attendance: 23.637

	Shots	Saves	Fouls	Offsides	Corners
KC	10	5	15	-1	3
LA	8	5	12	2	6

LA Galaxy 0 at Chicago Fire 2
October 4, 2003 at Cardinal Stadium Scoring - LA - None

CHI - Beasley (Unassisted) 60', Marsch (Beasley) 66' Referee: Terry Vaughn Attendance: 11,874

Shots Saves Fouls Offsides Corners 21 CHI 16 14

LA Galaxy 1 at Kansas City 2 (OT)

October 11, 2003 at Arrowhead Stadium Scoring - LA - Ruiz (Penalty Kick) 67'

KC - Zavagnin (Unassisted) 13', Simutenkov (Klein) 95' Referee: Kevin Stott

	Shots		Fouls	Offsides	Corners
LA	5	7	21	3	4
KC	23	3	9	2	8

LA Galaxy 3 vs. San Jose Earthquakes 0

October 18, 2003 at The Home Depot Center Scoring - LA - Moreno (Cienfuegos, Myung-Bo) 6', Moreno (Ruiz, Califf) 35', Elliott (Ruiz, Moreno) 61' SJ - None

Referee: Michael Kennedy Attendance: 27,000

	Shots	Saves	Fouls	Offsides	Corners
SJ	16	6	7	2	7
LA	15	4	12	4	5

LA Galaxy 1 at San Jose Earthquakes 1

October 25, 2003 at Spartan Stadium Scoring - LA - Moreno (Jones, Elliott) 56' SJ – Walker (Faria, DeRoserio) 80'

Referee: Ricardo Valenzuela Attendance: 16,282

	Shots	Saves	Fouls	Offsides	Corner
LA	11	3	22	1	6
SJ	13	0	20	4	4

Full Official Com





Front Row L-R:

Second Row L-R:

Brian Mullan, Sasha Victorine, Simon Elliott, Cobi Jones, Kevin Hartman, President and General Manager Doug Hamilton, Matt Reis, Mauricio Cienfuegos, Peter Vagenas, Carlos Ruiz, Adam Frye. Jesus Ochoa, Equipment Manager Raul Vargas, Team Administrator Eddie Hidalgo, Strength and Conditioning Coach Jim Liston, Assistant Coach Ralph Perez, Head Coach Sigi Schmid, Goalkeeper Coach Zak Abdel, Assistant Coach Pieter Lehrer, Head Athletic Trainer Ivan Pierra, Alejandro Moreno.

Third Row L-R:

2002 SEASON

Gavin Glinton, Isaias Bardales Jr., Chris Albright, Alexi Lalas, Ezra Hendrickson, Tyrone Marshall, Craig Waibel, Alex Bengard.

Craig Waibel, Alex Bengard

Final Record 16-9-3, 51 pts. (First, Western Conference)

The Galaxy captured their first MLS Cup Championship in 2002, defeating the New England Revolution, 1-0, on October 20 at Gillette Stadium. MLS MVP Carlos "El Pecadito" Ruiz scored the game-winning goal in the 113th minute, with assists from Tyrone Marshall and Chris Albright.

Signed just before the start of the season, Ruiz made huge waves in MLS by scoring a league-best 24 goals to become the first Galaxy player to win the league's MVP award. Ruiz's 24 goals on the season ranked fourth all-time in MLS and the striker also set a new league record for game-winning goals with nine strikes on the season.

The club finished their seventh MLS season with a league-leading 16-9-3 record and 51 points, claiming the Western Conference Championship and Supporters Shield. The Galaxy finished first in Western Conference play with an 8-5-3 record and in second place overall in conference play among all MLS teams. In non-conference play, Los Angeles finished second with a 8-4-0 record among Western Conference clubs, as well as second for the best non-conference record among all MLS teams.

At the Rose Bowl, Los Angeles finished the season with the second best home record 11-1-2 in MLS. On the road, the Galaxy finished tied for the fifth best record in MLS at 5-8-1.

LA also ranked second in the league in attendance for 2002, averaging 19,047 (up 10% from 2001) for a total of 289,663 fans at the Rose Bowl.

A slow start to the season saw the Galaxy play six straight overtime games from March 23 to May 4 and suffer a 5-0 loss to the MetroStars on June 15, the worst loss in club history. However, Head Coach Sigi Schmid changed the club's formation and refocused the defense, guiding the team to an 11-4-1 record for the balance of the season. The Galaxy also became the first team to win three consecutive games during the 2002 season and even went on to close out the season with four straight victories.

In the MLS Cup Playoffs, the Galaxy opened the conference semifinal against the Kansas City Wizards winning Game One in overtime 3-2 and Game Three 5-2, but lost Game Two 4-1 on the road to win the in the first to five points series 6-3. In the conference finals, the Galaxy swept past Colorado, winning Game One 4-0 at home and closing out the season with a 1-0 win in Game Two to advance to the championship.

Returning to the site of two previous MLS Cup defeats in Foxboro, Mass, the Galaxy looked to exercise a few ghosts against the New England Revolution. In overtime, off season acquisitions Ruiz, Marshall and Albright would combine for the game's only goal, giving the club its first MLS Cup Championship in three appearances.

Four days after their MLS Cup triumph, the Galaxy flew to Columbus for the U.S. Open Cup Final. Battling the fatigue of an overtime final and long travel, the Galaxy lost to the Crew 1-0 to miss out on the elusive Double.

DATE	OPPONENT	RESULT	ATT.	W-L-T	POS.	PTS	Galaxy Goals
03/23	D.C. United	W 2-1 (OT)	20,602	1-0-0	TI	3	Ruiz 85', Ruiz 92'
04/06	Chicago	W 2-1 (OT)	14,887	2-0-0	T2	6	Ruiz 81', Ruiz 92'
04/13	Dallas	T 1-1	14,127	2-0-1	TI	7	Ruiz 85'
04/20	at Dallas	T 1-1	17,388	2-0-2	2	8	Ruiz 26'
04/27	Colorado	L 0-1 (OT)	13,087	2-1-2	3	8	None
05/04	at Kansas City	W 2-1 (OT)	21,301	3-1-2	2	11	Mullan 12', Glinton 93'
05/11	at Chicago	W 1-0	9,177	4-1-2	2	14	Ruiz 5'
05/18	at Kansas City	L 1-2	9,877	4-2-2	2	14	Mullan 55'
05/25	at New England	L 2-3	15,146	4-3-2	3	14	Griffiths 38', Ruiz 90'
06/01	at Colorado	L 2-3	8,249	4-4-2	Т3	14	Ruiz 32', Victorine 65'
06/08	Chicago	W 1-0	13,223	5-4-2	Т3	17	Lalas 57'
06/15	at MetroStars	L 0-5	22,071	5-5-2	4	17	None
06/22	Dallas	W 3-0	14,588	6-5-2	T2	20	Victorine 58', Lalas 69', Mullan 81'
06/29	at D.C. United	L 0-1 (OT)	18,854	6-6-2	4	20	None
07/04	San Jose	W 2-1	55,234	7-6-2	4	23	Ruiz 34', Ruiz 87'
07/07	at San Jose	L 0-1	12,528	7-7-2	4	23	None
07/13	at Colorado	W 3-1	11,168	8-7-2	3	26	Califf 35', Hendrickson 69', Ruiz 71'
07/20	Kansas City	T 2-2	17,863	8-7-3	3	27	Ruiz 31', Hendrickson 56'
07/27	Columbus	W 2-1	14,177	9-7-3	Т3	30	Ruiz 9', Ruiz 75'
08/10	New England	W 2-1	15,137	10-7-3	Т3	33	Jones 33', Jones 86'
08/14	at Columbus	L 2-3	17,860	10-8-3	Т3	33	Jones 6', Elliott 66'
08/17	Colorado	W 4-0	12,068	11-8-3	3	36	Lalas 20', Cienfuegos 59', Victorine 82', Cienfuegos 87'
08/21	Kansas City	W 2-1	8,943	12-8-3	2	39	Ruiz 31', Lalas 82'
08/24	at Dallas	L 0-1 (OT)	15,883	12-9-3	3	39	None
08/31	MetroStars	W 3-0	19,854	13-9-3	TI	42	Ruiz 4', Ruiz 23', Ruiz 83'
09/07	at Chicago	W 2-1	15,731	14-9-3	TI	45	Ruiz 79', Ruiz 87'
09/14	San Jose	W 1-0	32,874	15-9-3	1	48	Ruiz 94+
09/21	at San Jose	W 1-0	26,229	16-9-3	1	51	Ruiz 94+

2002 GOALS SCORED TIMELINE

Minute	0-15	16-30	31-45	46-60	61-75	76-90	Overtime	Total	
Goals	5	3	7	5	6	15	3	44	

Minute	0-15	16-30	31-45	46-60	61-75	76-90	Overtime	Total	
Goals	3	6	5	6	4	6	3	33	





STATISTICS (16-9-3, 51 pts.)

UNF	POS	PLAYER	GP	GS	MIN	G	A	SHT	SOG	FC	FS	OFF	СК	С	E
20	F	Carlos Ruiz	26	26	2376	24	1	100	56	71	71	38	9	9	0
30	D	Alexi Lalas	26	26	2364	4	4	25	16	56	18	0	0	6	0
13	М	Cobi Jones	19	18	1638	3	13	31	21	14	43	7	68	2	0
9	F	Brian Mullan	21	10	1019	3	2	23	13	17	17	5	0	-1	1
10	М	Mauricio Cienfuegos	23	22	1879	2	8	26	13	22	28	0	-1	2	0
17	D	Ezra Hendrickson	23	23	2048	2	8	20	9	28	-11	5	0	5	1
- 11	М	Sasha Victorine	25	22	1985	2	5	25	8	21	25	2	0	0	0
12	M	Simon Elliott	26	26	2347	1	10	40	11	26	34	1	82	4	0
2	F	Gavin Glinton	22	6	790	1	4	19	10	15	24	5	0	3	0
23	D	Danny Califf	25	23	2118	1	0	15	4	47	15	0	0	7	1
19	М	*Winston Griffiths	6	4	310	1	0	6	4	7	5	0	-1	0	0
14	D	Tyrone Marshall	24	19	1838	0	5	9	5	32	15	1	0	4	0
8	М	Peter Vagenas	17	16	1390	0	3	4	1	26	30	0	0	3	1
15	F	Alejandro Moreno	12	7	561	0	2	14	7	18	22	1	0	0	0
17	F	Chris Albright	15	9	814	0	1	24	12	14	22	3	0	2	0
18	М	Jesus Ochoa	9	4	352	0	1	7	2	6	6	0	0	0	0
6	D	Craig Waibel	12	9	860	0	1	7	3	19	5	0	0	-1	0
16	М	Alex Bengard	4	0	26	0	0	1	1	3	0	0	0	1	0
4	D	Adam Frye	20	10	956	0	0	5	2	14	14	0	0	3	0
22	GK	Kevin Hartman	18	18	1648	0	0	0	0	0	2	0	0	0	1
1	GK	Matt Reis	- 11	10	929	0	0	0	0	0	0	0	0	0	0
		Team Totals	30	30	2812	35	33	367	171	494	468	85	173	52	5
		Opponent totals	30	30	2812	35	34	434	190	496	470	86	146	64	3

GAME-WINNING GOALS: Carlos Ruiz 9, Alexi Lalas 3, Sasha Victorine 1, Cobi Jones 1, Ezra Hendrickson 1, Gavin Glinton 1 GAME-WINNING ASSISTS: Simon Elliott 5, Cobi Jones 4, Mauricio Cienfuegos 3, Alejandro Moreno 2, Sasha Victorine 1, Peter Vagenas 1, Carlos Ruiz 1, Tyrone Marshall 1, Alexi Lalas 1, Ezra Hendrickson 1, Chris Albright 1 PENALTY KICK GOALS/ATTEMPTS: Carlos Ruiz 3-4, Mauricio Cienfuegos 0-1

INDIVIDUAL GOALKEEPING

HISTORY

150

UNF	POS	GOALKEEPER	GP	GS	MIN	SHTS	SV	GA	GAA	PG	PA	W	L	Т	SO
22	GK	Kevin Hartman	18	18	1648	108	83	20	1.09	2	3	-11	6	1	5
1	GK	Matt Reis	- 11	10	929	47	33	13	1.26	1	1	5	3	2	2
		Team totals	28	28	2575	155	116	33	1.15	3	4	16	9	3	7
		Opponent totals	28	28	2575	198	142	44	1.54	3	5	9	16	3	5

^{* =} Ended 2002 season with another club. Only Galaxy statistics listed here.

vs. D.C. United	vs. Chicago	vs. Dallas	at Dallas	vs. Colorado
W 2-1 (OT) March 23	W 2-1 (OT) April 6	T 1-1 April 13	T 1-1 April 20	L 0-1 (OT) April 27
GK – Reis	GK – Reis	GK – Reis	GK – Reis	GK - Hartman
D - Hendrickson	D – Hendrickson	D – Hendrickson (Ochoa 98')	D – Lalas	D – Marshall
D – Lalas	D – Lalas	D – Califf	D – Califf	D – Califf
D – Califf	D – Califf	D – Lalas	D – Frye (Waibel 91')	D – Lalas
D – Frye (Glinton 91')	D – Frye	D – Frye (Marshall 67')	D – Marshall	D – Frye
M – Jones©	M – Jones©	M – Jones©	M – Jones©	M – Elliott
M – Elliott	M – Elliott	M – Elliott	M – Elliott	M – Victorine (Ochoa 76')
M – Cienfuegos	M – Cienfuegos (Mullan 82')	M – Cienfuegos (Glinton 77')	M – Cienfuegos (Glinton 72')	M – Glinton (Griffiths 87')
M – Victorine	M – Victorine (Marshall 91')	M – Victorine	M – Victorine	F – Jones©
F – Albright (Mullan 68')	F – Albright (Glinton 74')	F – Mullan F – Ruiz 5	F – Mullan (Moreno 83') F – Ruiz 6	F – Mullan (Moreno 58') F – Ruiz
F – Ruiz 1, 2	F – Ruiz 3, 4	r – Ruiz S	r – Kuiz o	r – Kuiz
at Kansas City	at Chicago	at Kansas City	at New England	at Colorado
W 2-1 (OT) May 4	W 1-0 May 11	L 1-2 May 18	L 2-3 May 25	L 2-3 June 1
GK – Reis	GK – Reis	GK – Reis	GK – Reis	GK – Reis
D – Marshall	D – Waibel	D – Hendrickson	D – Hendrickson	D – Hendrickson (Waibel 77')
D - Califf	D - Califf	D - Frye (Bengard 85')	D - Califf	D - Califf
D - Lalas©	D - Lalas©	D – Califf	D – Lalas©	D - Lalas©
D – Waibel	D – Marshall	D - Lalas©	D – Marshall	D – Marshall
M - Victorine	M - Victorine	M – Cienfuegos	M - Cienfuegos	M - Cienfuegos
M - Ochoa (Frye 85')	M – Elliott (Ochoa 46')	M – Ochoa (Marshall 60')	M – Ochoa (Vagenas 71')	M – Vagenas (Frye 67')
M - Griffiths (Glinton 91' 1)	M - Griffiths (Glinton 60')	M – Elliott	M – Elliott	M – Elliott
M - Cienfuegos	M – Cienfuegos	M - Glinton (Griffiths 72')	M - Griffiths 1 (Frye 71')	M - Griffiths (Victorine 64')
F – Mullan 1	F – Mullan	F – Mullan 2	F - Mullan (Glinton 76')	F – Glinton
F - Ruiz (Moreno 90')	F – Ruiz 7	F – Ruiz	F – Ruiz 8	F – Ruiz 9, 10
vs. Chicago	at MetroStars	vs. Dallas	at D.C. United	vs. San Jose
W 1-0 June 8	L 0-5 June 15	W 3-0 June 22	L 0-1 (OT) June 29	W 2-1 July 4
GK – Hartman	GK – Hartman	GK – Hartman	GK – Hartman	GK – Hartman
D – Hendrickson	D – Hendrickson	D – Marshall	D - Marshall	D - Marshall (Califf 79')
D – Lalas 1	D – Lalas© (Marshall 58')	D – Lalas© 2	D - Lalas©	D – Lalas
D – Califf	D – Califf	D – Frye	D – Frye	D – Frye
D – Waibel	D – Waibel	M – Hendrickson	M – Vagenas (Califf 86') M – Victorine	M – Vagenas M – Victorine
M – Victorine	M – Cienfuegos (Mullan 65')	M – Elliott		
M - Vagenas (Sent Off 69')	M – Ochoa (Albright 61') M – Elliott	M - Vagenas	M – Elliott M – Hendrickson	M – Elliott M – Hendrickson
M - Cienfuegos© (Ochoa 81') M - Elliott	M – Glinton	M – Victorine 1 (Bengard 88') F – Albright (Glinton 66')	F – Albright (Glinton 67')	F – Jones©
	F – Victorine	F – Ruiz	F – Ruiz	F – Ruiz 11, 12
F – Mullan (Albright 72') F – Glinton (Frye 78')	F – Victorine F – Ruiz	F – Kuiz F – Moreno (Mullan 72' 3)	F – Kuiz F – Moreno (Cienfuegos 77')	F - Ruiz 11, 12 F - Glinton (Albright 60')
1 - Gillion (Frye 70)	i – Kuiz	1 - Moreno (Mundi 72 3)	1 - Moreno (Cientaegos 77)	1 - Gillion (Albright 00)
at San Jose	at Colorado	vs. Kansas City	vs. Columbus	vs. New England
L 0-1 July 7	W 3-1 July 13	T 2-2 July 20	W 2-1 July 27	W 2-1 August 10
GK – Hartman	GK – Hartman	GK – Hartman	GK – Hartman	GK – Hartman
D – Califf	D – Hendrickson 1	D – Lalas	D – Hendrickson	D – Califf
D – Lalas	D - Waibel	D – Califf (Sent Off 78')	D – Lalas	D – Lalas
D - Frye (Waibel 67')	D – Califf 1	D – Waibel (Marshall 91')	D – Marshall	D – Marshall
M – Hendrickson	D – Lalas	M – Hendrickson 2	M – Victorine	M – Hendrickson
M – Vagenas	M – Cienfuegos	M – Vagenas	M – Cienfuegos	M – Cienfuegos (Victorine 82')
M - Victorine (Mullan 80')	M – Vagenas	M – Cienfuegos (Victorine 82')	M – Vagenas (Mullan 59')	M – Vagenas
M – Elliott	M – Jones©	M – Elliott	M – Elliott	M – Elliott
F – Jones©	F – Ruiz 13 (Glinton 85')	M – Jones©	F – Jones©	F – Jones© 1, 2
F - Ruiz	F - Mullan (Moreno 62')	F – Ruiz 14	F - Ruiz 15, 16 (Ochoa 93+)	F - Ruiz
F – Albright (Glinton 75')	F – Albright (Frye 77')	F – Albright (Glinton 54')	F – Moreno (Glinton 82')	F – Moreno (Glinton 65')
at Columbus	vs. Colorado	vs. Kansas City	at Dallas	vs. MetroStars
L 2-3 August 14	W 4-0 August 17	W 2-1 August 21	L 0-1 (OT) August 24	W 3-0 August 31
GK - Hartman (Sent Off 92+)		GK – Hartman	GK – Hartman	GK – Hartman
D – Marshall	D – Califf	D – Califf	D – Califf	D - Califf (Frye 89')
D - Hendrickson	D - Lalas 3	D - Lalas 4	D – Lalas	D – Lalas
D - Califf	D – Marshall	D – Marshall	D – Marshall	D – Marshall
D - Waibel	M – Hendrickson	M – Hendrickson	M - Hendrickson	M - Hendrickson
M - Elliott 1	M – Vagenas	M – Vagenas	M – Elliott	M – Vagenas
M - Jones© 3 (Reis 93+)	M – Elliott	M – Elliott	M – Victorine (Frye 91')	M – Elliott
M – Vagenas	M – Victorine 2	M - Victorine (Mullan 65' Sent Off 93+)	M – Cienfuegos (Bengard 80')	M – Victorine
M - Victorine (Mullan 63')	M – Cienfuegos 1, 2	M – Cienfuegos (Frye 89')	F – Jones©	M – Cienfuegos
F - Ruiz (Frye 83')	F - Moreno (Glinton 46', Mullan 54')	F – Ruiz 17	F – Ruiz	F – Jones© (Mullan 86')
F – Moreno (Glinton 59')	F – Jones© (Bengard 87')	F – Jones© (Moreno 71')	F – Moreno (Albright 56')	F - Ruiz 18, 19, 20 (Albright 89
at Chicago	vs. San Jose	at San Jose		
W 2-1 September 7	W 1-0 September 14	W 1-0 September 21		
GK - Hartman	GK - Hartman	GK – Hartman		
D - Waibel	D - Califf	D - Califf		
D - Lalas©	D – Marshall	D – Lalas		
D - Marshall	D - Waibel	D – Marshall		



M – Hendrickson M – Vagenas M – Elliott

M - Cienfuegos (Mullan 61')

M - Victorine

F – Ruiz 24

F - Jones©

M – Hendrickson (Sent Off 48+)M – Albright

M – Vagenas

M - Victorine

M - Cienfuegos

M - Elliott

F - Ruiz 23

M – Vagenas

M - Victorine

M - Cienfuegos

F - Ruiz 21, 22 (Jones 89')

F - Mullan (Albright 55')

M - Elliott







LA Ga	laxy 2 vs.	D.C. Uni	ted 1 (O	Τ)						
March 23, 2002 at Rose Bowl										
Scoring - LA - Ruiz (Hendrickson, Jones) 85', Ruiz (Penalty										
Kick) 9	Kick) 92'; DC - Curtis (Quaranta, Etcheverry) 76'									
	e: Noel K			<i>"</i>						
	lance: 20,									
	Shots	Saves	Fouls	Offsides	Corners					
DC	6	9	17	3	2					
LA	25	- 1	16	8	9					

April 6, 2002 at Rose Bowl Scoring - LA - Ruiz (Unassisted) 81', Ruiz (Marshall, Hendrickson) 92' CHI - Razov (Unassisted) 89' Referee: Ali Saheli Attendance: 14,887

Shots Saves Fouls Offsides Corners

LA Galaxy 1 vs. Dallas Burn 1 April 13, 2002 at Rose Bowl Scoring – LA – Ruiz (Elliott) 85' DAL - Kreis (Unassisted) 57' Referee: Alex Prus Attendance: 14,127

Shots Saves Fouls 10 9 17 Offsides Corners

LA Galaxy 1 at Dallas Burn 1 April 20, 2002 at Cotton Bowl Scoring - LA - Ruiz (Lalas, Elliott) 26' DAL – Kries (Pareja, Cerritos) 62' Referee: Ricardo Valenzuela Attendance: 17,388

Corners Shots Saves

LA Galaxy 0 vs. Colorado Rapids 1 (OT) April 27, 2002 at Rose Bowl

Scoring – LA – None COL – Spencer (Quijano, Valderrama) 94' Referee: Kevin Terry

Attendance: 13,087 Shots Saves Fouls 6 19 Offsides Corners 12

LA Galaxy 2 at Kansas City Wizards 1 (OT) May 4, 2002 at Arrowhead Stadium Scoring - LA - Mullan (Lalas, Waibel) 12', Glinton (Cienfuegos) 93'; KC - Preki (Penalty Kick) 29' Referee: Michael Kennedy

Attendance: 21,301 Shots Saves Fouls Offsides 19 KC -11 2

LA Galaxy 1 at Chicago Fire 0 May 11, 2002 at Cardinal Stadium Scoring - LA - Ruiz (Penalty Kick) 5'; CHI - None Referee: Alex Prus Attendance: 9,177

Shots Saves Fouls Offsides Corners CHI

LA Galaxy 1 at Kansas City Wizards 2 May 18, 2002 at Arrowhead Stadium Scoring - LA - Mullan (Elliott, Hendrickson) 55' KC - Gutierrez (Brown, Klein) 58', Preki (Klein, Armstrong) 61'

Referee: Noel Kenny

152

Attendance: 9,877 Shots Saves Fouls 8 13 Offsides Corners 18 LA KC

LA Galaxy 2 at New England Revolution 3 May 25, 2002 at Gillette Stadium Scoring – LA – Griffiths (Ochao, Marshall) 36', Ruiz (Marshall, Hendrickson) 90' NE - Twellman (Ralston) 11', Ralston (Hernandez) 51', Serna (Rooney) 76'

Referee: Alex Prus Attendance: 15,146 Shots Saves Offsides

LA Galaxy 2 at Colorado Rapids 3
June 1, 2002 at INVESCO Field at Mile High Scoring - LA - Ruiz (Cienfuegos, Glinton) 32', Ruiz (Victorine,

COL – Chung (Carrieri, Stewart) 42', Valderrama (Palacios) 67', Chung (Stewart, Palacios) 76' Referee: Peter Kokolski

Attendance: 8,249 Shots Saves Fouls Offsides Corners COL

LA Galaxy 1 vs. Chicago Fire 0
June 8, 2002 at Rose Bowl Scoring – LA – Lalas (Elliott) 57 CHI – None Referee: Kevin Terr Attendance: 13,223

Offsides LA 10

LA Galaxy 0 at MetroStars 5
June 15, 2002 at Giants Stadium Scoring - LA - None

MET – Diallo (Williams, Davis) 27', Diallo (Unassisted) 36', Diallo (Williams, Paule) 58', Davis (Ramos, Williams) 60', Diallo (Penalty Kick) 92+ Referee: Gus St. Silva

Attendance: 22,071 Shots Saves Fouls Offsides Corners

LA Galaxy 3 vs. Dallas Burn 0 June 22, 2002 at Rose Bowl

Scoring - LA - Victorine (Moreno, Elliott) 58', Lalas (Glinton, Victorine) 69', Mullan (Glinton) 81' DAL - None Referee: Gerry Corrie

Attendance: 14,588 Offsides Shots Saves Fouls Corners 19 ΙΔ 15

LA Galaxy 0 at D.C. United 1 (OT) June 29, 2002 at RFK Stadium Scoring - LA - None DC - Convey (McKinley, Etcheverry) 98 Referee: Gerry Corrie Attendance: 18,854

Offsides Shots Saves Fouls Corners 10

LA Galaxy 2 vs. San Jose Earthquakes 1 July 4, 2002 at Rose Bowl

Scoring – LA – Ruiz (Hendrickson, Glinton) 34', Ruiz (Lalas, Albright) 87' SJ - Lagos (Corrales, Ekelund) 30' Referee: Kevin Terry

Attendance: 55 234 Shots Saves Offsides Corners Fouls 13 15

LA Galaxy 0 at San Jose Earthquakes 1 July 7, 2002 at Spartan Stadium Scoring - LA - None; SJ - Donovan (Corrales, Barrett) 35'

Attendance: 12,528 Shots Saves Fouls Offsides Corners

LA Galaxy 3 at Colorado Rapids 1 July 13, 2002 at INVESCO Field at Mile High Scoring – LA – Califf (Jones, Cienfuegos) 35', Hendrickson (Jones, Vagenas) 69', Ruiz (Cienfuegos, Jones) 71' COL – Henderson (Carrieri, Mastroeni) 29'

Referee: Gerry Corrie Attendance: 11,168 Shots Saves Fouls Offsides Corners

LA Galaxy 2 vs. Kansas City Wizards 2 July 20, 2002 at Rose Bowl Scoring – LA – Ruiz (Unassisted) 31', Hendrickson (Lalas,

KC - Klein (Simutenkov, Preki) 4', Talley (Preki) 46+ Referee: Rich Grady Attendance: 17,863

Shots Fouls Offsides Corners LA

LA Galaxy 2 vs. Columbus Crew 1 July 27, 2002 at Rose Bowl Scoring - LA - Ruiz (Jones, Marshall) 9', Ruiz (Moreno, Jones) 75' CLB - Clark (McBride, West) 41'

Referee: Gerry Corrie Attendance: 14,177

Shots Saves Fouls Offsides Corners

LA Galaxy 2 vs. New England Revolution 1 August 10, 2002 at Rose Bowl Scoring - LA - Jones (Hendrickson, Cienfuegos) 33', Jones (Ruiz) 86'

NE – Hernandez (Unassisted) 62' Referee: Ricardo Salazar

Attendance: 15,137 Shots Saves Fouls Offsides Corners 14

LA Galaxy 2 at Columbus Crew 3 August 14, 2002 at Crew Stadium Scoring - LA - Jones (Marshall, Victorine) 6', Elliott (Unassisted) 66'

CLB - Martino (Penalty Kick) 24', Buddle (Oughton, Maisonneuve) 28', Cunningham (Warzycha) 78' Referee: Terry Vaughn Attendance: 17,860

Offsides Corners Shots Saves Fouls LA 11 15

LA Galaxy 4 vs. Colorado Rapids 0 August 17, 2002 at Giants Stadium Scoring – LA – Lalas (Jones) 20', Cienfuegos (Mullan, Hendrickson) 59', Victorine (Jones, Cienfuegos) 82', Cienfuegos (Mullan, Jones) 87' COL - None

Referee: Jair Marrufa Attendance: 12,068

Shots Saves Offsides Corners Fouls COL 11 13

LA Galaxy 2 vs. Kansas City Wizards 1 August 21, 2002 at Rose Bowl Scoring - LA - Ruiz (Hendrickson, Elliott) 31', Lalas KC - Preki (Burns, Simutenkov) 60 Referee: Alex Prus Attendance: 8,943

Shots Saves 13 5 ΙΔ

LA Galaxy 0 at Dallas Burn 1 (OT) August 24, 2002 at Cotton Bowl Scoring – LA – None DAL – Rhine (Kreis, Broome) 96 Referee: Erich Simmons Attendance: 15,883

Shots Saves Fouls 17 Offsides Corners 12 DAL

LA Galaxy 3 vs. MetroStars 0 August 31, 2002 at Rose Bowl Scoring – LA – Ruiz (Victorine, Elliott) 4', Ruiz (Victorine, Jones) 23', Ruiz (Jones, Vagenas) 83' MET - None Referee: Michael Kennedy Attendance: 19,854 Saves Fouls Shots Offsides Corners

LA Galaxy 2 at Chicago Fire 1

September 7, 2002 at Cardinal Stadium Scoring – LA – Ruiz (Elliott) 79', Ruiz (Elliott, Cienfuegos) 87' CHI - Marsch (C.J. Brown, Razov) 8' Referee: Jair Marrufo Attendance: 15,731

Shots Saves Fouls Offsides Corners 12 14 23

LA Galaxy 1 vs. San Jose Earthquakes 0 September 14, 2002 at Rose Bowl Scoring - LA - Ruiz (Jones, Cienfuegos) 94+ SJ - None Referee: Ricardo Salazar Attendance: 32.874

Shots Fouls 18 Offsides Saves Corners SJ

LA Galaxy 1 at San Jose Earthquakes 0 September 21, 2002 at Spartan Stadium Scoring - LA - Ruiz (Penalty Kick) 94+ SJ - None Referee: Kevin Stott Attendance: 26,229

Shots Saves Fouls Offsides 14 11



154





Front Row L-R:

Simon Elliott, Paul Caligiuri, Greg Vanney, Alexi Lalas, Kevin Hartman, Matt Reis, Cobi Jones, Mauricio Cienfuegos, Peter Vagenas.

Second Row L-R:

Brian Mullan, Equipment Manager Raul Vargas, Strength and Conditioning Coach Jim Liston, Assistant Coach Ralph Perez, Head Coach Sigi Schmid, Goalkeeper Coach Zak Abdel, Head Athletic Trainer Ivan Pierra, Team Administrator Eddie Hidalgo, Alex Bengard.

Third Row L-R:

Marvin Quijano, Adam Frye, Sasha Victorine, Brian Ching, Ezra Hendrickson, Danny Peña,

Isaias Bardales Jr., Danny Califf, Brian Kelly.

2001 SEASON

Final Record: 14-7-5, 47 Points (First, Western Division)

The Galaxy finished their sixth MLS season with a record of 14-7-5, good for 47 points and first place in the Western Division and the third-best overall record in the league. The first place finish marked the fourth time the club has finished atop its division or conference. Despite a slow start, losing their first two matches of the season, the Galaxy battled back and finished the season on a high note, winning seven of their last nine games. At the Rose Bowl, Los Angeles finished tied for the third-best home record in the MLS at 9-3-1. They also had the third-best record on the road with a 5-4-4 mark. The Galaxy led the Western Division with a record of 7-3-0. Los Angeles also attained three milestones in 2001: their 300th goal, 100th victory and 1,000th point.

With a strong push by the Galaxy in 2001, the club advanced all the way to the MLS Cup, only to be defeated by the San Jose Earthquakes. Los Angeles, who defeated the Metrostars in the quarterfinals and the Chicago Fire in the semifinals to reach the MLS Cup, fell short in sudden death overtime, 2-1, to finish runner-up for the third time in MLS Cup.

The Galaxy established a team milestone on April 28, 2001, with their 300th goal. Cobi Jones, who scored the club's first goal on April 13, 1996, and is the team's all-time leading scorer, also established a personal milestone in this victory, 3-2, over the Colorado Rapids. The U.S. National Team star scored the 300th goal in club history in the 22nd minute. Jones took Peter Vagenas' pass, got a step on defender Lance Key and beat goalkeeper Adin Brown. With his second goal just before halftime, Jones became only the sixth player in league history to reach the 50-goal plateau. It was Jones' ninth multi-goal MLS game and his first since July 8, 2000 at Miami.

Los Angeles became the first team in MLS history to reach the 100-victory mark on June 23, 2001, in the 2-0 win over the Metrostars. The Galaxy, who won their inaugural game on April 13, 1996, when Cobi Jones and Arash Noamouz each scored in the 2-1 victory over the MetroStars, reached this mark at home in the Rose Bowl. Jones, along with Greg Vanney and Mauricio Cienfuegos, were the only remaining players from the first season's roster.

Despite falling in MLS Cup, the Galaxy were able to claim a championship, winning the Lamar Hunt U.S. Open Cup. Danny Califf's golden goal in overtime gave the Galaxy a victory in the U.S. Open Cup championship, 2-1, over the New England Revolution on October 27 at Titan Stadium. The victory gives Los Angeles their first domestic championship. Alexi Lalas' golden goal in overtime gave the Los Angeles Galaxy a dramatic 1-0 U.S. Open Cup Semifinal victory over the Chicago Fire at Titan Stadium on August 22.

DATE	OPPONENT	RESULT	ATT.	W-L-T	POS.	PTS	Galaxy Goals
04/07	San Jose	L 2-3	17,386	0-1-0	T2	0	Victorine 80', Frye 83'
04/14	at Kansas City	L 1-2	13,042	0-2-0	4	0	Vanney 80'
04/21	Colorado	W 1-0	12,749	1-2-0	T2	3	Hendrickson 44'
04/28	at Colorado	W 3-2	8,309	2-2-0	2	6	Jones 22', Jones 47+, Victorine 69'
05/05	Kansas City	W 2-1 (OT)	13,471	3-2-0	2	9	Vanney 32', Califf 96'
05/09	at Tampa Bay	T 4-4	6,056	3-2-1	TI	10	Mullan 1', Victorine 3', Vanney 62', Mullan 90'
05/12	at MetroStars	L 0-2	21,561	3-3-1	TI	10	None
05/19	Dallas	T 0-0	15,881	3-3-2	2	11	None
05/26	New England	W 2-0	12,249	4-3-2	2	14	Hendrickson 77', Jones 88'
05/30	at Chicago	W 4-3	9,498	5-3-2	2	17	Hernandez 19', Vanney 22', Vagenas 53', Hernandez 70'
06/02	at Columbus	T 1-1	15,174	5-3-3	2	18	Quijano 48'
06/09	at San Jose	L 1-3	13,361	5-4-3	2	18	Victorine 68'
06/13	Kansas City	W 4-0	4,827	6-4-3	2	21	Quijano 17', Jones 26', Ching 73', Victorine 87'
06/16	at Miami	T 3-3	11,846	6-4-4	2	22	Lalas 28', Own Goal 35', Cienfuegos 45'
06/23	MetroStars	W 2-0	13,844	7-4-4	2	25	Hernandez 87', Hernandez 88'
06/30	at Dallas	T 0-0	16,104	7-4-5	2	26	None
07/04	Columbus	L 0-2	52,634	7-5-5	2	26	None
07/07	at D.C. United	W 3-0	23,704	8-5-5	TI	29	Hendrickson 46+, Hernandez 83', Jones 84'
07/14	Miami	W 3-0	16,207	9-5-5	TI	32	Hernandez 8', Frye 85', Vanney 91+
07/17	at New England	L 2-3	12,391	9-6-5	TI	32	Hernandez 28', Hernandez 40'
08/11	D.C. United	W 1-0	13,805	10-6-5	2	35	Hendrickson 72'
08/15	at Kansas City	W 2-1 (OT)	7,893	11-6-5	2	38	Califf 12', Hendrickson 96'
08/18	Tampa Bay	W 5-1	12,115	12-6-5	1	41	Vanney 18', Own Goal 21', Victorine 29', Jones 79', Victorine 81'
08/25	Chicago	L 1-3	23,488	12-7-5	2	41	Vagenas 78'
09/01	Colorado	W 3-2 (OT)	17,379	13-7-5	2	44	Cienfuegos 11', Califf 69', Lalas 101+
09/08	at Colorado	W 2-0	17,129	14-7-5	1	47	Elliott 20', Vagenas 93+

2001 GOALS SCORED TIMELINE

Minute	0-15	16-30	31-45	46-60	61-75	76-90	Overtime	Total	
Goals	5	11	7	2	7	17	3	52	

Minute	0-15	16-30	31-45	46-60	61-75	76-90	Overtime	Total	
Goals	9	5	4	7	3	8	0	36	





156

2001 LINEUPS



UNF	POS	PLAYER	GP	GS	MIN	G	Α	SHT	SOG	FC	FS	OFF	СК	С	Ε
15	F	Luis Hernandez	14	12	1189	8	3	45	29	27	43	23	1	6	0
-11	М	Sasha Victorine	24	21	1758	7	5	46	24	19	35	19	0	0	0
13	М	Cobi Jones	22	22	1890	6	10	41	23	22	58	15	64	1	0
3	D	Greg Vanney	22	22	2032	6	3	21	14	32	11	0	23	8	0
17	D	Ezra Hendrickson	23	23	2132	5	3	34	13	45	14	6	1	5	0
8	М	Peter Vagenas	26	25	2197	3	3	22	7	52	29	1	12	2	0
23	D	Danny Califf	24	23	2161	3	1	14	7	58	23	0	0	9	0
10	М	Mauricio Cienfuegos	25	25	2229	2	7	35	14	27	49	4	16	3	0
18	D	Adam Frye	22	9	1065	2	2	17	9	16	15	3	0	1	0
30	D	Alexi Lalas	-11	9	764	2	2	10	7	18	10	1	0	1	0
19	F	Brian Mullan	10	9	809	2	2	21	11	16	13	17	0	0	0
25	F	Marvin Quijano	12	9	730	2	2	16	11	15	26	5	1	1	0
12	М	Simon Elliott	21	21	1909	1	11	48	18	19	24	0	45	3	0
9	F	Brian Ching	8	1	228	1	1	4	2	6	1	2	0	0	0
20	D	Paul Caligiuri	24	21	1854	0	4	17	6	30	19	1	11	4	0
6	D	Craig Waibel	9	2	279	0	1	0	0	6	2	0	0	2	0
7	F	Isaias Bardales Jr.	12	1	270	0	0	6	3	7	16	2	0	0	0
16	М	Alex Bengard	3	0	56	0	0	1	1	1	0	0	0	0	0
22	GK	Kevin Hartman	-11	11	1007	0	0	0	0	0	4	0	0	0	0
2	D	*Danny Pena	10	5	568	0	0	6	2	15	11	0	0	4	0
- 1	GK	Matt Reis	16	15	1405	0	0	0	0	1	1	0	1	0	0
		Own-goals received				2									
		Team Totals	26	26	2413	52	60	404	201	432	404	99	175	50	1
		Opponent totals	26	26	2413	36	56	318	142	424	411	46	107	49	2

GAME-WINNING GOALS: Ezra Hendrickson 5, Luis Hernandez 3, Sasha Victorine 1, Marvin Quijano 1; Alexi Lalas 1, Simon Elliott 1, Danny Califf 1

GAME-WINNING ASSISTS: Cobi Jones 4, Greg Vanney 3, Luis Hernandez 2, Simon Elliott 2; Mauricio Cienfuegos 2, Paul Caligiuri 2, Sasha Victorine 1, Peter Vagenas 1

PENALTY KICK GOALS/ATTEMPTS: Greg Vanney 4-6, Luis Hernandez 1-1

INDIVIDUAL GOALKEEPING

UNF	POS	GOALKEEPER	GP	GS	MIN	SHTS	SV	GA	GAA	PG	PA	W	L	т	SO
22	GK	Kevin Hartman	11	-11	1007	66	48	14	1.25	0	1	6	4	1	4
1	GK	Matt Reis	16	15	1405	76	52	22	1.41	2	2	8	3	4	6
		Team totals	26	26	2413	142	100	36	1.34	2	3	14	7	5	10
		Opponent totals	26	26	2/12	201	1/12	52	1 0/	5	7	7	14	5	1

^{* =} Ended 2001 season with another club. Only Galaxy statistics listed here.

vs. San Jose	at Kansas City	vs. Colorado	at Colorado	vs. Kansas City
L 2-3 April 7	L 1-2 April 14	W 1-0 April 21	W 3-2 April 28	W 2-1 May 5
GK – Hartman	GK - Hartman (Reis 81')	GK – Reis	GK – Reis	GK – Reis
D – Califf	D – Lalas	D – Vanney	D – Vanney	D – Vanney 2
D – Vanney	D – Hendrickson	D – Hendrickson 1	D – Califf	D – Califf 1
D – Lalas (Caligiuri 71')	D – Vanney 1 D – Califf	D – Caligiuri D – Lalas	D – Caligiuri D – Hendrickson	D – Caligiuri D – Hendrickson
M – Vagenas (Peña 65') M – Elliott	M – Elliott	M – Vagenas	M – Elliott	M – Elliott
M – Cienfuegos	M – Vagenas (Caligiuri 46')	M – Cienfuegos	M – Vagenas (Peña 65')	M - Vagenas
M – Hendrickson	M – Cienfuegos	M – Elliott	M – Cienfuegos	M - Cienfuegos
M – Jones©	M – Frye (Ching 67')	F - Victorine (Peña 80')	F – Victorine 2 (Frye 73')	F – Victorine (Bardales Jr. 74')
F - Ching (Frye 46' 1)	F – Victorine (Quijano 81')	F - Mullan (Bardales Jr. 75')	F – Jones© 1, 2	F – Jones©
F – Victorine 1	F – Jones©	F – Jones©	F – Mullan (Ching 91+)	F – Mullan (Ching 91')
at Tampa Bay	at MetroStars	vs. Dallas	vs. New England	at Chicago
T 4-4 May 9	L 0-2 May 12	T 0-0 May 19	W 2-0 May 26	W 4-3 May 30
GK – Reis	GK – Hartman	GK – Reis	GK – Reis	GK – Reis
D – Vanney 3 D – Califf	D – Vanney D – Califf	D – Vanney D – Califf	D – Vanney D – Califf	D – Vanney 4 D – Califf
D – Caligiuri	D – Caligiuri (Frye 72')	D – Frye (Waibel 91')	D – Caligiuri (Frye 69')	D – Caligiuri
D – Frye (Ching 83')	D – Hendrickson	D – Hendrickson	D – Hendrickson 2	D – Caligian D – Hendrickson
M – Elliott	M – Elliott	M – Elliott	M – Elliott	M – Elliott (Peña 57')
M – Vagenas (Peña 57')	M – Peña (Vagenas 77')	M – Vagenas	M – Vagenas	M – Vagenas 1
M – Cienfuegos	M - Cienfuegos	M – Cienfuegos	M - Cienfuegos	M - Cienfuegos (Victorine 76
F - Victorine 3 (Bardales Jr. 75')	F - Victorine (Bardales Jr. 74')	F - Victorine (Mullan 68')	F - Victorine (Hernandez 46')	F – Hernandez 1, 2
F – Jones©	F – Jones©	F – Jones© (Bardales Jr. 96')	F – Jones© 3	F – Jones© (Frye 86')
F – Mullan 1, 2	F – Mullan	F – Hernandez	F – Mullan	F – Mullan
at Columbus	at San Jose	vs. Kansas City	at Miami	vs. MetroStars
T 1-1 June 2	L 1-3 June 9	W 4-0 June 13	T 3-3 June 16	W 2-0 June 23
GK – Reis	GK – Reis	GK – Reis	GK – Reis	GK – Reis
D – Vanney	D – Vanney	D – Hendrickson	D – Hendrickson	D – Caligiuri
D – Califf D – Caligiuri (Frye 84')	D – Califf ´ D – Caligiuri	D – Lalas (Waibel 74') D – Califf	D – Lalas 1 (Waibel 84') D – Caligiuri	D – Vanney D – Califf
D – Caligium (Frye 64) D – Hendrickson	D – Caligium D – Hendrickson	D – Califf D – Frye	D - Vanney	D – Califf D – Frye
M – Peña	M – Peña	M – Caligiuri	M - Peña (Frye 75')	M - Peña
M – Cienfuegos©	M – Cienfuegos (Frye 85')	M – Cienfuegos (Bardales Jr. 80')	M – Vagenas	M - Cienfuegos
M – Vagenas	M – Vagenas	M – Vagenas	M – Cienfuegos 1	M – Vagenas 3, 4
F - Quijano 1 (Ching 76')	F – Hernandez	F - Jones© 4 (Ching 33' 1)	F – Quijano	F – Quijano (Hernandez 62')
F – Victorine	F – Jones©	F – Victorine 5	F – Victorine	F – Victorine (Bardales Jr. 76')
F – Mullan	F – Mullan (Victorine 53' 4)	F – Quijano 2	F – Jones© (Ching 46')	F – Jones©
at Dallas	vs. Columbus	at D.C. United	vs. Miami	at New England
T 0-0 June 30	L 0-2 July 4	W 3-0 July 7	W 3-0 July 14	L 2-3 July 17
GK – Hartman	GK – Reis	GK – Reis	GK – Hartman	GK – Reis
D – Caligiuri (Frye 64') D – Lalas	D – Caligiuri (Bardales Jr. 80') D – Califf	D – Caligiuri D – Califf	D – Caligiuri D – Califf	D – Caligiuri (Frye 46') D – Califf
D - Califf	D – Vanney	D - Califf D - Vanney	D - Vanney 5	D - Califf D - Lalas
D – Hendrickson	D – Vanney D – Hendrickson	D – Vanney D – Hendrickson 3	D – Vanney 5 D – Hendrickson	D – Laids D – Hendrickson
M – Elliott	M – Elliott	M – Elliott	M – Elliott	M – Elliott
M – Vagenas	M – Vagenas	M – Vagenas	M – Vagenas	M – Vagenas
M – Cienfuegos©	M - Cienfuegos (Frye 75')	M – Cienfuegos	M - Cienfuegos	M – Cienfuegos
F - Hernandez	F – Hernandez	F – Hernandez 5	F – Hemandez 6	F – Hernandez 7, 8
F – Quijano (Bardales Jr. 46')	F – Jones©	F – Jones© 5 (Lalas 90')	F – Jones© (Waibel 92+)	F – Jones©
F – Victorine (Waibel 82')	F – Victorine	F – Frye	F – Victorine (Frye 71' 2)	F – Victorine (Waibel 68')
vs. D.C. United	at Kansas City	vs. Tampa Bay	vs. Chicago	vs. Colorado
W 1-0 August 11	W 2-1 August 15	W 5-1 August 18	L 1-3 August 25	W 3-2 September 1
GK – Hartman D – Hendrickson 4	GK – Hartman D – Hendrickson 5	GK – Hartman D – Hendrickson	GK – Hartman D – Hendrickson	GK – Hartman D – Hendrickson
D - Hendrickson 4 D - Califf	D – Hendrickson 5 D – Califf 2	D - Hendrickson D - Califf	D – Hendrickson D – Lalas (Califf 61')	D – Hendrickson D – Lalas 2
D – Vanney	D - Vanney	D – Vanney 6	D – Vanney	D - Califf 3
D – Waibel (Caligiuri 75')	D – Caligiuri	D – Caligiuri (Waibel 59')	D – Frye	D - Caligiuri©
M – Elliott	M – Elliott	M – Elliott	M – Elliott	M – Elliott
M – Vagenas	M – Vagenas	M – Vagenas	M – Vagenas 2	M – Vagenas
M – Cienfuegos	M – Cienfuegos (Quijano 62')	M – Cienfuegos (Bardales Jr. 78')	M – Victorine (Bengard 80')	M – Cienfuegos 2
F – Hernandez	F – Hernandez	F – Quijano	F – Quijano (Bardales Jr. 68')	F – Quijano (Bardales Jr. 73')
F – Victorine (Quijano 78')	F – Victorine	F – Victorine 6. 7	F – Jones©	F – Hernandez
F – Jones©	F – Jones©	F – Jones© 6 (Frye 81')	F – Hemandez	F – Frye
at Colorado	vs. San Jose	at San Jose		
W 2-0 September 8	CANCELED September 12	CANCELED September 16		
GK – Hartman D – Waibel				
D - Califf				



D – Vanney D – Caligiuri M – Elliott 1

M – Vagenas 3 M – Cienfuegos© (Lalas 87') F - Bardales Jr. (Victorine 64') F – Frye F – Quijano (Bengard 71')







LA Galaxy 2 vs. San Jose Earthquakes 3 April 7, 2001 at Rose Bowl

Scoring - LA - Victorine (Unassisted) 80', Frye (Cienfuegos, Caligiuri) 83'

SJ – Dayak (Mulrooney) 9', Cerritos (Ibsen, Bower) 27', DeRosario (Bower, Russell) 27'

Referee: Gerry Corrie Attendance: 17.386

	Shots	Saves	Fouls	Offsides	Corners
SJ	13	1	12	1	3
LA	13	3	12	2	4

LA Galaxy 1 at Kansas City Wizards 2 April 14, 2001 at Arrowhead Stadium

Scoring – LA – Vanney (Unassisted) 80'
KC – Brown (Klein, Johnston) 3', Klein (Gomez, Zavagnin) 53' Referee: Alex Prus

Attendance: 13,042

	Shots	Saves	Fouls	Offsides	Corners
LA	21	-1	12	5	9
KC	4	6	21	3	1

LA Galaxy 1 vs. Colorado Rapids 0 April 21, 2001 at Rose Bowl

Scoring – LA – Hendrickson (Vanney) 44'
COL – None

Referee: Reggie Rutty Attendance: 12,749

	Shots	Saves	Fouls	Offsides	Corners
COL	15	4	16	4	4
LA	16	5	20	4	12

LA Galaxy 3 at Colorado Rapids 2

April 28, 2001 at Mile High Stadium Scoring – LA – Jones (Vagenas, Mullan) 22', Jones (Cienfuegos) 47+, Victorine (Unassisted) 69'

COL – Agogo (Moore, Key) 44', Spencer (Balboa, Paule) 86' Referee: Rich Grady

Attendance: 8.309

	Shots	Saves	Fouls	Offsides	Corners
LA	15	6	24	10	2
COL	21	2	16	2	5

LA Galaxy 2 vs. Kansas City Wizards 1 (OT)

May 5, 2001 at Rose Bowl

Scoring - LA - Vanney (Penalty Kick) 32', Califf (Elliott) 96' KC - McKeon (Penalty Kick) 18'

Referee: Kevin Terry Attendance: 13.471

	Shots		Fouls	Offsides	Corners
KC	2	8	14	-1	1
LA	19	0	17	-1	16

LA Galaxy 4 at Tampa Bay Mutiny 4

May 9, 2001 at Raymond James Stadium Scoring - LA - Mullan (Jones, Elliott) 1', Victorine (Jones, Cienfuegos) 3', Vanney (Penalty Kick) 62', Mullan (Elliott) 92+ TB - Diallo (Quill, Curtis) 15', Diallo (Keller, Ralston) 16', Diallo (Valderrama, Ralston) 37', Diallo (Ribeiro) 78' Referee: Alex Prus

Attendance: 6.056

	Shots	Saves	Fouls	Offsides	Corners
LA	23	3	12	3	5
TB	18	6	11	3	6

LA Galaxy 0 at MetroStars 2

May 12, 2001 at Giants Stadium Scoring - LA - None

MET - Villegas (Mathis) 53', Mathis (Alvarez) 77' Referee: Paul Tamberino

Attendance: 21.561

158

	Shots		Fouls	Offsides	Corners
LA	11	3	18	1	2
MET	15	5	20	0	1

LA Galaxy 0 vs. Dallas Burn 0 May 19, 2001 at Rose Bowl

Scoring - LA - None DAL - None

Referee: Roger Sill Attendance: 15,881

	Shots	Saves	Fouls	Offsides	Corner
٩L	9	6	16	2	5
١.	17	3	- 11	2	7

LA Galaxy 2 vs. New England Revolution 0 May 26, 2001 at Rose Bowl

Scoring – LA – Hendrickson (Cienfuegos, Elliott) 77'

Referee: Gerry Corrie

Attendance: 12,249								
	Shots	Saves	Fouls	Offsides	Corner			
١E	6	6	16	2	3			
.A	19	4	8	2	6			

LA Galaxy 4 at Chicago Fire 3 May 30, 2001 at Soldier Field

Scoring – LA – Hernandez (Mullan, Elliott) 19', Vanney (Penalty Kick) 22', Vagenas (Unassisted) 53', Hernandez (Vanney, Jones) 70'

CHI - Stoitchkov (Penalty Kick) 12', Marsch (Kovalenko, D. Beasley) 15', Wynalda (Kovalenko, Stoitchkov) 75'

Referee: Kevin Terry

	Shots		Fouls	Offsides	Corners
LA	12	6	20	7	1
CHI	22	4	22	1	6

LA Galaxy 1 at Columbus Crew 1 June 2, 2001 at Columbus Crew Stadium Scoring – LA – Quijano (Unassisted) 48' CLB – Perez (West, McBride) 49' Referee: Richard Heron

Attendance: 15,174

	Shots	Saves	Fouls	Offsides	Corners
LA	16	1	20	5	11
CLB	14	3	15	0	4

LA Galaxy 1 at San Jose Earthquakes 3

June 9, 2001 at Spartan Stadium

Scoring - LA - Victorine (Jones, Hendrickson) 68' SJ - Donovan (Ecklund, Cerritos) 31', Russell (Lagos, Mulrooney) 55', Donovan (Cerritos, Ibsen) 91+ Referee: Paul Tamberino

Attendance: 13 361

	Shots	Saves	Fouls	Offsides	Corners
4	19	3	16	1	8
	15	8	9	1	6

LA Galaxy 4 vs. Kansas City Wizards 0 June 13, 2001 at Rose Bowl

Scoring - LA - Quijano (Cienfuegos) 17', Jones (Victorine) 26', Ching (Caligiuri) 73', Victorine (Ching, Frye) 87' KC - None

Referee: Roger Sill Attendance: 4,827

	Shots	Saves	Fouls	Offsides	Corne
KC	6	7	15	0	4
LA	17	3	23	5	3

LA Galaxy 3 at Miami Fusion 3

June 16, 2001 at Lockhart Stadium Scoring - LA - Lalas (Victorine) 28', Own goal (Bishop) 35', Cienfuegos (Jones, Victorine) 45'

MIA – Serna (Bishop, Chacon) 10', Rooney (Henderson, Serna) 53', Serna (Rooney, Bishop) 80'

Referee: Alex Prus Attendance: 11,846

	Shots	Saves	Fouls	Offsides	Corners
LA	15	5	18	3	5
MIA	16	8	15	0	5

LA Galaxy 2 vs. MetroStars 0 June 23, 2001 at Rose Bowl

Scoring - LA - Hernandez (Jones, Caligiuri) 87', Hernandez

MET - None

Referee: Ricardo Valenzuela

Attendance: 13,044								
	Shots	Saves	Fouls	Offsides	Corner			
MET	5	5	25	3	3			
LA	15	2	15	4	8			

LA Galaxy 0 at Dallas Burn 0

June 30, 2001 at Cotton Bowl

Scoring - LA - None DAL - None

Referee: Paul Tamberino

Attendance: 16,104								
	Shots	Saves	Fouls	Offsides	Corners			
LA	10	7	13	2	5			
DAI	26	1	17	2	10			

LA Galaxy 0 vs. Columbus Crew 2 July 4, 2001 at Rose Bowl

Scoring - LA - None

CLB - West (McBride, Cunningham) 67', West (Cunningham)

Referee: Kevin Terry

	Shots	Saves	Fouls	Offsides	Corners
CLB	10	9	16	2	6
LA	19	4	19	3	11

LA Galaxy 3 at D.C. United 0

July 7, 2001 at RFK Stadium

Scoring - LA - Hendrickson (Jones) 46+, Hernandez (Penalty Kick) 83', Jones (Cienfuegos) 84'

DC - None Referee: Noel Kenny

Attendance: 23,704									
	Shots	Saves	Fouls	Offsides	Corners				
LA	9	4	19	5	4				
DC	9	4	22	1	1				

LA Galaxy 3 vs. Miami Fusion 0

July 14, 2001 at Rose Bowl

Scoring - LA - Hernandez (Jones) 8', Frye (Jones, Hernandez) 85', Vanney (Penalty Kick) 91+ MIA - None

Referee: Alex Prus Attendance: 16.207

	Shots	Saves	Fouls	Offsides	Corners
AIN	11	1	15	1	7
-A	8	5	14	8	7

LA Galaxy 2 at New England Revolution 3

July 17, 2001 at Foxboro Stadium Scoring - LA - Hernandez (Cienfuegos) 28', Hernandez (Lalas, Elliott) 40'

NE - Harris (Unassisted) 7', Sunsing (Williams) 32', Williams (Harris, Cate) 51'

Referee: Noel Kenny

	Shots	Saves	Fouls	Offsides	Corner
LA	18	3	18	3	11
NE	10	8	19	2	0

LA Galaxy 1 vs. D.C. United 0

August 11, 2001 at Rose Bowl

Scoring - LA - Hendrickson (Hernandez) 72' DC - None

Referee: Michael Kennedy Attendance: 13.805

	Shots	Saves	Fouls	Offsides	Corners
DC	12	11	24	2	6
LA	17	4	25	3	4

LA Galaxy 2 at Kansas City Wizards 1 (OT)

August 15, 2001 at Arrowhead Sta Scoring - LA - Califf (Elliott) 12', Hendrickson (Victorine) 96'

KC - Lowe (Unassisted) 57' Referee: Peter Kokolski

Attendance: 7,893

	Shots	Saves	Fouls	Offsides	Corners
LA	15	6	23	5	7
KC	14	3	14	2	5

LA Galaxy 5 vs. Tampa Bay Mutiny 1

August 18, 2001 at Rose Bowl Scoring - LA - Vanney (Jones) 18', Own goal (Addo) 21',

Victorine (Quijano, Elliott) 29', Jones (Waibel) 79', Victorine (Hendrickson, Elliott) 81' TB - Ralston (Barclay, Curtis) 4'

Referee: Kevin Stott

	Shots	Saves	Fouls	Offsides	Corners	
ТВ	8	7	7	-1	5	
ΙΔ	20	3	10	5	10	

LA Galaxy 1 vs. Chicago Fire 3

August 25, 2001 at Rose Bowl Scoring - LA - Vagenas (Unassisted) 78'

CHI - Razov (Nowak, D. Beasley) 5', D. Beasley (Kovalenko, Vaudreuil) 64', D. Beasley (Wynalda) 93+

Referee: Terry Vaughn

Attendance: 23,488 Corners Shots Saves Fouls Offsides 15 16

LA Galaxy 3 vs. Colorado Rapids 2 (OT)

September 1, 2001 at Rose Bowl

Scoring – LA – Cienfuegos (Quijano, Elliott) 11', Califf (Lalas, Hendrickson) 69', Lalas (Hernandez) 101+

COL - Bravo (Balboa, Cerrieri) 28', Bravo (Shak, Hart) 85'

Referee: Noel Kenny Attendance: 17,379

	Shots	Saves	Fouls	Offsides	Corners	
COL	7	6	15	2	4	
LA	15	2	21	4	7	

LA Galaxy 2 at Colorado Rapids 0

September 8, 2001 at Mile High Stadium Scoring - LA - Elliott (Caligiuri) 20', Vagenas (Frye, Victorine)

COL - None Referee: Erich Simmons

Attendance: 17,129 Shots Saves Fouls Offsides Corners 18 COL 15







Front Row L-R: Simon Elliott, Paul Caligiuri, Greg Vanney, Robin Fraser, Kevin Hartman, Matt Reis, Mauricio Cienfuegos, Cobi Jones, Luis Hernandez, Peter Vagenas

Marvin Quijano, Equipment Manager Raul Vargas, Strength and Conditioning Coach Jim Liston, Second Row L-R:

Assistant Coach Ralph Perez, Head Coach Sigi Schmid, Goalkeeper Coach Zak Abdel, Head Athletic Trainer Ivan Pierra, Assistant Strength and Conditioning Coach Dudley Hitchman,

Third Row L-R: Adam Frye, Seth George, Sasha Victorine, Jorge Salcedo, Ezra Hendrickson, Danny Peña,

Danny Califf, Ivan Polic, Zak Ibsen, Sebastien Vorbe.

2000 SEASON

Final Record: 14-10-8, 50 points (Second, Western Division)

The Galaxy finished their fifth MLS season with a 14-10-8 record, good for 50 points and second place in the Western Division and the fifth-best overall record in the league. The runner-up finish marked only the second time in history the club had not finished in first place in its division or conference (the other time being 1997). A strong start (6-0-5) saw the Galaxy go unbeaten in 11 straight games, from March 18 to May 20, despite the club's lowest scoring season in five years (47 goals).

At the Rose Bowl, Los Angeles finished with the seventh-best home record in MLS at 8-3-5. On the road, the Galaxy recorded the third-best record in the league with a 6-7-3 mark. The Galaxy posted a 5-3-4 record) against fellow Western Division foes and had the second-best record (behind Chicago) among MLS squads against teams outside its division (9-7-4).

Los Angeles led the league in attendance for the third time (1996 and 1998 were the others), welcoming 326,392 fans to the Rose Bowl for an average of 20,400 per game. The average attendance was up nearly 3,000 fans per game over 1999.

Despite a strong run by the Galaxy in 2000, which saw the club advance to the MLS Semifinals for the fourth time in five seasons, the team fell one game short of returning for its third MLS Cup. Los Angeles was defeated by the Kansas City Wizards in Game Three of the semifinals, losing in regulation and the sudden death mini-game, 1-0. The Galaxy fell for only the second time in a semifinal series, with both defeats coming at the hands of the eventual MLS Cup champions (Chicago Fire in 1998 was the other). In spite of not having home field advantage, the Galaxy tied Game One in Kansas City, 0-0, and returned to the Rose Bowl for a sudden death overtime win, 2-1. The victory in Game Two meant the Galaxy needed only a win or a tie to advance to the finals, but the Wizards came up big behind league MVP and Pepsi Goalkeeper of the Year Tony Meola. Earlier in the quarterfinals, Los Angeles dumped the Tampa Bay Mutiny, 2-0, to advance, marking the fourth time the club had swept a playoff series.

DATE	OPPONENT	RESULT	ATT.	W-L-T	POS.	PTS	Galaxy Goals
03/18	Colorado	W 2-1	24,831	1-0-0	1	3	Jones 60', Vanney 74'
03/25	at D.C. United	W 4-0	24,147	2-0-0	1	6	Mathis 11', Jones 59', Jones 89', Victorine 92+
04/01	New England	T 2-2	19,878	2-0-1	1	7	Jones 59', Cienfuegos 67'
04/08	at Columbus	T 2-2	10,797	2-0-2	1	8	Hendrickson 18', Mathis 87'
04/15	Dallas	W 2-1	16,241	3-0-2	1	11	Caligiuri 17', Mathis 57'
04/22	Miami	W 2-0	16,885	4-0-2	2	14	Vanney 3', Pena 55'
04/29	at MetroStars	W 1-0	16,711	5-0-2	2	17	Elliott 47+
05/06	Kansas City	T 0-0	17,098	5-0-3	2	18	None
05/13	at Dallas	T 1-1	20,417	5-0-4	2	19	Caligiuri 55'
05/17	at San Jose	T 0-0	12,692	5-0-5	2	20	None
05/20	D.C. United	W 2-1	40,303	6-0-5	2	23	Own Goal 35', Vanney 59'
05/24	at New England	L 1-2	31,113	6-1-5	2	23	Vagenas 94+
05/27	San Jose	T 1-1	17,831	6-1-6	2	24	Elliott 22'
06/03	MetroStars	L 0-2	16,876	6-2-6	2	24	None
06/10	at Colorado	L 0-1 (OT)	13,431	6-3-6	2	24	None
06/17	Tampa Bay	W 2-1	14,603	7-3-6	2	27	Elliott 9', Califf 40'
06/21	Chicago	T 1-1	10,271	7-3-7	2	28	Vanney 89'
06/24	at Kansas City	L 0-2	15,088	7-4-7	2	28	None
06/28	at D.C. United	W 2-1	17,486	8-4-7	2	31	Vorbe 27', Jones 62'
07/01	at Dallas	L 2-4	19,644	8-5-7	2	31	Hernandez 83', Vanney 93+
07/04	Columbus	W 1-0	53,844	9-5-7	2	34	Cienfuegos 4'
07/08	at Miami	W 5-3	8,212	10-5-7	2	37	Hernandez 19', Vorbe 31', Jones 38', Jones 39', Vagenas 86'
07/15	D.C. United	L 1-2	15,714	10-6-7	2	37	Vagenas 17'
07/22	at Tampa Bay	L 0-2	9,342	10-7-7	2	37	None
08/05	at Kansas City	W 5-1	10,503	11-7-7	2	40	Victorine 21', Cienfuegos 74', Caligiuri 74', Cienfuegos 79', Hernandez 83'
08/12	Kansas City	T 1-1	33,112	11-7-8	2	41	Vorbe 3'
08/16	Colorado	W 1-0 (OT)	5,187	12-7-8	2	44	Vanney 98'
08/19	at Chicago	L 1-2	20,248	12-8-8	2	44	Victorine 26'
08/26	at San Jose	W 3-0	15,683	13-8-8	2	47	Elliott 29', Elliott 61', Hernandez 75'
08/30	San Jose	W 2-1	11,974	14-8-8	TI	50	George 40', Vorbe 93+
09/06	Dallas	L 0-1	11,744	14-9-8	2	50	None
09/08	at Colorado	L 0-1 (OT)	18,571	14-10-8	2	50	None

2000 GOALS SCORED TIMELINE

Minute	0-15	16-30	31-45	46-60	61-75	76-90	Overtime	Total	
Goals	5	9	7	6	8	11	1	47	

Minute	0-15	16-30	31-45	46-60	61-75	76-90	Overtime	Total	
Goals	3	2	9	5	9	7	2	37	



2000 LINEUPS





UNF	POS	PLAYER	GP	GS	MIN	G	A	SHT	SOG	FC	FS	OFF	СК	С	Ε
13	М	Cobi Jones	25	25	2291	7	6	46	24	30	67	18	49	6	0
3	D	Greg Vanney	27	27	2526	6	2	25	14	40	27	0	80	6	0
12	М	Simon Elliott	28	27	2497	5	5	51	22	22	33	1	- 1	1	0
10	М	Mauricio Cienfuegos	28	28	2612	4	7	45	18	38	57	6	23	4	0
15	F	Luis Hernandez	16	15	1407	4	6	64	24	38	36	27	- 1	5	0
26	М	Sebastien Vorbe	19	10	915	4	0	18	7	24	18	3	0	1	0
- 11	М	Sasha Victorine	26	21	1953	3	6	35	17	37	37	11	0	0	0
20	D	Paul Caligiuri	28	24	2212	3	4	18	9	36	29	2	0	3	0
14	F	*Clint Mathis	8	8	724	3	-1	33	16	9	-11	10	- 1	0	0
15	М	Peter Vagenas	16	12	1044	3	-1	13	7	17	18	2	22	0	0
17	D	Ezra Hendrickson	22	20	1867	-1	3	18	5	40	26	1	0	3	3
23	D	Danny Califf	18	16	1518	-1	-1	9	4	35	15	2	0	6	0
9	F	Seth George	14	5	459	-1	0	13	6	13	9	12	0	-1	0
5	М	Brian Kelly (TOT)	18	6	641	-1	0	10	4	8	8	7	8	-1	0
5	М	Brian Kelly (LA)	- 11	3	425	0	0	4	1	4	4	4	7	0	0
2	D	Danny Pena	14	14	1197	-1	0	18	5	10	20	0	0	3	0
7	D	Zak Ibsen	27	15	1516	0	4	25	12	29	20	5	- 1	3	0
17	F	*Roy Myers	8	8	701	0	-1	12	6	21	23	4	- 1	-1	0
16	D	*Joe Franchino	8	7	600	0	0	5	0	13	8	0	0	-1	0
4	D	Robin Fraser	25	24	2244	0	0	7	1	35	17	0	0	5	-1
18	D	Adam Frye	6	3	238	0	0	1	0	4	6	0	0	0	0
22	GK	Kevin Hartman	26	26	2422	0	0	0	0	1	9	0	0	-1	0
5	D	*Steve Jolley	- 1	0	4	0	0	0	0	0	0	0	0	0	0
14	М	Ivan Polic	12	4	378	0	0	6	2	12	6	0	0	-1	0
25	F	Marvin Quijano	5	-1	185	0	0	5	1	2	4	5	0	0	0
1	GK	Matt Reis	6	6	559	0	0	0	0	1	2	0	0	-1	0
6	М	Jorge Salcedo	5	3	251	0	0	1	1	5	-1	0	0	-1	0
29	F	Sheldon Thomas	1	0	9	0	0	0	0	0	-1	0	0	0	0
		Own-goals received				2									
		Team Totals	32	32	2980	47	47	472	202	516	504	113	186	53	4
		Opponent totals	32	32	2080	37	52	412	157	522	500	100	158	71	4

GAME-WINNING GOALS: Greg Vanney 4, Clint Mathis 2, Cobi Jones 2, Simon Elliott 2; Mauricio Cienfuegos 2, Sebastien Vorbe 1, Danny Califf 1

GAME-WINNING ASSISTS: Luis Hernandez 3, Sasha Victorine 2, Greg Vanney 2, Cobi Jones 2; Ezra Hendrickson 2, Peter Vagenas 1, Zak Ibsen 1, Simon Elliott 1; Mauricio Cienfuegos 1, Paul Caligiuri 1
PENALTY KICK GOALS/ATTEMPTS: Greg Vanney 5-6, Luis Hernandez 1-1

INDIVIDUAL GOALKEEPING

162

UNF	POS	GOALKEEPER	GP	GS	MIN	SHTS	SV	GA	GAA	PG	PA	W	L	Т	SO
22	GK	Kevin Hartman	26	26	2422	126	91	27	1.00	2	4	12	7	7	7
1	GK	Matt Reis	6	6	559	31	21	10	1.61	1	2	2	3	1	1
		Team totals	32	32	2980	157	112	37	1.12	3	6	14	10	8	8
		Opponent totals	32	32	2980	202	142	47	1.42	6	7	10	14	8	8

^{* =} Ended 2000 season with another club. Only Galaxy statistics listed here.

s. Colorado Rapids / 2-1 March 18	at DC United W 4-0 March 25	vs. New England T 2-2 April 1 GK – Hartman	at Columbus T 2-2 April 8	vs. Dallas W 2-1 April 15 GK – Hartman D – Caligiuri 1 D – Vanney
2-1 March 18	W 4-0 March 25	T 2-2 April 1	T 2-2 April 8	W 2-1 April 15
K – Hartman	GK – Hartman	GK – Hartman	GK – Hartman	GK – Hartman
- Franchino - Vanney 1	D – Franchino D – Vanney	D – Franchino (Ibsen 87') D – Vanney	D – Franchino (Caligiuri 46')	D – Caligiuri I
- vanney I	D = vanney	D – vanney	D – Vanney	D - vanney
– Caligiuri – Hendrickson	D – Fraser© D – Hendrickson	D – Fraser© D – Hendrickson	D - Handrickson 1	D – Fraser© D – Ibsen
- Fliott	M – Elliott	M – Elliott	D – Fraser© D – Hendrickson 1 M – Elliott	M – Franchino
l – Peña	M – Cienfuegos	M – Peña (Victorine 75') M – Cienfuegos 1	M – Peña (Ibsen 79')	M – Cienfuegos
l – Cienfuegos© l – Myers (Victorine 91')	M – Peña M – Victorine 1	M – Cienfuegos 1	M – Cienfuegos	M – Peña
l – Myers (Victorine 91')	M – Victorine 1	F – Jones 4	F – Jones	F – Myers (Jolley 86')
- Jones 1 - Mathis	F – Jones 2,3 F – Mathis 1 (Ibsen 83')	F – Myers F – Mathis	F – Mathis 2 F – Myers (Victorine 64')	F – Mathis 3 F – Jones
- Matris	r – Matris T (Ibsen 63)	r – Matris	r – Myers (victorine 04)	r – Jones
s. Miami / 2-0 April 22	at MetroStars W 1-0 April 29 GK – Hartman	vs. Kansas City T 0-0 May 6 GK – Hartman	at Dallas T 1-1 May 13 GK – Hartman	at San Jose T 0-0 May 17 GK – Hartman D – Caligiuri D – Vanney D – Fraser©
2-0 April 22	W 1-0 April 29	T 0-0 May 6	T 1-1 May 13	T 0-0 May 17
K - Hartman	GK – Hartman	GK – Hartman	D – Caligiuri 2	GK – Hartman
– Caligiuri – Vanney 2	D – Franchino	D - Franchino	D - Caligiuri Z	D - Caligiuri D - Vanney
- Fraser©	D - Vanney D - Fraser©	D – Vanney D – Fraser©	D - Vanney D - Fraser©	D – Fraser©
– Ibsen	D – Hendrickson	D – Isben	D – Hendrickson	D – Hendrickson
\ – Elliott	M – Elliott 1	M – Elliott	M – Elliott	M – Elliott
- Cienfuegos	M – Cienfuegos	M – Cienfuegos	M – Cienfuegos	M – Cienfuegos
- Peña 1	M – Centruegos M – Peña F – Myers (Caligiuri 86') F – Mathis (Victorine 79') F – Janes	M – Peña	M – Peña	M – Clentuegos M – Peña M – Isben (Vorbe 91') F – Victorine (Frye 84')
- Myers (Quijano 85') - Mathis (Franchino 82')	F - Myers (Caligiuri 60)	F – Myers F – Mathis	F – Myers F – Victorine (Vorbe 80')	M - ISDen (Vorde 91) F - Victorine (Frve 84)
- Jones (George 89')	F – Jones	F – Jones	F – Jones	F – Jones
. D.C. United	at New England	vs. San Jose	vs. MetroStars	at Colorado
/ 2-1 May 20	L 1-2 May 24	T 1-1 May 27	L 0-2 June 3	L 0-1 (OT) June 10 GK – Hartman
K – Hartman – Caligiuri	L 1-2 May 24 GK – Hartman D – Caligiuri	GK – Hartman D – Caligiuri (Kelly 80')	GK – Hartman D – Ibsen	D – Ibsen (Victorine 75')
- Vanney 3	D – Vanney	D – Vanney	D – Califf	D = Califf
- Fraser©	D – Califf	D = Califf	D – Caligiuri	D – Califf D – Caligiuri
- Isben	D - Ibsen (Hendrickson 54' Sent Off 92+)	D – Frye (Ibsen 46') M – Elliott 2	D – Hendrickson	D – Hendrickson (Sent Off 72') M – Kelly (Fraser 57')
- Elliott	M – Elliott	M – Elliott 2	M – Elliott	M – Kelly (Fraser 57')
– Cienfuegos	M – Cientuegos©	M – Cienfuegos© M – Peña (Vorbe 63')	M – Peña (George 63') M – Cienfuegos©	M – Elliott
- Peña Vorbo (Emro 841)	M – Cienfuegos© M – Peña (Vagenas 77' 1) F – Vorbe (George 65') F – Victorine	M - Pena (vorbe 63)	M - Clentuegos (Ouiigno 65')	M - Cienfuegos©
Vorbe (Frye 84')Hernandez (George 72')	F – Victorine	F – Hernandez F – Victorine	M – Vagenas (Quijano 65') F – Hernandez	M – Vagenas F – Hernandez
- Jones	F – George	F – Jones	F – Victorine (Polic 72')	F – Jones
s. Tampa Bay / 2-1 June 17	vs. Chicago T 1-1 June 21	at Kansas City L 0-2 June 24	at DC United W 2-1 June 28	at Dallas L 2-4 July 1
K – Hartman	GK – Hartman	GV Hartman	GK – Hartman	GK - Rois
- Caligiuri	D – Caligiuri (Kelly 80')	D – Caligiuri	D – Califf	GK – Reis D – Caligiuri
- Vanney	D - Caligiuri (Kelly 80') D - Vanney 4	D - Caligiuri D - Vanney (Ibsen 45')	D - Fracer®	
– Fraser©	D – Fraser©		D - Vanney D - Hendrickson M - Victorine	D - Vanney 5 D - Hendrickson (Caligiuri 63') M - Victorine
- Califf I	D – Califf		D – Hendrickson	D – Hendrickson (Caligiuri 63')
l – Ibsen l – Elliott 3 (Vagenas 74')	M – Vagenas (Vorbe 84')	M – Victorine	M – Victorine	M – Victorine
- Cientuegos	M – Cienfuegos M – Victorine	M – Vagenas (Vorbe 71') M – Hendrickson (Kelly 79')	M – Cienfuegos M – Polic (Vagenas 68')	M – Cienfuegos M – Jones
– Cienfuegos – Victorine (Polic 85')	M – Hendrickson	M – Cienfuegos	M – Jones 5	M – Polic (Elliott 45'0
- Hernandez - Jones	F – Hernandez	F - Hernandez	F – Vorbe 1 (George 81') F – Hernandez	F – Vorbe (Ibsen 67')
- Jones	F – Jones	F – Jones	F – Hernandez	F – Hernandez 1
		5000		. 14
s. Columbus / 1-0 July 4	at Miami W 5-3 July 8 GK – Hartman	vs. D.C. United L 1-2 July 15 GK – Hartman	at Tampa Bay L 0-2 July 22 GK – Reis	at Kansas City W 5-1 August 5 GK – Reis
K – Hartman	GK - Hartman	GK = Hartman	GK = Reis	GK = Reis
- Vanney	D – Hendrickson (Sent Off 94+)	D – Ibsen	D – Ibsen (Polic 44')	D – Hendrickson
– Fraser©	D – Fraser©	D – Frye (Thomas 81') D – Caligiuri©	D – Frye	D – Fraser© D – Vanney
– Caligiuri	D – Caligiuri	D – Caligiuri©	D – Caligiuri©	D – Vanney
- Califf	D - Califf	D - Califf	D - Califf	D - Califf
l – Cienfuegos 2 l – Victorine	M – Cienfuegos M – Victorine (Vagenas 79' 2)	M – Salcedo (Kelly 69') M – Elliott	M – Salcedo M – Elliott (Kelly 37')	M – Jones (Caligiuri 46' 3) M – Vagenas
l – Victorine l – Elliott	M - Flliott	M - Vagenas 3	M = Vagenas	M - Cienfuegos 3,4
- Jones	M – Jones 6.7	M – Victorine	M – Vagenas M – Victorine	M – Elliott
- Vorbe (Quijano 66')	M – Jones 6,7 F – Vorbe 2 (George 73')	F – Vorbe	F – Vorbe	F - Hernandez 3 (Vorbe 84')
- Hernandez	F – Hernandez 2	F – George (Quijano 38')	F – Quijano (George 79')	F – Victorine 2
. V Cit.	Colourds	-t Chi	-4 C I	S I
s. Kansas City 1-1 August 12	vs. Colorado W 1-0 (OT) August 16	at Chicago L 1-2 August 19	at San Jose W 3-0 August 26	vs. San Jose W 2-1 August 30
K – Reis	GK – Reis	GK - Reis	GK – Hartman	GK – Hartman
- Vanney	GK – Reis D – Vanney 6	D - Vanney	GK – Hartman D – Vanney	GK – Hartman D – Vanney
- Fraser©	D – Fraser©	D – Fraser© (Sent Off 76') D – Hendrickson	D – Hendrickson	D – Hendrickson
– Caligiuri	D – Caligiuri	D – Hendrickson	D – Caligiuri	D – Fraser©
- Califf	D – Califf	D – Caligiuri (Ibsen 68') M –Vagenas (Polic 81')	D - Califf	D – Caligiuri
l — Vagenas (Ibsen 61') l — Cienfuegos	M – Vagenas M – Elliott	M –Vagenas (Polic 81') M – Elliott	M – Vagenas (Polic //')	M - Vagenas M - Polic (Califf 82') M - Ibsen
l – Clentuegos l – Jones	M – Kelly	M – Cienfuegos	M – Vagenas (Polic 77') M – Elliott 4,5 M – Cienfuegos©	M – Polic (Califf 62) M – Ibsen
l – Elliott	M – Salcedo (Ibsen 46')	M – Jones	M – Ibsen (Kelly 83')	
- Victorine	M - Salcedo (Ibsen 46') F - Victorine	M – Jones F – Victorine 3 (Kelly 59')	M – Ibsen (Kelly 83') F – Victorine (George 83')	M – Elliott F – Victorine
- Vorbe 3 (George 79')	F – Vorbe (Hernandez 46')	F – Hernandez	F – Hernandez 4	F – George 1 (Vorbe 67' 4)
Dellas	-t C-ld-			
s. Dalla s 0-1 September 6	at Colorado L 0-1 (OT) September 8			
K – Hartman	GK - Hartman			
- Ibsen (Polic 76')	D – Hendrickson			
– Vanney – Fraser©	D - Fraser© D - Vanney			
- i i usere	D - Turney			




M - Folic (Salcedo 56)
M - Elliott
M - Cienfuegos
M - Kelly (Ibsen 84')
F - Jones
F - George (Vorbe 70')

M - Caligiuri
M - Cienfuegos
M - Jones
F - Hernandez
F - George (Vorbe 70')







LA Guiuxy 2 vs. Colorado Rapius i	
March 18, 2000 at Rose Bowl	
Scoring - LA - Jones (Cienfuegos, Myers) 60', Vanney	
(Penalty Kick) 74'; COL – Bravo (Penalty Kick) 64'	
Referee: Ricardo Valenzuela	
Attendance: 24 831	

	Shots	Saves	Fouls	Offsides	Corners			
COL	10	8	19	2	2			
LA	18	2	21	3	10			

LA Galaxy 4 at D.C. United 0 March 25, 2000 at RFK Stadium

Scoring - LA - Mathis (Victorine) 11', Jones (Mathis, Victorine) 59', Jones (Ibsen) 89', Victorine (Cienfuegos) 92+

Attendance: 24,147							
	Shots	Saves	Fouls	Offsides	Corne		
ΙΔ	13	4	9	8	5		

LA Galax	/ 2 vs.	New	England	Revolution 2

April 1, 2000 at Rose Bowl Scoring – LA – Jones (Unassisted) 59', Cienfuegos (Hendrickson) 67' NE – Alvarez (Ramos) 35', Harris (Ramos, Torres) 42' Referee: Brian Hall

Attendance: 19.878

	Shots	Saves	Fouls	Offsides	Corners
NE	10	8	19	-1	1
LA	18	3	19	3	6

LA Galaxy 2 at Columbus Crew 2

April 8, 2000 at Crew Stadium
Scoring – LA – Hendrickson (Unassisted) 18', Mathis (Ibsen, Caligiuri) 87'; CLB - Washington (Unassisted) 15', Washington (Clark, McBride) 66' Referee: Marcel Yonan

Attendance: 10,797

	Shots		Fouls	Offsides	Corners
LA	23	4	17	2	5
CLB	12	3	24	0	6

LA Galaxy 2 vs. Dallas Burn 1 April 15, 2000 at Rose Bowl

Scoring – LA – Caligiuri (Cienfuegos) 17', Mathis (Jones, Ibsen) 67'; DAL – Graziani (Pareja, Dade) 83' Referee: Richard Heron

Attendance: 16.241 Shots Saves Fouls Offsides Corners 12

LA Galaxy 2 vs. Miami Fusion 0 April 22, 2000 at Rose Bowl

Scoring - LA - Vanney (Penalty Kick) 3', Pena (Unassisted) 55' MIA - None

Referee: Tim Weyland

arrendance: 10,000							
	Shots	Saves	Fouls	Offsides	Corners		
۸IA	14	7	14	4	5		
.A	17	2	14	3	11		

LA Galaxy 1 at MetroStars 0 April 29, 2000 at Giants Stadium

Scoring - LA - Elliott (Hendrickson, Jones) 47+; MET - None Referee: Brian Hall

Attendance: 16 711

164

,	Shots		Fouls	Offsides	Corners
LA	18	4	12	6	7
MET	16	4	19	3	5

LA Galaxy 0 vs. Kansas City Wizards 0

May 6, 2000 at Rose Bowl Scoring - LA - None; KC - None Referee: Tae Young Kim

Attendance: 17,098								
	Shots	Saves	Fouls	Offsides	Corners			
KC	10	8	14	2	2			
LA	16	1	18	1	11			

LA Galaxy 1 at Dallas Burn 1 May 13, 2000 at Cotton Bowl Scoring – LA – Caligiuri (Unassisted) 55' DAL – Kreis (Rodriguez, Korol) 46+ Referee: Gerry Corrie

	Shots	Saves	Fouls	Offsides	Corne
Α	17	1	13	4	8
AL	9	2	18	1	3

LA Galaxy 0 at San Jose Earthquakes 0 May 17, 2000 at Spartan Stadium Scoring – LA – None; SJ – None Referee: Ricardo Valenzuela Attendance: 12,692

	Shots		Fouls	Offsides	Corners
LA	16	10	10	3	6
SJ	16	7	19	7	5

LA Galaxy 2 vs. D.C. United 1

May 20, 2000 at Rose Bowl Scoring – LA – Own Goal (Talley) 35', Vanney (Penalty Kick) 59'; DC - Cooks (Aunger, Olsen) 75'

Referee: Andrew Barnes Attendance: 40,303

	Shots	Saves	Fouls	Offsides	Corner
DC	10	1	13	5	5
LA	6	2	17	5	3

LA Galaxy 1 at New England Revolution 2

May 24, 2000 at Foxboro Stadium Scoring - LA - Vagenas (Jones, Victorine) 94+;

NE – Chronopoulos (Baba, Harris) 40', Chronopoulos (Ramos)

Referee: Ted Covaciu

Attendance: 31,113									
	Shots	Saves	Fouls	Offsides	Corners				
LA	10	3	- 11	1	4				
NE	12	4	18	3	7				

LA Galaxy 1 vs. San Jose Earthquakes 1 May 27, 2000 at Rose Bowl

Scoring – LA – Elliott (Unassisted) 22' SJ – Solis (Azizi) 32'

Referee: Kevin Stott

iteriadrice. 17,031									
	Shots	Saves	Fouls	Offsides	Corners				
ı	12	1	15	4	8				
Δ.	11	4	-11	2	2				

LA Galaxy 0 vs. MetroStars 2 June 3, 2000 at Rose Bowl

Scoring - LA - None MET - Mathis (Unassisted) 48', Valencia (Myers) 60' Referee: Brett Hugo

Attendance: 16,876

	Shots		Fouls	Offsides	Corners
MET	13	9	14	1	4
LA	17	3	18	2	3

LA Galaxy 0 at Colorado Rapids 1 (OT) June 10, 2000 at Mile High Stadium

Scoring - LA - None; COL – Agogo (Unassisted) 95' Referee: Paul Tamberino

Attendance: 13.431

	Shots	Saves	Fouls	Offsides	Corners
	10	4	17	5	5
_	19	2	14	3	6

LA Galaxy 2 vs. Tampa Bay Mutiny 1 June 17, 2000 at Rose Bowl

Scoring - LA - Elliott (Unassisted) 9', Califf (Vanney) 40'; TB - Lagos (Valderrama, Kinnear) 91+

Referee: Noel Kenny Attendance: 14 603

5	Shots	Saves	Fouls	Offsides	Corners
TB 8	3	4	19	2	4
LA 1	17	3	22	8	10

LA Galaxy 1 vs. Chicago Fire 1 June 21, 2000 at Rose Bowl Scoring – LA – Vanney (Penalty Kick) 89' CHI – Wolff (Gutierrez, Razov) 75' Referee: Kevin Terry Attendance: 10,271

Attend	Shots		Fouls	Offsides	Corners
CHI	16	5	21	4	6
LA	10	5	-11	2	8

LA Galaxy 0 at Kansas City Wizards 2
June 24, 2000 at Arrowhead Stadium
Scoring – LA – None; KC – Klein (Henderson, McKeon) 44', Glasgow (Johnston, Preki) 55' Referee: Andrew Barnes

Attendunce. 13,000										
	Shots	Saves	Fouls	Offsides	Corners					
LA	- 11	6	18	4	6					
KC	14	4	8	3	2					

LA Galaxy 2 at D.C. United 1 June 28, 2000 at RFK Stadiur

Scoring – LA – Vorbe (Jones) 27', Jones (Cienfuegos) 62' DC – Talley (Agoos) 14' Referee: Ricardo Valenzuela

Attendance: 17 486

	Shots	Saves	Fouls	Offsides	Corner
LA	12	3	22	4	3
DC	13	5	18	3	6

LA Galaxy 2 at Dallas Burn 4 July 1, 2000 at Cotton Bowl

Scoring - LA - Hernandez (Ibsen) 83', Vanney (Penalty Kick) 93+; DAL – Graziani (Broome) 26', Graziani (Kreis) 38', Eck (Kreis, Jordan) 49+, Kreis (Broome, Iribarren) 81'

Referee: Marcel Yonan

	Shots	Saves	Fouls	Offsides	Corners
LA	20	2	17	2	8
DAL	10	7	14	2	1

LA Galaxy 1 vs. Columbus Crew 0

July 4, 2000 at Rose Bowl Scoring - LA - Cienfuegos (Hernandez, Elliott) 4'; CLB - None

Referee: Kevin Stott

	Shots		Fouls	Offsides	Corners
CLB	8	4	7	1	1
LA	25	1	8	1	9

LA Galaxy 5 at Miami Fusion 3 July 8, 2000 at Lockhart Stadium

Scoring - LA - Hernandez (Unassisted) 19', Vorbe (Cienfuegos) 31', Jones (Unassisted) 38', Jones (Hernandez) 39', Vagenas (Caligiuri) 86'; MIA – Williams (Lassiter, Rooney) 66', Heaps (Serna, Lassiter) 71', Marshall (Cullen, Gutierrez) 86' Referee: Noel Kenny

Attendance: 8,212

	Shots	Saves	Fouls	Offsides	Corner
LA	10	2	32	3	3
MIA	21	4	18	4	6

LA Galaxy 1 vs. D.C. United 2 July 15, 2000 at Rose Bowl

Scoring – LA – Vagenas (Unassisted) 17' DC - Marino (Moreno) 7', Wood (Moreno) 53'

Referee: Alex Prus Attendance: 15 714

	Shots		Fouls	Offsides	Corners
DC	8	4	23	2	6
LA	10	3	18	7	4

LA Galaxy 0 at Tampa Bay Mutiny 2

July 22, 2000 at Raymond James Stadium Scoring – LA – None; TB – Trittschuh (Keller, Kinnear) 81', Diallo (Anderson, Valderrama) 87'

Referee: Gerry Corrie Attendance: 9.342

	Shots	Saves	Fouls	Offsides	Corner
LA	11	5	9	4	6
ТВ	24	1	12	6	8

LA Galaxy 5 at Kansas City Wizards 1
August 5, 2000 at Arrowhead Stadium
Scoring – LA – Victorine (Elliott, Califf) 21', Cienfuegos
(Caligiun', Vanney) 70', Caligiun' (Hernandez, Cienfuegos) 74',
Cienfuegos (Hernandez) 78', Hernandez (Elliott, Victorine) 83'
KC – Johnston (McKeon, Figueroa) 75'
Referee: Ricardo Valenzuela
Attendance: 10,503

	Shots		Fouls	Offsides	Corners
LA	20	3	15	4	-1
KC	24	1	8	3	9

LA Galaxy 1 vs. Kansas City Wizards 1 August 12, 2000 at Rose Bowl

Scoring - LA - Vorbe (Jones, Caligiuri) 3' KC - Klein (Unassisted) 29'

Referee: Tim Weyland Attendance: 33 112

	Shots	Saves	Fouls	Offsides	Corner
KC	6	5	23	6	4
LA	19	2	16	2	9

LA Galaxy 1 vs. Colorado Rapids 0 (OT) August 16, 2000 at Rose Bowl

Scoring - LA - Vanney (Unassisted) 98'; COL - None

Referee: Marcel Yonan

	Shots	Saves	Fouls	Offsides	Corner
COL	10	9	15	9	2
LA	25	4	17	6	9

LA Galaxy 1 at Chicago Fire 2 August 19, 2000 at Soldier Field

Scoring – LA – Victorine (Jones, Elliott) 26'; CHI – Stoitchkov (Penalty Kick) 52', Whitfield (Wolff, Razov) 75'

Referee: Noel Kenny

	Shots	Saves	Fouls	Offsides	Corner
LA	13	5	21	1	3
CHI	10	2	24	5	1

LA Galaxy 3 at San Jose Earthquakes 0

August 26, 2000 at Spartan Stadium Scoring - LA - Elliott (Victorine, Hernandez) 29', Elliott (Cienfuegos) 61', Hernandez (Penalty Kick) 75'; SJ - None Referee: Gerry Corrie

Attendance: 15,682 Shots Saves Fouls Offsides Corners 10

15

LA Galaxy 2 vs. San Jose Earthquakes 1 August 30, 2000 at Rose Bowl

Scoring – LA – George (Victorine, Elliott) 40', Vorbe (Vagenas, Hendrickson) 93+; SJ – Brose (Penalty Kick) 89'

Referee: Michael Kennedy Attendance: 11,974

	Shots	Saves	Fouls	Offsides	Corners
SJ	4	2	14	4	4
LA	13	1	19	9	6

LA Galaxy 0 vs. Dallas Burn 1 September 6, 2000 at Rose Bowl

Scoring – LA – None DAL – Rodriguez (Graziani, Kreis) 37'

Referee: Kevin Stott Attendance: 11,744

Attendance: 18 570

	Shots	Saves	Fouls	Offsides	Corners
DAL	9	4	17	2	6
LA	11	4	15	0	6

LA Galaxy 0 at Colorado Rapids 1 (OT)

September 8, 2000 at Rose Bowl Scoring - LA - None

COL - Bravo (Dely Valdes, Bent) 97' Referee: Ali Saheli

	Shots	Saves	Fouls	Offsides	Corners
LA	5	2	24	3	3
COL	18	2	19	3	6





Joe Franchino, Greg Vanney, Paul Caligiuri, Robin Fraser, Kevin Hartman, Matt Reis,

Mauricio Cienfuegos, Cobi Jones, Clint Mathis, Marvin Quijano.

Second Row L-R: Seth George, Head Equipment Manager Raul Vargas, Strength and Conditioning Coach Jim Liston, Assistant Coach Ralph Perez, Head Coach Sigi Schmid, Goalkeeper Coach

Zak Abdel, Head Athletic Trainer Ivan Pierra, Zak Ibsen, John Jones. Third Row L-R:

Jose Botello, Gabe Eastman, Roy Myers, Ezra Hendrickson, Carlos Hermosillo, Jorge Salcedo,

Danny Peña, Steve Jolley, Simon Elliott.

1999 **SEASON**

Final Record: 20-12, 54 points (First, Western Conference)

The Galaxy finished the season with a 20-12 record for 54 points and earned the Western Conference regular season title for the second consecutive season and third time in club history (1996, 1998 & 1999). A slow start to the season (2-3) and a lackluster performance from MLS' highest scoring team in 1998 (85 goals) saw head coach Octavio Zambrano relieved of his duties on April 22. In his place, Los Angeles named local college legend, Sigi Schmid as the club's new head coach. In his first year as head coach, Schmid led the Galaxy to a 17-9 record good for 49 points. After Schmid joined the Galaxy, Los Angeles went through a seasonlong transformation from a team with potential to a berth in MLS Cup '99, where they lost to D.C. United 2-0. For that, Schmid was named All Sport Coach of the Year. At the Rose Bowl, Los Angeles finished the season with the third-best home record 12-4 in MLS. On the road, the Galaxy was 8-8. The Galaxy tied for the best record against conference opponents with a 13-7 record and as the top club versus the East, notching a 7-5 record.

Los Angeles had four players who ranked among league leaders in several categories. Cobi Jones finished 16th among league scorers with eight goals and eight assists, good for 24 points. Jones, along with Carlos Hermosillo, finished tied for 15th among goal scorers with eight goals apiece. Mauricio Cienfuegos was among the league leaders in assists for the fourth year in a row as he recorded a personal-high 17 helpers to finish tied for second Cienfuegos also finished first in game-winning assists with eight. Goalkeeper Kevin Hartman had yet another record-breaking season, as he finished first among MLS netminders in goals-againstaverage (0.91), wins (20) and minutes played (2,870) and tied for first in shutouts (11) and games played (32).

In addition to Schmid's coaching accolade, the Galaxy took home lots of hardware from MLS in '99. Defender Robin Fraser and midfielder Cienfuegos were both named to the AT&T Best IX for the third time, while Hartman earned his first nod. Also, the Galaxy keeper was named Pepsi Goalkeeper of the Year and Fraser won the BIC Defender of the Year award.

DATE	OPPONENT	RESULT	ATT.	W-L-T	POS.	PTS	Galaxy Goals
03/20	Colorado	W 2-1 (SO)	17,343	1-0	3	1	Mathis 14'
03/28	Dallas	W 1-0 (SO)	27,034	2-0	3	2	None
04/03	at San Jose	L 1-2 (SO)	12,017	2-1	T3	2	Mathis 86'
04/08	Columbus	L 1-2	4,825	2-2	Т3	2	Jones 55'
04/17	at Chicago	L 0-1	9,972	2-3	5	2	None
04/24	San Jose	W 1-0	16,700	3-3	3	5	Caligiuri 58'
05/01	at MetroStars	W 1-0 (SO)	13,778	4-3	4	6	None
05/08	at Kansas City	L 1-2	8,287	4-4	4	6	Pena 37'
05/15	Tampa Bay	L 0-1 (SO)	11,378	4-5	4	6	None
05/23	New England	W 1-0	7,581	5-5	4	9	Jolley 3'
05/29	at Columbus	L 1-2 (SO)	16,596	5-6	4	9	Jones 57'
06/06	Kansas City	W 1-0	6,871	6-6	4	12	Mathis 64'
06/12	Chicago	W 2-1	18,102	7-6	4	15	Hermosillo 32', Elliott 45'
06/19	at D.C. United	W 2-1	21,138	8-6	4	18	Hermosillo 22', Cienfuegos 90'
06/27	at Tampa Bay	W 4-2	10,091	9-6	Т3	21	Mathis 66', Cienfuegos 70',
							Mathis 76', Hermosillo 85'
07/04	Miami	L 1-2	60,433	9-7	4	21	Myers 38'
07/11	at New England	W 5-2	14,323	10-7	4	24	Mathis 40', Hendrickson 63', Myers 73', Jones 85', Hermosillo 90'
07/25	Kansas City	W 2-1	8,929	11-7	4	27	Mathis 1', Hendrickson 22'
07/28	at Colorado	L 0-1	5,018	11-8	4	27	None
07/31	at Chicago	W 1-0	21,331	12-8	2	30	Elliott 41'
08/07	at San Jose	W 4-1	15,648	13-8	2	33	Ibsen 14', Jones 74', Cienfuegos 79', George 82'
08/14	Dallas	W 2-0	14,635	14-8	2	36	Hendrickson 7', Own Goal 58'
08/21	MetroStars	W 4-1	12,045	15-8	2	39	Hermosillo 8', Ibsen 17', Hermosillo 59', Ibsen 88'
08/28	at Dallas	L 0-1	14,033	15-9	3	39	None
09/01	San Jose	W 3-1	8,662	16-9	TI	42	Myers 2', Myers 58', Vanney 71'
09/04	at Miami	W 2-1	12,421	17-9	1	45	Pena 10', Jones 48'
09/11	Chicago	W 1-0	28,316	18-9	1	48	Jones 85'
09/18	at Colorado	L 0-1	8,952	18-10	1	48	None
09/25	D.C. United	L 0-2	29,161	18-11	1	48	None
09/29	Colorado	W 4-0	10,098	19-11	1	51	Jolley 5', Jones 36', Jones 56', George 89'
10/03	at Dallas	L 3-4	13,208	19-12	1	51	Hermosillo 26', Own Goal 30', Hermosillo 44'
10/09	at Kansas City	W 1-0	14,845	20-12	1	54	Hendrickson 25'

1999 GOALS SCORED TIMELINE

Minute	0-15	16-30	31-45	46-60	61-75	76-90	Total	
Goals	9	6	8	8	7	11	49	

Minute	0-15	16-30	31-45	46-60	61-75	76-90	Total	
Goals	4	3	6	5	6	5	29	



ntuegos this (Hendrickson 60')



HISTORY





UNF	POS	PLAYER	GP	GS	MIN	G	A	SHT	SOG	FC	FS	OFF	СК	С	Ε
13	М	Cobi Jones	28	28	2488	8	8	62	32	34	80	32	32	4	0
27	F	Carlos Hermosillo	16	16	1280	8	3	38	24	19	15	24	0	3	0
14	M-F	Clint Mathis	27	20	1890	7	6	63	19	22	26	14	4	1	1
21	M-F	Roy Myers (TOT)	26	23	1970	4	7	28	17	50	55	9	7	6	0
21	M-F	Roy Myers (LA)	19	17	1418	4	6	21	15	39	37	7	5	4	0
17	D	Ezra Hendrickson	26	19	1708	4	3	16	9	36	10	3	0	3	0
10	М	Mauricio Cienfuegos	30	29	2621	3	17	42	17	29	53	4	1	4	0
7	М	Zak Ibsen	23	9	822	3	1	16	9	10	6	1	3	2	0
12	М	Simon Elliott	23	18	1691	2	5	26	8	17	14	2	4	2	0
2	D	Danny Pena	27	27	2276	2	5	34	10	55	35	0	0	10	0
5	D	Steve Jolley	25	21	1940	2	1	10	5	27	15	1	0	2	0
29	F	Seth George	9	1	201	2	0	5	5	5	3	7	0	1	0
3	D	Greg Vanney	31	31	2790	1	7	34	9	39	26	1	109	3	0
20	D	Paul Caligiuri	27	27	2275	1	1	14	2	39	34	0	2	5	1
16	D	Joe Franchino	25	16	1316	0	3	14	5	26	18	1	0	2	0
4	D	Robin Fraser	24	23	2096	0	1	1	1	23	10	0	0	1	0
19	F	*Welton	9	7	638	0	1	8	7	15	8	12	17	2	0
25	F	Marvin Quijano	7	1	167	0	1	4	1	3	5	4	1	1	0
18	М	Jorge Salcedo (TOT)	19	12	1178	0	1	8	2	15	16	0	0	0	0
18	М	Jorge Salcedo (LA)	3	0	70	0	0	1	0	0	0	0	0	0	0
8	F	Jose Botello	- 1	0	13	0	0	0	0	0	0	1	0	0	0
6	D	Gabe Eastman	- 1	0	3	0	0	0	0	0	0	0	0	0	0
22	GK	Kevin Hartman	32	32	2870	0	0	0	0	1	6	0	0	1	0
23	М	*Daniel Hernandez	12	9	853	0	0	13	6	12	23	0	0	2	0
18	М	*Lawrence Lozzano	6	1	189	0	0	2	1	6	1	1	0	0	0
1	GK	Matt Reis	- 1	0	10	0	0	0	0	0	0	0	0	0	0
		Own-goals received				2									
		Team Totals	32	32	2880	49	69	424	185	457	425	115	178	53	2
		Opponent totals	32	32	2880	29	32	369	151	446	433	84	146	54	2

GAME-WINNING GOALS: Cobi Jones 3, Ezra Hendrickson 3, Roy Myers 2, Clint Mathis 2, Steve Jolley 2, Simon Elliott 2, Zak Ibsen 1, Mauricio Cienfuegos 1, Paul Caligiuri 1

GAME-WINNING ASSISTS: Mauricio Cienfuegos 8, Greg Vanney 3, Roy Myers 3, Carlos Hermosillo 3, Clint Mathis 2, Cobi Jones 2, Danny Pena 1, Robin Fraser 1, Simon Elliott 1

PENALTY KICK GOALS/ATTEMPTS: Mauricio Cienfuegos 0-2, Greg Vanney 1-1, Cobi Jones 0-1

INDIVIDUAL GOALKEEPING

UNF	POS	GOALKEEPER	GP	GS	MIN	SHTS	SV	GA	GAA	PG	PA	W	L	Т	SO
1	GK	Matt Reis	1	0	10	1	1	0	0.00	0	0	0	0	0	0
22	GK	Kevin Hartman	32	32	2870	150	118	29	0.91	3	4	20	12	0	11
		Team totals	32	32	2880	151	119	29	0.91	3	4	20	12	0	11
		Opponent totals	32	32	2880	185	127	49	1.53	1	4	12	20	0	8

^{* =} Ended 1999 season with another club. Only Galaxy statistics listed here

vs. Colorado SOW 2-1 March 20 GK – Hartman D – Caligiuri D – Fraser® (Eastman 87) D – Ibsen (Lozzano 81) D – Vanney M – Franchino (Cienfuegos M – Peña M – Hermandez M – Mathis 1 M – Jones F – Welton
vs. San Jose W 1-0 April 24 GK – Hartman D – Caligiuri 1 D – Fraser© D – Jolley D – Vanney M – Hendrickson (Ibsen 82 M – Franchino M – Pena M – Cienfuegos F – Jones F – Mathis (Hernandez 88)
at Columbus SOL 1-2 May 29 GK – Hortman D – Caligiuri D – Fraser® D – Jolley D – Vanney M – Franchino (Hendrickso M – Peña M – Cienfruegos M – Mathis (Welton 69) M – Elliart M – Elliart M – Elliart M – Elliart
vs. Miami L 1-2 July 4 GK – Hartman D – Caligiuri D – Jolley (Hendrickson 66 D – Vanney M – Peña (Mathis 60') M – Elliott M – Cienfluegos M – Myers 1 F – Hermosillo F – Jones
at San Jose W 4-1 August 7 GK – Hartman D – Caligiuri D – Fraser® D – Jolley D – Hendrickson M – Peña M – Ibsen 1 (Franchino 81 M – Myers (George 75' 1) M – Cienfruegos 3 F – Jones 4 (Quijano 82)
at Miami W 2-1 September 4 GK-1 Hartman D – Hendrickson D – Fraser© D – Jolley D – Vanney M – Peña 2 (Franchino 69' M – Elliott M – Cienfuegos M – Mathis (Salcedo 74') F – Jones 5 F – Hermosillo
at Dallas

at Dallas L 3-4 October 3 GK – Hartman
D – Caligiuri
D – Ibsen (Fraser 61')
D – Jolley (Hendrickson 79')

M - Elliott (Franchino 81') M – Cienfuegos M - Mathis F – Jones© F – Hermosillo 7,8

M – Cienfuegos
M – Myers
F – Jones 6
F - Hermosillo (Mathis 75')
at Kansas City
W 1-0 October 9
GK - Hartman
D – Caligiuri
D - Fraser©
D – Hendrickson 4
D - Vanney
M - Peña (Elliott 46')
M - Franchino
M - Myers (Ibsen 81')
F – Mathis
F – Jones
F – Jones F – Hermosillo (George 33')

vs. Dallas
SOW 1-0 March 28
GK - Hartman
D - Caligiuri (Lozzano 74')
D - Franchino (Ibsen 64')
D - Peña
D - Vanney
M - Jolley
M - Hermandez
M - Cientuegos
M - Mathis
M - Jones®

at MetroStars SOW 1-0 May 1 GK – Hartman D – Caligiuri D – Fraser© D – Jolley

vs. Kansas City W 1-0 June 9 GK – Hartman D – Caligiuri D – Fraser© D – Jolley

M - Cienfuegos F – Jones F – Mathis 3 (Ibsen 83')

at New England W 5-2 July 11

D – Jolley

GK – Hartman D – Hendrickson 1 D – Fraser©

D - Vanney M - Peña M - Mathis 6 (Ibsen 89')

M - Mathis 6 (Ibsen 89)
M - Cienfuegos
M - Myers 2 (Elliott 73')
M - Jones 3
F - Hermosillo 4

vs. Dallas W 2-0 August 14 GK – Hartman

D - Caligiuri
D - Fraser©
D - Hendrickson 3

M – Peña M – Ibsen (Elliott 72')

M - Francis... M - Myers F - Quijano (Botello 77')

vs. Chicago
W 1-0 September 11
GK – Hartman
D – Caligiuri
D – Fraser©
D – Hendrickson

M – Peña M – Elliott

- Vanney

M - Franchino

D – Jolley
D – Vanney
M – Hendrickson (Welton 57')
M – Franchino (Hernandez 64')
M – Peña
M – Cienfrugos
F – Jones (Ibsen 89')
F – Mathis (Sent Off 74')

D - Vanney
M - Franchino (Hernandez 62')
M - Hendrickson (Myers 46')
M - Elliott

GK – Hartman D – Caligiuri D – Hendrickson 2 (Ibsen 72')

M - Peña
M - Elliott
M - Cienfuegos®
M - Myers (Franchino 75')
F - Mathis 7

F – Hermosillo (George 79')

vs. MetroStars W 4-1 August 21 GK – Hartman (Reis 80')

D - Caligiuri (Myers 59')
D - Fraser©
D - Jolley D - Vanney M - Franchino M - Ibsen 2,3

at Colorado L 0-1 September 18 GK – Hartman D – Caligiuri

M – Elliott M – Cienfuegos

D - Hendrickson (Ibsen 82')

M -Franchino (Mathis 46')

M – Myers (George 81') F – Jones

M – Cienfuegos (Salcedo 64') F - Jones

F - Hermosillo 5,6 (Quijano 75')

M - Flliott

at San Jose	vs. Columbus	at Chicago
SOL 1-2 April 3	SOL 1-2 April 8	L 0-1 April 17
GK – Hartman	GK – Hartman D – Hendrickson (Franchino 75')	GK – Hartman
D – Caligiuri (Ibsen 70') D – Franchino	D – Ibsen	D – Caligiuri D – Jolley
D – Jolley	D – Jolley	D - Vanney
D – Vanney	D – Vanney	M – Hernandez
M – Hernandez	M - Hernandez (Lozzano 77')	M - Hendrickson (Ibsen 77')
M – Peña (Lozzano 74')	M - Peña	M -Franchino
M – Cienfuegos	M – Cienfuegos	M – Cienfuegos
F – Jones©	F – Jones© 1	F – Mathis
F – Mathis 2	F – Mathis	F – Jones©
F – Welton	F – Welton	F – Lozzano
at Kansas City	vs. Tampa Bay	vs. New England
L 1-2 May 8	SOL 0-1 May 15	W 1-0 May 23
GK – Hartman	GK – Hartman	GK – Hartman
D – Caligiuri	D - Caligiuri (Hendrickson 66')	D – Caligiuri
D – Fraser	D – Fraser©	D – Fraser
D – Jolley (Hendrickson 57')	D – Jolley	D – Jolley 1
D – Vanney	D – Vanney	D – Vanney
M – Hernandez	M – Franchino	M - Franchino (Elliott 35')
M – Ibsen (Lozzano 46')	M – Peña	M – Peña
M – Peña 1 (Franchino 76')	M – Cienfuegos M – Mathis	M – Cienfuegos
M – Cienfuegos F – Jones©	M – Mathis F – Jones	M – Mathis (Hendrickson 60 F – Jones©
F – Welton	F – Welton (Ibsen 65')	F - Welton (Quijano 69')
i – Wellon	i – Wellon (ibsell 05)	i – Wellon (Quijano 07)
vs. Chicago	at D.C. United	at Tampa Bay
W 2-1 June 12	W 2-1 June 19	W 4-2 June 27
GK – Hartman	GK – Hartman	GK – Hartman
D – Caligiuri (Sent Off 51')	D – Fraser©	D – Caligiuri
D – Hendrickson	D – Hendrickson	D – Fraser©
D – Jolley	D – Jolley	D – Jolley (Hendrickson 79')
D – Vanney M – Peña	D – Vanney M – Peña	D – Vanney M – Peña
M – Fend M – Elliott 1	M – Fend M – Elliott	M – Fena M – Elliott (Mathis 65' 4,5)
M – Cienfuegos©	M – Cienfuegos 1	M – Cienfuegos 2
M – Myers (Franchino 55')	M – Myers (Mathis 65')	M – Myers (Franchino 71')
F – Hermosillo 1 (George 83')	F – Hermosillo 2 (George 72')	M – Jones
F – Mathis (Ibsen 72')	F – Jones	F – Hermosillo 3
V Cit.	at Colorado	at Chiana
vs. Kansas City W 2-1 July 25	L 0-1 July 28	at Chicago W 1-0 July 31
W Z-1 July Z5	CK II .	W 1-0 July 31

M – Peña M – Elliott

L 0-2 September 25 GK – Hartman D – Caligiuri D – Fraser© D – Hendrickson

D - Vanney M - Peña (Salcedo 62')

M – Elliott (Mathis 46') M – Cienfuegos

M – Myers (Quijano 77') F – Jones F – Hermosillo

L 0-1 July 28 W 1-0 July 31 GK – Hartman
D – Caligiuri
D – Hendrickson (Jolley 81')
D – Hernandez GK – Hartman D – Caligiuri D – Hendrickson D – Hernandez D – Hernandez
D – Vanney
M – Franchino
M – Elliott
M – Cienfuegos©
M – Myers
F – George (Ibsen 63')
F – Mathis D - Vanney M - Franchino (Ibsen 46')
M - Elliott 2 (Jolley 74')
M - Myers
M - Cienfuegos©
F - Mathis (George 84')

at Dallas L 0-1 August 28 GK – Hartman vs. San Jose W 3-1 September 1 GK – Hartman D - Caligiuri (Quijano 80')
D - Fraser©
D - Ibsen (Jolley 46') D – Flartman
D – Caligiuri (Franchino 75')
D – Fraser©
D – Vanney 1
M – Peña M – Ibsen (Jolley 31') M – Elliott M - Cienfuegos M – Cienfuegos M – Myers 3,4 F – Jones M – Myers F – Jones F - Hermosillo (Mathis 68')

vs. Colorado W 4-0 September 29 GK – Hartman D – Hendrickson D - Fraser© D - Jolley 2 D - Vanney M - Peña M - Myers (Elliott 59') M - Cientuegos M - Mathis F - Jones 7,8 (Quijano 67') F - Hermosillo (George 75' 2)







March Scoring COL – Refere		at Rose Mathis (W ely Valdes rady	Bowl 'elton, Fro	1 (SO) anchino) 14 arino) 34'	';
COL		Saves		Offsides 4 4	Corner 7 4
March Scoring DAL –	laxy 1 vs. 28, 1999 g – LA – N None e: Ali Sah	at Rose None))	

April 3 Scorin SJ – D)iaz Arce (Spartan Mathis (C Lewis, Ba	Stadium ienfuego:	(SO) s, Franchino	86
	ee: Noel K dance: 12,				
		Saves	Fouls	Offsides	Co

Scoring CLB –	John (Mcl	ones (He Bride, Wil	ndricksor	n, Cienfuego S'	os) 55'
	e: Alex Pr ance: 4.8				
Attenu	Shots	Saves	Fouls	Offsides	Corners
CLB	14	2	8	1	5
LA	13	5	8	2	8

LA Galaxy 0 at Chicago Fire 1

April I	7, 1999 d	it Soldier	Field		
Scoring	g – LA – l	None			
CHI -	Kubik (Ko	secki) 19	ı		
Refere	e: Kevin T	erry			
Attend	lance: 9,9	72 [°]			
	Shots	Saves	Fouls	Offsides	Corners
LA	6	5	13	2	2
CHI	- 11	1	17	1	6

LA	6	5	13	2	2
CHI	11	1	17	1	6
LA Ga	laxy 1 vs.	San Jose	Clash 0		
April 2	4, 1999 d	t Rose B	owl		
				os, Fraser) 5	8'
SJ - N				,	
Refere	e: Stuard	Dougal			
	lance: 16,				
	Shots		Fouls	Offsides	Corr
SJ	3	4	19	0	5
LA	8	0	18	3	4
	_	-		_	

May 1, Scoring MET – Referee	axy 1 at 1 1999 at 1 – LA – N None e: Paul Ta ance: 13,	Giants St None mberino			
	Shots	Saves	Fouls	Offsides	Corners
LA	10	4	15	1	3
MET	21	4	18	4	6

Scorin KC – I Refere	, 1999 at g – LA – F Lalas (Prekee: Kevin S dance: 8,2	Pena (Jon ki) 10', Kl stott	es) 37'		
		Saves	Fouls	Offsides	Corner
LA	14	1	3	3	11
KC	8	7	12	3	1

LA Galaxy 1 at Kansas City Wizards 2

May 15 Scoring	axy 0 vs. 5, 1999 a ₁ – LA – 1	Tampa B t Rose Bo None; TB eyland 378 Saves	ay Mutin wl — None	y 1 (SO)	
Referee Attendo	e: Tim We ance: 11,	eyland 378	Faula	044:1	C
TB LA	7 20	9 4	8 13	Offsides 1 3	Corners 4 5
LA Gal	axy 1 vs.	New Eng t Rose Bo	land Rev	olution 0	
Scoring	– LA – J e: Sandra ance: 7,5	olley (Vai	nney) 3';	NE – None	
NE	Shots 11	Saves 4	Fouls 16	Offsides 0	Corners 0
LA	15	1	16 15	5	6
May 29 Scoring	axy 1 at), 1999 a ı – LA – J	Columbus t Crew St Jones (Un	s Crew 2 adium assisted)	(SO) 57':	
CLB – C Referee	Cunningh e: Ricardo	am (Kmo Valenzu 596	sko, Mai ela	(SO) 57'; sonneuve) 8	8'
LA	Shots 15	Saves 3	Fouls 10	Offsides 2	Corners 2
CLB	9	1	14	5	5
LA Gal June 6,	axy 1 vs. 1999 at	Kansas (Rose Boy	City Wiza vl	rds 0	; KC – None
Referee	: Robert	Sheker	nes, Ciei	nfuegos) 64	; KC – None
	Shots	Saves 2	Fouls	Offsides	Corners
KC LA	10 11	3	8 10	3	10
LA Gal	axy 2 vs.	Chicago It Rose Bo	Fire 1	Myers) 32',	
(Cientu	egos) 45		(Elliott,	Myers) 32',	Elliott
CHI – \ Referee	Wolff (Ra: e: Brian F	zov) 47' Iall			
	Shots	Saves	Fouls	Offsides	Corners
CHI LA	8 13	0	15 11	4 0	2 6
LA Gal	axy 2 at	D.C. Unit	ed 1	egos, Myers	
Scoring	- LA -	Hermosille	o (Cienfu	egos, Myers Kamler (Ol) 22',
Referee	e: Baojie ance: 21,	Sun	,,,,,,,,,,,,,,,,,,,,,,,,,,,,,,,,,,,,,,,	ranner (O	3011/ 03
LA	Shots	Saves 7	Fouls 18	Offsides 6	Corners 0
DC	10 12	2	16	7	5
LA Gal	axy 4 at	Tampa Bo	ay Mutiny	, 2 Stadium	
Scoring 70', Mo	, – LA – <i>I</i> ithis (Her	Mathis (Jo mosillo, (olley) 66', Cienfuego	Cienfuegos	(Pena, Myers) nosillo (Jones,
Mathis) (Unassi	85'; TB isted) 86' : Alex Pr	– Shanno	n (Ralsto	n, Valderra	(Pena, Myers) nosillo (Jones, na) 49', Ralston
Attendo	nce: 10, Shots	091 Saves	Fouls	Offsides	Corners
LA TB	23 16	7 6	12 10	4	7 4
LA Gal	nxv 1 vs.	Miami Fi	usion 2		
July 4, Scoring	1999 at - LA - /	Rose Bow Myers (Pe	l na) 38'		
MIA - S	Serna (Ui e: Kevin S	nassisted)	13', Wel	ton (Gutierr	ez, Serna) 64'
	ance: 60,				

A Gala	xy 5 at N	lew Engle Foxboro	and Revo	lution 2	
Scorina	- LA - N	Toxboro (lathis (Ci	Stadium enfueaos'	40'. Hendr	rickson
Cienfue	egos, Jon	es) 63', N	lyers (Cie	nfuegos, H	rickson ermosillo) 73', nes) 90' ty Kick) 66'
ones (F	lendricks	on, Pena	85', Her	mosillo (Jor	nes) 90'
NE — Mi Referee	oore (Chr : Alex Pru	onopoulo	is) 39°, M	oore (Penal	ty Kick) 66
Attenda	nce: 14,3	323			
	nce: 14,3 Shots	Saves	Fouls	Offsides	Corners
LA NE	12	3	20	7	4
NE	11	3	9	5	5
A Galo	xy 2 vs. l	Kansas C	ity Wizar	ds 1	
uly 25,	1999 at	Rose Boy	vl		n (Myers) 22'
coring	– LA – <i>N</i>	Nathis (Va rown, Pric	nney) I',	Hendrickso	n (Myers) 22
	: Richard		Jedux) 33		
	nce: 8,92	29			
/C	Shots 14	Saves	Fouls	Offsides	Corners
CC _A	15	1	15 16	4	4
A Galo	xy 0 at C	Colorado Mile Higl	Rapids 1		
uly 28,	1999 at	Mile High	n Stadiun	1	
COL - E	Dely Valde	one es (Vaudre	uil, Paule) 34'	
Referee	: Kaziuhil	ko Matsu	mura	•	
Attenda	nce: 5,01		Earle	0444	Саннан
_Α	Shots 14	Saves 3	Fouls 11	Offsides 3	Corners 7
LA COL	6	4	9	1	2
LA Gald	1000 at	Chicago F Cotton B	ire U		
Scorina	- LA - E	lliott (Ma	this. Cien	fuegos) 41'	; CHI – None
Referee	: Ali Sahe	eli	,		
Attenda	nce: 21,3			0".1	
Δ	Shots 14	Saves 6	Fouls 19	Offsides 4	Corners
LA CHI	14	4	17	ĩ	8
A Galo	1XY 4 at S	an Jose (Clash 1		1', Jones (Pena,
Scorina	- LA - II:	osen (Cali	aiuri. Cie	ı nfueaos) 14	1'. Jones (Pena.
Jientue	gos) /4',	Cientueg	os (Elliott	, Ibsen) /9	, George
Elliott,	Cienfueg	os) 82'; S	J – Clout	ier (Mulroor	ney) 84'
	: Paul Tar nce: 15,6				
Atteriau	Shots	Saves	Fouls	Offsides	Corners
_A SJ	10	3	13	4	7
2)	9	3	18	2	7
A Gala	ıxv 2 vs. l	Dallas Bu	rn O		
August	14, 1999	at Rose	Bowl		wn Goal (Eck)
coring	– LA – H	lendrickso	on (Unass	isted) 7', O	wn Goal (Eck)
oforce	L – None : Noel Ke	nnv			
Attenda	nce: 14,6	535			
	Shots	Saves	Fouls	Offsides	Corners
DAL	13 9	3	12 19	2	7
-A		6			10
A Galo	ixy 4 vs. l	MetroSta	rs 1		Jones, Vanney) nchino) 88';
August	21, 1999	at Rose	Bowl		
coring	– LA – H	lermosillo	(Vanney)	8', Ibsen (J	Jones, Vanney)
MET - (Chuna (Pe	enalty Kic	; ibseli (:k) 71'	variney, 11ai	110111110) 00,
Referee	: Ted Cov	aclu	·		
Attenda	1100. 12,0	773		Offsides	_
MFT	Shots 16	Saves 2	Fouls 5	2	Corners 3
MET _A	20	5	14	ī	7
A Galo	28 1000	at Cotto	rn 1 n Bowl		
Scoring	_ LA _ N	lone	ii bowi		
DAL - (raziani (Suarez, K	reis) 53'		
Referee	: Brian H	all			
attenda	nce: 14,0 Shots	Saves	Fouls	Offsides	Corners
_A	15	8	10	l	11
DAL	14	6	13	4	2

		V			
LA Gala Septemb Scoring Vanney (SJ – Seq Referee: Attendar	oxy 3 vs. Sper 1, 19 - LA - M (Penalty I Jueira (Ca Gerry C nce: 8,66	San Jose 99 at Ros lyers (Pen Kick) 71' erritos, Do orrie 52	Clash 1 se Bowl sa, Jones) pyle) 59'	2', Myers (Hermosillo) 58
SJ LA	Shots 17 15	Saves 6 8	Fouls 7 9	Offsides 1 2	Corners 5 7
LA Gala Septemb Scoring 48'; MIA Referee: Attendar	oxy 2 at A oer 4, 190 - LA - Po A - Own 0 Paul Tar nce: 12,4 Shots	Miami Fus 99 at Loc ena (Vanr Goal (Her nberino 121 Saves	sion 1 khart Sta ney) 10', . ndrickson Fouls	odium Jones (Cient) 27' Offsides	fuegos, Elliott) Corners
LA MIA	11 12	5	21 13	8	3 7
Kereree.	nce: 28,3	316		rs) 85'; CHI	
CHI LA	Shots 13 15	Saves 5 4	Fouls 11 12	Offsides 5 3	Corners 6 7
LA Gala Septemb Scoring COL – D Referee:	oxy 0 at 0 per 18, 19 - LA - N Pely Valde Kevin Te	Colorado 999 at M one es (Bravo, erry	Rapids 1 ile High S McKeon	Stadium) 41'	
LA COL	16	2	17	Offsides 2	Corners 9
	16	4	23	3	3
Septemb Scoring DC - Wo Referee:	per 25, 1 per 25, 1 per LA – N pod (Mod Ali Sahe nce: 29,1	D.C. Unit 999 at Ro lone ore) 17', P eli 161	e d 2 ose Bowl eay (Albr	ight) 56'	
DC LA	Shots 12 16	Saves 5	Fouls 27 13	Offsides 2 10	Corners 5 5
		_			· *
Referee:	Kevin St nce: 10.0	ott	ose Bowl ney) 5', J is) 56', G	ones (Cienf eorge (Quij	uegos) 36', ano) 89'
COL	Shots 7	Saves 1	Fouls 12	Offsides 4	Corners 4
LA	14	0	11	10	2
October Scoring (Pollard) DAL – K Deering Referee:	3, 1999 – LA – H 30', Her (reis (Und (Unassis Noel Ke	ппу	r n 4 n Bowl (Elliott, I Mathis, C 7', Kreis (Farrer (K	Mathis) 26', ienfuegos) Penalty Kic reis) 77'	Own Goal 44' k) 64',
	nce: 13,2 Shots 9	Saves	Fouls	Offsides	Corners
LA DAL	9 23	10 2	24 12	0	3
KC - No	xy 1 at k 9, 1999 – LA – H one Ali Sahe nce: 14,8	Kansas Ci at Arrow endrickso	ty Wizard head Sta on (Myers	ls 0 dium :) 25'	
LA KC	Shots 10 16	Saves 5 4	Fouls 24 13	Offsides 8 2	Corners 4 4

1998 LA GALAXY





Front Row L-R:

Mauricio Cienfuegos, Danny Peña, Dan Calichman, Robin Fraser, Kevin Hartman, Matt Reis,

Paul Caligiuri, Jose Vasquez, Clint Mathis, Greg Vanney.

Robert Cardenas, Head Athletic Trainer Ivan Pierra, Goalkeeper Coach Zak Abdel, Second Row L-R:

Assistant Coach Ralph Perez, Head Coach Octavio Zambrano, Strength and Conditioning Coach Jim Liston, Equipment Manager Raul Vargas, Assistant Equipment Manager

Carlos Garcia, Cobi Jones.

Third Row L-R:

Martin Machon, Daniel Hernandez, Welton, Jose Botello, Steve Jolley, Ezra Hendrickson, Carlos Hermosillo, Lawrence Lozzano, Wellington Sanchez, Danny Macedo, Joe Franchino.

1998 SEASON

Final Record: 24-8, 68 points (First, Western Conference)

The Galaxy started the 1998 campaign where it left off the 1997 regular season, on a hot streak, winning its first nine consecutive games to give the club an MLS-record 15-game regular season win streak. Los Angeles went on to finish the season with a franchise-best 24-8 overall mark, matching the league record for most wins in a season set by D.C. United on the same day (9/24/98). The 24 wins earned the Galaxy the Western Conference regular season title for the second time in the club's short threeyear history (also 1996).

The club was 11-5 at home and an MLS-record 13-3 away from the Rose Bowl. Los Angeles enjoyed its most success against the Western Conference, going 16-4 (.800) against the West (8-2 at home, 8-2 on the road). The Galaxy also finished as the league's hottest team with an 8-2 mark in their last 10 games. The club went 6-4 in their final 10 home games, but won eight of their last 10 road tilts (8-2).

With 85 goals scored in 32 regular season games, the Galaxy demolished the MLS single-season scoring record of 70 goals (D.C. United in 1997). In fact, the Galaxy posted at least a two-goal margin of victory in 14 of its last 19 wins, including a three-goal margin in nine of the 19 victories. The Galaxy also recorded an MLS season-high 104 helpers for a total of 274 points (85-104=274). The club averaged 2.66 goals-per-game, including 3.38 GPG when recording a victory.

The Galaxy finished with not only the best scoring squad in Major League Soccer history tallying 85 goals, but also with the best defense, allowing a mere 44 goals with seven shutouts. The goal total marked the second time in the club's history that it held its opponents to 44 strikes. The Galaxy defensive corps allowed 1.38 goals per game, holding 21 of its 32 opponents to one goal or less in regulation. Furthermore, the 44 goals allowed by the Galaxy tied for second-best in MLS history (Columbus allowed 41 in

Galaxy goalkeeper Kevin Hartman was among league leaders in several goalkeeping categories. The 6-1, 174-pound netminder led the league in wins (22), tied for second in shutouts (7), and finished second among minutes leaders (2,544). Hartman, also known as "El Gato" for his catlike instincts around the net, finished second in the league with a 1.38 goals-against average.

The Galaxy posted their 24th win with a 1-0 victory in the season finale against the Chicago Fire, which proved to be a preview of the Western Conference Final. Los Angeles recorded an MLS-record 68 points, falling short of earning a full three points in just

DATE	OPPONENT	RESULT	ATT.	W-L-T	POS.	PTS	Galaxy Goals
03/21	San Jose	W 4-3 (SO)	36,281	1-0	T2	1	Machon 17', Hurtado 27', Welton 48'
03/28	MetroStars	W 3-2	11,921	2-0	1	4	Welton 3', Jones 70', Jones 79'
04/04	at Colorado	W 1-0	19,252	3-0	1	7	Welton 28'
04/11	at MetroStars	W 3-2	29,380	4-0	1	10	Jones 22', Hendrickson 70', Mathis 86'
04/18	at Kansas City	W 2-1	11,500	5-0	1	13	Jones 44', Cienfuegos 89'
04/25	Tampa Bay	W 5-1	23,121	6-0	1	16	Welton 4', Machon 38', Cienfuegos 52', Jones 68', Welton 71'
04/29	at Kansas City	W 2-0	4,406	7-0	-1	19	Cienfuegos 39', Hermosillo 77'
05/06	Colorado	W 7-4	12,013	8-0	1	22	Cienfuegos 5', Jones 24', Jones 27', Jones 53', Welton 57', Welton 73', Cienfuegos 84'
05/17	at Columbus	W 4-2	10,854	9-0	1	25	Machon 46', Machon 75', Machon 85', Welton 90'
05/20	at Chicago	L 1-3	10,520	9-1	1	25	Welton 75'
05/23	Dallas	W 4-1	21,173	10-1	1	28	Sanchez 4', Mathis 25', Welton 48', Mathis 66'
05/30	Chicago	L 1-2 (SO)	28,241	10-2	1	28	Cienfuegos 3'
06/04	at Dallas	W 8-1	10,047	11-2	1	31	Welton 13', Vanney 18', Mathis 45', Hendrickson 47', Hendrickson 81', Karapetyan 82', Karapetyan 85', Karapetyan 87'
06/07	New England	W 5-1	38,383	12-2	1	34	Welton 38', Cienfuegos 59', Hendrickson 65', Vanney 68', Hendrickson 72'
06/18	Colorado	W 2-1	9,741	13-2	1	37	Cienfuegos 60', Cienfuegos 85'
06/27	at San Jose	W 2-1	22,694	14-2	1	40	Caligiuri 64', Karapetyan 85'
07/04	Kansas City	W 2-0	53,655	15-2	1	43	Mathis 8', Jones 67'
07/10	at D.C. United	L 0-3	23,631	15-3	1	43	None
07/15	at Tampa Bay	W 3-1	6,560	16-3	1	46	Machon 18', Vanney 35', Welton 63'
07/18	Miami	L 2-3 (SO)	16,882	16-4	1	46	Cienfuegos 50', Cienfuegos 76'
07/25	D.C. United	L 0-1	26,873	16-5	1	46	None
07/29	at Dallas	L 0-3	9,720	16-6	1	46	None
08/05	at Colorado	W 6-1	9,342	17-6	1	49	Jones 3', Welton 9', Jones 30', Cienfuegos 66', Jones 83', Welton 87'
08/08	at Chicago	W 2-1	37,122	18-6	1	52	Own Goal 37', Jolley 90'
08/13	Kansas City	W 3-0	10,291	19-6	1	55	Jones 32', Hermosillo 76', Hermosillo 78'
08/22	at New England	W 5-1	24,143	20-6	1	58	Jones 11', Hermosillo 56', Hermosillo 72', Jones 79', Jones 85'
08/29	Columbus	L 0-3	19,633	20-7	1	58	None
09/02	Dallas	W 3-0	9,113	21-7	1	61	Cienfuegos 29', Hermosillo 54', Jones 70'
09/05	at Miami	W 5-3	14,731	22-7	1	64	Jolley 2', Jones 47', Welton 76', Hermosillo 80', Welton 88'
09/16	at San Jose	W 1-0 (SO)	15,893	23-7	1	65	None
09/20	San Jose	L 0-1	11,123	23-8	1	65	None
09/27	Chicago	W 1-0	20,105	24-8	1	68	Jones 87'

1998 GOALS SCORED TIMELINE

Minute	0-15	16-30	31-45	46-60	61-75	76-90	Total	
Goals	11	11	8	13	17	25	85	

Minute	0-15	16-30	31-45	46-60	61-75	76-90	Total	
Goals	5	4	12	8	8	7	44	







UNF	POS	PLAYER	GP	GS	MIN	G	Α	SHT	SOG	FC	FS	OFF	CK	С	Ε
13	М	Cobi Jones	24	24	2136	19	13	63	41	19	51	21	59	1	0
19	F	Welton	31	29	2435	17	-11	63	37	45	36	33	1	-1	1
10	М	Mauricio Cienfuegos	30	30	2640	13	16	36	25	34	54	9	28	3	0
5	М	Martin Machon	31	29	2588	6	14	42	18	33	28	6	42	1	0
27	F	Carlos Hermosillo	18	18	1530	6	12	39	22	32	24	13	0	0	1
14	М	Clint Mathis	30	15	1550	5	10	50	14	23	19	4	4	5	1
17	D	Ezra Hendrickson	27	22	1946	5	8	24	14	38	7	5	0	4	0
18	М	Lawrence Lozzano (TOT)	13	7	680	4	1	13	8	23	22	12	0	1	0
18	М	Lawrence Lozzano (LA)	- 1	1	75	0	0	0	0	5	3	0	0	0	0
11	F	*Harut Karapetyan	15	3	409	4	0	16	9	7	4	6	4	0	0
3	D	Greg Vanney	31	27	2321	3	3	28	13	42	10	0	0	3	0
15	D	Steve Jolley	28	23	2093	2	2	8	5	29	15	0	0	4	0
7	М	Wellington Sanchez (TOT)	13	9	698	1	4	15	8	21	24	2	11	5	0
7	М	Wellington Sanchez (LA)	12	9	688	1	4	15	8	21	24	2	-11	5	0
20	D	Paul Caligiuri	18	14	1293	1	1	5	1	18	13	0	10	4	0
29	F	*Eduardo Hurtado	2	2	175	1	1	4	3	5	3	4	0	0	0
27	F	Jose Vasquez	8	2	291	1	0	4	3	7	2	2	0	1	0
16	D	Joe Franchino	16	7	736	0	4	7	4	15	13	0	0	4	0
2	D	Danny Pena	25	25	2049	0	2	23	8	36	21	0	0	6	2
22	GK	Kevin Hartman	29	28	2544	0	1	0	0	0	9	0	0	0	0
23	М	Daniel Hernandez	17	3	458	0	1	9	5	9	14	0	0	0	0
12	М	*Guillermo Jara	- 1	0	27	0	1	0	0	0	0	0	0	0	0
9	F	Jose Botello	2	0	27	0	0	1	0	2	0	0	-1	0	0
6	D	Dan Calichman	8	8	682	0	0	0	0	5	7	0	0	1	0
4	D	Robin Fraser	29	29	2456	0	0	2	1	38	20	0	0	5	2
18	F	David Quesada	- 1	0	9	0	0	1	0	1	0	0	0	0	0
1	GK	Matt Reis	5	4	336	0	0	0	0	0	1	0	0	0	0
		Own-goals received				1									
		Team Totals	32	32	2880	85	104	4 440	231	464	378	105	160	48	7
		Opponent totals	32	32	2880	44	60	356	167	393	444	133	136	42	5

GAME-WINNING GOALS: Mauricio Cienfuegos 5, Welton 3, Clint Mathis 3, Cobi Jones 3, Greg Vanney 2, Martin Machon 2, Carlos Hermosillo 2, Harut Karapetyan 1, Steve Jolley 1

GAME-WINNING ASSISTS: Ezra Hendrickson 5, Cobi Jones 4, Mauricio Cienfuegos 4, Martin Machon 3,
Carlos Hermosillo 3, Greg Vanney 2, Welton 2, Wellington Sanchez 1, Steve Jolley 1, Guillermo Jara 1, Paul Caligiuri 1
PENALTY KICK GOALS/ATTEMPTS: Mauricio Cienfuegos 4-5, Cobi Jones 0-1

INDIVIDUAL GOALKEEPING

174

UNF	POS	GOALKEEPER	GP	GS	MIN	SHTS	SV	GA	GAA	PG	PA	W	L	т	SO
1	GK	Matt Reis	5	4	336	24	18	5	1.34	0	0	2	1	0	0
22	GK	Kevin Hartman	29	28	2544	143	103	39	1.38	0	1	22	7	0	7
		Team totals	32	32	2880	167	121	44	1.38	0	1	24	8	0	7
		Onners and Andrels	22	22	2000	221	127	OE.	2 44	4	4	0	24	•	4

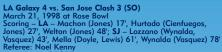
^{* =} Ended 1998 season with another club. Only Galaxy statistics listed here.

-vs. San Jose	vs. MetroStars	at Colorado	at MetroStars	at Kansas City
-vs. San Jose SOW 4-3 March 21	vs. MetroStars W 3-2 March 28	at Colorado W 1-0 April 4	at MetroStars W 3-2 April 11	at Kansas City W 2-1 April 18
GK – Hartman D – Vanney D – Calichman©	GK – Hartman D – Vanney	GK – Hartman D – Calichman©	W 3-2 April 11 GK – Hartman D – Calichman® D – Caligiuri (Mathis 54' 1) D – Hendrickson 1 D – Fraser (Sent Off 46') M – Vanney M – Cientuenos	GK – Reis D – Vanney D – Calichman©
D – Vanney	D – Vanney	D - Calichman©	D - Calichman©	D – Vanney
D = Calichman®	D – Fraser D – Calichman©	D – Fraser	D - Caligiuri (Matris 54 1)	D - Calichman S D - Hendrickson (Sanchez 80)
D – Fraser D – Caligiuri	D = Iolley (Caliaiuri 59')	D - Vanney D - Hendrickson	D = Frager (Sept Off 46')	D – Hendrickson (Sanchez 60 D – Jolley
D – Caligiuri M – Peña (Mathis 54') M – Jones (Karapetyan 87') M – Cienfuegos M – Machon 1 F – Welton 1 (Franchino 73') F – Hurtado 1	D – Jolley (Caligiuri 59') M – Jones 1,2	D – Vanney D – Hendrickson M – Peña (Sent Off 77')	M – Vanney	M = Machon
M – Jones (Karapetvan 87')	M – Peña M – Machon M – Mathis (Jara 64') F – Welton 2	M - Pena (Sent Off 77) M - Machon M - Mathis (Hernandez 63') M - Jones F - Welton 3 (Jalley 78')	M – Cienfuegos M – Jolley M – Jones 3	M – Peña M – Cienfuegos 1
M – Cienfuegos	M – Machon	M – Mathis (Hernandez 63')	M – Jolley	M - Cienfuegos 1
M – Machon 1	M – Mathis (Jara 64')	M – Jones	M – Jones 3	M - Jones 4
F – Welton 1 (Franchino 73')	F – Welton 2	F – Welton 3 (Jolley 78') F – Vasquez (Karapetyan 68')	M = Machon	F – Karapetyan (Mathis 64')
F – Hurtado I	F – Hurtado (Karapetyan 86')	F – Vasquez (Karapetyan 68')	F – Welton (Karapetyan 74')	F – Welton
vs. Tampa Bay W 5-1 April 25 GK – Hartman	at Kansas City W 2-0 April 29 GK – Hartman	vs. Colorado W 7-4 May 6 GK – Hartman	at Columbus W 4-2 May 17 GK – Reis (Hartman 56')	at Chicago L 1-3 May 20 GK – Hartman
W 5-1 April 25	W 2-0 April 29	W 7-4 May 6	W 4-2 May 17	L 1-3 May 20
GK – Hartman	GK – Hartman	GK – Hartman	GK – Reis (Hartman 56')	GK – Hartman
D - Calichman®	D - Calichman©	D – Calichman© (Caligiuri 52')	D – Peña	D - Hendrickson
D – Vanney D – Fraser	D - Fraser D - Vannov	D – Fraser D – Vanney	D - Fraser©	D – Fraser© D – Peña
D - Handrickson (Harnandez 76')	D - Fraser D - Vanney D - Hendrickson M - Machon	D - Handrickson (Iollay 81)	D - Handrickson	D - Vanney (Vasauez 61)
D - Hendrickson (Hernandez 76') M - Peña (Sent Off 86') M - Machon 2	M -Machon	D – Hendrickson (Jolley 81') M – Peña M – Mathis	M – Mathis	M – Jolley M – Machon (Sanchez 67')
M – Machon 2	M – Cientuegos 3	M – Mathis	M – Cienfuegos	M – Machon (Sanchez 67')
M – Cienfuegos 2	M = Sanchez (Vasauez 36' 1)	M – Cienfuegos 4, 5 M – Machon (Hemandez 75') F – Welton 6, 7 F – Jones 6, 7, 8	M – Machon 3, 4, 5	M – Cienfuegos M – Mathis (Hernandez 75')
M – Sanchez (Mathis 58')	M – Jolley	M – Machon (Hernandez 75')	M – Hernandez (Vasquez 63')	M – Mathis (Hernandez 75')
F – Jones 5 (Vasquez 71')	F – Jones	F – Welton 6, 7	F – Karapetyan (Jolley 85')	F – Karapetyan F – Welton 9
M – Machon Z M – Cienfuegos 2 M – Sanchez (Mathis 58') F – Jones 5 (Vasquez 71') F – Welton 4, 5	F – Welton (Mathis 57')	F – Jones 6, 7, 8	D - Peña D - Fraser© D - Vanney D - Hendrickson M - Mathis M - Gertlegos M - Machon 3, 4, 5 M - Hernandez (Vasquez 63) F - Karapetyan (Jolley 85) F - Welton 8	F – Welton 9
vs. Dallas W 4-1 May 23 GK – Hartman D – Fraser©	vs. Chicago SOL 1-2 May 30	at Dallas	vs. New England	vs. Colorado
W 4-1 May 23	SOL 1-2 May 30	W 8-1 June 4 GK – Hartman	W 5-1 June 7 GK – Hartman	W 2-1 June 18 GK – Hartman
GK - Hartman	GK – Hartman	GK - Hartman	GK - Hartman	GK - Hartman
D - Fraser©	D - Fraser©	D – Fraser©	D - Fraser©	D – Fraser©
D – Jolley	D – Vanney D – Jolley	D – Hendrickson 2, 3 D – Jolley	D - Hendrickson 4, 5 (Franchino 77')	D – Vanney D – Hendrickson (Jolley 88')
D – Vanney (Franchino 86') D – Hendrickson	D – Jolley D – Peña	D = Vanney 1	D – Vanney 2 D – Machon	D – Hendrickson (Jolley 88') D – Peña
M - Peña	M – Hendrickson	M - Hemandez (Karapetran 78' 1 2 3)	M = Iolley (Quesada 81')	M – Machon
M – Peña M – Mathis 2, 3 (Botello 82')	M – Machon	M – Cienfuegos (Machon 65')	M – Cienfuegos 7	M – Cienfuegos 8, 9
M – Machon	M = Mathis	M – Hernandez (Karapetyan 78' 1, 2, 3) M – Cienfuegos (Machon 65') M – Sanchez (Botello 71')	M – Jolley (Quesada 81') M – Cienfuegos 7 M – Mathis (Karapetyan 72')	M – Cienfuegos 8, 9 M – Mathis (Hernandez 76')
M = Cienfuegos	M – Cienfuegos 3	M = Franchino	M – Sanchez F – Welton 12	M - Sanchez (Karapetvan 64')
M – Sanchez 1 (Hernandez 69') F – Welton 10	M – Cienfuegos 3 F – Welton (Karapetyan 76') F – Vasquez (Hernandez 69')	M – Mathis 4 F – Welton 11	F – Welton 12	M – Hermosillo
F – Welton 10	F – Vasquez (Hernandez 69')	F – Welton I I	F – Hermosillo	F – Welton
at San Jose W 2-1 June 27	vs. Kansas City W 2-0 July 4	at D.C. United	at Tampa Bay W 3-1 July 15	vs. Miami SOL 2-3 July 18
W 2-1 June 27	W 2-0 July 4	L 0-3 July 10	W 3-1 July 15	SOL 2-3 July 18
GK – Reis D – Vanney	GK – Hartman D – Fraser©	GK – Hartman D – Hendrickson	GK – Hartman	GK - Hartman
D – Vanney	D – Fraser©	D – Hendrickson	D – Hendrickson (Caligiuri 81')	D - Fraser©
D – Caligiúri 1 D – Fraser©	D – Peña D – Hendrickson	D – Fraser© D – Peña (Mathis 62')	D - Fraser©	D – Vanney D – Hendrickson
D – Fraser® D – Jolley	D – Caligiuri	D – Vanney (Franchino 46')	D – Peña (Jolley 45') M – Vanney 3	D – Caligiuri
M – Peña	M – Vanney	M – Jolley	M – Machon 6	M – Machon (Mathis 74')
M = Machon	M = Machon	M – Caligiuri (Machon 74')	M - Mathis	M - Cienfuegos 10, 11
M – Cienfuegos (Karapetyan 81' 4) M – Sanchez (Mathis 72')	M – Mathis 5 (Welton 69')	M – Caligiuri (Machon 74') M – Cienfuegos	M – Sanchez	M – Cienfuegos 10, 11 M – Sanchez (Hemandez 74')
M – Sanchez (Mathis 72')	M – Cienfuegos	M – Jones	M – Cienfuegos (Hernandez 74')	M – Jones
F – Hermosillo F – Welton	M – Jones 9	F - Hermosillo (Sent Off 82')	M – Jones F – Welton 13	F – Hermosillo F – Welton (Karapetyan 65')
F – Welton	F – Hermosillo	F – Welton	F – Welton 13	F – Welton (Karapetyan 65')
vs. D.C. United L 0-1 July 25 GK – Hartman	at Dallas	at Colorado W 6-1 August 5 GK – Hartman	at Chicago W 2-1 August 8 GK – Hartman	vs. Kansas City W 3-0 August 13 GK – Hartman
L 0-1 July 25	L 0-3 July 29 GK – Hartman	W 6-1 August 5	W 2-1 August 8	W 3-0 August 13
GK – Hartman	GK – Hartman	GK – Hartman	GK – Hartman	GK – Hartman
D - Caligiuri (Hendrickson 79')	D – Caligiuri	D – Caligiuri	D – Jolley 1 D – Caligiuri	D – Fraser©
D – Fraser© D – Jolley	D – Fraser© (Sent Off 33') D – Jolley	D – Jolley D – Hendrickson	D – Caligiuri D – Fraser©	D – Caligiuri (Hendrickson 81' D – Jolley
D Vannay (Varanchian 85)	D - Jolley D - Vanney (Karapetyan 77')	D – Franchino (Vanney 85')	D – Franchino (Vanney 70')	D - Jolley D - Franchino (Vanney 45')
D – Vanney (Karapetyan 85') M – Peña (Mathis 65')	M = Cientuegos	M = Machon	M = Peña	M = Peña
M – Jones	M – Cienfuegos M – Hernandez (Franchino 66')	M – Machon M – Peña	M – Peña M – Machon	M – Peña M – Machon (Mathis 81')
M - Machon	M – Jones	M – Cienfuegos 12 (Hernandez 80') M – Jones 10, 11, 12 F – Hermosillo© (Mathis 74')	M – Cienfuegos	M – Cienfuegos M – Jones 13
M – Machon M – Cienfuegos F – Hermosillo	M – Machon	M – Jones 10, 11, 12	M – Jones	M – Jones 13
F - Hermosillo	M – Mathis	F - Hermosillo© (Mathis 74')	F - Hermosillo (Mathis 69')	F – Welton
F – Welton (Sent Off 57')	F – Hermosillo (Hendrickson 46')	F – Welton 14, 15	F – Welton (Hendrickson 76')	F – Hermosillo 1, 2
at New England	vs. Columbus	vs. Dallas	t Miami	at San Jose
W 5-1 August 22 GK – Hartman	L 0-3 August 29 GK – Hartman	W 3-0 September 2	W 5-3 September 5	SOW 1-0 September 16 GK – Hartman
GK - Hartman	GK – Hartman	ws. Dallas W 3-0 September 2 GK – Hartman (Reis 80') D – Fraser© (Hernandez 53') D – Hendrickson (Mathis 79') D – Peña	W 5-3 September 5 GK – Hartman	GK – Hartman
D – Peña	D - Fraser©	D – Fraser© (Hernandez 53')	D - Hendrickson (Welton 65' 16, 17)	D – Caligiuri
D - Fraser©	D – Hendrickson (Hernandez 84')	D – Hendrickson (Mathis 79')	D – Jolley 2	D – Jolley
D – Franchino (Mathis 74') D – Caligiuri	D – Jolley D – Vanney (Mathis 62')	D – Peña D – Vanney	D - Fraser©	D – Vanney (Hernandez 69') D – Lozzano (Vasquez 75')
M – Machon	M – Machon	M – Jolley	D – Vanney (Franchino 60') M – Peña (Hernandez 74')	M – Peña
M = lones 14 15 16	M – Peña	M – Machon		M – Franchino
M - Cientuegos	M – Cienfuegos	M = lones 17	M = Mathis	M - Cienfuegos
M – Jolley	M = lones	M – Cienfuegos 13 F – Hermosillo 5	M – Jones 18	M = lones
M – Jolley F – Welton (Vanney 67') F – Hermosillo 3, 4	F – Hermosillo F – Welton (Franchino 84')	F – Hermosillo 5 F – Welton (Franchino 65')	M – Jones 18 M – Cienfuegos F – Hermosillo 6	F – Hermosillo© F – Welton
at San Jose L 0-1 September 20	at Chicago W 1-0 September 27			
GK - Reis	GK – Hartman			
D – Vanney (Franchino 63')	D – Fraser© (Hendrickson 75')			
D – Vanney (Franchino 63') D – Fraser©	D – Jolley			
D – Jolley (Vasquez 80') D – Hendrickson (Caligiuri 63') M – Mathis (Sent Off 66')	D – Franchino			
D – Hendrickson (Caligiuri 63')	D – Caligiuri			
M – Mathis (Sent Off 66')	M – Peña (Sanchez 59')			
M – Machon M – Jones	M – Machon M – Cienfuegos			
m - Jones	m - Cientuegos			









Attendance: 36,281 Shots Saves Fouls Offsides Corners

LA Galaxy 3 vs. MetroStars 2 March 28, 1998 at Rose Bowl Scoring – LA – Welton (Hurtad Scoring – LA – Welton (Hurtado, Machon) 3', Jones (Machon, Hartman) 70', Jones (Jara) 79'; MET – Rooney (Savarese, Dougherty) 38', Savarese (Harty, Dougherty) 58' Referee: Paul Tamberino

Attendance: 11,921 Shots Saves Fouls Offsides Corners MET

LA Galaxy 1 at Colorado Rapids 0 April 4, 1998 at Mile High Stadium Scoring – LA – Welton (Hendrickson, Jones) 28'; COL – None Referee: Kevin Terry Attendance: 19,252

Shots Saves Fouls Offsides Corners

LA Galaxy 3 at MetroStars 2 April 11,1998 at Giants Stadium

Scoring – LA – Jones (Welton, Cienfuegos) 22', Hendrickson (Mathis) 70', Mathis (Jones) 86'; MET – Rooney (Sonora, Hurtado) 43', Hurtado (Kelly, Sonora) 59' Referee: Esse Baharmast

Attendance: 29,380 Shots Saves Fouls 10 9 13 Offsides Corners

LA Galaxy 2 at Kansas City Wizards 1 April 18, 1998 at Arrowhead Stadium

Scoring – LA – Jones (Unassisted) 44', Cienfuegos (Penalty Kick) 89' KC – Rideout (Chung) 72'

Referee: Paul Tamberino Attendance: 11,500

Shots Saves Fouls 7 7 13 Offsides Corners

LA Galaxy 5 vs. Tampa Bay Mutiny 1 April 25, 1998 at Rose Bowl

Scoring – LA – Welton (Jones) 4', Machon (Hendrickson) 38', Cienfuegos (Penalty Kick) 52', Jones (Welton) 68', Welton (Mathis, Machon) 71'; TB - Ralston (Lassiter) 26' Referee: Kevin Terry Attendance: 23,121

Shots Saves Fouls Offsides Corners

LA Galaxy 2 at Kansas City Wizards 0 April 29, 1998 at Arrowhead Stadium Scoring – LA – Cienfuegos (Welton) 39', Vasquez (Jones, Cienfuegos) 77'; KC – None

Referee: Noel Kenny Attendance: 4,406

Shots Saves Fouls Offsides Corners 22 KC. 18 17

LA Galaxy 7 vs. Colorado Rapids 4 May 6, 1998 at Rose Bowl

Scoring – LA – Cienfuegos (Mathis, Machon) 5', Jones (Welton, Mathis) 24', Jones (Mathis) 27', Jones (Welton) 53', Welton (Unassisted) 57', Welton (Unassisted) 73', Cienfuegos (Unassisted) 84'; COL – Bravo (Harris, C. Henderson) 7', Harris (Paule) 32', Waldir (Paz, Paule) 87', Waldir (Unassisted) 90' Referee: Kevin Stott Attendance: 12,013

Shots Offsides Fouls 16

LA Galaxy 4 at Columbus Crew 2 May 17, 1998 at Ohio Stadium Scoring – LA – Machon (Welton, Hendrickson) 46', Machon (Unassisted) 75', Machon (Cienfuegos) 85', Welton (Math) 90' CLB - Cunningham (Glenn, Farrell) 18', Carrera (Farrell) 50'

Attendance: 10,854 Shots Saves Offsides Corners

LA Galaxy 1 at Chicago Fire 3 May 20, 1998 at Soldier Field Scoring – LA – Welton (Sanchez) 75; CHI – Nowak (Kosecki, Okarah) 37; Kosecki (Razov) 57; Nowak (Podbrozny, Kosecki) 68'

Attendance: 10,520 Shots Saves Fouls Offsides Corners CHI

LA Galaxy 4 vs. Dallas Burn 1 May 23, 1998 at Rose Bowl

Scoring – LA – Sanchez (Hendrickson) 4', Mathis (Machon) 25', Welton (Mathis) 48', Mathis (Hendrickson) 66'; DAL - Haynes (Washington) 63' Referee: Tim Weyland

Attendance: 21,173
Shots Saves
DAL 12 2 Fouls 18

Offsides Corners

LA Galaxy 1 vs. Chicago Fire 2 (SO) May 30, 1998 at Rose Bowl

Scoring – LA – Cienfuegos (Unassisted) 3' CHI – Razov (Klopas, Kubik) 49' Referee: Rich Grady

Attendance: 28,241

Saves Fouls 2 8 Offsides Corners Shots

LA Galaxy 8 at Dallas Burn 1 June 4, 1998 at Cotton Bowl

Scoring – LA – Welton (Cienfuegos) 13', Vanney (Cienfuegos) 18', Mathis (Welton, Cienfuegos) 45', Hendrickson (Franchino, Welton) 47', Hendrickson (Franchino) 81', Karapetyan (Machon) 82', Karapetyan (Machon) 85', Karape (Franchino) 87'; DAL – Damian (Unassisted) 44' Referee: Alex Prus

Attendance: 10,047

Shots Saves Fouls Offsides Corners DAL

LA Galaxy 5 vs. New England Revolution 1 June 7, 1998 at Rose Bowl

Scoring – LA – Welton (Vanney, Jolley) 38', Cienfuegos (Hermosillo, Welton) 59', Hendrickson (Cienfuegos, Sanchez) 65', Vanney (Hermosillo, Cienfuegos) 68', Hendrickson (Hermosillo, Machon) 72' NE – Torres (Goulooze) 1' Referee: Ricardo Valenzuela Attendance: 38,383

Shots Saves Fouls Offsides Corners

LA Galaxy 2 vs. Colorado Rapids 1 June 18, 1998 at Rose Bowl

Scoring – LA – Cienfuegos (Penalty Kick) 60', Cienfuegos (Hermosillo, Hendrickson) 85'; COL - Paule (Vermes, Jakins) 41 Referee: Paul Tamberino

Attendance: 9,741 Shots Saves Fouls Offsides Corners COL 16

LA Galaxy 2 at San Jose Clash 1

June 27, 1998 at Spartan Stadium
Scoring – LA – Caligiuri (Cienfuegos) 64', Karapetyan
(Vanney) 85'; SJ – Gough (Wynalda) 15'

Attendance: 22,694

Shots Saves

LA Galaxy 2 vs. Kansas City Wizards 0 July 4, 1998 at Rose Bowl Scoring – LA – Mathis (Hendrickson, Cienfuegos) 8', Jones (Hermosillo, Machon) 67'; KC - None

Referee: Reggie Rutty Attendance: 53,655

Shots Offsides Corners LA

LA Galaxy 0 at D.C. United 3 July 10, 1998 at RFK Stadium Scoring – LA – None; DC – Harkes (Etcheverry) 23', Lassiter (Agoos) 34', Moreno (Olsen, Harkes) 49' Referee: Kevin Stott

Attendance: 23,631

Shots Saves

LA Galaxy 3 at Tampa Bay Mutiny 1 July 15, 1998 at Tampa Stadium Scoring – LA – Machon (Unassisted) 18', Vanney (Sanchez) 35', Welton (Jones, Sanchez) 63'; TB – Salcedo (Prampin) 21' Referee: Alberto Giordano Attendance: 6,560

Shots	Saves	Fouls	Offsides	Corner
16	5	10	9	7
12	4	9	3	5
	Shots 16		Shots Saves Fouls 16 5 10	Shots Saves Fouls Offsides 16 5 10 9

LA Galaxy 2 vs. Miami Fusion 3 (SO)
July 18, 1998 at Rose Bowl
Scoring – LA – Cienfuegos (Jones) 50', Cienfuegos (Penalty Kick) 76'

MIA – Herrera (Stebbins, Valderrama) 60', Stebbins (Valderrama, Paulinho) 80' Referee: Brian Hall

Attendance: 16,882 Saves Fouls 10 9 Shots Offsides Corners

LA Galaxy 0 vs. D.C. United 1 July 25, 1998 at Rose Bowl Scoring – LA – None DC – Own Goal (Fraser) 44' Referee: Esse Baharmast

Attendance: 26,873 Shots Saves Fouls 4 5 11 Offsides Corners

LA Galaxy 0 at Dallas Burn 3 July 29, 1998 at Cotton Bowl Scoring – LA – None

DAL - Kreis (Santel) 6', Trotman (Rodriguez) 52', Washington (Rodriguez) 52'

Referee: Kevin Terry Attendance: 9.720

Shots Saves Fouls Offsides Corners DAL

LA Galaxy 6 at Colorado Rapids 1

August 5, 1998 at Mile High Stadium Scoring – LA – Jones (Cienfuegos, Hermosillo) 3', Welton (Unassisted) 9', Jones (Hermosillo, Welton) 30', Cienfuegos (Hermosillo, Pena) 66', Jones (Machon) 83', Welton (Machon, Mathis) 87'

COL - Harris (Balboa, Vermes) 64' Referee: Kevin Terry

Attendance: 9,342

Shots Saves Fouls Offsides 13 20 15

LA Galaxy 2 at Chicago Fire 1 August 8, 1998 at Soldier Field

Scoring - LA - Own Goal (Okaroh) 37', Jolley (Caligiuri, Cienfuegos) 90' CHI - Own Goal (Pena) 87

Referee: Paul Tamberino Attendance: 37,122

Shots Saves 5 Fouls 19 Offsides

LA Galaxy 3 vs. Kansas City Wizards 0 August 13, 1998 at Rose Bowl Scoring – LA – Jones (Machon) 32', Hermosillo (Welton) 76', Hermosillo (Unassisted) 78'; KC – None

Referee: Ricardo Valenzuela
Attendance: 10,291
Shots Saves Fouls
2 10 Offsides Corners LA

LA Galaxy 5 at New England Revolution 1 August 22, 1998 at Foxboro Stadium Scoring — LA — Jones (Pena) 11, Hermosillo (Jones, Machon) 56', Hermosillo (Jones) 72', Jones (Cienfuegos, Mathis) 79', Jones (Mathis) 85'

NE - Diaz Arce (Beasley, McKinley) 89'

Referee: Kevin Terry Attendance: 24,143

Fouls 15 Shots Offsides Corners Saves

LA Galaxy 0 vs. Columbus Crew 3 August 29, 1998 at Rose Bowl

CLB - McBride (Williams, Thompson) 31', John (Williams, Smith) 44', John (Warzycha) 79'

Referee: Reggie Rutty Attendance: 19,633

Shots Saves Fouls 14 Offsides Corners

LA Galaxy 3 vs. Dallas Burn 0 Sept. 2, 1998 at Rose Bowl

Scoring – LA – Cienfuegos (Vanney, Jones) 29', Hermosillo (Machon, Cienfuegos) 54', Jones (Unassisted) 70'

DAL – None Referee: Kevin Stott Attendance: 9,113

Shots Saves Fouls Offsides Corners 10

LA Galaxy 5 at Miami Fusion 3 September 5, 1998 at Lockhart Stadium

Scoring – LA – Jolley (Hermosillo, Jones) 2', Jones (Cienfuegos, Hermosillo) 47', Welton (Franchino, Hernandez) 76', Hermosillo (Jolley) 80', Welton (Hermosillo) 88'

MIA – Own Goal (Hendrickson) 14', Vargas (Valderrama, Kmosko) 62', Thomas (Serna, Valderrama) 68'

Referee: Marcel Yonan Attendance: 14,731

Shots Saves Fouls 17 Offsides Corners 10 MIA 12 13

LA Galaxy 1 at San Jose Clash 0 (SO) September 16, 1998 at Spartan Stadium Scoring - LA - None

SJ - None Referee: Brian Hall Attendance: 15,893

Shots Saves Fouls Offsides 18 19

LA Galaxy 0 vs. San Jose Clash 1 September 20, 1998 at Rose Bowl Scoring – LA – None SJ - Cerritos (Unassisted) 41' Referee: Nancy Lay Attendance: 11,123

Fouls 13 Shots Saves Offsides 16

LA Galaxy 1 vs. Chicago Fire 0 September 27, 1998 at Rose Bowl

Scoring - LA - Jones (Hendrickson, Hermosillo) 87' CHI - None

Referee: Ali Saheli Attendance: 20,105

Shots Saves Fouls 8 Offsides 8 6







Front Row L-R: Second Row L-R:

Dan Calichman, Eduardo Hurtado, Harut Karapetyan, John Jones, Kevin Hartman, President and General Manager Danny Villanueva, David Kramer, Robin Fraser, Mark Semioli, Welton, Paul Caligiuri. Team Chiropractor George Billauer, Ante Razov, Danny Peña, Assistant Coach Octavio Zambrano, Head Coach Lothar Osiander, Goalkeeper Coach Tony Segura, Greg Vanney, Steve Jolley,

Team Podiatrist Howard Liebeskiand.

Third Row L-R: Head Athletic Trainer Ivan Pierra, Brian Taylor, Guillermo Jara, Cobi Jones, Chris Armas, Mauricio Cienfuegos, Martin Machon, Brad Wilson, Equipment Manager Raul Vargas

1997 SEASON

Final Record: 16-16, 44 points (Second, Western Conference)

Although the Galaxy started its season with a 1-7 record, the club was able to go 15-9 the rest of the way to qualify for the playoffs. Galaxy management relieved head coach Lothar Osiander of his duties on June 10, and the team proceeded to win five of their next seven games under former assistant coach Octavio Zambrano. Los Angeles swept all five matches in July, moving into fourth place in the Western Conference. The club held on to the last playoff spot until they made their rapid climb up the conference ladder in August and September.

The Galaxy went 11-5 after the All-Star break, earning 28 points to move from fifth to second in the Western Conference with 44 points to earn its second postseason berth. The club also hit the back of the net more frequently, outscoring opponents 38-22 during the 16 post-All-Star contests.

Los Angeles defeated Kansas City 2-0 at the Rose Bowl on September 28 to win its sixth consecutive game and capture second place in the Western Conference. The Galaxy offense went into high gear during the streak, outscoring opponents 18-5. The win over the Wizards put Los Angeles at a .500 record for the first time during the season. The club finished as the hottest team in the MLS, winning 10 of its last 15 games, including the final six in a row.

Under Zambrano, the Galaxy recorded a 13-7 record. The club also showed scoring prowess, outscoring its opponents 46-28 in the 20 games after the Ecuadorian native took over the coaching reins. The Galaxy earned just seven points in its first 12 games, but subsequently recorded 37 points in 20 games under Zambrano and earned home field advantage in the first round of the playoffs against the Dallas Burn.

The Galaxy's defense was once again among the league's best. The club finished the regular season giving up only 44 goals for a 1.38 goal average. Los Angeles' stingy defense was second behind the Columbus Crew (41 goals, 1.28). The Galaxy defense logged nine shutouts to lead the league just ahead of the Crew with eight and the Colorado Rapids with seven.

DATE	OPPONENT	RESULT	ATT.	W-L-T	POS.	PTS	Galaxy Goals
03/29	D.C. United	L 0-1 (SO)	53,147	0-1	Т3	0	None
04/05	at Kansas City	L 2-3	8,406	0-2	5	0	Karapetyan 61', Pena 80'
04/12	at San Jose	L 1-4	17,628	0-3	5	0	Cienfuegos 38'
04/18	Colorado	W 2-1	10,205	1-3	Т3	3	Hurtado 60', Welton 67'
04/26	Dallas	L 1-2 (SO)	15,247	1-4	5	3	Cienfuegos 73'
05/02	at D.C. United	L 0-2	21,424	1-5	5	3	None
05/04	at MetroStars	L 0-1 (SO)	20,624	1-6	5	3	None
05/10	at Kansas City	L 0-1	11,152	1-7	5	3	None
05/18	San Jose	W 2-1 (SO)	10,338	2-7	5	4	Welton 32'
05/25	Columbus	W 1-0	13,186	3-7	5	7	C. Jones 81'
05/30	Kansas City	L 1-3	17,246	3-8	5	7	Taylor 55'
06/08	at New England	L 0-1 (SO)	16,218	3-9	5	7	None
06/15	Tampa Bay	W 4-1	19,232	4-9	5	10	Vanney 23', C. Jones 56', Machon 69', Cienfuegos 88'
06/21	at Colorado	L 1-2	13,335	4-10	5	10	Caligiuri 83'
06/28	at Tampa Bay	L 2-3	10,111	4-11	5	10	Welton 11', Karapetyan 41'
07/04	New England	W 2-0	51,704	5-11	5	13	C. Jones 79', Welton 86'
07/12	D.C. United	W 3-1	21,874	6-11	5	16	Armas 9', Hurtado 27', Welton 78'
07/20	at MetroStars	W 4-0	19,624	7-11	4	19	Karapetyan 4', Welton 15', Karapetyan 50', C. Jones 85'
07/25	at Dallas	W 3-0	13,136	8-11	4	22	Cienfuegos 57', Hurtado 66', Hurtado 77'
07/27	at Colorado	W 2-1	7,809	9-11	4	25	Welton 18', Karapetyan 85'
08/02	Columbus	L 1-2	24,344	9-12	4	25	Hurtado 64'
08/09	at D.C. United	L 2-4	19,510	9-13	4	25	Welton 20', Karapetyan 58'
08/14	at New England	W 2-1 (SO)	21,886	10-13	4	26	Welton 9'
08/17	San Jose	L 2-3	22,621	10-14	4	26	Machon 48', Cienfuegos 80'
08/30	at Columbus	L 0-2	16,167	10-15	4	26	None
09/04	MetroStars	L 1-3	7,232	10-16	4	26	Machon 9'
09/07	Tampa Bay	W 6-1	7,482	11-16	4	29	Cienfuegos 6', Hurtado 17', Karapetyan 18', Hurtado 37', Hurtado 57', Welton 69'
09/10	Colorado	W 2-0	7,824	12-16	4	32	Armas 6', C. Jones 86'
09/14	at Dallas	W 3-1	9,032	13-16	3	35	Karapetyan 44', Pena 60', C. Jones 65'
09/19	Dallas	W 2-1	19,421	14-16	3	38	Armas 35', Welton 83'
09/21	at San Jose	W 3-2	20,117	15-16	3	41	Vasquez 71', Vasquez 76', Vasquez 80'
09/28	Kansas City	W 2-0	28,912	16-16	2	44	Machon 28', C. Jones 89'

1997 GOALS SCORED TIMELINE

Minute	0-15	16-30	31-45	46-60	61-75	76-90	Total	
Goals	8	7	6	9	9	16	55	

Minute	0-15	16-30	31-45	46-60	61-75	76-90	Total	
Goals	6	5	9	6	9	9	44	







UNF	POS	PLAYER	GP	GS	MIN	G	Α	SHT	SOG	FC	FS	OFF	СК	С	E
19	F	Welton	29	12	1321	-11	3	44	18	28	39	18	13	2	0
29	F	Eduardo Hurtado	22	21	1772	8	3	69	33	36	31	33	0	3	0
- 11	F	Harut Karapetyan	30	23	1770	8	3	75	35	23	26	19	52	1	0
13	М	Cobi Jones	26	25	2228	7	9	53	35	27	74	16	20	1	0
10	М	Mauricio Cienfuegos	22	22	1980	6	12	41	22	14	32	8	45	0	0
5	М	Martin Machon	30	27	2437	4	6	51	27	33	28	2	15	3	0
14	М	Chris Armas	28	28	2307	3	5	21	9	57	36	3	3	3	1
27	D	Jose Vasquez	5	2	248	3	0	3	3	6	4	0	0	1	0
2	D	Danny Pena	27	26	2230	2	2	31	12	34	27	2	0	7	0
18	D	Greg Vanney	28	27	2318	1	3	28	8	37	25	6	7	6	0
20	D	Paul Caligiuri	16	16	1406	1	2	9	7	17	7	3	3	4	1
16	М	Brian Taylor	11	5	413	1	0	9	4	13	14	5	0	1	1
9	GK	Jorge Campos	19	19	1687	0	2	0	0	1	2	1	1	3	1
12	М	Guillermo Jara	15	2	353	0	2	9	6	11	4	1	5	1	0
8	F	Jose Botello	7	0	151	0	1	4	1	10	3	1	0	0	0
17	D	Ezra Hendrickson (TOT)	14	6	797	0	1	7	2	9	10	0	0	1	0
17	D	Ezra Hendrickson (LA)	6	2	334	0	1	2	0	4	5	0	0	0	0
15	D	Steve Jolley	12	10	882	0	1	7	4	25	17	1	0	0	0
6	D	Dan Calichman	32	32	2848	0	0	8	2	41	41	0	0	7	0
4	D	Robin Fraser	24	24	2021	0	0	3	0	22	14	0	0	5	0
22	GK	Kevin Hartman	8	4	483	0	0	0	0	1	6	0	0	0	0
12	D	John Jones	5	0	91	0	0	5	3	2	3	1	0	1	1
- 1	GK	*David Kramer	9	9	810	0	0	0	0	0	4	0	0	0	0
3	D	Peter Lak	2	1	33	0	0	0	0	0	0	0	0	0	0
21	М	Gerardo Laterza	4	1	128	0	0	0	0	2	1	0	0	0	0
25	F	Ante Razov	3	0	79	0	0	3	3	1	4	1	0	0	0
3	D	*Mark Semioli	12	11	993	0	0	3	1	14	16	3	0	1	0
8	D	Brad Wilson	3	3	222	0	0	2	1	5	1	0	0	1	0
		Team Totals	32	32	2880	55	55	480	234	464	464	124	164	51	5
		Opponent totals	32	32	2880	44	45	359	164	465	463	161	121	51	7

GAME-WINNING GOALS: Cobi Jones 3, Welton 2, Harut Karapetyan 2, Eduardo Hurtado 2, Jose Vasquez 1, Danny Pena 1, Martin Machon 1, Mauricio Cienfuegos 1, Chris Armas 1

GAME-WINNING ASSISTS: Mauricio Cienfuegos 7, Chris Armas 4, Martin Machon 2, Cobi Jones 2, Danny Pena 1, Guillermo Jara 1, Ezra Hendrickson 1

PENALTY KICK GOALS/ATTEMPTS: Mauricio Cienfuegos 4-4

INDIVIDUAL GOALKEEPING

UNF	POS	GOALKEEPER	GP	GS	MIN	SHTS	SV	GA	GAA	PG	PA	W	L	Т	SO
9	GK	Jorge Campos	19	19	1587	88	62	23	1.30	2	2	12	5	0	4
1	GK	*David Kramer	9	9	810	55	39	13	1.44	2	2	2	7	0	2
22	GK	Kevin Hartman	8	4	483	21	12	8	1.49	1	2	2	4	0	3
		Team totals	32	32	2880	164	113	44	1.38	5	6	16	16	0	9
		Opponent totals	32	32	2880	234	172	55	1 72	4	4	16	16	0	6

^{* =} Ended 1997 season with another club. Only Galaxy statistics listed here.

vs. D.C. United	at Kansas City	at San Jose	vs. Colorado	vs. Dallas
vs. D.C. United SOL 0-1 March 29	at Kansas City L 2-3 April 5 GK – Kramer	at San Jose L 1-4 April 12 GK – Kramer	vs. Colorado W 2-1 April 18	vs. Dallas SOL 1-2 April 26
GK – Kramer D – Semioli	GK – Kramer	GK – Kramer	GK – Kramer	GK – Kramer D – Calichman©
D – Semioli	D – Peña 1 D – Calichman©	D = Calichman(C)	D – Calichman©	D – Calichman©
D – Calichman©	D – Calichman©	D – Jolley (Machon 75') D – Semioli	D – Jolley D – Semioli	D – Semioli (Welton 50')
D – Fraser (Jolley 46') D – Peña	D – Fraser D – Semioli (Welton 86')	D – Semioli	D – Semioli	D - Vanney
M – Machon	M – Armas	D – Peña M – Karapetyan	D – Peña M – Vanney (J. Jones 66')	D – Jolley M – Cienfuegos 2
M – Armas	M – Jara (Karapetyan 53' 1)	M – Armas	M – Armas	M – Armas
M – Cienfuegos	M – Machon M – C. Jones	M – Cienfuegos 1 M – C. Jones	M – Cienfuegos	M – Peña M – C. Jones
M – C. Jones	M – C. Jones	M – C. Jones	M - C Iones	M – C. Jones
F – Karapetyan (Welton 55')	F – Taylor (Sent Off 77')	F – Hurtado	F – Karapetyan (Welton 61' 1) F – Hurtado 1	F – Taylor (Razov 73')
F – Hurtado	F – Húrtado	F – Welton	F – Hurtado 1	F – Karapetyan (J. Jones 67')
at D.C. United	at MetroStars	at Kansas City	vs San Jose	vs Columbus
at D.C. United L 0-2 May 2 GK – Kramer	at MetroStars SOL 0-1 May 4 GK – Kramer	at Kansas City L 0-1 May 10 GK – Kramer	vs. San Jose SOW 2-1 May 18 GK – Kramer	vs. Columbus W 1-0 May 25 GK – Hartman
GK – Kramer	GK – Kramer	GK – Kramer	GK – Kramer	GK – Hartman
D – Semioli	D – Calichman©	D – Semioli D – Calichman©	D – Calichman© D – Semioli	D – Calichman©
D – Fraser D – Calichman©	D – Semioli	D - Calichman© D - Fraser	D – Semioli D – Fraser	D – Fraser D – Peña (Machon 46')
D - Calichman© D - Peña	D – Fraser (Karapetyan 60') D – Vanney	D - Fraser D - Vanney (Welton 57')	D - rraser D Vanney	D - Pena (Machon 40) D - Vanney
M – Vanney (J. Jones 78')	M – Machon	M – Peña	D – Vanney M – Machon (Peña 66')	M - Armas
M – Vanney (J. Jones 78') M – Wilson	M – Machon M – Wilson (J. Jones 82')	M – Peña M – Jolley (C. Jones 54')	M – Armas	M – Jolley
M = Armas (Sent Off 24')	M – Peña M – Jolley	M – Armas (Karapetvan /4')	M – Jolley M – C. Jones	M – Cienfuegos
M – Karapetyan (Jolley 46') F – Taylor (Machon 46')	M – Jolley	M – Cienfuegos	M – C. Jones	M – Jolley M – Cienfuegos M – C. Jones 1
F – Taylor (Machon 46')	F - Hurtado	M – Machon	F – Karapeytan (Jara 76') F – Welton 2 (Taylor 68')	F – Hurtado (Taylor 82') F – Welton (Karapetyan 66')
F – Welton	F – Welton (Razov 68')	F — Hurtado	F - Welton 2 (Taylor 68")	F – Welton (Karapetyan 66')
vs. Kansas City	at New England	vs. Tampa Bay	at Colorado	at Tampa Bay
vs. Kansas City L 1-3 May 30	at New England SOL 0-1 June 8 GK – Hartman D – Calichman©	vs. Tampa Bay W 4-1 June 15 GK – Campos D – Calichman©	L 1-2 June 21	L 2-3 June 28
GK – Campos (Sent Off 67') D – Calichman©	GK – Hartman	GK – Campos	GK – Campos D – Calichman©	L 2-3 June 28 GK – Campos D – Calichman©
D – Calichman©	D – Calichman©	D – Calichman©	D – Calichman©	D - Calichman©
D = Fraser	D = Fraser	D – Fraser D – Vanney 1	D – Fraser D – Caligiuri 1	D – Vanney D – Caligiuri
D – Semioli D – Vanney	D – Vanney D – Jolley		D - Caligiuri I	D - Caligiuri D - Peña
AA Armas	M – Peña (Semioli 43') M – Armas M – Machon M – C. Jones	M – Jolley (J. Jones 33' Sent Off 57') M – Armas	D – Vanney (Welton 87') M –Wilson (Razov 50')	M = Karanetyan 2 (Rotello 76)
M = Cienfuegos	M = Δrmas	M = Δrmas	M – C. Jones	M = Iara (Hartman 46')
M - Cienfuegos M - Machon (Karapetyan 76')	M – Machon	M = Machon 1	M – Armas (Jara 74')	M – Karapetyan 2 (Botello 76') M – Jara (Hartman 46') M – Armas
M – Jolley F – C. Jones (Hartman 67') F – Taylor 1 (Hurtado 64')	M – C. Jones	M – Cienfuegos 3 F – C. Jones 2 (Welton 79')	M - Cienfuegos	M – Machon F – Welton 3
F – C. Jones (Hartman 67')	F – Karapetyan (Welton 63') F – Taylor (Jara 73')	F - C. Jones 2 (Welton 79')	M – Machon	F – Welton 3
F – laylor I (Hurtado 64')	F – Taylor (Jara /3')	F – Karapetyan (Jara 85')	F – Karapetyan (Hartman 64')	F – Hurtado
vs New Fnaland	vs D.C. United	at MetroStars	at Dallas	at Colorado
vs. New England W 2-0 July 4	vs. D.C. United W 3-1 July 12	at MetroStars W 4-0 July 20	at Dallas W 3-0 July 25	at Colorado W 2-1 July 27
GK – Campos D – Caligiuri	GK – Campos D – Calichman©	GK – Hartman D – Calichman©	GK – Campos D – Calichman© D – Vanney	GK – Campos D – Calichman© D – Caligiuri (Jara 80')
D – Caligiuri	D – Calichman©	D – Calichman©	D – Calichman©	D – Calichman©
D – Fraser	D - Fraser	D - Fraser	D – Vanney	D – Caligiuri (Jara 80')
D – Vanney D – Calichman©		D – Vanney D – Caligiuri	D – Fraser D – Caligiuri	D – Fraser D – Vanney
M - Peña	D - Peña (Welton 65' 5) M - Vanney		M – Peña	M - Peña (Rotello 73')
M – Cienfuegos	M – C. Jones (Botello 82')	M – Cienfuegos	M - Machon (Botello 81')	M – Peña (Botello 73') M – C. Jones
M – Armas	M – C. Jones (Botello 82') M – Armas 1	M – Cienfuegos M – Machon M – C. Jones 4	M – Cienfuegos 4	M – Machon
M – C. Jones 3	M – Cienfuegos	M – C. Jones 4	M – C. Jones	M – Cienfuegos
M – Machon (Jara 74')	M – Machon	F – Welton 6 (Botello 65')	M – Karapetyan (Welton 67') F – Hurtado 3, 4 (Jara 81')	F – Hurtado (Karapetyan 55' 5 F – Welton 7
F – Karapetyan (Welton 49' 4)	F – Hurtado 2	F - Karapetyan 3, 4 (Taylor 76')		F – Welton 7
vs. Columbus	at D.C. United	at New England SOW 2-1 August 14 GK – Campos	vs. San Jose W 3-2 August 17	at Columbus
L 1-2 August 2	L 2-4 August 9 GK – Hartman	SOW 2-1 August 14	W 3-2 August 17	L 0-2 August 30 GK – Campos
GK – Campos D – Calichman©	D - Calichman©	D - Calichman© (Vasquez 58')	GK – Campos D – Calichman©	D – Lak (Hendrickson 21')
D - Fraser	D - Vanney (Jara 46')	D – Vanney	D - Peña	D - Calichman©
D – Caligiuri	D – Caligiuri	D - Peña	D – Vasquez (Hartman 61')	D – Fraser
D – Vanney	D - Peña	D – Caligiuri	D – Caligiuri (Laterza 73')	D – Vannev
M – Peña	M – Machon M – Welton 8	M – Machon	M – Cienfuegos 5	M - Peña
M – Machon (Jara 77')	M – Welton 8	M – Armas	M – Machon 2	M – Armas
M – C. Jones (Taylor 87')	M – Armas (Vasquez 46') M – Laterza	M – C. Jones	M – Armas	M – Machon
M – Cienfuegos F – Karapetyan (Welton 56')	M – Laterza F – Karapetyan 6	M – Cientuegos E. Hustado (Karanatuan 61)	M – C. Jones F – Welton (Botello 35')	M – C. Jones F – Karapetyan (Jara 76')
F - Hurtado 5	F - Hurtado (Taylor 76')	M – Cienfuegos F – Hurtado (Karapetyan 61') F – Welton 9 (Lak 78')	F - Karapetyan (Hendrickson 73')	F – Hurtado
vs. MetroStars	vs. Tampa Bay W 6-1 September 7	vs. Colorado	at Dallas	vs. Dallas
L 1-3 September 4 GK – Campos	W 0-1 September /	W 2-0 September 10	W 3-1 September 14	W 2-1 September 19
D - Calichman©	GK – Campos D – Calichman©	GK – Campos D – Calichman©	GK – Campos D – Calichman©	GK – Campos D – Calichman©
D - Peña	D – Caliaiuri	D – Peña	D – Fraser	D – Caliaiuri
D - Caligiuri (Hendrickson 83')	D - Peña	D – Fraser	D – Vanney	D – Fraser
D – Vanney	D – Fraser	D – Caligiuri (Sent Off 90')	D – Hendrickson (Laterza 87')	D - Peña
M – Machon 3	M – Vanney	M – Vanney M – Armas 2	M – C. Jones 6 (Welton 77')	M - Machon
M – Armas M – Cienfuegos	M – Armas M – Machon (Laterza 72')	M – Machon (lara 86')	M – Peña 2 M –Machon	M – Armas 3 M – C. Jones
M - Cientuegos M - Karapetyan (Taylor 70')	M - Cienfuegos 6	M – C. Jones 5	M – Armas	M Cionfuogos
F – Hurtado	F - Karapetyan 7 (Welton 57' 10)	F – Hurtado	F – Hurtado	F – Karapetyan (Vanney 85')
F – Hurtado F – Welton (Botello 67')	M – Cienfuegos 6 F – Karapetyan 7 (Welton 57' 10) F – Hurtado 6, 7, 8 (Jara 68')	M – C. Jones 5 F – Hurtado F – Karapetyan (Welton 70')	F – Karapetyan 8 (Vasquez 70')	F – Karapetyan (Vanney 85') F – Hurtado (Welton 63' 11)
et San Jaco	us Kansas Citu			
at San Jose W 3-2 September 21	vs. Kansas City W 2-0 September 28			
GK – Campos	GK – Campos			
GK – Campos D – Vasquez 1, 2, 3 D – Calichman©	D - Calichman©			
D - Calichman©	D – Fraser (Hendrickson 26')			
D – Fraser	D – Caligiuri			
D – Hendrickson M – Vanney	D – Peña M – Vanney			
M – Vanney M – Machon	M – Vanney M – Armas			
M – Armas	M – Machon 4			
M – C. Jones	M – C. Jones 7			
M – Cienfuegos	M – Cienfuegos			




M – Cienfuegos F – Hurtado

M – Cienfuegos F – Karapetyan (Welton 64')









1997 GAME SUMMARIES

Atten	dance: 8,4	06				
	Shots	Saves	Fouls	Offsides	Corners	
LA	13	8	15	0	1	
KC	17	5	24	5	2	

April 12, 1997 at Spartan Stadium
Scoring - LA - Cienfuegos (Penalty Kick) 38'
SJ - Kinnear (Wynalda, Martin) 9', Doyle (Wynalda) 61',
Cerritos (Lewis) 70', Urbanyi (Lewis) 89'
Referee: Joshua Patlak
Attendance: 17 628

Attende	Shots		Fouls	Offsides	Corners
LA	17	3	15	6	8
SJ	12	3	19	7	1

LA Galaxy 2 vs. Colorado Rapids 1

LA Galaxy 1 vs. Dallas 2 (SO)
April 26, 1997 at Rose Royl

April 10, 1997 at Rose Dowl
Scoring - LA - Hurtado (Cienfuegos) 60', Welton (Armas,
Cienfuegos) 67'
COL – Č. Henderson (Paz) 49'
Referee: Kevin Stott
Attandament 10 20E

Attenda					
	Shots	Saves	Fouls	Offsides	Corners
COL	11	3	13	1	3
LA	17	4	17	6	3

Shots Saves Fouls Offsides	Corner
Attendance: 15,247	
Referee: Ted Covaciu	
DAL – Elliott (Soehn) 70'	
Scoring – LA – Cienfuegos (Penalty Kick) 73'	
7 tp. 11 20, 1777 at 11050 2011	

DAL LA	Shots 11 24	Saves 7 6	Fouls 19 12	Offsides 4 2	Corners 5 7
LA Ga	laxy 0 at	D.C. Unit	ed 2		

May 2, 1997 at RFK Stadium
Scoring - LA - None; DC - Moreno (Penalty Kick) 38',
Moreno (Etcheverry, Marsch) 80'
Referee: Raul Dominguez

Attendo	ince: 21,	424				
	Shots	Saves	Fouls	Offsides	Corners	
LA	10	5	18	11	3	
DC	17	5	6	5	3	

LA Galaxy 0 at MetroStars 1 (SO) May 4, 1997 at Giants Stadium	
Scoring – LA – None	
MET – None	
Referee: Kevin Terry	
Attendance: 20.624	

	ance: 20,				
	Shots	Saves	Fouls	Offsides	Corners
LA	13	3	12	1	4
MFT	9	3	11	8	2

LA Galaxy 0 at Kansas City Wizard May 10, 1997 at Arrowhead Stadiu	
Scoring – LA – None	m
KC – Preki (Unassisted) 20'	
Referee: Ali Saheli	
Attendance: 11,152	044-

	Attendance: 11,152								
	Shots	Saves	Fouls	Offsides	Corners				
LA	9	7	8	3	0				
KC.	12	1	19	7	7				

May 1 Scorin	l laxy 2 vs. 8, 1997 a g – LA – \ ozzano (G	t Rose Bo Velton (C	wl . Jones) 3		
	e: Brian H				
Attend	lance: 10,	338			
	Shots	Saves	Fouls	Offsides	Corners
SJ	5	7	20	8	1
LA	19	-1	17	7	7

May 2	laxy 1 vs. 5, 1997 a	t Rose Bo	wl		
	g – LA – C e: Arturo		Armas) d	11'; CLB – N	one
	lance: 13.				
Attend					
	Shots	Saves	Fouls	Offsides	Corners
CLB	8	8	12	3	3
		- I		7	

LA Galaxy 1 vs. Kansas City Wizards 3
May 30, 1997 at Rose Bowl
Scoring - LA - Taylor (C. Jones) 55'; KC - Wright (Takawira)
71', Takawira (Preki) 87', Own Goal (Vanney) 89'
Referee: Kevin Terry
Attendance: 17,246

	Shots	Saves	Fouls	Offsides	Corner
KC	6	3	13	9	6
LA	15	2	14	5	9

				olution 1 (S	0)
June	8, 1997 at	Foxboro	Stadium		
Scori	ng - LA - 1	None			
	None				
Refer	ree: Alberto	Giordan	0		
Atter	ndance: 16,	218			
	Shots	Saves	Fouls	Offsides	Corne
1.4	7	1	21	E	-

	Shots	Saves	Fouls	Offsides	Corner
LA	7	1	31	5	5
NE	7	3	25	3	6
14.0					

LA Galaxy 4 vs. lampa bay mutiny i
June 15, 1997 at Rose Bowl
Scoring - LA - Vanney (Jolley) 23', C. Jones (Unassisted) 56'
Machon (Vanney) 69', Cienfuegos (Unassisted) 88'
TB - Ralston (Valderrama) 74'
Referee: Rich Grady
Attendance: 19.232
Shots Saves Fouls Offsides Company

	Shots	Saves	Fouls	Offsides	Corners
TB	9	8	15	9	1
LA	15	2	22	3	5
LAC	A 1	Calamara.	Description 2		

LA Galaxy I at Color	аао кар	ias z				
June 21, 1997 at Mile	e High Ś	tadium				
Scoring - LA - Caligi	uri (Č. Jo	ones) 83'				
COL - C. Henderson	(Patino,	Wegerle)	19',	Bravo	(Patino)	34
Referee: Kevin Terry		,				
Attendance: 13.335						
	_			_		

Attendo	ance: 13,	335			
	Shots	Saves	Fouls	Offsides	Corners
LA	14	2	5	4	5
COL	9	9	18	7	2

LA Galaxy 2 at Tampa Bay Mutiny 3
June 28, 1997 at Houlihan's Stadium
Scoring - LA - Welton (Karapetyan, Jara) 11', Karapetyan
(Caligiuri) 41'
TB - Gilmar (Valderrama) 8', Kooiman (Valderrama) 40',

Gilmar (Bati			75'		, .,
Referee: Joh					
Attendance:	: 10,11	1			
She	ots	Saves F	ouls C	Offsides	Corners

LA TB

Shots	Saves	Fouls	Offsides	Corners
17	5	17	4	6
16	3	8	6	5
Galaxy 2 vs			olution 0	

LA Galaxy 2 vs. New Engl	land Rev	olution 0	
July 4, 1997 at Rose Bowl			
Scoring - LA - C. Jones (C	Cienfueg	os, Jara) 79	, Welton
(Unassisted) 86'	•		
NE – None			
Referee: Ali Saheli			
Attendance: 51.704			
Shots Saves	Fouls	Offsides	Corners

July 12, Scoring - C. Jones Arce, Iro Referee:	1997 at - LA - Ai) 27', We ha) 56' John We	selak	d	9', Hurtado ; DC – Willi	(Cienfuegos, ams (Diaz
Attenda	nce: 21,8 Shots	74 Saves	Fouls	Offsides	Corners
DC	5	6	18	4	1
LA	20	Ö	31	12	6
July 20, Scoring ((Vanney, (Botello) Referee:	1997 at – LA – Ko C. Jones	i) 15', Kai T – None all	adium 1 (Cienfue	egos, Armas (Welton) 50	s) 4', Welton ', C. Jones
	Shots	Saves	Fouls	Offsides	Corners
LA	15	5	20	8	5
MET	12	5	6	0	4
July 25, Scoring (Campos Referee:	1997 at - LA - Ci s) 66', Hu Rich Gro	ırtado (Uı ıdy	owl (Penalty	Kick) 57', I) 77'; DAL -	
Attenda	nce: 13,1 Shots		E. d.	0000	C
LA	onots 16	Saves 6	Fouls 12	Offsides	Corners 3
DAL	13	4	12	6	4
LA Gala July 27, Scoring (Unassis Referee:	1997 at - LA - W ted) 85';	COL – C. Giordano	Stadium ichon, Ci		8', Karapetyan Kick) 66'
Attendu	Shots	Saves	Fouls	Offsides	Corners
LA	10	3	15	5	6
COL	15	5	14	6	6
August 2 Scoring - CLB — Lo	2, 1997 o - LA – H apper (M	Columbus it Rose Bo urtado (C aisonneus	owl lienfuego: ve, Khum		

COL	15	5	14	6	
August	2, 1997	Columbu at Rose E Hurtado (Bowl		
		<i>Aaisonnei</i>		nalo) 71',	
Thomp	son (Una	ssisted) 9	0'		
Referee	e: Tim We	eyland			
Attend	ance: 24,	344			
	Shots	Saves	Fouls	Offsides	- (
CLD	12	E	7		

LA Galaxy 2 at D.C. United 4

		Fouls	Offsides	Corners	
13	5	7	6	4	
14	3	12	2	8	
	Shots 13	Shots Saves 13 5	Shots Saves Fouls 13 5 7	Shots Saves Fouls Offsides 7 6	13 5 7 6 4

August 9, 1997 at RFK Stadium
Scoring – LA – Welton (Hurtado, Caligiuri) 20', Karapetyan
(Hurtado) 58'; DC - Moreno (Sanneh, Wegerle) 1', Iroha
(Wegerle, Sanneh) 3', Moreno (Penalty Kick) 40', Gori
(Unassisted) 48'
Referee: Esse Baharmast

Attend	lance: 18,	510			
	Shots	Saves	Fouls	Offsides	Corners
LA	15	3	9	4	3
DC	12	3	-11	5	4

LA Galaxy 2 at New England Revolution 1 (SO)
August 14, 1997 at Foxboro Stadium
Scoring - LA - Welton (Unassisted) 9'
NE – McKinley (Galderisi) 90'

I A Galany 2 vs. San Jaco Clash 2

rendu	nce. ZI,	000			
	Shots	Saves	Fouls	Offsides	Corners
4	16	5	11	7	4
E	11	7	17	8	7

e Clash 3		
e Bowl		
(C. Jones)	48', Cienfue	egos (Penalt
Cerritos, I	(Kinnear) 15'	Baicher
Baicher (L	ozzano, Ceri	ritos) 36'
Fouls	Offsides	Corners
	e Bowl (C. Jones) (Cerritos, I Baicher (L	

Joseph 28, Branco (Unassisted) 38', Bartlett (Semioli) 68' Referee: Evein Stott Attendance: 7,232			Y			
LA Galaxy 1 vs. MetroStars 3 September 4, 1997 at Rose Bowl Scoring – LA – Machon (Welton, Hurtado) 9'; MET – De Av (Joseph) 128, Branaco (Unassisted) 38', Bartlett (Semioli) 68' Referee: Kevin Stott Attendance: 7,232 Shots Saves Fouls Offsides Corners MET 11 6 12 4 2 LA 15 3 6 3 2 LA Galaxy 6 vs. Tampa Bay Mutiny 1 September 7, 1997 at Rose Bowl Scoring – LA – Ciefnfuegos (Armas) 6', Hurtado (Machon) 17', Karapetyan (Vanney) 18', Hurtado (Unassisted) 37', Hurtado (Campos) 57', Welton (Machon) 69'; TB – Prampir (Ralston) 38' Referee: Esse Balammast Attendance: 7,482 Shots Saves Fouls Offsides Corners TB 12 11 13 3 6 6 LA 22 5 13 2 6 LA Galaxy 2 vs. Colorado Rapids 0 September 10, 1997 at Rose Bowl Scoring – LA – Armas (C. Jones) 6', C. Jones (Pena) 86' COL – None Referee: Toru Kamikawa Attendance: 7,824 Shots Saves Fouls Offsides Corners COL 12 8 12 3 3 LA 21 4 14 4 7 LA Galaxy 3 at Dallas Burn 1 September 14, 1997 at Cotton Bowl Scoring – LA – Karapetyon (Machon) 44', Pena (Machon) 6' C. Jones (Karapetyan) 65' DAL – Santel (Sutter) 89' Referee: Joshua Patlak Attendance: 9,032 Shots Saves Fouls Offsides Corners LA 12 4 13 1 4 DAL 17 6 9 1 6 LA Galaxy 2 vs. Dallas Burn 1 September 19, 1997 at Rose Bowl Scoring – LA – Armas (Cienfuegos) 35', Welton (Cienfuegos) Pena) 83' DAL – Santel (Sutter) 89' Referee: Esse Baharmast Coring – LA – Armas (Cienfuegos) 35', Welton (Cienfuegos) Pena) 83' DAL – Santel (Sutter) 89' Referee: Esse Baharmast Attendance: 19,421 Shots Saves Fouls Offsides Corners DAL 12 9 19 1 Corning – LA – Armas (Cienfuegos) 35', Welton (Cienfuegos) Pena) 83' DAL – Santel (Sutter) 89' Referee: Esse Baharmast Attendance: 20,117 Shots Saves Fouls Offsides Corners Attendance: 28,1997	LA Gal August Scoring Warzyc Referee Attendo	ii Kevin i ince: 16.	167			
LA Galaxy 6 vs. Tampa Bay Mutiny 1 September 7, 1997 at Rose Bowl Scoring – LA – Ciefrifuegos (Armas) 6', Hurtado (Machon) 17', Karapetyan (Vanney) 18', Hurtado (Unassisted) 37', Hurtado (Campos) 57', Welton (Machon) 69'; TB – Prampir (Ralston) 38' Referee: Esse Balarmast Attendance: 7,482 Shots Saves Fouls Offsides Corners TB 12 11 13 3 6 LA 22 5 13 2 6 LA Galaxy 2 vs. Colorado Rapids 0 September 10, 1997 at Rose Bowl Scoring – LA – Armas (C. Jones) 6', C. Jones (Pena) 86' COL – None Referee: Toru Kamikawa Attendance: 7,824 Shots Saves Fouls Offsides Corners COL 12 8 12 3 3 LA 21 4 14 4 7 LA Galaxy 3 at Dallas Burn 1 September 14, 1997 at Cotton Bowl Scoring – LA – Karapetyon (Machon) 44', Pena (Machon) 6' C. Jones (Karapetyan) 65' DAL – Santel (Sutter) 89' Referee: Joshua Patlak Attendance: 9,032 Shots Saves Fouls Offsides Corners LA 12 4 13 1 4 DAL 17 6 9 1 6 LA Galaxy 2 vs. Dallas Burn 1 September 19, 1997 at Rose Bowl Scoring – LA – Armas (Cienfuegos) 35', Welton (Cienfuegos) Pena) 83' DAL – Alarras (Cienfuegos) 35', Welton (Cienfuegos) Pena) 83' DAL – Alarras (Cienfuegos) 35', Welton (Cienfuegos) Pena) 83' DAL – Alarras (Cienfuegos) 35', Welton (Cienfuegos) Pena) 83' DAL – Alarras (Cienfuegos) 35', Welton (Cienfuegos) Pena) 83' DAL – Alarras (Cienfuegos) 35', Welton (Cienfuegos) Pena) 83' DAL – Alarras (Cienfuegos) 35', Welton (Cienfuegos) Pena) 83' DAL – Alarras (Cienfuegos) 35', Welton (Cienfuegos) Pena) 83' DAL – Alarras (Cienfuegos) 35', Welton (Cienfuegos) Pena) 83' DAL – Alarras (Cienfuegos) 35', Welton (Cienfuegos) Pena) 83' DAL – Alarras (Cienfuegos) 35', Welton (Cienfuegos) Pena) 83' DAL – Alarras (Cienfuegos) 89' Corners Saves Fouls Offsides Corners Attendance: 20,117 Shots Saves Fouls Offsides Corners Attendance: 20,117 Sho	LA CLB	13	Saves 5 4	Fouls 12 19	Offsides 1 7	Corners 7 5
LA Galaxy 6 vs. Tampa Bay Mutiny 1 September 7, 1997 at Rose Bowl Scoring – LA – Ciefrifuegos (Armas) 6', Hurtado (Machon) 17', Karapetyan (Vanney) 18', Hurtado (Unassisted) 37', Hurtado (Campos) 57', Welton (Machon) 69'; TB – Prampir (Ralston) 38' Referee: Esse Balarmast Attendance: 7,482 Shots Saves Fouls Offsides Corners TB 12 11 13 3 6 LA 22 5 13 2 6 LA Galaxy 2 vs. Colorado Rapids 0 September 10, 1997 at Rose Bowl Scoring – LA – Armas (C. Jones) 6', C. Jones (Pena) 86' COL – None Referee: Toru Kamikawa Attendance: 7,824 Shots Saves Fouls Offsides Corners COL 12 8 12 3 3 LA 21 4 14 4 7 LA Galaxy 3 at Dallas Burn 1 September 14, 1997 at Cotton Bowl Scoring – LA – Karapetyon (Machon) 44', Pena (Machon) 6' C. Jones (Karapetyan) 65' DAL – Santel (Sutter) 89' Referee: Joshua Patlak Attendance: 9,032 Shots Saves Fouls Offsides Corners LA 12 4 13 1 4 DAL 17 6 9 1 6 LA Galaxy 2 vs. Dallas Burn 1 September 19, 1997 at Rose Bowl Scoring – LA – Armas (Cienfuegos) 35', Welton (Cienfuegos) Pena) 83' DAL – Alarras (Cienfuegos) 35', Welton (Cienfuegos) Pena) 83' DAL – Alarras (Cienfuegos) 35', Welton (Cienfuegos) Pena) 83' DAL – Alarras (Cienfuegos) 35', Welton (Cienfuegos) Pena) 83' DAL – Alarras (Cienfuegos) 35', Welton (Cienfuegos) Pena) 83' DAL – Alarras (Cienfuegos) 35', Welton (Cienfuegos) Pena) 83' DAL – Alarras (Cienfuegos) 35', Welton (Cienfuegos) Pena) 83' DAL – Alarras (Cienfuegos) 35', Welton (Cienfuegos) Pena) 83' DAL – Alarras (Cienfuegos) 35', Welton (Cienfuegos) Pena) 83' DAL – Alarras (Cienfuegos) 35', Welton (Cienfuegos) Pena) 83' DAL – Alarras (Cienfuegos) 35', Welton (Cienfuegos) Pena) 83' DAL – Alarras (Cienfuegos) 89' Corners Saves Fouls Offsides Corners Attendance: 20,117 Shots Saves Fouls Offsides Corners Attendance: 20,117 Sho	Septem Scoring (Joseph Referee Attendo	axy 1 vs. ber 4, 19 - LA - M) 28', Bro e: Kevin S ance: 7,2	MetroSta 197 at Ro Machon (V Inco (Unc Itott 32	rs 3 se Bowl Velton, H sssisted)	lurtado) 9'; 38', Bartlett	MET – De Avilo (Semioli) 68'
TB	MET LA	- 11	0	12	Offsides 4 3	Corners 2 2
TB	Septem Scoring 17', Ka Hurtad (Ralstor Referee	axy 6 vs. ber 7, 19 - LA - (rapetyan o (Campo n) 38' e: Esse Bo	Tampa B 97 at Ro Ciefnfuego (Vanney) os) 57', W aharmast	ay Mutin se Bowl os (Arma: 18', Hurt elton (Ma	y 1 s) 6', Hurtac ado (Unass achon) 69';	do (Machon) isted) 37', TB – Prampin
Referee: Toru Kamikawa Attendance: 7,824 Shots Saves Fouls Offsides COL 12 8 12 3 3 LA 21 4 14 4 7 LA Galaxy 3 at Dallas Burn 1 September 14, 1997 at Cotton Bowl Scoring – LA – Karapetyan (Machon) 44', Pena (Machon) 6 C. Jones (Karapetyan) 65' DAL – Santel (Sutter) 89' Referee: Joshua Patlak Attendance: 9,032 Shots Saves Fouls Offsides LA 12 4 13 1 6 DAL 17 6 9 1 6 LA Galaxy 2 vs. Dallas Burn 1 September 19, 1997 at Rose Bowl Scoring – LA – Armas (Cienfuegos) 35', Welton (Cienfuegos) 83' DAL – Alvarez (Penalty Kick) 54' Referee: Rich Grady Attendance: 19,421 Shots Saves Fouls Offsides DAL 12 9 19 1 4 LA Galaxy 3 at San Jose Clash 2 September 21, 1997 at Spartan Stadium Scoring – LA – Vasquez (Machon) 71', Vasquez (Welton) 76 Vasquez (Cienfuegos, Armas) 80' SJ – Cerritos (Unassisted) 22', Lewis (Wynalda, Cruz) 68' Referee: Esse Baharmast Attendance: 20,117 Shots Saves Fouls Offsides Corners LA 7 2 13 1 6 LA Galaxy 2 vs. Kansas City Wizards 0 September 28, 1997 at Rose Bowl Scoring – LA – Machon (Hendrickson, Cienfuegos) 28', C. Jones (Cienfuegos) 89' KC – None Referee: Joshua Patlak Attendance: 28, 1912 Shots Saves Fouls Offsides Corners Fouls Offsides Corners Fouls Offsides Corners Attendance: 28, 1912 Shots Saves Fouls Offsides Corners Fouls Offsides Fouls Offside	ТВ		11	Fouls 13 13	Offsides 3 2	Corners 6 6
COL 12 8 12 3 3 LA 21 4 14 4 7 LA Galaxy 3 at Dallas Burn 1 September 14, 1997 at Cotton Bowl Scoring – LA – Karapetyan (Machon) 44', Pena (Machon) 6 C. Jones (Karapetyan) 65' DAL – Santel (Sutter) 89' Referee: Joshua Patlak Attendance: 9,032 Shots Saves Fouls Offsides Corners LA 12 4 13 1 4 DAL 17 6 9 1 6 LA Galaxy 2 vs. Dallas Burn 1 September 19, 1997 at Rose Bowl Scoring – LA – Armas (Cienfuegos) 35', Welton (Cienfuegos) 83' DAL – Alvarez (Penalty Kick) 54' Referee: Rich Grady Attendance: 19,421 Shots Saves Fouls Offsides Corners DAL 12 9 19 1 4 LA Galaxy 3 at San Jose Clash 2 September 21, 1997 at Spartan Stadium Scoring – LA – Vasquez (Machon) 71', Vasquez (Welton) 76 Vasquez (Cienfuegos, Armas) 80' SJ – Cerritos (Unassisted) 22', Lewis (Wynalda, Cruz) 68' Referee: Esse Baharmast Attendance: 20,117 Shots Saves Fouls Offsides Corners LA 7 2 13 1 6 Spartan Saves Fouls Offsides Corners LA 7 2 13 6 Spartan Saves Fouls Offsides Corners LA 7 2 13 6 Spartan Saves Fouls Offsides Corners LA 7 2 13 6 Spartan Saves Fouls Offsides Corners LA 7 2 13 6 Spartan Saves Fouls Offsides Corners LA 7 2 13 6 Spartan Saves Fouls Offsides Corners LA 7 2 13 6 Spartan Saves Fouls Offsides Corners LA 7 2 13 6 Spartan Saves Fouls Offsides Corners LA 7 2 13 6 Spartan Saves Fouls Offsides Corners LA 7 2 13 6 Spartan Saves Fouls Offsides Corners LA 7 2 13 7 Spartan Saves Fouls Offsides Corners LA 7 2 13 15 6 Spartan Saves Fouls Offsides Corners LA 7 2 13 15 6 Spartan Saves Fouls Offsides Corners LA 7 2 13 15 6 Spartan Saves Fouls Offsides Corners LA 7 2 13 15 6 Spartan Saves Fouls Offsides Corners LA 7 2 13 15 6 Spartan Saves Fouls Offsides Corners LA 7 2 13 15 6 Spartan Saves Fouls Offsides Corners LA 7 2 11 2 5 Spartan Saves Fouls Offsides Corners Spartan Saves Fouls Offsides C			mikawa 24	Rapids (ose Bowl Jones) 6) ', C. Jones (Pena) 86'
September 14, 1997 at Cotton Bowl Scoring – LA – Karapetyan (Machon) 44', Pena (Machon) 6C. Jones (Karapetyan) 65' DAL – Santel (Sutter) 89' Referee: Joshua Patlak Attendance: 9,032 Shots Saves Fouls Offsides Corners LA 12 4 13 1 4 DAL 17 6 9 1 6 LA Galaxy 2 vs. Dallas Burn 1 September 19, 1997 at Rose Bowl Scoring – LA – Armas (Cienfuegos) 35', Welton (Cienfuegos) 83' DAL – Alvarez (Penalty Kick) 54' Referee: Rich Grady Attendance: 19,421 Shots Saves Fouls Offsides Corners DAL 12 9 19 1 4 LA 17 3 17 0 7 LA Galaxy 3 at San Jose Clash 2 September 21, 1997 at Sportan Stadium Scoring – LA – Vasquez (Machon) 71', Vasquez (Welton) 76' Vasquez (Cienfuegos, Armas) 80' SJ – Cerritos (Unassisted) 22', Lewis (Wynalda, Cruz) 68' Referee: Esse Baharmast Attendance: 20,117 Shots Saves Fouls Offsides Corners LA 7 2 13 1 6 LA Galaxy 2 vs. Kansas City Wizards 0 September 28, 1997 at Rose Bowl Scoring – LA – Machon (Hendrickson, Cienfuegos) 28', C. Jones (Gienfuegos) 89' KC – None Referee: Joshua Patlak Attendance: 28, 1997 at Rose Bowl Scoring – LA – Machon (Hendrickson, Cienfuegos) 28', C. Jones (Gienfuegos) 89' KC – None Referee: Joshua Patlak Attendance: 28, 1997 at Rose Bowl Scoring – LA – Machon (Hendrickson, Cienfuegos) 28', C. Jones (Gienfuegos) 89' KC – None Referee: Joshua Patlak Attendance: 28, 1997 at Rose Bowl Scoring – LA – Machon (Hendrickson, Cienfuegos) 28', C. Jones (Gienfuegos) 89' KC – None	COL LA	Shots 12 21	Saves 8 4	Fouls 12 14	Offsides 3 4	Corners 3 7
LA 12 4 13 1 4	Septem Scoring C. Jone	ber 14, 1 – LA – k s (Karapo Santel (Si	997 at C Carapetya etyan) 65 utter) 89'	otton Bo n (Macho		
Pena) 83' DAL – Alvarez (Penalty Kick) 54' Referee: Rich Grady Attendance: 19,421 Shots Saves Fouls Offsides Corners DAL 12 9 19 1 4 LA 17 3 17 0 7 LA Galaxy 3 at San Jose Clash 2 September 21, 1997 at Spartan Stadium Scoring – LA – Vasquez (Machon) 71', Vasquez (Welton) 76 Vasquez (Cienfuegos, Armas) 80' SJ – Cerritos (Unassisted) 22', Lewis (Wynalda, Cruz) 68' Referee: Esse Baharmast Attendance: 20,117 Shots Saves Fouls Offsides Corners LA 7 2 13 1 6 6 LA Galaxy 2 vs. Kansas City Wizards 0 September 28, 1997 at Rose Bowl Scoring – LA – Machon (Hendrickson, Cienfuegos) 28', C. Jones (Cienfuegos) 89' KC – None Referee: Joshua Patlak Attendance: 28,912 Shots Saves Fouls Offsides Corners Fouls Offsides Corners	LA	Shots 12 17	4		Offsides 1 1	Corners 4 6
LA Galaxy 3 at San Jose Clash 2 September 21, 1997 at Spartan Stadium Scoring – LA – Vasquez (Machon) 71', Vasquez (Welton) 76 Vasquez (Cienfuegos, Armas) 80' SJ – Cerritos (Unassisted) 22', Lewis (Wynalda, Cruz) 68' Referee: Esse Baharmast Attendance: 20,117 Shots Saves Fouls Offsides Corners LA 7 2 13 1 6 6 LA Galaxy 2 vs. Kansas City Wizards 0 September 28, 1997 at Rose Bowl Scoring – LA – Machon (Hendrickson, Cienfuegos) 28', C. Jones (Cienfuegos) 89' KC – None Referee: Joshua Patlak Attendance: 28,912 Shots Saves Fouls Offsides Corners Fouls Offsides Corners Fouls Offsides Corners Corners Fouls Offsides Corners Corners Fouls Offsides Corners Fouls Offsides Corners Corners Fouls Offsides Corners Fouls Offsides Corners	Pong) 8	(3)) 35', Welto	n (Cienfuegos,
Vasquez (Clerntuegos, Armans) au SJ – Cerritos (Unassisted) 22°, Lewis (Wynalda, Cruz) 68' Referee: Esse Baharmast Attendance: 20,117 Shots Saves Fouls Offsides Corners LA 7 2 13 1 6 5 5 6 C Corners LA 7 2 13 1 6 6 C CORNER CO	DAL	12	Saves 9 3	Fouls 19 17	1	
SJ 16 1 15 5 6 LA Galaxy 2 vs. Kansas City Wizards 0 September 28, 1997 at Rose Bowl Scoring – LA – Machon (Hendrickson, Cienfuegos) 28', C. Jones (Cienfuegos) 89' KC – None Referee: Joshua Patlak Attendance: 28,912 Shots Saves Fouls Offsides Corners KC 7 4 11 2	SJ – Ce Referee	rritos (Ui e: Esse Bo ance: 20,	egos, Arn nassisted) nharmast 117	Clash 2 partan St Machon) nas) 80' 22', Lew	is (Wynalda	z (Welton) 76', , Cruz) 68'
Jones (Cientuegos) 89' KC – None Referee: Joshua Patlak Attendance: 28,912 Shots Saves Fouls Offsides Corners KC 7 4 11 2 4		Shots 7	Saves 2 1	13	1	Corners 6 6
Attendance: 28,912 Shots Saves Fouls Offsides Corners KC 7 4 11 2 4	KC – N Referee	Cientuego one :: Joshua	os) 89 [.] Patlak	l ity Wiza ı ose Bowl Hendricks	r ds 0 son, Cienfue	egos) 28', C.
LA 12 5 14 4 8	Attendo KC	nce: 28, Shots 7	912 Saves	11	2	4

1996 LA GALAXY





Front Row L-R:

President and General Manager Danny Villanueva, Dan Calichman, Robin Fraser, Jorge Salcedo, David Kramer, Jorge Campos, Manny Motajo, Greg Vanney, Eduardo Hurtado, Jose Vasquez.

Second Row L-R:

Equipment Manager Carlos Argueta, John O'Brien, Andrew Shue, Assistant Coach Octvaio Zambrano,

Third Row L-R:

Head Coach Lothar Osiander, Harut Karapetyan, Mark Semioli, Arash Noamouz. Head Athletic Trainer Ivan Pierra, Mauricio Cienfuegos, Guillermo Jara, Cobi Jones, Garfield Shaw,

Chris Armas, Brad Wilson.

1996 SEASON

Final Record: 19-13, 49 points (First, Western Conference)

Divide the inaugural Major League Soccer season into thirds when talking about the Galaxy in 1996. Los Angeles won 12 games to begin the season, but a rough mid-season stretch where the Galaxy lost five straight games kept fans on the edge of their seats throughout the season. Finally, a late season surge enabled Los Angeles to capture the 1996 Western Conference crown with a 19-13 mark (49 pts.).

The Galaxy continued their hot streak in the playoffs, defeating the San Jose Clash 2-1 in a three-game playoff series prior to dispatching the Dallas Burn 2-0 on their way to the MLS title game. However, it was not meant to be as the Galaxy lost to D.C. United at MLS Cup '96, 3-2, in overtime at Foxboro Stadium. Despite the heartbreaking loss, the Galaxy returned home to a hero's wel-

Ecuadorian striker Eduardo "El Tanque" Hurtado scorched opposing defenses in 1996, tallying 21 goals and seven assists for 49 points. The 6-3, 200-pound forward used his imposing physical size and nice touch around the goal to finish tied for second in MLS scoring. Two key reasons for Hurtado's success up front were the play of midfielders Mauricio Cienfuegos and Cobi Jones. Cienfuegos, a key member of El Salvador's National Team, blossomed into one of the MLS' elite playmakers. Jones' versatility allowed him to play in the midfield and score goals up front.

Mexican National Team goalkeeper Jorge Campos showed why he is considered one of the world's best goalkeepers, ranking first in MLS with a 1.20 goals against average. Campos, whose acrobatic style of play and colorful apparel have made him one of the world's most famous goalkeepers, also saw some time at forward and registered one assist. Campos attributed some of his statistical success to central defenders Dan Calichman and Robin Fraser. Calichman, a veteran of Japan's famed J-League, and Fraser, a physical player who brought great composure to Los Angeles's back line, provided the Galaxy with an experienced and organized defense. Fraser was joined by Hurtado and Cienfuegos on the inaugural MLS Best IX.

Thanks to Campos, Jones, Hurtado, Cienfuegos, Fraser, Calichman, and the other members of the 1996 squad, the Los Angeles Galaxy captured the attention of soccer fans throughout the country and around the world.

DATE	OPPONENT	RESULT	ATT.	W-L-T	POS.	PTS	Galaxy Goals
04/13	MetroStars	W 2-1	69,255	1-0	TI	3	Jones 37', Noamouz 56'
04/20	at D.C. United	W 2-1	35,032	2-0	1	6	Cienfuegos 21', Salcedo 72'
04/28	San Jose	W 2-1	40,347	3-0	1	9	Vasquez 26', Cienfuegos 44'
05/05	D.C. United	W 3-1	20,471	4-0	1	12	Vasquez 42', Hurtado 53' Salcedo 71'
05/12	at San Jose	W 2-1	31,728	5-0	1	15	Hurtado 9', Vanney 82'
05/19	Kansas City	W 2-0	25,231	6-0	1	18	Cienfuegos 23', Hurtado 86'
05/26	Columbus	W 3-2	15,231	7-0	1	21	Karapetyan 29', Karapetyan 50', Hurtado 68'
06/01	at Tampa Bay	W 2-1	19,717	8-0	1	24	Jara 30', Karapetyan 59'
06/06	at New England	W 3-2 (SO)	20,236	9-0	1	25	Jones 39', Semioli 86'
06/09	at MetroStars	W 4-0	53,250	10-0	1	28	Hurtado 14', Hurtado 26', Hurtado 81', Razov 86'
06/16	Tampa Bay	W 3-2 (SO)	92,216	11-0	1	29	Hurtado 40', Fraser 85'
06/26	Colorado	W 3-1	21,280	12-0	1	32	Hurtado 21', Hurtado 31', Hurtado 89'
06/30	at Colorado	L 1-2	15,711	12-1	1	32	Wilson 78'
07/04	New England	L 0-1	62,703	12-2	1	32	None
07/06	at Kansas City	L 1-3	17,921	12-3	1	32	Semioli 84'
07/17	at Dallas	L 2-5	17,665	12-4	1	32	Hurtado 66', Jones 70'
07/21	MetroStars	W 3-0	17,137	13-4	1	35	Vanney 22', Karapetyan 65', Cienfuegos 71'
07/27	at Tampa Bay	L 3-4	13,131	13-5	1	35	Jones 32', Jones 60', Jones 68'
08/01	at Colorado	W 3-2 (SO)	9,310	14-5	1	36	Hurtado 25', Karapetyan 53'
08/04	Columbus	L 1-2 (SO)	15,089	14-6	1	36	Cienfuegos 70'
08/08	New England	W 1-0	10,251	15-6	1	39	Hurtado 80'
08/11	at Kansas City	L 2-3 (SO)	13,362	15-7	1	39	Semioli 54', Jara 87'
08/18	at D.C. United	L 1-2	24,536	15-8	TI	39	Hurtado 77'
08/21	Kansas City	L 1-2 (SO)	13,073	15-9	2	39	Hurtado 24'
08/25	Dallas	L 2-3	19,279	15-10	3	39	Hurtado 53', Hurtado 80'
08/28	at Columbus	L 0-2	16,747	15-11	3	39	None
09/01	at San Jose	W 2-1 (SO)	26,184	16-11	T2	40	Jones 53'
09/05	Colorado	L 0-1	8,561	16-12	T2	40	None
09/10	at MetroStars	L 1-3	19,111	16-13	T2	40	Vanney 60'
09/15	San Jose	W 4-2	14,179	17-13	1	43	Karapetyan 12', Armas 32', Hurtado 78', Hurtado 83'
09/19	at Dallas	W 2-1	12,569	18-13	1	46	Hurtado 11', Vanney 48'
09/22	Dallas	W 2-1	18,347	19-13	1	49	Noamouz 76', Garvey 82'

1996 GOALS SCORED TIMELINE

Minute	0-15	16-30	31-45	46-60	61-75	76-90	Total	
Goals	4	10	8	11	9	17	59	

Minute	0-15	16-30	31-45	46-60	61-75	76-90	Total	
Goals	10	11	3	8	8	9	49	



186

HISTORY



STATISTICS (19-13, 49 pts.)

UNF	POS	PLAYER	GP	GS	MIN	G	Α	SHT	SOG	FC	FS	OFF	СК	С	Ε
29	F	Eduardo Hurtado	26	26	2323	21	7	87	56	48	26	25	0	5	0
13	М	Cobi Jones	28	27	2375	7	4	48	24	26	76	15	82	2	0
- 11	F	Harut Karapetyan	28	23	1860	6	6	62	30	27	27	16	50	1	0
10	M	Mauricio Cienfuegos	28	27	2405	5	-11	47	26	24	46	17	37	6	0
18	D	Greg Vanney	29	24	2236	4	1	31	13	30	11	1	1	2	0
3	D	Mark Semioli	28	27	2475	3	2	21	14	41	46	4	0	5	0
12	M	Guillermo Jara	21	6	811	2	4	28	8	13	10	5	6	0	0
19	D	Arash Noamouz	12	-11	852	2	2	6	4	5	14	0	0	0	0
17	D	Jose Vasquez	14	-11	876	2	2	26	13	34	20	4	0	4	0
5	M	Jorge Salcedo	29	22	2060	2	1	11	7	22	25	1	1	4	0
14	M	Chris Armas	22	20	1702	1	1	21	9	33	26	1	0	3	0
4	D	Robin Fraser	27	27	2390	1	0	6	1	27	16	0	0	3	0
21	F	John Garvey	13	3	517	1	0	10	5	5	7	0	2	0	0
25	F	Ante Razov	3	1	172	1	0	10	4	1	2	1	0	0	0
8	D	Brad Wilson	22	14	969	1	0	8	2	27	7	1	8	4	0
6	D	Dan Calichman	28	28	2372	0	1	8	2	35	24	1	0	7	0
9	GK	Jorge Campos	24	24	2160	0	1	2	1	3	10	2	0	2	0
15	D	Manny Motajo	20	16	1486	0	1	5	1	35	13	0	0	5	0
20	D	Curt Onalfo	13	7	688	0	1	5	1	23	6	0	0	4	0
7	F	Andrew Shue	5	0	96	0	1	0	0	1	1	0	0	0	0
- 1	GK	David Kramer	15	8	855	0	0	0	0	1	2	0	0	0	0
		Team Totals	32	32	2880	59	46	442	221	461	415	94	187	57	1
		Opponent totals	32	32	2880	49	44	441	216	417	460	122	148	58	6

GAME-WINNING GOALS: Eduardo Hurtado 6, Greg Vanney 3, Mauricio Cienfuegos 2, Jorge Salcedo 1; Arash Noamouz 1, Harut Karapetyan 1, John Garvey 1

GAME-WINNING ASSISTS: Jose Vasquez 2, Cobi Jones 2, Mauricio Cienfuegos 2, Jorge Salcedo 1, Manny Motajo 1, Harut Karapetyan 1, Guillermo Jara 1, Jorge Campos 1

PENALTY KICK GOALS/ATTEMPTS: Eduardo Hurtado 2-3, Mauricio Cienfuegos 2-3

INDIVIDUAL GOALKEEPING

UNF	POS	GOALKEEPER	GP	GS	MIN	SHTS	SV	GA	GAA	PG	PA	W	L	Т	SO
9	GK	Jorge Campos	24	24	2025	133	100	27	1.20	0	1	13	8	0	4
1	GK	David Kramer	15	8	855	83	52	22	2.32	4	4	6	5	0	1
		Team totals	32	32	2880	216	152	49	1.53	4	5	19	13	0	
		Opponent totals	32	32	2880	221	152	59	1.84	4	6	13	19	0	3

^{* =} Ended 1996 season with another club. Only Galaxy statistics listed here.

vs. MetroStars W 2-1 April 13 GK – Campos D – Semioli D – Calichman® D – Fraser D – Noamouz 1 M – Jones I (Wilson 65) M – Cienfuegos M – Motojo F – Karapetyan (Shue 65 F – Hurtado
vs. Kansas City W 2-0 May 19 GK – Campos D – Fraser D – Calichman® D – Motojo D – Semioli M – Noamouz (Vanney č M – Salcedo (Wilson 66' M – Cienfuegos M – Jones F – Karapetyan (Garvey F – Hurtado 3
vs. Tampa Bay SOW 3-2 June 1 6 GK - Campos D - Fraser 1 D - Calichman® D - Motojo (Salcedo 64') D - Semioli M - Vanney M - Wilson M - Cientigos M - Jara (Shue 82') F - Karapetyan (Kramer F - Hurtado 8
at Dallas L 2-5 July 17 GK – Kramer D – Fraser D – Calichman® (Motaj) D – Semioli D – Vanney M – Salcedo (Karapetya M – Cienfuegos M – Cienfuegos M – Jones 3 F – Hurtodo 12 F – Vasquez
vs. New England W 1-0 August 8 GK – Campos D – Salcedo D – Calichman© (Onalfo

at D.C. United W 2-1 April 20 GK – Campos D – Semioli D – Fraser D – Calichman®

vs. Columbus W 3-2 May 26 GK – Campos D – Fraser D – Calichman© D – Motais

vs. Colorado W 3-1 June 26 GK – Campos D – Calichman©

D - Salcedo
M - Vanney
M - Cienfuegos
M - Wilson (Motajo 28')
M - Jones
F - Karapetyan 6 (Jara 61')
F - Hurtado 9, 10, 11

M – Noamouz M – Jones F – Vasquez 1 (Garvey 72') F – Hurtado

D - Calichman® D - Motajo D - Semioli M - Cienfuegos M - Armas (Salcedo 16')

M – Vanney
M – Vanney
M – Jara 1 (Shue 75')
F – Karapetyan 3 (Wilson 85')
F – Jones

M – Jones F – Vasquez (Karapetyan 46', Kran F – Hurtado

at Colorado L 1-2 June 30 GK – Campos D – Fraser D – Semioli D – Motajo D – Calichman

vs. MetroSters W 2-1 April 13 GK - Campos D - Semioli D - Calichman® D - Calichman® D - Tosser D - Noamouz 1 M - Jones 1 (Wilson 65) M - Cienfuegos M - Armos M - Amos M - Motojo F - Korapetyna (Shue 65) F - Hurtodo
vs. Kansas City W 2-0 May 19 GK - Campos D - Fraser D - Calichman® D - Motajo D - Semioli M - Noamouz (Vanney 60' M - Salcedo (Wilson 66') M - Cienfuegos 3 M - Jones F - Karapetyan (Garvey 70' F - Hurtado 3
vs. Tampa Bay SOW 3-2 June 16 GK - Campos D - Froser 1 D - Calichman® D - Motajo Galcedo 64') D - Semioli M - Vanney M - Wilson M - Cientugos M - Jaro (Shue 82') F - Karapetyan (Kramer 7. F - Hurtodo 8
at Dallas L.2.5 July 17 GK— Kramer D — Fraser D — Calchman® (Motajo 4 D — Semioli D — Vanney M — Salcedo (Karapetyan 4 M — Cinefuegos M — Onalfo (Armas 50') M — Jones 3 F — Vasquez F — Vasquez
vs. New England W 1-0 August 8 GK - Campos D - Salcedo D - Calichman® (Onalfo 6 D - Calichman® (Onalfo 6 D - Casinolima M - Vanney M - Armas M - Cienfuegos M - Jones F - Karapelyon (Jara 70) F - Hurtodo 14
at Columbus L 0-2 August 28 GK – Campos D – Fraser® D – Noamouz (Salcedo 46 D – Vanney D – Semioli M – Onalfo M – Wilson (Garvey 65) M – Jones M – Jara

M – Jara M – Cienfuegos F – Vasquez

at Dallas W 2-1 September 19 GK – Kramer D – Calichman©

D - Fraser (Onalfo 71') D - Noamouz D - Vanney 4 M - Armas M - Salcedo M - Cienfuegos M – Jones F – Karapetyan (Wilson 82') F – Hurtado 21

vs. MetroStars	at Tampa Bay
W 3-0 July 21	L 3-4 July 27
GK – Kramer	L 3-4 July 27 GK – Kramer
D – Motajo (Onalfo 46')	D – Fraser
D – Semioli	D – Motajo (Vasquez 82')
D = Fraser©	D = Calichman©
D - Fraser© D - Vanney 2	D – Calichman© D – Semioli
M Wilson	M Vannou
M – Wilson M – Armas	M – Vanney M – Armas
M – Cienfuegos 4	M – Cienfuegos
M = Clerifuegos 4	M – Wilson (Karapetyan 46')
M – Jones M – Vasquez (Karapetyan 46' 4)	M – Wilson (Karapetyan 40)
F – Hurtado (Jara 73')	F – Hurtado F – Jones 4, 5, 6
r – Hurrado (Jara 73)	r – Jones 4, 5, 0
at Kansas City	at D.C. United
SOL 2-3 August 11	L 1-2 August 18
GK – Kramer	GK – Campos
D - Calichman©	D - Calichman©
D – Fraser	D - Fraser (Onalfo 69')
D - Fraser D - Salcedo	D - Salcedo
D – Saicedo D – Semioli 3	D – Saicedo D – Semioli
14 Wiles (Issa 25)	
M – Wilson (Jara 35' 2) M – Armas M – Vanney	M – Vanney M – Armas (Jara 68')
M - Armas	M - Armas (Jara 00)
M - Vanney	M – Cienfuegos
M – Jones (Garvey 78')	M – Jones (Garvey 54')
F – Karapetyan F – Hurtado	F – Karapetyan F – Hurtado 15
F – Hurtado	F – Hurtado 15
at San Jose	vs. Colorado
at San Jose SOW 2-1 September 1	vs. Colorado SOL 1-0 September 5
SOW 2-1 September 1	SOL 1-0 September 5
SOW 2-1 September 1 GK – Campos	SOL 1-0 September 5 GK – Campos
SOW 2-1 September 1 GK – Campos D – Fraser©	SOL 1-0 September 5 GK – Campos D – Semioli
SOW 2-1 September 1 GK – Campos D – Fraser©	SOL 1-0 September 5 GK – Campos D – Semioli D – Fraser
SOW 2-1 September 1 GK – Campos D – Fraser© D – Salcedo D – Vanney	SOL 1-0 September 5 GK – Campos D – Semioli D – Fraser D – Calichman©
SOW 2-1 September 1 GK – Campos D – Fraser® D – Salcedo D – Vanney D – Semioli	SOL 1-0 September 5 GK – Campos D – Semioli D – Fraser D – Calichman© D – Vanney
SOW 2-1 September 1 GK – Campos D – Fraser© D – Salcedo D – Vanney D – Semioli M – Wilson (Jones 46' 7)	SOL 1-0 September 5 GK - Campos D - Semioli D - Fraser D - Calichman© D - Vanney M - Salcedo
SOW 2-1 September 1 GK – Campos D – Fraser© D – Salcedo D – Vanney D – Semioli M – Wilson (Jones 46' 7)	SOL 1-0 September 5 GK - Campos D - Semioli D - Fraser D - Calichman© D - Vanney M - Salcedo
SOW 2-1 September 1 GK - Campos D - Fraser® D - Salcedo D - Vanney D - Semioli M - Wilson (Jones 46' 7) M - Onalfo M - Garvey	SOL 1-0 September 5 GK – Campos D – Semioli D – Fraser D – Collichman® D – Vanney M – Salcedo M – Wilson (Armas 46') M – Jara
SOW 2-1 September 1 GK - Campos D - Fraser® D - Salcedo D - Vanney D - Semioli M - Wilson (Jones 46' 7) M - Onalfo M - Garvey M - Armas (Cienfuegos 46')	SOL 1-0 September 5 GK - Campos D - Semioloi D - Fraser D - Calichman@ D - Vanney M - Salcedo M - Wilson (Armas 46') M - Jaro M - Jones
SOW 2-1 September 1 GK - Campos D - Fraser® D - Salcedo D - Vanney D - Semioli M - Wilson (Jones 46' 7) M - Onalfo M - Garvey M - Armas (Cienfuegos 46')	SOL 1-0 September 5 GK - Campos D - Semioli D - Fraser D - Calichman® D - Vanney M - Salco o M - Wilson (Armas 46') M - Jones F - Karapetyon (Garvey 77')
SOW 2-1 September 1 GK - Campos D - Fraser® D - Salcedo D - Vanney D - Semioli M - Wilson (Jones 46' 7) M - Onalfo M - Garvey	SOL 1-0 September 5 GK - Campos D - Semioloi D - Fraser D - Calichman@ D - Vanney M - Salcedo M - Wilson (Armas 46') M - Jaro M - Jones
SOW 2-1 September 1 GK - Campos D - Fraser® D - Salcedo D - Vanney D - Semioli IM - Wilson (Jones 46' 7) M - Ondfo M - Garvey M - Armas (Clenfuegos 46') F - Karapetyan (Jara 83') F - Razov	SOL 1-0 September 5 GK - Campos D - Semioli D - Fraser D - Calichman® D - Vanney M - Salco o M - Wilson (Armas 46') M - Jones F - Karapetyon (Garvey 77')
SOW 2-1 September 1 GK - Campos D - Fraser® D - Salcedo D - Vanney D - Semioli M - Wilson (Jones 46 7) M - Ohalfo M - Garvey M - Armas (Clenfuegos 46) F - Karopetyon (Jara 83) F - Razov vs. Dallas	SOL 1-0 September 5 GK - Campos D - Semioli D - Fraser D - Calichman® D - Vanney M - Salco o M - Wilson (Armas 46') M - Jones F - Karapetyon (Garvey 77')
SOW 2-1 September 1 GK - Campos D - Fraser® D - Salcedo D - Vanney D - Semioil M - Wilson (Jones 46' 7) M - Onaffo M - Garvey M - Armas (Clenfuegos 46') F - Karapetyan (Jara 83') F - Razov vs. Dallas W 2-1 September 22	SOL 1-0 September 5 GK - Campos D - Semioli D - Fraser D - Calichman® D - Vanney M - Salco o M - Wilson (Armas 46') M - Jones F - Karapetyon (Garvey 77')
SOW 2-1 September 1 GK - Campos D - Fraser® D - Salcedo D - Varney D - Semioli M - Wilson (Jones 46 7) M - Ohalfo M - Garvey M - Armas (Clenfuegos 46) F - Karapetyan (Jara 83) F - Razov vs. Dellas W 2-1 September 22 GK - Campos	SOL 1-0 September 5 GK - Campos D - Semioli D - Fraser D - Calichman® D - Vanney M - Salco o M - Wilson (Armas 46') M - Jones F - Karapetyon (Garvey 77')
SOW 2-1 September 1 GK - Campos D - Fraser® D - Salcedo D - Vanney D - Semioli M - Wilson (Jones 46' 7) M - Onaffo M - Garvey M - Armas (Cenfuegos 46') F - Karapetyan (Jara 83') F - Razov vs. Dallas W 2-1 September 22 GK - Campos D - Calichnam®	SOL 1-0 September 5 GK - Campos D - Semioli D - Fraser D - Calichman® D - Vanney M - Salco o M - Wilson (Armas 46') M - Jones F - Karapetyon (Garvey 77')
SOW 2-1 September 1 GK - Campos D - Fraser® D - Salcedo D - Vanney D - Semioli M - Wilson (Jones 46 7) M - Ohalfo M - Garrey M - Armas (Cienfuegos 46) F - Karapetyan (Jara 83) F - Razov vs. Dallas W 2-1 September 22 GK - Campos D - Calichman® D - Vanney	SOL 1-0 September 5 GK - Campos D - Semioli D - Fraser D - Calichman® D - Vanney M - Salco o M - Wilson (Armas 46') M - Jones F - Karapetyon (Garvey 77')
SOW 2-1 September 1 GK - Campos D - Fraser® D - Salcedo D - Vanney D - Semioli M - Wilson (Jones 46 7) M - Ohalfo M - Garrey M - Armas (Cienfuegos 46) F - Karapetyan (Jara 83) F - Razov vs. Dallas W 2-1 September 22 GK - Campos D - Calichman® D - Vanney	SOL 1-0 September 5 GK - Campos D - Semioli D - Fraser D - Calichman® D - Vanney M - Salco Amas 46') M - Jones F - Karapetyon (Garvey 77')
SOW 2-1 September 1 GK - Campos D - Fraser® D - Salcedo D - Vanney D - Semidi M - Wilson (Jones 46 7) M - Ondfo M - Garrey M - Armas (Cienfuegos 46) F - Karapelyan (Jara 83) F - Razov vs. Dollos W 2-1 September 22 GK - Campos D - Calichman® D - Vanney D - Noamouz 2 D - Salcedo	SOL 1-0 September 5 GK - Campos D - Semioli D - Fraser D - Calichman® D - Vanney M - Salco Amas 46') M - Jones F - Karapetyon (Garvey 77')
SOW 2-1 September 1 GK - Campos D - Fraser® D - Salcedo D - Vanney D - Semioli M - Wilson (Jones 46' 7) M - Onaffo M - Garvey M - Armas (Cenfuegos 46') F - Karapetyan (Jara 83') F - Razov vs. Dallas W 2-1 September 22 GK - Campos D - Calichman® D - Calichman® D - Noanney D - Noanney D - Solcedo M - Armas	SOL 1-0 September 5 GK - Campos D - Semioli D - Fraser D - Calichman® D - Vanney M - Salco Amas 46') M - Jones F - Karapetyon (Garvey 77')
SOW 2-1 September 1 GK - Campos D - Fraser® D - Salcedo D - Vanney D - Semioli M - Wilson (Jones 46' 7) M - Onaffo M - Garvey M - Armas (Cenfuegos 46') F - Karapetyan (Jara 83') F - Razov vs. Dallas W 2-1 September 22 GK - Campos D - Calichman® D - Calichman® D - Noanney D - Noanney D - Solcedo M - Armas	SOL 1-0 September 5 GK - Campos D - Semioli D - Fraser D - Calichman® D - Vanney M - Salco Amas 46') M - Jones F - Karapetyon (Garvey 77')
SOW 2-1 September 1 GK - Campos D - Fraser® D - Salcedo D - Vanney D - Semidi M - Wilson (Jones 46' 7) M - Ondfo M - Garney (Jones 46') F - Karapelyan (Jara 83') F - Razav vs. Dellos W 2-1 September 22 GK - Campos D - Calichnam® D - Vanney D - Noamouz D - Salcedo M - Armos M - Wilson (Karapetyan 46')	SOL 1-0 September 5 GK - Campos D - Semioli D - Fraser D - Calichman® D - Vanney M - Salco Amas 46') M - Jones F - Karapetyon (Garvey 77')
SOW 2-1 September 1 GK - Campos D - Fraser® D - Salcedo D - Vanney D - Semioli M - Wilson (Jones 46' 7) M - Onafro M - Garvey M - Armas (Cienfuegos 46') F - Karapetyan (Jara 83') F - Razov vs. Dallas W 2-1 September 22 GK - Campos D - Calichman® D - Vanney D - Solcedo M - Armas M - Wilson (Karapetyan 46') M - Jara (Onaffo 46')	SOL 1-0 September 5 GK - Campos D - Semioli D - Fraser D - Calichman® D - Vanney M - Salco Amas 46') M - Jones F - Karapetyon (Garvey 77')
SOW 2-1 September 1 6K - Compos D - Froser® D - Salcedo D - Salcedo D - Salcedo D - Wilson (Jones 46 7) M - Onaflo M - Garvey M - Armas (Cienfuegos 46) F - Karopetyan (Jara 83) F - Razov vs. Dellas W 2.1 September 22 6K - Campos D - Calichnom® D - Vanney D - Noomouz D - Salcedo M - Armas M - Wilson (Karapetyan 46) M - Jara (Onaflo 46)	SOL 1-0 September 5 GK - Campos D - Semioli D - Fraser D - Calichman® D - Vanney M - Salco Amas 46') M - Jones F - Karapetyon (Garvey 77')
SOW 2-1 September 1 GK - Campos D - Fraser® D - Salcedo D - Vanney D - Semioli M - Wilson (Jones 46' 7) M - Onafro M - Garvey M - Armas (Cienfuegos 46') F - Karapetyan (Jara 83') F - Razov vs. Dallas W 2-1 September 22 GK - Campos D - Calichman® D - Vanney D - Solcedo M - Armas M - Wilson (Karapetyan 46') M - Jara (Onaffo 46')	SOL 1-0 September 5 GK - Campos D - Semioli D - Fraser D - Calichman® D - Vanney M - Salco Amas 46') M - Jones F - Karapetyon (Garvey 77')

	vs. D.C. United W 3-1 May 5	at San Jose
	W 3-1 May 5	at San Jose W 2-1 May 12
	GK – Campos	GK – Campos
	GK – Campos D – Semioli D – Calichman©	D - Fraser
	D - Calichman®	D - Calichman©
	D – Fraser D – Motajo	D – Motajo D – Semioli
	M – Noamouz (Salcedo 46' 2, Vanney 80')	D - Motajo D - Semioli M - Noamouz (Vanney 62' 1)
	M – Armas	M = Cientuegos
	M – Cienfuegos M – Jones	M – Salcedo (Wilson 76')
	M – Jones	M – Jones
	F – Hurtado 1	F – Karapetyan (Shue 76') F – Hurtado 2
	F – Vasquez 2 (Garvey 74')	F – Hurtado Z
	at New England	at MatraStava
	at New England SOW 3-2 June 6 GK – Campos	at MetroStars W 4-0 June 9 GK – Campos
	GK – Campos	GK - Campos
	D – Fraser	D = Calichman©
	D – Motaio	D - Motajo D - Semioli
	D – Calichman©	D – Semioli
	D - Calichmone D - Semioli 1 M - Vanney M - Salcedo (Wilson 71') M - Cienfuegos M - Jones 2	D - Sernioli D - Salcedo M - Vanney M - Wilson
	M - Vanney M - Saleada (Wilson 71')	M – vanney
	M = Cienfuegos	M – Cienfuegos M – Jara (Shue 56')
	M – Jones 2	M – Jara (Shue 56')
	F - Karapetyan (Jara 61')	F – Karapetyan (Razov 53' 1) F – Hurtado 5, 6, 7
	F – Hurtado	F – Hurtado 5, 6, 7
	vs. New England	at Kansas City
	L 0-1 July 4 GK – Campos	L 1-3 July 6 GK – Campos
	D - Calichman®	D - Calichman©
	D – Calichman© D – Fraser	D = Fraser
	D - raser D - Semioli D - Vanney M - Wilson (Motaja 75) M - Salcedo (Jara 67) M - Cienfuegos	D – Fraser D – Motajo (Kramer 77') D – Semioli 2
	D - Vanney	D – Semioli 2
	M – Wilson (Motajo 75')	M – Vanney M – Wilson (Salcedo 46') M – Cienfuegos
	M – Salcedo (Jara 67')	M – Wilson (Salcedo 46')
	M – Cientuegos	M – Cientuegos
74h	M – Jones	M – Jones
er 76')	M – Jones F – Karapetyan (Kramer 63') F – Vasquez	F – Karapetyan (Jara 62') F – Vasquez
	1 - rasquez	1 - rusquez
	at Colorado	vs. Columbus
	SOW 3-2 August 1	SOL 1-2 August 4
	at Colorado SOW 3-2 August 1 GK – Kramer D – Salcedo	GK – Campos D – Salcedo
	D - Salcedo	D – Salcedo
	D – Semioli	D – Fraser D – Calichman© (Jara 46')
	D = Vanney (Jara 80')	D = Semioli
	D – Graser© D – Vanney (Jara 80') M – Wilson (Motajo 46') M – Armas M – Cienfuegos	D – Semioli M – Vanney
	M – Armas	M – Armas M – Cienfuegos 5
	M – Cienfuegos	M – Cienfuegos 5
	M – Jones	M – Jones
	F – Karapetyan 5 (Vasquez 70')	F – Karapetyan (Kramer 64')
	F – Hurtado 13	F – Hurtado
	vs. Kansas Citv	vs. Dallas
	SOL 1-2 August 21	L 2-3 August 25
	vs. Kansas City SOL 1-2 August 21 GK – Campos	vs. Dallas L 2-3 August 25 GK – Campos
	D - Calichman©	D – Fraser D – Salcedo (Jara 57')
	D - Calichman© D - Semioli D - Onalfo (Garvey 55')	D – Salcedo (Jara 57') D – Vanney
	M Armos (Java 80')	M Onelfo
	M – Armas (Jara 80') M – Wilson	M – Ondilo M – Armas
	M – Cientuegos	M – Onalfo M – Armas M – Cienfuegos
	M – Jones	M = lones
	F – Karapetyan (Vanney 72')	F - Vasquez (Garvey 77')
	F – Hurtado 16	F - Hurtado 17, 18
	at MetroStars	vs. San Jose
	L 1-3 September 10	W 4-2 September 15
	L 1-3 September 10 GK – Kramer	GK – Kramer
	D - Onalfo (Samioli 46')	GK – Kramer D – Calichman©
	D - Calichman© D - Vanney 3 D - Motajo (Jara 61')	D – Onalfo D – Vanney D – Noamouz
	D – Vanney 3	D – Vanney
	D – Motajo (Jara 61')	D – Noamouz
		M – Armas 1
	M – Salcedo M – Garvey	M – Cienfuegos M – Salcedo
	M - Karanatyan	M - Jones
	M - Karanatyan	M – Jones
	M – Garvey M – Karapetyan F – Vasquez F – Hurtado	M – Jones F – Karapetyan 6 (Jara 61') F – Hurtado 19, 20











Attendance: 69,255 Shots Saves Fouls 9 6 10 Offsides Corners

LA Galaxy 2 at D.C. United 1 April 20, 1996 at RFK Stadium Scoring – LA – Cienfuegos (Penalty Kick) 21', Salcedo (Vasquez) 72', DC – Diaz Arce (Medved, Williams) 7' Attendance: 35,032

Shots Saves Fouls 10 3 20

LA Galaxy 2 vs. San Jose Clash 1 April 28, 1996 at Rose Bowl

Scoring – LA – Vasquez (Jones) 26', Cienfuegos (Unassisted) 44'; SJ – Bravo (Wynalda) 77' Referee: Kevin Stott Attendance: 40,347

Shots Saves Fouls 12 5 12 Offsides Corners

LA Galaxy 3 vs. D.C. United 1 May 5, 1996 at Rose Bowl

Scoring – LA – Vasquez (Cienfuegos, Semioli) 42', Hurtado (Salcedo 53'), Salcedo (Unassisted) 71' DC - Rammel (Kalderman) 28'

Referee: Arturo Angeles Attendance: 20,471

Shots Saves Fouls 13 Offsides Corners

LA Galaxy 2 at San Jose Clash 1 May 12, 1996 at Spartan Stadium

Scoring - LA - Hurtado (Semioli, Karapetyan) 9', Vanney (Unassisted) 82'; SJ - Bravo (Gutierrez) 75' Referee: Rich Grady

Attendance: 31,728

Shots Saves Fouls Offsides SI

LA Galaxy 2 vs. Kansas City Wizards 0 May 19, 1996 at Rose Bowl Scoring – LA – Cienfuegos (Unassisted) 23', Hurtado (Cienfuegos) 86'; KC - None

Referee: Frank Gorog Attendance: 25,231

Shots Saves Fouls 13 5 15 Offsides Corners

LA Galaxy 3 vs. Columbus Crew 2

May 26, 1996 at Rose Bowl Scoring – LA – Karapetyan (Hurtado) 29', Karapetyan (Hurtado) 50', Hurtado (Motajo) 68' CLB - Marino (Paz) 24', Marino (Thompson) 51 Referee: Tim Weyland

Attendance: 15,231

Shots Saves Fouls Offsides Corners CLB LA 13 20 5

LA Galaxy 2 at Tampa Bay Mutiny 1

June 1, 1996 at Houlihan's Stadium Scoring - LA - Jara (Jones) 30', Karapetyan (Cienfuegos) 59'; TB - Lassiter (Unassisted) 35' Referee: Raul Dominguez

Attendance: 19,717 Shots Sa Saves 2 Fouls 11 Offsides 18 LA TB

LA Galaxy 3 at New England Revolution 2 (SO)
June 6, 1996 at Foxboro Stadium
Scoring – LA – Jones (Unassisted) 39', Semioli (Unassisted)
86'; NE – Naveda (Welton) 72', Burns (Unassisted) 78' Referee: Esse Baharmast Attendance: 12,249

Shots Saves Fouls Offsides Corners NE

LA Galaxy 4 at MetroStars 0
June 9, 1996 at Giants Stadium
Scoring – LA –Hurtado (Jara) 14', Hurtado (Jara) 26' Hurtado (Penalty Kick) 81', Razov (Hurtado, Shue) 86'

Attendance: 53,250

Shots Saves Fouls 18 5 17 MET

LA Galaxy 3 vs. Tampa Bay Mutiny 2 (SO) June 16, 1996 at Rose Bowl Scoring – LA – Hurtado (Jara) 40', Fraser (Cienfuegos) 85' TB – Galderisi (Lassiter) 11', Lassiter (Valderrama) 46' Referee: Joshua Patlak Attendance: 92.216

Shots Saves Fouls 10 Offsides Corners

LA Galaxy 3 vs. Colorado Rapids 1 June 26, 1996 at Rose Bowl

Scoring – LA – Hurtado (Unassisted) 21', Hurtado (Karapetyan) 31', Hurtado (Cienfuegos) 89'; **COL** – Bartlett (Rodriguez) 4'

Referee: Arturo Angeles Attendance: 21,280

Shots Saves Fouls 12 Offsides Corners COL

LA Galaxy 1 at Colorado Rapids 2 June 30, 1996 at Mile High Stadium

Scoring – LA – Wilson (Cienfuegos) 78'; COL – Wegerle (Unassisted) 23', Bartlett (Wegerle) 56' Referee: Zimmerman Boulos

Attendance: 15,711

Shots Saves Fouls Offsides Corners COL

LA Galaxy 0 vs. New England Revolution 1 July 4, 1996 at Rose Bowl

Scoring - LA - None; NE - Kerr (Sawatzky, Welton) 24' Referee: Frank Gorog Attendance: 62,703

Shots Fouls 20 Offsides Corners Saves

LA Galaxy 1 at Kansas City Wizards 3 July 6, 1996 at Arrowhead Stadium

Scoring - LA - Semioli (Jara) 84'; KC - Uderitz (Gutierrez) 3', Preki (Unassisted) 56', Takawira (Bowers) 85' Referee: Kevin Stott

Shots Saves Fouls Offsides 16 10 KC 21 12

LA Galaxy 2 at Dallas Burn 5 July 17, 1996 at Cotton Bowl

Scoring – LA – Hurtado (Unassisted) 66', Jones (Karapetyan) 70'; DĂL – Kreis (Alvarez) 23', Isben (Elliott) 28', Kreis (Eck) 47', Haynes (Unassisted) 69', Elliott (Alvarez, Eck) 83' Referee: Rich Grady Attendance: 17,665

Shots Saves 5 Fouls 17 Offsides Corners 18

LA Galaxy 3 vs. MetroStars 0 July 21, 1996 at Rose Bowl Scoring – LA – Vanney (Jones, Vasquez) 22', Karapetyan (Cienfuegos) 65', Cienfuegos (Armas) 71' MET – None

Referee: Tim Weyland Attendance: 17,137

Shots Saves Fouls 6 7 12 Offsides Corners

LA Galaxy 3 at Tampa Bay Mutiny 4 July 27, 1996 at Houlihan's Stadium

Scoring - LA - Jones (Hurtado) 32', Jones (Hurtado) 60', Jones (Karapetyan, Cienfuegos) 68' TB – Kooiman (Valderrama) 5', Galderisi (Vasquez, Kooiman) 6',

Valderrama (Penalty Kick) 73', Valderrama (Penalty Kick) 75') Referee: Joshua Patlak

Attendance: 13,131 Shots Saves Fouls Offsides Corners

LA Galaxy 3 at Colorado Rapids 2 (SO) August 1, 1996 at Mile High Stadium

Scoring - LA - Hurtado (Cienfuegos) 25', Karapetyan (Unassisted) 53'

COL – Harbor (Bartlett, C. Henderson) 9', Balboa (Bartlett) 50' Referee: Brian Hall

Attendance: 9,310

Shots Saves Fouls Offsides Corners

LA Galaxy 1 vs. Columbus Crew 1

August 4, 1996 at Rose Bowl Scoring – LA – Cienfuegos (Penalty Kick) 70'
CLB – Paz (Marino) 87'

Referee: Frank Gorog Attendance: 15,089

Shots

LA Galaxy 1 vs. New England Revolution 0 August 8, 1996 at Rose Bowl

Scoring - LA - Hurtado (Jones) 80' NE - None

Referee: Esse Baharmast

Attendance: 10,251 Shots Saves

Fouls 13 Offsides Corners NF

LA Galaxy 2 at Kansas City Wizards 3 (SO) August 11, 1996 at Arrowhead Stadium Scoring – LA – Semioli (Calichman) 54', Jara (Unassisted) 87' KC – Preki (Penalty Kick) 13', Chung (Wright) 63' Referee: Tim Weyland

Attendance: 13,362

Shots Saves 10 5 Fouls Offsides Corners 15

LA Galaxy 1 at D.C. United 2 August 18, 1996 at RFK Stadium

Scoring - LA - Hurtado (Unassisted) 77' DC - Harkes (Etcheverry) 3', Pope (Etcheverry) 56'

Referee: Esse Baharmast Attendance: 24,536

Shots Saves Fouls Offsides Corners 13 12

LA Galaxy 1 vs. Kansas City Wizards 2 (SO) August 21, 1996 at Rose Bowl

Scoring - LA - Hurtado (Penalty Kick) 24' KC – Chung (Unassisted) 24'

Referee: Rich Grady Attendance: 13,073

Shots Offsides Corners Saves Fouls 12 13

LA Galaxy 2 vs. Dallas Burn 3 August 25, 1996 at Rose Bowl Scoring – LA – Hurtado (Vanney) 53', Hurtado (Noamouz) 80'; DAL – Sonora (Eck) 23', Kreis (Unassisted) 32', Washington (Haynes, Elliott) 76' Referee: Kevin Terry Attendance: 19,279

Shots Saves Fouls 10 4 15 Offsides Corners

LA Galaxy 0 at Columbus Crew 2 August 28, 1996 at Ohio Stadium

oring - LA - None

CLB - Caligiuri (Warzycha) 9', McBride (Warzycha) 72' Referee: Ruben Rodhas

Attendance: 16,747

Shots Saves Offsides CLB

LA Galaxy 2 at San Jose Clash 1 (SO) September 1, 1996 at Spartan Stadium Scoring – LA – Jones (Karapetyan) 53' SJ - Espinoza (Wynalda, Doyle) 26

Referee: Zimmerman Boulos

Attendance: 26,184
Shots Saves Fouls
LA 10 5 27 Offsides

LA Galaxy 0 vs. Colorado Rapids 1 (SO) September 5, 1996 at Rose Bowl

Scoring - LA - None; COL - None

Referee: Kevin Stott Attendance: 8,561

Shots Saves Fouls Offsides Corners

LA Galaxy 1 at MetroStars 3
September 10, 1996 at Giants Stadium
Scoring – LA – Vanney (Unassisted) 60; MET – Joseph (Ramos, Wood) 23', Joseph (Ramos) 35', De Avila (Unassisted) 56'

Referee: Esse Baharmast Attendance: 19,111

Shots Saves Fouls Offsides Corners MET

LA Galaxy 4 vs. San Jose Clash 2 September 15, 1996 at Rose Bowl Scoring – LA – Karapetyan (Hurtado, Onalfo) 12', Armas (Noamouz, Karapetyan) 32', Hurtado (Unassisted) 78', Hurtado (Unassisted) 83'

SJ – Bravo (Unassisted) 69', Wynalda (Penalty Kick) 86' Referee: Arturo Angeles Attendance: 14,179

Shots Saves Offsides Corners Fouls 23 14

LA Galaxy 2 at Dallas Burn 1

September 19, 1996 at Cotton Bowl Scoring – LA – Hurtado (Cienfuegos) 11', Vanney (Cienfuegos) 48'; DAL - Sanchez (Unassisted) 23' Referee: Ali Saheli Attendance: 12,569

Shots Saves Fouls Offsides 18 22 DAL 15 11 14

LA Galaxy 2 vs. Dallas Burn 1 September 22, 1996 at Rose Bowl

Scoring – LA – Noamouz (Unassisted) 76', Garvey (Campos) 82'; DAL - Eck (Elliott) 89' Referee: Joshua Patlak

Attendance: 18,347 Shots Saves DAL 22

Offsides Fouls 12





ALL-TIME TRANSACTIONS



	1994
L. 15 1004	
June 15, 1994 November 16, 1994	MLS selected Los Angeles as one of its first cities to place a franchise. MLS announced that Los Angeles Soccer Partners , headed by investor Marc Rapaport had been selected as an MLS charter investor and team operator.
November 16, 1994	Named Danny L. Villanueva the club's first President and General Manager.
	1995 ISS ISS ISS ISS ISS ISS ISS ISS ISS IS
June 6, 1995	Mexican National Team goalkeeper Jorge Campos became the first international player signed by MLS and subsequently assigned to the Galaxy.
October 8, 1995	Rose Bowl selected as site for MLS team in Los Angeles.
October 17, 1995 November 29, 1995	MLS unveiled the uniforms, logos, and colors for all 10 teams. Named Lothar Osiander the Galaxy's first head coach.
December 8, 1995	Named Octavio Zambrano assistant coach.
December 8, 1995	Dan Calichman became second player assigned to Galaxy.
	1996
January 10, 1996	Named Ivan Pierra the club's head athletic trainer.
February 5, 1996	Salvadoran midfielder Mauricio Cienfuegos and Ecuadorian forward Eduardo Hurtado became the third and fourth players assigned to the Galaxy.
February 6-7, 1996	Galaxy selected 16 players in the inaugural MLS Player Draft held at the Hotel Intercontinental in New York City. The Galaxy drafted defender Robin Fraser, goalkeeper David Kramer, midfielder
	Jorge Salcedo, forward John Garvey, defender Mark Semioli, forward Joey Kirk,
	forward Harut Karapetyan, defender Curt Onalfo, defender Manny Motajo, midfielder Joey Lenoetti,
	midfielder John O'Brien, forward Adan Villalvazo, midfielder Brad Wilson, midfielder David Beall, forward Garfield Shaw, and midfielder Carlos Jaguande.
March 6, 1996	United States National Team midfielder Cobi Jones became the fifth player assigned to the Galaxy.
March 25, 1996	Waived forwards Chugger Adair and Adan Villalvazo; midfielders David Beal, Carlos Jaguande and
	Joey Leonetti; and defender David Vaudreuil to reduce roster to 22.
April 16, 1996	Waived midfielder John O'Brien and forwards Garfield Shaw and Ante Razov. Midfielders Greg Vanney and Guillermo Jara designated as developmental players. Midfielder Andrew Shue added to
	roster as a local option.
May 4, 1996	Waived forward Joey Kirk.
May 18, 1996	Signed forward Ante Razov.
July 8, 1996	Signed goalkeeper John Pascarella to replace goalkeeper Jorge Campos who was called to the Mexican Olympic Team.
September 20, 1996	Designated goalkeeper John Pascarella to practice squad.
November 8, 1996	Acquired midfielder Felipe Rodriguez from the Colorado Rapids for a future consideration.
November 8, 1996	Waived defenders Curt Onalfo and Manny Motajo.
	1997
February 1, 1997	Traded defender Jorge Salcedo to the Colorado Rapids in exchange for the first pick in the 1997 MLS Supplemental Draft.
February 1-2, 1997	Galaxy selected seven players in the MLS College and Supplemental Drafts held in Ft. Lauderdale,
	Fla. The Galaxy selected midfielder Danny Peña as the first player taken in the MLS Supplemental Draft. In addition to Peña, the Galaxy chose forward Brian Taylor , forward John Jones and defender
	Travis Rinker. Galaxy selected midfielder Steve Jolley, midfielder Shawn Boney and
F-110 1007	goalkeeper Kevin Hartman in the MLS College Draft.
February 10, 1997 February 23, 1997	Guatemalan National Team midfielder Martin Machon assigned to the Galaxy. Named Tony Segura goalkeeping coach.
February 24, 1997	Waived midfielder Shawn Boney and defender Travis Rinker.
February 26, 1997	Waived forwards John Garvey and Jose Vasquez, and midfielder Felipe Rodriguez.
March 10, 1997	Acquired forward Welton from the New England Revolution in exchange for the Galaxy's first round
	pick in the 1998 MLS Draft.
March 23, 1997	Defender Paul Caligiuri assigned to the Galaxy.
May 31, 1997 June 5, 1997	Waived goalkeeper David Kramer. Forward Jose Botello signed with MLS's Project 40 and was subsequently assigned to the Galaxy
June 3, 1777	from the Orange County Zodiac (A-League).
June 5, 1997	Re-signed goalkeeper David Kramer.
June 9, 1997	Waived goalkeeper David Kramer.
June 10, 1997	Relieved Head Coach Lothar Osiander of his coaching duties.
June 16, 1997	Named Assistant Coach Octavio Zambrano interim head coach. Activated defender Paul Caligiuri.
June 16, 1997 June 16, 1997	Activated defender Mark Semioli to the MetroStars in exchange for a second-round draft pick in the
20 10, 1777	1998 MLS Supplemental Draft.
June 17, 1997	Placed defender Steve Jolley on injured reserve.
June 24, 1997	Released defender Arash Noamouz.

Released midfielders John Jones and Brad Wilson, and forward Ante Razov.

July 1, 1997	Signed midfielder Gerardo Laterza from the Orange County Zodiac (A-League).
July 3, 1997	Signed defender Peter Lak from the Orange County Zodiac (A-League).
August 6, 1997	Signed defender Ezra Hendrickson off waivers from the MetroStars.
September 1, 1997	Waived defender Peter Lak.
November 6, 1997	Chicago Fire acquired defender Danny Peña and goalkeeper Kevin Hartman in the 1998 MLS
November 17, 1997	Expansion Draft. Named Octavio Zambrano head coach.
11010111001 17, 1777	
	I998
January 15, 1998	Named Jim Liston the team's strength and conditioning coach.
January 19, 1998	Named Zak Abdel goalkeeping coach.
January 26, 1998 January 27, 1998	Named Ralph Perez assistant coach.
January 27, 1990	Acquired defender Danny Peña , goalkeeper Kevin Hartman and an allocated player to be named later from Chicago in exchange for midfielder Chris Armas and goalkeeper Jorge Campos .
February 1, 1998	Galaxy selected seven players in the MLS College and Supplemental Drafts held in Ft. Lauderdale, Fla. The Galaxy selected midfielders Clint Mathis and Daniel Hernandez, goalkeeper Matt Reis and defender Joe Franchino in the College Draft. Los Angeles also selected midfielders Cesar Alvarado
	and Marco Ferruzzi and forward Amos Magee in the Supplemental Draft.
March 2, 1998	Waived midfielders Cesar Alvarado and Marco Ferruzzi and forward Amos Magee.
March 31, 1998 April 2, 1998	Waived midfielders Guillermo Jara and Gerardo Laterza. Acquired midfielder Wellington Sanchez from the MetroStars in exchange for forward Eduardo
April 2, 1990	Hurtado.
May 7, 1998	Placed defender Dan Calichman on the injured list.
May 27, 1998	Mexican National Team forward Carlos Hermosillo allocated to Los Angeles.
June 16, 1998	Released forward David Quesada.
July 24, 1998	Loaned midfielder Wellington Sanchez to Monarcas Morelia of the Mexican First Division.
August 7, 1998	Acquired forward Lawrence Lozzano from the San Jose Clash in exchange for forward Harut Karapetyan.
August 13, 1998	Received midfielder Wellington Sanchez from Monarcas Morelia of the Mexican First Division for the remainder of the season.
October 23, 1998	Announced that the Los Angeles Galaxy had been purchased by the Anschutz Corporation from the Los Angeles Soccer Partners L.P.
October 23, 1998	Named Tim Leiweke president of the Galaxy.
December 2, 1998	Loaned midfielder Martin Machon to Santos Laguna of the Mexican First Division.
	1000
January 4, 1999	Acquired New England Revolution's 1999 second-round draft pick (13th overall) in the College Draft
Juliuary 4, 1999	and first-round pick (1st overall) in the Supplemental Draft in exchange for defender Dan Calichman .
February 7, 1999	Galaxy selected six players in the MLS College and Supplemental Drafts held in Ft. Lauderdale, Fla. The Galaxy picked defender Tony Soto, forward Seth George, and midfielder Sam Franklin in the College Draft. Los Angeles also selected defender Gabe Eastman, defender Orlando Perez and
February 18, 1999	midfielder John Jones in the Supplemental Draft. Acquired midfielder Zak Ibsen from the Chicago Fire in exchange for the Galaxy's second round
rebludiy 10, 1777	selection in the 2001 College Draft.
February 19, 1999	Announced that the club has entered a letter of intent regarding a three-year agreement with KTNQ Radio (1020 AM) to broadcast Galaxy games in Spanish.
February 25, 1999	Announced that the club has entered a letter of intent regarding a one-year agreement with KRLA Radio (1110 AM) to broadcast Galaxy games in English. KRLA becomes the Galaxy's first English radio broadcast partner.
February 27, 1999	Seventeen-year-old Ecuadorian midfielder Jaime Caicedo Estupiñan allocated to the Galaxy. Waived defender Orlando Perez and midfielder John Jones.
March 1, 1999	Named Sergio del Prado as the club's general manager.
March 9, 1999	Re-signed midfielder John Jones.
March 9, 1999	Forward Marvin Quijano signed with U.S. Project-40 from Rio Hondo Community College and was re-assigned to the Galaxy.
March 26, 1999	Announced that the club and Telemundo's KYEA-TY Channel 52 reached an agreement to televise four games during the 1999 MLS season, marking the first local Spanish television deal in MLS history.
April 1, 1999	Waived forward Jose Vasquez.
April 22, 1999	Relieved Octavio Zambrano of his duties as head coach and named U.S. Under-20 National Team and UCLA coach Sigi Schmid as the club's new head coach.
May 19, 1999	Released Ecuadorian midfielder Jaime Caicedo Estupiñan.
May 22, 1999	Signed New Zealand National Team midfielder and former Stanford University All-American Simon
l 1 1000	Elliott.
June 1, 1999	Acquired Costa Rican midfielder Roy Myers from the MetroStars in exchange for Brazilian forward Welton .
June 10, 1999	Released forward Lawrence Lozzano in order to make room on the roster for the return of forward Carlos Hermosillo , who completed his commitments with Necaxa of the Mexican First Division.
June 11, 1999	Signed the team's second round (13th overall) College Draft pick Seth Georg e. Galaxy released defender Tony Soto to make room for George on 20-man roster.
A	MIS assigned LLS Project 40 player DeMarcus Pagelov to the Calany as the club's third Project 40

MLS assigned U.S. Project-40 player **DaMarcus Beasley** to the Galaxy as the club's third Project-40

August 11, 1999

June 30, 1997





	player. The 17-year-old midfielder originally signed with Project-40 on March 16.	A	Called up Seattle Sounders forward Jason Farrell for match vs. Colorado on September 1.
4 . 12 1000	· , , , , , , , , , , , , , , , , , , ,	August 31, 2001	
August 13, 1999	Acquired midfielder Jorge Salcedo from the Tampa Bay Mutiny in exchange for midfielder Daniel Hernandez.	November 26, 2001	Mutually agreed to end their relationship with striker Luis Hernandez. Hernandez had one year remaining on a three-year contract.
September 2, 1999	Called up goalkeeper Jim Welch from U.S. Project-40 after Matt Reis was sidelined due to an		remaining on a timee-year contract.
September 2, 1999	abdominal strain.		2002
September 24, 1999	Called up goalkeeper Mike Littman. Released Jim Welch.	January 11, 2002	Selected Miami Fusion defender Tyrone Marshall (9th overall) in the 2002 MLS Allocation and
October 6, 1999	Signed goalkeeper Bill May from the Seattle Sounders. Released goalkeeper Mike Littman.	January 11, 2002	Dispersal Draft.
October 16, 1999	Signed goalkeeper David Winner off waivers. Released goalkeeper Bill May.	January 11, 2002	Acquired Chris Albright and a second-round pick (24th overall) in the 2002 MLS SuperDraft from
November 24, 1999	Waived forward Jose Botello, defender Gabe Eastman and midfielder John Jones.	January 11, 2002	D.C. United, in exchange for the Galaxy's first selection in the 2002 SuperDraft and a conditional
November 24, 1999	Walved forward Jose Botello, defender Gube Eustman and midnelder John Jones.		pick in the 2003 SuperDraft.
	2000	January 14, 2002	Named Doug Hamilton Vice President and General Manager.
February 6, 2000	Acquired the Chicago Fire's first round draft picks in 2000 and 2001 in exchange for Project-40	February 5, 2002	Acquired Guatemalan striker Carlos Ruiz as a 2002 Discovery player.
1 ebituary 0, 2000	midfielder DaMarcus Beasley.	February 10, 2002	Selected eight players in the 2002 MLS SuperDraft held in Orlando, Fla. The Galaxy selected
February 6, 2000	Selected seven players in the first-ever MLS SuperDraft held in Ft. Lauderdale, Fla. The Galaxy picked		midfielder Hermir Neibles, goalkeeper Bryheem Hancock, forward Gavin Glinton, forward Alejandro
	defender Danny Califf, midfielder Sasha Victorine, midfielder Peter Vagenas, midfielder Jose Retiz,		Moreno, defender Corey Gibbs, midfielder Noah Delgado, midfielder Lawrence Smalls and forward
	forward Josh Henderson, forward Tomas Serna and defender Ali John Utush in the SuperDraft.		Ishmael Mintah.
February 22, 2000	Waived forward Josh Henderson.	February 13, 2002	Waived forward Brian Ching.
March 10, 2000	Sigi Schmid added the title of Vice President of Soccer Operations.	February 14, 2002	Acquired forward Eric Wynalda off waivers, after being released by the Chicago Fire.
March 16, 2000	Acquired defender Adam Frye off MLS waivers, after being released by the San Jose Earthquakes.	March 7, 2002	Waived midfielder Marvin Quijano.
March 17, 2000	Waived midfielder Jose Retiz, forward Tomas Serna and defender Ali John Utush.	March 15, 2002	Waived midfielder Noah Delgado, goalkeeper Bryheem Hancock and midfielder Lawrence Smalls.
April 25, 2000	Acquired Haitian National Team and Florida International University forward Sebastien Vorbe as a	April 20, 2002	Acquired midfielder Winston Griffiths from the MetroStars in exchange for a conditional SuperDraft
	2000 Discovery Player.		pick.
May 11, 2000	Mexican National Team forward Luis Hernandez was allocated to the Galaxy. In order to obtain the	July 12, 2002	Midfielder Simon Elliott and defender Ezra Hendrickson signed new deals with Major League Soccer.
	allocation, the team agreed to make midfielder Clint Mathis and defender Joe Franchino available to	July 25, 2002	Waived midfielder Winston Griffiths.
	all 12 teams for a special MLS Draft. The pair was subsequently drafted by the MetroStars and New	August 12, 2002	Named forward McKinley Tennyson as a Developmental Replacement Player for the injured
14 10 2000	England Revolution, respectively.	. 15 2002	Isaias Bardales Jr.
May 19, 2000	Acquired midfielder Brian Kelly from the MetroStars in exchange for Costa Rican midfielder	August 15, 2002	Claimed forward Henry Zambrano in the MLS Waiver Draft.
May 27, 2000	Roy Myers.	August 15, 2002	Traded forward Henry Zambrano to D.C. United in exchange for the return of a conditional 2003
June 11, 2000	Signed former SMU midfielder Ivan Polic as a 2000 Discovery Player.	August 23, 2002	SuperDraft pick from the Chris Albright trade on 1/11/02. Added forward Alejandro Moreno to 18-man roster as a transitional international.
June 30, 2000	Named Tim Luce as club's General Manager and Vice President of Business Operations. Called up goalkeeper Tom Tate from the San Diego Flash (A-League). Goalkeeper Kevin Hartman was	September 19, 2002	Signed forward Herculez Gomez as a developmental player.
June 30, 2000	unavailable after attending his sister's wedding in Palos Verdes, California.	November 4, 2002	Signed defender Hong Myung Bo.
July 21, 2000	Called up goalkeeper Russell Payne from the Boston Bulldogs (A-League). Goalkeeper Kevin		
July 21, 2000	Hartman suffered a slight tear of his medial meniscus in his left knee making him unavailable.	November 5, 2002	Waived defender Craig Waibel.
August 11, 2000	Called up goalkeeper Peter Van Deven from the Orange County Wave (A-League). Van Deven		2003
, lagast , 2000	replaced goalkeeper Russell Payne, who was released.	17 2002	Traded goalkeeper Matt Reis to the New England Revolution in exchange for the 19th overall pick in
August 15, 2000	Released backup goalkeeper Peter Van Deven as goalkeeper Kevin Hartman returned from injury to	January 17, 2003	the 2003 MLS SuperDraft, and the rights to midfielder Alex Pineda Chacon.
.,	the Galaxy's roster.	January 17, 2003	Traded the 10th overall selection in the 2003 MLS SuperDraft to the Dallas Burn in exchange for the
November 1, 2000	Waived veteran defender Jorge Salcedo and forward Seth George.	January 17, 2003	12th and 55th overall selections. Traded the 12th overall selection to the MetroStars in exchange for
			their natural first round pick in 2004.
	2001	January 17, 2003	Acquired the 16th overall pick in the 2003 MLS SuperDraft, from the San Jose Earthquakes in
January 11, 2001	Called up midfielder Kevin Legg, forward Sheldon Thomas and defender Craig Waibel for the 2000	, ·	exchange for forward Brian Mullan .
	CONCACAF Champions' Cup.	January 17, 2003	Traded the 60th overall selection in the 2003 MLS SuperDraft to the Kansas City Wizards in
January 15, 2001	Signed defender Greg Vanney and midfielder Cobi Jones to short-term contracts with MLS through		exchange for their natural sixth-round pick in 2004.
	the CONCACAF Champions' Cup.	January 17, 2003	Selected seven players in the 2003 MLS SuperDraft held in Kansas City, Mo. Galaxy selected mid-
January 16, 2001	Signed former U.S. National Team and Kansas City Wizards defender Alexi Lalas as a Discovery		fielder Guillermo Gonzalez, defender Scot Thompson, forward Arturo Torres, defender Ricky Lewis,
	player. Lalas retired following the season and spent 2000 working as a broadcaster for ESPN and		forward Hamid Mehreioskouei, midfielder Jimmy Frazelle and
F-11 2001	Not.	1	goalkeeper Joe Barton.
February 1, 2001	Re-signed defender Greg Vanney, one of four original members left with the club.	January 31, 2003	Signed forward Alex Pineda Chacon.
February 4, 2001	Traded midfielder Zak Ibsen to the San Jose Earthquakes in exchange for the 16th overall pick in the 2001 MLS SuperDraft.	March 13, 2003	Signed defender Scot Thompson and goalkeeper Dan Popik.
February 5, 2001	Selected seven players in the 2001 MLS SuperDraft held in Davie, Fla. The Galaxy selected midfielder	March 28, 2003 April 1, 2003	Signed head coach Sigi Schmid to a multi-year contract extension. Signed midfielder Jose Retiz and re-signed midfielder Jesus Ochoa and forward Herculez Gomez as
. cordary 3, 2001	Brian Mullan, forward Isaias Bardales Jr., forward Brian Ching, midfielder Robert Russell, midfielder	Арііі 1, 2003	Developmental Players.
	Brent Rahim, midfielder Alex Bengard and defender Mike Potempa.	May 28, 2003	Signed deal with LA 36-TV cable channel to re-broadcast the Galaxy's 2003 Peace Cup matches in
March 5, 2001	Waived midfielder Ivan Polic and forward Sebastien Vorbe.	May 20, 2003	Los Angeles.
March 17, 2001	Major League Soccer re-signed Cobi Jones to return for sixth season with the Galaxy.	July 11, 2003	Acquired defender Ryan Suarez and midfielders Paul Broome and Antonio Martinez from the Dallas
March 26, 2001	Waived defender Mike Potempa, while midfielder Alex Bengard returned to college but his MLS rights	, · · · , =	Burn in exchange for defender Ezra Hendrickson, forward Gavin Glinton and future draft picks.
,	remained protected by the club.	July 11, 2003	Waived midfielder Jose Retiz.
April 2, 2001	Traded defender Robin Fraser to the Colorado Rapids for three future second round draft picks.	July 31, 2003	Traded forward Alex Pineda Chacon to Columbus Crew in exchange for a conditional pick in the
April 6, 2001	Re-signed Danny Califf to a new multi-year deal.		2004 MLS SuperDraft.
April 7, 2001	Signed midfielder Alex Bengard.	August 8, 2003	Acquired forward Diego Serna from New England Revolution in exchange for two future conditional
May 4, 2001	Signed defender Craig Waibel as a 2001 Discovery player and in order to make room on the		draft picks.
	roster, waived midfielder Brian Kelly.	October 24, 2003	Signed goalkeeper Kevin Hartman to a multi-year contract extension.
May 18, 2001	Waived midfielder Alex Bengard in order to make room on the roster for Luis Hernandez, who		7004
	returned after finishing the season with Club America.		2004
July 20, 2001	Traded veteran midfielder Danny Peña to the Tampa Bay Mutiny for a conditional 2003 third round	January 1, 2004	Elevated Doug Hamilton to President and General Manager.
	SuperDraft pick.	January 6, 2004	Appointed Assistant Coach Ralph Perez to the newly-created position of Director of Youth
July 27, 2001	Re-signed midfielder Alex Bengard.		Development.
		January 7, 2004	Added Martin Vasquez to the coaching staff.
		January 12, 2004	Traded midfielder Simon Elliott to the Columbus Crew for a first round pick in the 2005 MLS
			SuperDraft.





January 14, 2004	Traded the 11th overall selection in the 2004 MLS SuperDraft to the MetroStars. In exchange, for the	March 30, 2005	Traded forward Carlos Ruiz to FC Dallas for an allocation.
, , , , ,	MetroStars' natural first round pick in the 2005 SuperDraft and future considerations.	March 31, 2005	Signed forward Landon Donovan.
January 14, 2004	Reached an agreement with Los Angeles radio station KMXE 830 AM (Radiovisa) to become the new	April 18, 2005	Signed goalkeeper Josh Saunders and loaned him to Portland Timbers (USL 1st Division).
1	Spanish language radio home of the Galaxy.	June 29, 2005	Traded defender Paul Broome to Real Salt Lake for a second round pick in 2006 MLS SuperDraft.
January 16, 2004	Traded a first round pick in the 2005 MLS SuperDraft to the Chicago Fire in exchange for the 14th overall selection in the 2004 SuperDraft.	July 12, 2005	Signed David Johnson to a developmental contract.
January 16, 2004	Selected eight players in the 2004 MLS SuperDraft in Charlotte, N.C.: forward Joseph Ngwenya,	September 13, 2005 September 13, 2005	Re-acquired midfielder Marcelo Saragosa from São Paulo. Traded forward Jovan Kirovski to the Colorado Rapids for a first round pick in the 2007 MLS
	midfielder Josh Gardner, midfielder Ned Grabavoy, midfielder Guillermo Arzate,	September 13, 2003	SuperDraft.
	midfielder David McGill, defender Jason Perry, forward Alan Gordon and defender Chris Aloisi.	September 15, 2005	Promoted forward Herculez Gomez to the 18-man senior roster, elevated midfielder David Johnson to
January 29, 2004 January 29, 2004	Signed Austrian International midfielder Andreas Herzog as a Discovery Player. Reached an agreement with Los Angeles television outlet KWHY - Channel 22 to continue as the		senior developmental status, and signed defender Michael Nsien as a developmental player.
January 29, 2004	Spanish language television home of the Galaxy.	November 15, 2005	Waived defender Michael Umaña.
February 2, 2004	Signed U.S. National Team forward Jovan Kirovski.	December 13, 2005	Added Steve Rammel to the coaching staff.
February 12, 2004	Announced that former German international striker Jüergen Klinsmann joined the coaching staff as		2006
	a Technical Advisor.	January 20, 2006	Selected five players in 2006 MLS SuperDraft held in Philadelphia. The Galaxy selected midfielder
March 4, 2004	Defender Hong Myung Bo and Technical Advisor Jüergen Klinsmann are named to "The 100" – FIFA's list of the 125 greatest living footballers.	January 20, 2000	Nathan Sturgis forward Marc Burch, defender Kyle Veris, goalkeeper Chris Dunsheath and forward
March 19, 2004	Reached an agreement with Radio Korea 1230 AM for the station to become the new Korean		Aaron King.
	language radio home of the Galaxy.	January 20, 2006	Selected four players in 2006 MLS Supplement Draft: defender Trevor McEachron, midfielder Dan
March 25, 2004	Signed defenders Scot Thompson and Chris Aloisi to developmental contracts.	February 3, 2006	Paladini, midfielder Armando Melendez and forward Matt Couch. Signed defender Todd Dunivant to a new multi-year contract.
March 31, 2004	Announced an international protocols agreement with Sao Paulo Futebol Clube (Brazil).	February 8, 2006	Acquired a first-round pick in the 2007 MLS Supplemental Draft from the Colorado Rapids in
March 31, 2004	Loaned defender Scot Thompson to the Portland Timbers of the A-League.	. 65. 44. 7 6, 2000	exchange for forward Aaron King.
May 11, 2004	Appointed former Galaxy and El Salvador midfielder Mauricio Cienfuegos Galaxy Soccer Ambassador.	February 22, 2006	Signed forward Marc Burch and defender Kyle Veris to developmental contracts.
July 8, 2004	Acquired midfielder Marcelo Saragosa on Ioan from Sao Paulo as part of the protocol agreement with Sao Paulo.	February 26, 2006	Acquired defender Brian Dunseth from Chivas USA in exchange for the Galaxy's natural third round
July 29, 2004	Announced that Technical Advisor Juergen Klinsmann had concluded his role with the Galaxy to	4 11 / 200/	pick in the 2007 MLS Supplemental Draft.
, , ,	become manager of the Germany National Team.	April 6, 2006 April 7, 2006	Signed forward Thiago de Souza. Acquired forward Cornell Glen from the Colorado Rapids in exchange for the Galaxy's natural third
August 16, 2004	Relieved Head Coach Sigi Schmid of his duties.	Арні 7, 2000	round pick in 2007 MLS Supplemental Draft. Waived forward Ednaldo da Conceicao.
August 18, 2004	Hired former Costa Rica and U.S. National Team Head Coach Steve Sampson as the fourth head	April 7, 2006	Promoted Tom Payne to Assistant General Manager.
August 31, 2004	coach in club history. Traded defender Ricky Lewis to the Colorado Rapids for a sixth-round pick in the 2005 MLS	April 17, 2006	Named Alexi Lalas President and General Manager.
August 31, 2004	SuperDraft.	May 12, 2006	Acquired midfielder Kyle Martino and forward John Wolyniec from the Columbus Crew in exchange
September 3, 2004	Announced that goalkeeper coach Zak Abdel would be departing the Galaxy. Named Ignacio	L 6 . 2006	for midfielder Ned Grabavoy and forward Joseph Ngwenya. Waived defender Brian Dunseth.
	Hernandez assistant coach.	June 6, 2006 June 7, 2006	Relieved Steve Sampson of head coaching duties. Named Frank Yallop head coach.
September 3, 2004	Announced that Afshin Ghotbi was added to the technical staff.	June 9, 2006	Relieved assistant coaches Billy McNicol, Steve Rammel and Gerhard Benthin of duties.
September 3, 2004	Recalled defender Scot Thompson from the Portland Timbers.	June 10, 2006	Named Trevor James assistant coach.
September 10, 2004	Recalled forward Alan Gordon from the Portland Timbers and added him to the Developmental Roster.	June 15, 2006	Named Paul Bravo assistant coach.
November 10, 2004	Announced the retirement of Andreas Herzog.	June 27, 2006	Acquired allocation from the New York Red Bulls in exchange for defender Todd Dunivant and waived
November 30, 2004	Exercised Alan Gordon's option.		midfielder Marcelo Saragosa.
	7005	July 11, 2006 July 19, 2006	Traded forward Marc Burch to the Columbus Crew in exchange for a 2007 Supplemental Draft pick.
	2005	July 19, 2006	Traded the rights to midfielder Marcelo Saragosa to FC Dallas in exchange for a 2007 Supplemental Draft pick.
January 12, 2005	Announced that Afshin Ghotbi has been named top Assistant Coach. Ghotbi, will be elevated to the vacancy on Steve Sampson's staff created by the departure of Martin Vasquez.	August 1, 2006	Named Tim Hanley Goalkeeper Coach.
January 12, 2005	Traded Alejandro Moreno, Chris Aloisi and the 6th overall pick in the 2005 MLS SuperDraft to San	August 7, 2006	Signed defender Ante Jazic.
54.144. j 12, 2000	Jose Earthquakes for Todd Dunivant, Steve Cronin and the 5th overall pick in the 2005 MLS	August 8, 2006	Acquired forward Santino Quaranta from D.C. United in exchange for a partial allocation and a
	SuperDraft.	A	conditional 2008 MLS SuperDraft pick. Waived D Ben Benditson.
January 12, 2005	Traded Sasha Victorine to the Kansas City Wizards for the 15th overall pick in the 2005 MLS	August 17, 2006	Traded forward John Wolyniec to the New York Red Bulls in exchange for a fourth round selection in the 2007 MLS SuperDraft and a second round pick in the 2008 MLS SuperDraft.
January 14, 2005	SuperDraft. Selected five players in the 2005 MLS SuperDraft held in Baltimore. The Galaxy selected defender Ugo	August 30, 2006	Signed forward Josh Hansen to developmental contract.
January 14, 2003	Ihemelu, defender Troy Roberts, forward Michael Enfield, midfielder Quavas Kirk and midfielder	September 8, 2006	Signed midfielder Stefani Miglioranzi.
	Mubarike Chisoni	September 15, 2006	Signed forward Gavin Glinton to senior roster and signed defender Michael Randolph to a develop-
January 28, 2005	Signed midfielder Peter Vagenas to a new multi-year contract.		mental contract.
February 1, 2005	Added assistant coach Billy McNicol to the coaching staff.	November 17, 2006 November 21, 2006	Midfielder Paulo Nagamura was selected by Toronto FC in the 2006 MLS Expansion Draft.
February 4, 2005	Selected five players in 2005 MLS Supplement Draft: defender Ben Benditson, forward Drew McAthy, defender Matt Kovar, forward Ryan Shaw, and forward Jeremiah Gallegos.	December 1, 2006	Waived forward Michael Enfield. Acquired goalkeeper Joe Cannon and the 23rd overall pick for the 2007 MLS SuperDraft from the
February 18, 2005	Signed defender Michael Umaña.	December 1, 2000	Colorado Rapids, in exchange for forward Herculez Gomez, defender Ugo Ihemelu and the 18th
March 1, 2005	Traded the rights to midfielders Antonio Martinez and Jesus Ochoa to Chivas USA in exchange for		overall pick for the 2007 MLS SuperDraft.
	an allocation.	December 15, 2006	Acquired a natural second round pick in the 2007 and 2008 MLS SuperDrafts from the Kansas City
March 11, 2005	Acquired a conditional 2006 MLS SuperDraft pick from Chivas USA, in exchange for the rights to	December 15, 2006	Wizards, in exchange for goalkeeper Kevin Hartman . Acquired forward Nate Jaqua from Toronto FC, in return for a portion of an allocation.
March 19, 2005	defender Ryan Suarez. Galaxy announced new television partnership with FSN West.	December 18, 2006	Re-signed midfielder Santino Quaranta.
March 22, 2005	Signed midfielder Paulo Nagamura, forward Ednaldo da Conceicao, and midfielder Pablo Chinchilla.		
March 23, 2005	Signed Ben Benditson, Mamba Chisoni and Herculez Gomez to developmental contracts.		2007
March 23, 2005	Traded defender Danny Califf to the San Jose Earthquakes in exchange for an allocation.	January 12, 2007	Signed midfielder David Beckham as the club's Designated Player.
March 23, 2005	Acquired a portion of allocation and youth international spot from FC Dallas in exchange for the	January 12, 2007	Selected five players in the 2007 MLS SuperDraft held in Indianapolis, Ind. The Galaxy selected
	allocation that the Galaxy had previously acquired from Chivas USA.		forward Robbie Findley, midfielder Josh Tudela, defender Ty Harden, goalkeeper Tally Hall and defender Bobby Burling.
		January 18, 2007	Selected six players in the 2007 MLS Supplemental Draft: defender Steve Purdy, defender Gordon

Kljestan, defender Kevin Long, defender Zach Kirby, midfielder Taylor Canel and defender Keil McClung.

ALL-TIME TRANSACTIONS





February 15, 2008 February 23, 2008 February 29, 2008

March 3, 2008

March 25 2008 March 25, 2008

March 28, 2008 March 28, 2008 April 2, 2008

April 14, 2008

April 18, 2008

June 4, 2008 June 26, 2008 July 3, 2008

196

Signed forward Bryan Jordan and goalkeeper Josh Wicks. Signed defender Michael Gavin and midfielder Brandon McDonald. Signed midfielder Alvaro Pires. Signed goalkeeper Vito Higgins.

Traded the rights to midfielder Matt Hatzke to the San Jose Earthquakes in exchange for a fourth round pick in the 2009 MLS Supplemental Draft. Signed defenders Vardan Adzemian and Scott Bolkan and loaned the players to the

Traded midfielder Kevin Harmse to Toronto FC in exchange for a fourth round pick in the

Waived defender Celestine Babayaro, midfielder Kelly Gray and midfielder Kyle Martino.

Portland Timbers of the USL First Division. Acquired midfielder Joe Franchino from the New England Revolution in exchange for a second round pick in the 2009 MLS SuperDraft.

Loaned forward Bryan Jordan to the Portland Timbers of the USL First Division for two games. Loaned forward Bryan Jordan to the Portland Timbers of the USL First Division for two games. Fitness Coach Chris Neville leaves the club.

round pick (#19 overall) in the 2009 MLS SuperDraft. January 15, 2009 Selected four players in the 2009 MLS SuperDraft held in St. Louis, Mo. The Galaxy selected defender Omar Gonzalez, defender A.J. DeLaGarza, midfielder Josh Boateng and midfielder Kyle

January 20, 2009 Acquired midfielder Dema Kovalenko from Real Salt Lake in exchange for allocation money and a conditional pick in the 2011 MLS SuperDraft.

January 21, 2009 Goalkeeper Charles Alamo retired. February 3, 2009 Acquired defender Todd Dunivant from Toronto FC in exchange for allocation money.

February 24, 2009 Named David Kammarman Director of Soccer Operations Waived midfielder Ely Allen, goalkeeper Steve Cronin, midfielder Brandon McDonald, defender Mike February 25, 2009

Randolph and defender Troy Roberts. March 5, 2009 Announced that Landon Donovan would return from loan deal with Bayern Munich on March 8.

March 8, 2009 Agreed to extend the loan of David Beckham to AC Milan through the end of the Serie A season on May 31. March 10, 2009 Traded goalkeeper Josh Wicks to D.C. United in exchange for a conditional pick in the 2010 MLS SuperDraft

March 12, 2009 Signed goalkeeper Josh Saunders, defenders A.J. DeLaGarza and Yohance Marshall and midfielder Kyle Patterson.

March 19, 2009 Signed defender Tony Sanneh. March 20, 2009 Called-up MLS League Pool Goalkeeper Miguel Benitez due to extreme hardship.

April 3, 2009 Signed defender Gregg Berhalter. April 3, 2009 Placed defender Leonard Griffin on the Disabled List



Signed goalkeeper Charles Alamo.

2009 MLS SuperDraft.

197

ALL-TIME TRANSACTIONS



			and the control of th
April 3, 2009	Called-up MLS League Pool Goalkeeper Miguel Benitez due to extreme hardship.		7011
			2011
April 24, 2009	Placed defender Yohance Marshall on the Disabled List.	January 4, 2011	Re-signed defender Gregg Berhalter and named him player-assistant coach.
May 11, 2009	Loaned defender Julian Valentin to the Cleveland City Stars of the USL First Division for one month.	January 10, 2011	Assistant Coach Cobi Jones left the club to join the New York Cosmos.
May 29, 2009	Activated defender Leonard Griffin from the Disabled List and placed defender Sean Franklin on the	January 10, 2011	Forward Edson Buddle signs with FC Ingolstadt on a free transfer.
	Disabled List.	January 11, 2011	Acquired forward Adam Cristman from D.C. United in exchange for a first round pick in the 2011
June 8, 2009	Recalled defender Julian Valentin from loan spell with the Cleveland City Stars of the USL First Division.		MLS Supplemental Draft.
June 11, 2009	Loaned defender Julian Valentin to the Cleveland City Stars of the USL First Division.	January 13, 2011	Acquired forward Chad Barrett from Toronto FC in exchange for future considerations.
June 12, 2009	Called-up MLS League Pool Goalkeeper Kevin Guppy due to extreme hardship.	January 13, 2011	Acquired two first round picks in the 2011 MLS Supplemental Draft from D.C. United in exchange for
June 19, 2009	Called-up MLS League Pool Goalkeeper Kevin Guppy due to extreme hardship.		their third round pick in the 2011 MLS SuperDraft.
June 22, 2009	Recalled defender Julian Valentin from loan spell with the Cleveland City Stars of the USL First Division.	January 13, 2011	Selected two players in the 2011 MLS SuperDraft held in Baltimore, Md. The Galaxy selected
June 25, 2009	Loaned defender Yohance Marshall to the Austin Aztex of the USL First Division.		midfielder Paolo Cardozo and midfielder Hector Jimenez.
June 26, 2009	Placed defender Julian Valentin on the Disabled List.	January 18, 2011	Selected four players in the 2011 MLS Supplemental Draft. The Galaxy selected midfielder Daniel Keat, defender Ryan Thomas, midfielder Dustin McCarty and goalkeeper Zach Johnson.
July 1, 2009	Acquired forward Alecko Eskandarian from Chivas USA in exchange for allocation money and a con-	January 19, 2011	Signed forward Juan Pablo Angel.
July 1, 2009	ditional pick in the 2010 MLS SuperDraft Terminated the contract of midfielder Josh Tudela .	January 27, 2011	Named Curt Onalfo Assistant Coach/Reserve Team Head Coach.
July 1, 2009 July 2, 2009	Activated defender Yohance Marshall from the Disabled List.	January 27, 2011	Goalkeeper Donovan Ricketts received his United States Green Card, giving him permanent resident
July 8, 2009	Agreed to terms with midfielder Chris Birchall.	Juliudry 27, 2011	status. As a result, Ricketts will no longer occupy one of the international slots on the club's roster.
July 15, 2009	Officially added David Beckham and Chris Birchall to the roster after they received their ITC's.	January 28, 2011	Signed midfielder Miguel Lopez on loan from Quilmes for the 2011 MLS season.
August 21, 2009	Loaned forward Tristan Bowen to the Miami FC Blues of the USL First Division.	January 31, 2011	Signed forward Jack McBean as a Home Grown Player.
August 21, 2009 August 28, 2009		February 14, 2011	Signed defender Ryan Thomas, midfielder Paolo Cardozo, midfielder Hector Jimenez, midfielder
September 11, 2009	Recalled forward Tristan Bowen from Ioan spell with the Miami FC Blues of the USL First Division. Placed forward Alecko Eskandarian on the Disabled List.	1 Columny 1-4, 2011	Dan Keat and midfielder Dustin McCarty.
	Activated defender Sean Franklin from the Disabled List.	February 17, 2011	Acquired international roster slot through the 2012 MLS season from D.C. United in exchange for
September 15, 2009			allocation money.
November 26, 2009 November 26, 2009	Midfielder Stefani Miglioranzi was selected by the Philadelphia Union in the 2009 MLS Expansion Draft.	March 14, 2011	Signed defender Sean Alvarado.
	Waived midfielder Kyle Patterson and defender Julian Valentin.	March 15, 2011	Placed forward Adam Cristman on the Disabled List.
December 16, 2009	Signed forward Landon Donovan to a four-year contract.	April 22, 2011	Placed defender Leonardo on the Season Ending Injury List.
December 21, 2009	Signed defender Alex Cazumba, midfielder Juninho and defender Leonardo on loan from Sao Paulo for the 2010 MLS season.	May 6, 2011	Activated forward Adam Cristman from the Disabled List.
December 28, 2009	Midfielder David Beckham joined AC Milan on loan until July 2010.	May 20, 2011	Signed defender Kyle Davies after claiming him off waivers from FC Dallas on May 6.
December 26, 2009	Midfielder David Becknam Joined AC Milan on loan until July 2010.	June 23, 2011	Re-signed defender A.J. DeLaGarza.
	2010	July 1, 2011	Called-up MLS League Pool Goalkeeper Kevin Guppy due to extreme hardship.
January 6, 2010	Forward Landon Donovan joined Everton on loan until March 15.	July 22, 2011	Placed defender Sean Alvarado on the Season Ending Injury List.
January 14, 2010	Acquired midfielder Clint Mathis and a first round pick in the 2010 MLS SuperDraft, in exchange	August 15, 2011	Agreed to terms with forward Robbie Keane on a transfer from Tottenham Hotspur.
January 1 1, 2010	for a first round pick in the 2010 MLS SuperDraft and a third round pick in the 2011 MLS	August 17, 2011	Traded forward Juan Pablo Angel to Chivas USA in exchange for a third round pick in the 2012 MLS
	SuperDraft.	,	Supplemental Draft.
January 14, 2010	Selected one player in the 2010 MLS SuperDraft held in Philadelphia, Pa. The Galaxy selected	August 17, 2011	Officially added Robbie Keane to the roster after he received his P-1 Visa.
	midfielder Michael Stephens.	September 15, 2011	Acquired defender Dasan Robinson from Toronto FC in exchange for defender Kyle Davies.
April 10, 2010	Loaned defender Yohance Marshall to the Austin Aztex of the USSF Division 2.	October 12, 2011	Defender Gregg Berhalter announced he would retire at the end of the season.
May 19, 2010	Recalled defender Yohance Marshall from his loan assignment with the Austin Aztex of the USSF Division 2.	November 30, 2011	Did not exercise options on Frankie Hejduk and Dasan Robinson , making them available for the MLS Re-Entry Process
May 24, 2010	Returned defender Yohance Marshall to his loan assignment with the Austin Aztex of the USSF	December 12, 2011	Assistant Coach Gregg Berhalter left the club to become head coach of Hammarby.
, ,	Division 2.	December 12, 2011	Selected defender Andrew Boyens, defender Chris Leitch, forward Pat Noonan and goalkeeper in
June 24, 2010	Placed forward Mike Magee on the Disabled List.	December 12, 2011	Stage 2 of the MLS Re-Entry Process. The club also re-claimed defender Frankie Hejduk and defend-
July 15, 2010	Officially added David Beckham to the club's roster and placed him on the Disabled List.		er Dasan Robinson.
August 3, 2010	Midfielder Clint Mathis announced his retirement from soccer.	December 13, 2011	Signed midfielder Marcelo Sarvas from LD Alajuelense.
August 4, 2010	Claimed goalkeeper Brian Perk off waivers from the Philadelphia Union.	December 15, 2011	Midfielder Landon Donovan joined Everton on loan until February 26.
August 5, 2010	Traded forward Alan Gordon to Chivas USA in exchange for allocation money.	December 22, 2011	Signed midfielder Jose Villarreal as a Homegrown Player.
August 13, 2009	Activated forward Mike Magee from the Disabled List.	December 23, 2011	Re-signed forward Adam Cristman, defender Sean Franklin and midfielder Bryan Jordan.
September 9, 2010	Activated midfielder David Beckham from the Disabled List.	December 23, 2011	Signed goalkeeper Nick Noble and forward Pat Noonan.
September 13, 2010	Recalled defender Yohance Marshall from his loan assignment with the Austin Aztex of the USSF		
	Division 2.		2012
October 20, 2010	Midfielder Eddie Lewis announced his retirement from soccer.	January 5, 2012	Defender Omar Gonzalez joined FC Nurnberg on loan until February 15.
October 20, 2010	Midfielder Chris Klein announced his retirement from soccer.	January 12, 2012	Forward Robbie Keane joined Aston Villa on loan until February 26.
November 22, 2010	Traded an international player roster slot to the Portland Timbers in exchange for allocation money. The Timbers will keep the slot until the end of the 2012 MLS season.	January 13, 2012	Selected two player in the 2012 MLS SuperDraft held in Kansas City, Mo. The Galaxy selected defender Tommy Meyer and midfielder Kenney Walker.
December 3, 2010	Named Chris Klein Senior Director of the LA Galaxy Academy Program and Special Projects.	January 14, 2012	Defender Omar Gonzalez returned early from his loan spell with FC Nurnberg in order to undergo
December 3, 2010	Did not offer options to Jovan Kirovski or Dema Kovalenko, making them available for the	Juliudiy 14, 2012	surgery to repair a knee injury that he suffered during his loan spell.
2000	MLS Re-Entry Process.	January 17, 2012	Selected five players in the 2012 MLS Supplemental Draft. The Galaxy selected defender Bryan Gaul,
December 7, 2010	Assistant Coach/Director of Player Development Trevor James left the club to become an assistant coach with the Portland Timbers.	,,	midfielder Rafael Garcia, forward Yuri Gorentzvaig, midfielder Stephen Posa and defender Justin Davies.
December 15, 2010	Acquired the #5 pick in the first round of Stage 2 of the MLS Re-Entry Process from the Houston	January 18, 2012	Re-Signed midfielder David Beckham.
December 13, 2010	Dynamo in exchange for the Galaxy's natural fourth round pick in the 2014 MLS SuperDraft.	January 23, 2012	Midfielder Jovan Kirovski retired and was named Assistant Coach.
December 15, 2010	Selected forward Juan Pablo Angel and midfielder Luke Sassano in Stage 2 of the MLS Re-Entry	January 30, 2012	Signed defender Andrew Boyens.
	Process.	February 1, 2012	Signed forward Edson Buddle from FC Ingolstadt
December 15, 2010	Traded the rights to midfielder Luke Sassano to Sporting Kansas City in exchange for the rights to	February 1, 2012	Acquired midfielder Kyle Nakazawa and a second round pick in the 2013 MLS SuperDraft in
,	defender Frankie Hejduk.	1 ebiudiy 1, 2012	exchange for an international roster spot through the 2012 MLS season.
December 15, 2010	Traded forward Tristan Bowen to Chivas USA in exchange for allocation money. Additionally, if	February 7, 2012	Signed defender Leonardo from Sao Paulo.
	Bowen is transferred outside of MLS, the Galaxy and Chivas USA would split all club revenue from	February 7, 2012	Reached an agreement with Sao Paulo that allowed midfielder Juninho to re-join the club on loan for
	transfer fees evenly.		the 2012 MLS season.
December 16, 2010	Re-signed midfielder Jovan Kirovski.	February 10, 2012	Released midfielder Dustin McCarty, midfielder Stephen Posa and defender Ryan Thomas.
December 30, 2010	Signed defender Frankie Hejduk.	February 17, 2012	Named Chris McGowan Chief Operating Officer.



ALL-TIME DRAFT PICKS

2012

MLS SuperDraft (Kansas City, Missouri)

ALL-TIME DRAFT PICKS

RD.	OVR	SELECTION	POS.	HT.	WT.	HOMETOWN	DOB	COLLEGE	
1	19	Tommy Meyer	D	6-2	175	St. Louis, Mo.	03/20/90	Indiana	
2	38	Kenney Walker	М	5-9	175	Wickliffe, Ohio	12/23/88	Louisville	

MLS Supplemental Draft

OVR	SELECTION	POS.	HT.	WT.	HOMETOWN	DOB	COLLEGE	
19	Bryan Gaul	D	6-5	202	Naperville, III.	08/10/89	Bradley	
38	Rafael Garcia	М	5-6	150	Canoga Park, Calif.	12/19/88	Cal State-Northridge	
57	Yuri Gorentzvaig	F	6-2	178	Sao Paulo, Brazil	06/26/90	Flamengo (BRA)	
62	Stephen Posa	М	5-9	160	San Diego, Calif.	08/31/90	San Diego	
76	Justin Davies	D	5-9	160	San Diego, Calif.	05/29/88	San Diego State	
	19 38 57 62	38 Rafael Garcia 57 Yuri Gorentzvaig 62 Stephen Posa	19 Bryan Gaul D 38 Rafael Garcia M 57 Yuri Gorentzvaig F 62 Stephen Posa M	19 Bryan Gaul D 6-5 38 Rafael Garcia M 5-6 57 Yuri Gorentzvaig F 6-2 62 Stephen Posa M 5-9	19 Bryan Gaul D 6-5 202 38 Rafael Garcia M 5-6 150 57 Yuri Gorentzvaig F 6-2 178 62 Stephen Posa M 5-9 160	19 Bryan Gaul D 6-5 202 Naperville, III. 38 Rafael Garcia M 5-6 150 Canoga Park, Calif. 57 Yuri Gorentzvaig F 6-2 178 Sao Paulo, Brazil 62 Stephen Posa M 5-9 160 San Diego, Calif.	19 Bryan Gaul D 6-5 202 Naperville, III. 08/10/89 38 Rafael Garcia M 5-6 150 Canoga Park, Calif. 12/19/88 57 Yuri Gorentzvaig F 6-2 178 Sao Paulo, Brazil 06/26/90 62 Stephen Posa M 5-9 160 San Diego, Calif. 08/31/90	19 Bryan Gaul D 6-5 202 Naperville, III. 08/10/89 Bradley 38 Rafael Garcia M 5-6 150 Canoga Park, Calif. 12/19/88 Cal State-Northridge 57 Yuri Gorentzvaig F 6-2 178 Sao Paulo, Brazil 06/26/90 Flamengo (BRA) 62 Stephen Posa M 5-9 160 San Diego, Calif. 08/31/90 San Diego

HISTORY

MLS SuperDraft (Baltimore, Maryland)

RD.	OVR	SELECTION	POS.	HT.	WT.	HOMETOWN	DOB	COLLEGE	
1	16	Paolo Cardozo	М	5-5	135	Montevideo, Uruguay	06/09/89	Quilmes (ARG)	
2	34	Hector Jimenez	М	5-9	140	Bell Gardens, Calif.	11/03/88	California	

MLS Supplemental Draft

RE	O. OVR	SELECTION	POS.	HT.	WT.	HOMETOWN	DOB	COLLEGE	
1	3	Daniel Keat	М	5-10	165	Wellington, New Zealand	09/28/87	Dartmouth	
1	16	Ryan Thomas	D	5-9	160	Claremont, Calif.	05/20/89	Stanford	
2	34	Dustin McCarty	М	5-8	165	Maitland, Fla.	10/12/88	North Carolina	
3	52	Zach Johnson	GK	6-4	200	Lumberton, N.J.	05/04/88	West Virginia	

2010

MLS SuperDraft (Philadelphia, Pennsylvania)

RD.	OVR	SELECTION	POS.	HT.	WT.	HOMETOWN	DOB	COLLEGE
1	16	Michael Stephens	М	5-9	155	Naperville, III.	04/03/89	UCLA

2009

MLS SuperDraft (St. Louis, Missouri)

RD.	OVR	SELECTION	POS.	HT.	WT.	HOMETOWN	DOB	COLLEGE	
1	3	Omar Gonzalez	D	6-5	210	Dallas, Texas	10/11/88	Maryland	
2	19	A.J. DeLaGarza	D	5-9	145	Bryans Road, Md.	11/04/87	Maryland	
3	33	Josh Boateng	М	5-9	160	Accra, Ghana	01/02/87	Liberty	
4	48	Kyle Patterson	М	5-9	175	Birmingham, England	01/06/86	St. Louis	

2008

200

MLS SuperDraft (Baltimore, Maryland)

RD.	. OVR	SELECTION	POS.	HT.	WT.	HOMETOWN	DOB	COLLEGE
1	4	Sean Franklin	D	5-10	155	Palmdale, Calif.	03/21/85	Cal State-Northridge
2	21	Ely Allen	M	5-11	165	Kent, Wash.	06/12/86	Washington
3	29	Julian Valentin	D	6-0	180	Lancaster, Pa.	02/23/87	Wake Forest
3	34	Matt Allen	GK	6-3	205	Omaha, Neb.	08/26/86	Creighton
4	46	Brandon McDonald	M	6-1	185	Glendale, Ariz.	01/16/86	San Francisco
4	51	Matt Hatzke	М	5-9	155	San Jose, Calif.	12/27/85	Santa Clara

MLS Supplemental Draft

RD.	OVR	SELECTION	POS.	HT.	WT.	HOMETOWN	DOB	COLLEGE	
1	4	Michael Gavin	D	5-10	165	Scottsdale, Ariz.	03/20/86	Portland	
2	18	Charles Alamo	GK	6-3	215	San Luis Obispo, Calif.	11/16/84	UC-Riverside	
3	32	Greg Folk	D	5-9	165	Woodland Hills, Calif.	04/10/87	UCLA	
4	46	Daniel DeGeer	M	5-9	155	Portland, Ore.	09/04/85	San Francisco	

2007

MLS SuperDraft (Indianapolis, Indiana)

te
1
State
ymount

MLS Supplemental Draft

RD.	OVR	SELECTION	POS.	HT.	WT.	HOMETOWN	DOB	COLLEGE
1	5	Steve Purdy	D	6-4	190	San Jose, Calif.	02/05/85	California
1	10	Gordon Kljestan	D	6-0	170	Huntington Beach, Calif	11/30/83	Seton Hall
2	18	Kevin Long	D	6-1	170	Irvine, Calif.	07/02/83	San Francisco
2	22	Zach Kirby	D	6-1	175	Marietta, Calif.	01/02/85	Boston University
2	26	Taylor Canel	М	5-10	167	Sherman Oaks, Calif.	04/30/85	Cal State-Northridge
4	44	Keil McClung	D	6-1	180	Palmdale, Calif.	05/01/85	UCLA

2006

MLS SuperDraft (Philadelphia, Pennsylvania)

RD	. OVR	SELECTION	POS.	HT.	WT.	HOMETOWN	DOB	COLLEGE	
1	12	Nathan Sturgis	М	5-10	150	St. Augustine, Fla.	07/06/87	Clemson	
2	24	Marc Burch	F	6-2	190	Cincinnati, Ohio	05/07/84	Maryland	
3	25	Kyle Veris	D	6-3	170	Strongsville, Ohio	03/15/83	Ohio State	
3	36	Chris Dunsheath	GK	6-3	196	Rockford, III.	08/16/83	Bradley	
4	48	Aaron King	F	6-0	175	Denver, Colo.	01/31/82	North Carolina State	

MLS Supplemental Draft

RD.	OVR	SELECTION	POS.	HT.	WT.	HOMETOWN	DOB	COLLEGE
1	12	Trevor McEachron	D	6-2	180	Woodbridge, Va.	08/04/83	Old Dominion
2	24	Daniel Paladini	М	5-8	165	Northridge, Calif.	11/11/84	Cal Sate-Northridge
3	36	Armando Melendez	z M	5-8	160	Los Angeles, Calif.	07/02/83	Loyola Marymount
4	48	Matt Couch	F	6-1	195	Tuscon, Ariz.	10/23/83	San Diego State

2005

MLS SuperDraft (Baltimore, Maryland)

RD.	OVR	SELECTION	POS.	HT.	WT.	HOMETOWN	DOB	COLLEGE
1	5	Ugo Ihemelu	D	6-0	184	Cedar Hill, Texas	04/03/83	SMU
- 1	8	Troy Roberts	D	5-10	170	Fremont, Calif.	09/18/83	California
2	16	Michael Enfield	М	5-7	150	Ventura, Calif.	07/19/83	UCLA
3	34	Quavas Kirk	М	6-1	165	Aurora, III.	04/13/88	U.S. U-17 National Team
4	46	Mubarike Chisoni	М	5-8	140	Bulawayo, Zimbabwe	05/10/81	Coastal Carolina

MLS Supplemental Draft

RD.	OVR	SELECTION	POS.	HT.	WT.	HOMETOWN	DOB	COLLEGE
1	10	Ben Benditson	D	5-11	175	Oak Park, Calif.	02/16/83	Cal State-Northridge
2	19	Drew McAthy	F	6-2	180	Huntington Beach, Calif	09/10/82	UC – Santa Barbara
2	22	Matt Kovar	D	6-1	185	Palos Verdes, Calif.	02/15/83	Loyola Marymount
3	34	Ryan Shaw	F	5-8	155	La Canada, Calif.	11/06/82	UC – Davis
4	46	Jeremiah Gallegos	F	5-10	140	Laguna Beach, Calif.	09/07/81	Cincinnati









MLS SuperDraft (Charlotte, North Carolina)

ALL-TIME DRAFT PICKS

RD.	. OVR	SELECTION	POS.	HT.	WT.	HOMETOWN	DOB	COLLEGE
1	3	Joseph Ngwenya	F	6-1	175	Bulawayo, Zimbabwe	03-30-81	Coastal Carolina
2	13	Josh Gardner	M	5-11	150	Houston, TX	09-14-82	Cincinnati
2	14#	Ned Grabavoy	M	5-9	155	New Lenox, IL	07-01-83	Indiana
3	22	Guillermo Arzate	M	5-8	150	Hawaiian Gardens, CA	11-22-81	UC-Santa Barbara
4	33	David McGill	M	5-9	170	Dubin, Ireland	10-24-81	US-Santa Barbara
5	43	Jason Perry	D	6-3	185	Southfield, MI	04-11-81	Oakland (Michigan)
6	55	Alan Gordon	F	6-3	195	Gilbert, AZ	10-16-81	Oregon State
6	57	Chris Aloisi	D	5-10	160	North Babylon, NY	02-21-81	Syracuse

Los Angeles obtained the 14th overall pick when they sent a first round pick in the first round of the 2005 MLS SuperDraft to the Chicago Fire.

HISTORY

MLS SuperDraft (Kansas City, Missouri)

RD.	OVERALL	SELECTION	POS.	COLLEGE
1	8	Guillermo Gonzalez	М	Project-40/U-17 MNT
2	16#	Scot Thompson	D	UCLA
2	19*	Arturo Torres	F	Loyola Marymount
2	20	Ricky Lewis	D	Clemson/P40
4	40	Hamid Mehreioskouei	F	Bradley
5	50	Jimmy Frazelle	M	UCLA
6	55	Joe Barton	GK	Cal State-Northridge

#Los Angeles obtained the 16th overall selection from San Jose in exchange for F Brian Mullan.

*Los Angeles obtained the 19th overall selection from New England in exchange for GK Matt Reis and the rights to F Alex Pineda Chacon.

2002

MLS SuperDraft (Orlando, Florida)

RD.	OVERALL	SELECTION	POS.	COLLEGE
2	13	Hemir Neibles	М	Brooklyn Knights (PDL)
2	22	Bryheem Hancock	GK	Connecticut
2	25	Gavin Glinton	F	Bradley
3	27	Alejandro Moreno	F	UNC - Greensboro
3	38	Corey Gibbs	D	St. Pauli (Germany)
4	48	Noah Delgado	M	Fresno State
5	59	Lawrence Smalls	M	UC Irvine
6	69	Ishmael Mintah	F	Creighton/Sioux Falls

2001

MLS SuperDraft (Davie, Florida)

RD.	OVERALL	SELECTION	POS.	COLLEGE	
1	9	Brian Mullan	F	Creighton	
1	11	Isaias Bardales, Jr.	F	San Jose State	
2	16	Brian Ching	F	Gonzaga	
2	22	Robert Russell	М	Duke	
4	45	Brent Rahim	М	Connecticut	
5	57	Alex Bengard	М	Cal State Dominguez Hills	
6	69	Mike Potempa	D	Clemson	

2000

202

MLS SuperDraft (Ft. Lauderdale, Florida)

RD.	OVERALL	SELECTION	POS.	COLLEGE
1	6	Danny Califf *	D	Maryland
1	11	Sasha Victorine	M	UCLA
2	23	Peter Vagenas	M	UCLA
3	29	Jose Retiz	M	Rancho Santiago Junior College, Santa Ana
4	47	Joshua Henderson	F	Lehigh Valley Steam (A-League)
5	59	Tomas Serna	F	Rancho Santiago Junior College, Santa Ana
6	71	Ali John Utush	D	San Francisco Bay Seals (A-League)
*Project-40)	_		

1999

MLS College Draft (Ft. Lauderdale, Florida)

RD.	OVERALL	SELECTION	POS.	COLLEGE
1	10	Tony Soto	D	SMU
2	13	Seth George	F	UCLA
2	22	Sam Franklin	M	Virginia
3	No Selection — Pass			

MLS Supplemental Draft

RD.	OVERALL	SELECTION	POS.	CLUB
1	1	Gabe Eastman	D	Nashville Metros (A-League)
1	10	Orlando Perez	D	Orange County Zodiac (A-League)
2	22	John Jones	M	Nashville Metros (A-League)

1998

MLS College Draft (Ft. Lauderdale, Florida)

RD.	OVERALL	SELECTION	POS.	COLLEGE	
1	6	Clint Mathis	М	South Carolina	
2	18	Daniel Hernandez	М	SMU	
3	26	Matt Reis	GK	UCLA	
3	30	Joe Franchino	D	Washington	

MLS Supplemental Draft

RD.	OVERALL	SELECTION	POS.	LAST CLUB	
2	18	Cesar Alvarado	М	Golden Valley Eagles (PDSL)	
3	26	Amos Magee	F	Minnesota Thunder (A-League)	
3	30	Marco Ferruzzi	М	Tampa Bay Mutiny (MLS)	

1997

MLS College Draft (Ft. Lauderdale, Florida)

RD.	OVERALL	SELECTION	POS.	COLLEGE
1	9	Steve Jolley	М	William & Mary
2	19	Shawn Boney	M	Southern Connecticut State
3	29	Kevin Hartman	GK	UCLA

MLS Supplemental Draft

RD.	OVERALL	SELECTION	POS.	LAST CLUB
1	1	Danny Peña	D	Sacramento Knights (CISL)
1	9	Brian Taylor	F	Central Coast Roadrunners (USL)
2	19	John Jones	M	Sacramento Scorpions (USL)
3	29	Travis Rinker	D	MetroStars (MLS)

1996

MLS College Draft (New York, New York)

RD.	OVERALL	SELECTION	POS.	COLLEGE	
1	7	Guillermo Jara	F	University of San Diego	
2	17	Greg Vanney	M	UCLA	
3	27	Ante Razov	F	UCLA	

MLS Supplemental Draft

RD.	OVERALL	SELECTION	POS.	LAST CLUB
1	7	Chris Armas	М	Long Island Roughriders (A-League)
2	17	David Vaudreuil	D	Atlanta Ruckus (A-League)
3	27	Chugger Adair	F	San Diego Sockers (CISL)

ALL-TIME DRAFT PICKS Allocated Players

1996

MLS Inaugural Draft (New York, New York)

RD.	OVERALL	SELECTION	POS.	COLLEGE/LAST CLUB
1	4	Robin Fraser	D	Colorado Foxes (A-League)
2	14	David Kramer	GK	California Jaguars (A-League)
3	24	Jorge Salcedo	D	F.C. Morelia (Mexico)
4	34	John Garvey	F	Baltimore Spirit (NPSL)
5	44	Mark Semioli	D	California Jaguars (A-League)
6	54	Joey Kirk	F	Chicago Power (NPSL)
7	64	Harut Karapetyan	F	Los Angeles Salsa (APSL)
8	74	Curt Onalfo	D	Tampico (Mexico)
9	84	Manny Motajo	D	Washington Warthogs (CISL)
10	94	Joey Leonetti	М	Portland
-11	104	John O'Brien	M	Anaheim Splash (CISL)
12	114	Adan Villalvazo	F	
13	124	Brad Wilson	М	F.C. Saarbrucken (Germany)
14	134	David Beall	M	San Diego
15	144	Shawn Garfield	F	Washington Mustangs (USL)
16	154	Carlos Jaguande	М	Ulster Junior College

ALLOCATED PLAYERS

HISTORY

1996			
NAME	POS.	LAST CLUB	DATE ALLOCATED
Jorge Campos	GK	Atlante (Mexico)	June 6, 1995
Dan Calichman	D	New York Centaurs (A-League)	December 8, 1995
Mauricio Cienfuegos	M	Luis Angeles Firpo (El Salvador)	February 5, 1996
Eduardo Hurtado	F	Colo Colo (Chile)	February 5, 1996
Cobi Jones	М	Vasco da Gama (Brazil)	March 6, 1996
1997			
NAME	POS.	LAST CLUB	DATE ALLOCATED
Martin Machon	М	Comunicaciones (Guatemala)	February 10, 1997
1998			
NAME	POS.	COLLEGE/LAST CLUB	DATE ALLOCATED
Jaime Caicedo Estupiñan	М	Roca Fuerte (Ecuador)	February 27, 1999
1999			
NAME	POS.	COLLEGE/LAST CLUB	DATE ALLOCATED
Marvin Quijano *	F	Rio Hondo College	March 9, 1999
DaMarcus Beasley *	M	Bollettieri Academy (High School)	August 11, 1999
*Project-40			
2000			
NAME	POS.	COLLEGE/LAST CLUB	DATE ALLOCATED
Luis Hernandez	F	Tigres UANL (Mexico)	May 16, 2000
2004			
NAME	POS.	COLLEGE/LAST CLUB	DATE ALLOCATED
Jovan Kirovski	F	Birmingham City (England)	February 2, 2004

DISCOVERY PLAYERS

NAME	POS.	COLLEGE/LAST CLUB	DISCOVERY DAT
Arash Noamouz	D	Houston Hotshots (CISL)	_

1998

NAME	POS.	COLLEGE/LAST CLUB	DISCOVERY DATE
David Quesada	F	Sarprissa (Costa Rica)	_

1999

NAME	POS.	COLLEGE/LAST CLUB	DISCOVERY DATE
Jaime Caicedo	М	Roca Fuerte (Ecuador – 2nd Division)	February 27, 1999
Simon Elliott	М	Boston Bulldogs (A-League)	May 22, 1999

2000

NAME	POS.	COLLEGE/LAST CLUB	DISCOVERY DATE	
Sebastien Vorbe	F	Viollette (Haiti)	April 25, 2000	
Ivan Polic	M	Radincki (Yugoslavia)	May 27, 2000	

2001

NAME	PO5.	COLLEGE/LAST CLUB	DISCOVERT DAI
Alexi Lalas	D	Kansas City Wizards (MLS)	January 16, 2001
Craig Waibel	D	Seattle Sounders (A-League)	May 4, 2001
Hong Myung Bo	D	Pohong Steelers (Korea)	November 4, 2002

2002

NAME	POS.	COLLEGE/LAST CLUB	DISCOVERY DATE	
Carlos Ruiz	F	Municipal (Guatemala)	February 5 2002	

2004

NAME	POS.	COLLEGE/LAST CLUB	DISCOVERY DATE
Andreas Herzog	М	Rapid Vienna (Austria)	January 29, 2004

2005

NAME	PU3.	COLLEGE/LAST CLOB	DISCOVERI DATE
Pablo Nagamura	М	Arsenal FC (England)	March 18, 2005
Michael Umaña	D	CS Herediano (Costa Rica)	February 18, 2005



COLLEGE/LAST CLUB

FC Sankt Gallen (Brazil)

LD Alajuelense (Costa Rica)

CSD Municipal (Guatemala)

POS.

D

DATE ALLOCATED

March 18, 2005

March 18, 2005

March 2, 2005

2005 NAME

Pablo Chinchilla

Ednaldo de Conceicao

Guillermo Ramirez



LOCAL OPTIONS/DEVELOPMENTAL PLAYERS

1996

NAME	POS.	COLLEGE/LAST CLUB
Andrew Shue	М	Dartmouth University
lose Vasquez	D	Atletico Celaya (Mexico)
osc rasquez		raidico delaja (mexico)

1997

NAME	POS.
Peter Lak	D

Gerardo Laterza

COLLEGE/LAST CLUB

2002

ME	POS.	COLLEGE/LAST CLUB
x Bengard	М	Cal State Dominguez Hills
jandro Moreno	F	UNC-Greensboro
us Ochoa	М	Portland Timbers (A-League
rculez Gomez	F	San Diego Gauchos

2003

NAME	POS.	С
saias Bardales Jr.	М	Lo
Herculez Gomez	М	Lo
Guillermo Gonzalez	. M	U
Ricky Lewis	D	С
esus Ochoa	М	Lo
cot Thompson	D	U
Arturo Torres	F	- 17

COLLEGE/LAST CLUB

Los Angeles Galaxy
Los Angeles Galaxy
U.S. U-17's
Clemson University
Los Angeles Galaxy
UCLA
Loyola Marymount







RECORDS



YEAR-BY-YEAR RECORD

	—OVERALL —					—HOME GAMES — —ROAD GAMES			_									
	W-L-T	PTS	ОТ	ShO	GF	GA	W-L-T	ОТ	ShO	GF	GA	W-L-T	ОТ	ShO	GF	GA	Finish	Playoff Result
1996	19-13-0	49	0-0-0	4-4	59	49	11-5-0	0-0-0	1-3	31	17	8-8-0	0-0-0	3-1	28	32	West 1	MLS Cup Runner-up
1997	16-16-0	44	0-0-0	2-4	55	44	10-6-0	0-0-0	1-2	31	18	6-10-0	0-0-0	1-2	24	26	West 2	Western Conference Semifinals
1998	24-8-0	68	0-0-0	2-2	85	44	11-5-0	0-0-0	1-2	41	21	13-3-0	0-0-0	1-0	44	23	West 1	Western Conference Finals
1999	20-12-0	54	0-0-0	3-4	49	29	12-4-0	0-0-0	2-2	24	10	8-8-0	0-0-0	1-2	25	19	West 1	MLS Cup Runner-up
2000	14-10-8	50	1-2-8	0-0	47	37	8-3-5	1-0-5	_	20	15	6-7-3	0-2-3	_	27	22	West 2	MLS Semifinals
2001	14-7-5	47	3-0-5	0-0	52	36	9-3-1	2-0-1	_	26	12	5-4-4	1-0-4	_	26	24	West 1	MLS Cup Runner-up
2002	16-9-3	51	3-3-3	0-0	44	33	11-1-2	2-1-2	_	27	10	5-8-1	1-2-1	_	17	23	West 1	MLS Cup Champion
2003	9-12-9	36	2-1-9	0-0	35	35	9-3-3	2-0-3	-	25	14	0-9-6	0-1-6	-	10	21	West 4	Western Conference Semifinals
2004	11-9-10	43	0-0-0	0-0	42	40	8-2-5	-	-	25	16	3-7-5	-	-	17	24	West 2	Western Conference Finals
2005	13-13-6	45	0-0-0	0-0	44	45	10-3-3	_	_	29	17	3-10-3	_	_	15	28	West 3	MLS Cup Champion
2006	11-15-6	39	0-0-0	0-0	37	37	6-6-4	_	_	19	15	5-9-2	_	_	18	22	West 5	Did not qualify
2007	9-14-7	34	0-0-0	0-0	38	48	6-6-3	_	_	25	25	3-8-4	_	_	13	23	West 5	Did not qualify
2008	8-13-9	33	0-0-0	0-0	55	62	6-4-5	_	_	35	27	2-9-4	_	_	20	35	West 6	Did not qualify
2009	12-6-12	48	_	_	36	31	7-4-4	_	_	18	17	5-2-8	_	_	18	14	West 1	MLS Cup Runner-up
2010	18-7-5	59	-	-	44	26	9-4-2	-	-	27	19	9-3-3	-	-	17	7	West 1	Western Conference Championship
2011	19-5-10	67			48	28	12-0-5			28	8	7-5-5			20	20	West 1	MLS Cup Champion
TOTAL	222 140 00	747	0 6 25	11 14	770	624	145 50 4	7 1 11	5.0	/21	261	99 110 /	2 5 14	4.5	220	262		

REGULAR SEASON

	—OVERALL —					—HOME GAMES —						ROAD GAMES						
vs. Team	GP	W-L-T	ОТ	ShO	GF	GA	GP	W-L-T	ОТ	ShO	GF	GA	GP	W-L-T	ОТ	ShO	GF	GA
Chicago	36	17-15-4	1-0-1	0-1	44	44	18	9-6-3	1-0-1	0-1	23	20	18	8-9-1	0-0-0	0-0	21	24
Colorado	56	29-21-6	2-3-1	2-1	88	66	28	20-6-2	2-1-0	1-1	57	29	28	9-15-4	0-2-1	1-0	31	37
Columbus	36	13-15-8	0-0-3	0-3	45	48	20	9-7-4	0-0-0	0-2	27	23	16	4-8-4	0-0-3	0-1	18	25
D.C. United	38	17-13-8	2-1-0	0-1	58	48	18	8-5-5	2-0-0	0-1	24	17	20	9-8-3	0-1-0	0-0	34	31
FC Dallas	54	26-19-9	0-1-7	1-1	98	75	27	19-5-3	0-0-2	1-1	57	28	27	7-14-6	0-1-5	0-0	41	47
Sporting KC	50	22-17-11	3-1-3	0-2	78	60	25	14-5-6	1-0-3	0-1	44	25	25	8-12-5	2-1-0	0-1	34	35
New England	35	16-13-6	1-0-2	2-1	54	47	18	10-4-4	1-0-2	0-0	29	18	17	6-9-2	0-0-0	2-1	25	29
New York	37	15-16-6	0-0-2	1-1	53	54	17	8-5-4	0-0-1	0-0	26	21	20	7-11-2	0-0-1	1-1	27	33
Miami	8	5-2-1	0-0-1	0-1	23	14	4	2-2-0	0-0-0	0-1	8	4	4	3-0-1	0-0-1	0-0	15	10
San Jose	48	25-15-8	0-0-4	4-1	73	60	23	16-4-3	0-0-2	2-0	43	27	25	9-11-5	0-0-2	2-1	30	33
Tampa Bay	14	9-4-1	0-0-1	1-1	42	24	7	6-1-0	0-0-0	1-1	24	7	7	3-3-1	0-0-1	0-0	18	17
Chivas USA	22	14-3-5	0-0-0	0-0	34	18	12	8-2-2	0-0-0	0-0	22	10	10	6-1-3	0-0-0	0-0	12	8
Real Salt Lake	19	7-7-5	0-0-0	0-0	28	31	10	6-3-1	0-0-0	0-0	16	14	9	1-4-4	0-0-0	0-0	12	17
Houston	15	6-5-4	0-0-0	0-0	17	17	7	3-2-2	0-0-0	0-0	10	8	8	3-3-2	0-0-0	0-0	7	9
Toronto FC	10	3-2-5	0-0-0	0-0	10	9	5	2-1-2	0-0-0	0-0	8	6	5	1-1-3	0-0-0	0-0	2	3
Seattle	6	3-1-2	0-0-0	0-0	9	4	3	1-1-1	0-0-0	0-0	3	3	3	2-0-1	0-0-0	0-0	6	-1
Philadelphia	4	3-0-1	0-0-0	0-0	6	2	2	2-0-0	0-0-0	0-0	4	-1	2	1-0-1	0-0-0	0-0	2	-1
Portland	2	1-1-0	0-0-0	0-0	3	3	- 1	1-0-0	0-0-0	0-0	3	0	- 1	0-1-0	0-0-0	0-0	0	3
Vancouver	2	2-0-0	0-0-0	0-0	7	0	- 1	1-0-0	0-0-0	0-0	3	0	- 1	1-0-0	0-0-0	0-0	4	0
Montreal	0	0-0-0	0-0-0	0-0	0	0	0	0-0-0	0-0-0	0-0	0	0	0	0-0-0	0-0-0	0-0	0	0
TOTALS	492	233-169-90	9-6-25	11-14	770	624	246	145-59-4	7-1-11	5-9	431	261	246	88-110-4	2-5-14	6-5	339	363

PLAYOFF HISTORY

	NO. OT								Last		
vs. Team	Series	W-L	GP	W-L-T	ОТ	ShO	GF	GA	Mtg.	Round	Series Result
Chicago	2	1-1	5	2-2-1	2-0-1	0-1	5	4	2001	MLS Semifinals	Won 7 pts. to 1
Chivas USA	1	1-0	2	1-0-1	0-0-0	0-0	3	2	2009	Western Conf. Semifinal Series	Won 3-2 on aggregate
Colorado	4	4-0	7	6-1-0	0-0-0	0-0	14	-1	2005	Western Conf. Championship	Won 2-0
D.C. United	2	0-2	2	0-2-0	0-1-0	0-0	2	5	1999	MLS Cup 1999	Lost 2-0
FC Dallas	4	2-2	8	4-4-0	0-0-0	0-2	16	13	2010	Western Conf. Championship	Lost 3-0
Houston	2	2-0	2	2-0-0	1-0-0	0-0	3	0	2011	MLS Cup 2011	Won 1-0
Kansas City	4	2-2	9	5-3-1	2-0-1	1-0	14	15	2004	Western Conf. Championship	Lost 2-0
New England	2	2-0	2	2-0-0	2-0-0	0-0	2	0	2005	MLS Cup 2005	Won 1-0 (AET)
MetroStars-New Yo	rk 2	2-0	5	3-1-1	0-0-1	0-0	9	8	2011	Western Conf. Semifinal Series	Won 3-1 on aggregate
Real Salt Lake	2	1-1	2	1-0-1	0-0-1	0-1	4	2	2011	Western Conf. Championship	Won 3-1
San Jose	4	2-2	8	4-3-1	0-1-0	0-0	13	10	2005	Western Conf. Semifinal Series	Won 4-2 on aggregate
Seattle	1	1-0	2	2-0-0	0-0-0	0-0	3	-1	2010	Western Conf. Semifinal Series	Won 3-1 on aggregate
Tampa Bay	1	1-0	2	2-0-0	0-0-0	0-0	6	2	2000	MLS Quarterfinals	Won 6 pts. to 0
TOTALS	28	18-10	52	30-16-6	7-2-4	1.4	87	61			

ALL-TIME GALAXY RECORD BY MONTH

Season	March	April	May	June	July	August	September	October
1996	0-0	3-0	4-0	5-1	1-4	2-6	4-2	0-0
1997	0-1	1-3	2-4	1-3	5-0	1-4	6-1	0-0
1998	2-0	5-0	3-2	4-0	2-4	4-1	4-1	0-0
1999	2-0	1-3	2-3	4-0	3-2	3-1	4-2	1-1
2000	2-0-0	3-0-2	1-1-4	2-3-1	2-3-0	4-1-1	0-2-0	0-0-0
2001	0-0-0	2-2-0	3-1-2	2-1-3	2-2-0	3-1-0	2-0-0	0-0-0
2002	1-0-0	1-1-2	2-2-0	2-3-0	3-1-1	4-2-0	3-0-0	0-0-0
2003	0-0-0	0-1-3	0-3-1	3-1-2	1-1-1	3-1-1	1-3-0	1-2-1
2004	0-0-0	2-0-2	3-2-1	2-3-0	2-0-3	0-1-2	1-2-1	1-1-1
2005	0-0-0	3-1-0	3-1-1	1-3-2	1-2-2	2-3-0	2-2-1	1-1-0
2006	0-0-0	2-2-1	0-5-0	0-3-2	3-0-2	3-2-0	2-2-1	1-1-0
2007	0-0-0	1-1-1	0-2-1	1-2-1	1-0-1	0-5-1	4-3-1	2-1-1
2008	0-1-0	2-1-1	2-2-1	2-1-1	0-2-2	0-2-2	1-2-1	1-2-1
2009	0-0-1	0-1-3	1-0-5	2-2-0	3-0-1	3-1-1	1-2-0	2-0-1
2010	1-0-0	3-0-1	5-0-1	1-1-1	2-1-1	1-3-0	2-1-1	3-1-0
2011	1-1-1	3-0-2	4-1-2	1-0-3	3-0-1	2-1-0	3-0-1	2-2-0
TOTALS	9-3-2	32-16-18	35-29-19	33-27-16	34-22-15	35-35-8	40-25-7	15-12-5

ALL-TIME RECORDS AT THE ALL-STAR BREAK AND AT THE HALFWAY POINT

	Date of			First Half	Second Half	Overall
Season	All-Star Game (Host)	Record Before	Record After	of Season	of Season	Record
1996	July 14 (NY/NJ)	12-3	7-10	12-4	7-9	19-13
1997	July 9 (NY/NJ)	5-11	11-5	5-11	11-5	16-16
1998	Aug. 2 (Orlando)	16-5	8-3	14-2	10-6	24-8
1999	July 17 (San Diego)	10-7	10-5	9-7	11-5	20-12
2000	July 29 (CLB)	10-7-7	4-3-1	7-3-6	7-7-2	14-10-8
2001	July 28 (SJ)	9-6-5	5-1-0	6-4-4	8-3-1*	14-7-5
2002	Aug. 3 (DC)	9-7-3	7-2-0	6-6-2	10-3-1	16-9-3
2003	Aug. 2 (LA)	4-6-7	5-6-2	3-5-7	6-7-2	9-12-9
2004	July 31 (DC)	9-5-6	2-4-4	7-5-3	4-4-7	11-9-10
2005	July 30 (CLB)	8-7-5	5-6-1	7-5-4	6-8-2	13-13-6
2006	Aug. 5 (CHI)	5-10-5	6-5-1	3-10-3	8-5-3	11-15-6
2007	July 19 (COL)	3-5-4	6-9-3	3-7-5	6-7-2	9-14-7
2008	July 24 (TFC)	6-6-5	2-7-4	6-6-3	2-7-6	8-13-9
2009	July 29 (RSL)	6-3-10	6-3-2	3-3-9	9-3-3	12-6-12
2010	July 28 (HOU)	12-2-4	6-5-1	11-1-3	7-6-2	18-7-5
2011	July 27 (NY)	11-2-9	8-3-1	8-2-7	11-3-3	19-5-10
TOTALS	,	135-92-70	98-77-20	110-81-56	123-88-34	233-169-90

* - Last two games of the Galaxy season were cancelled following the attacks of Sept. 11

COACHING HISTORY

				—PLAYOFFS —											
Year	Coach	W	L	т	PCT	ОТ	ShO	PTS	1	W	L	т	PCT	OT	ShO
1996	Lothar Osiander	19	13	0	.594	0-0-0	4-4	49		4	2	0	.667	0-1-0	1-0
1997	Lothar Osiander	3	9	0	.250	0-0-0	1-4	7	(0	0	0	_	0-0-0	0-0
	Octavio Zambrano	13	7	0	.650	0-0-0	1-0	37	(0	2	0	.000	0-0-0	0-1
1998	Octavio Zambrano	24	8	0	.750	0-0-0	2-2	68		2	2	0	.500	0-0-0	0-1
1999	Octavio Zambrano	2	3	0	.400	0-0-0	2-2	2	(0	0	0	_	0-0-0	0-0
	Ralph Perez	- 1	0	0	1.000	0-0-0	0-0	3	(0	0	0	_	0-0-0	0-0
	Sigi SchM	17	9	0	.654	0-0-0	1-2	49		4	2	0	.667	0-0-0	0-1
2000	Sigi SchM	14	10	8	.563	1-2-8	0-0	50		3	1	-1	.700	1-0-1	0-0
2001	Sigi SchM	14	7	5	.635	3-0-5	0-0	47		3	2	2	.571	2-1-2	0-0
2002	Sigi SchM	16	9	3	.625	3-3-3	0-0	51		5	1	0	.833	2-0-0	0-0
2003	Sigi SchM	9	12	9	.450	2-1-9	0-0	36		1	1	0	.500	0-0-0	0-0
2004	Sigi SchM	9	6	7	.568	_	_	34	(0	0	0	_	0-0-0	0-0
	Steve Sampson	2	3	3	.438	_	_	9		1	2	0	.333	0-0-0	0-0
2005	Steve Sampson	13	13	6	.500	_	_	45	(0	0	0	_	0-0-0	0-0
2006	Steve Sampson	2	8	1	.227	_	_	7	(0	0	0	_	0-0-0	0-0
	Frank Yallop	9	7	5	.548	_	_	32	(0	0	0	_	0-0-0	0-0
2007	Frank Yallop	9	14	7	.417	_	_	34		0	0	0	_	0-0-0	0-0
2008	Ruud Gullit	6	8	5	.447	_	_	23	(0	0	0	_	0-0-0	0-0
	Cobi Jones	0	0	1	.500	_	_	- 1	(0	0	0	_	0-0-0	0-0
	Bruce Arena	2	5	3	.350	_	_	9	(0	0	0	_	0-0-0	0-0
2009	Bruce Arena	12	6	12	.600	_	_	48		2	0	2	.750	1-0-1	0-1
2010	Bruce Arena	18	7	5	.683	_	_	59		2	1	0	.667	0-0-0	0-0
2011	Bruce Arena	19	5	10	.706	_	_	67		4	0	0	1.000	0-0-0	0-0
	TOTALS	233	169	90	.565	9-6-25	11-14	767	3	34	16	6	.661	7-2-4	1-4



ALL-TIME ATTENDANCE

REGULAR SEASON

	OVERALL				— 01	N THE R	OAD —		
	RECORD	GAMES	TOTAL	AVERAGE	GAMES	TOTAL	AVERAGE	RANK	LARGEST HOME CROWD
1996	19-13-0	16	462,650	28,916	16	346,210	21,638	1 st	92,216 (6/16/96, 2-2 SOW vs. TB)
1997	16-16-0	16	330,015	20,626	16	246,179	15,386	2nd	53,147 (3/29/97, 0-0 SOL vs. DC)
1998	24-8-0	16	348,549	21,784	16	259,795	16,237	1st	53,655 (7/04/98, 2-0 W vs. KC)
1999	20-12-0	16	282,113	17,632	16	211,658	13,229	2nd	60,433 (7/04/99, 1-2 L vs. MIA)
2000	14-10-8	16	326,392	20,400	16	264,085	16,505	1st	53,844 (7/04/00, 1-0 W vs. CLB)
2001	14-7-5	13	226,035	17,387	13	176,068	13,544	4th	52,634 (7/04/01, 0-2 L vs. CLB)
2002	16-9-3	14	266,664	19,047	14	221,462	15,819	2nd	55,234 (7/04/02, 2-1 W vs. SJ)
2003	9-12-9	15	329,752	21,983	15	209,091	13,939	1 st	27,000 (multiple occasions)
2004	11-9-10	15	357,137	23,809	15	217,411	14,494	1st	27,000 (multiple occasions)
2005	13-13-6	16	387,256	24,204	16	308,241	19,265	1st	27,000 (multiple occasions)
2006	11-15-6	16	333,016	20,814	16	318,870	19,929	1 st	27,000 (multiple occasions)
2007	9-14-7	15	363,782	24,252	15	420,525	28,035	1 st	27,000 (multiple occasions)
2008	8-13-9	15	390,132	26,009	15	421,978	28,132	1st	27,000 (multiple occasions)
2009	12-6-12	15	306,240	20,416	15	298,558	19,904	2nd	27,000 (multiple occasions)
2010	18-7-5	15	321,552	21,437	15	277,839	18,523	2nd	27,000 (multiple occasions)
2011	19-5-10	17	396,693	23,335	17	386,251	22,721	2nd	27,000 (multiple occasions)
тот.	233-169-80	246	5,427,978	22,065	246	4,584,221	18,635	1st	

PLAYOFFS

	OVERALL	_	AT HO	ΛE —	— 01	N THE R	OAD —		
	RECORD	GAMES	TOTAL	AVERAGE	GAMES	TOTAL		RANK	LARGEST HOME CROWD
1996	4-2-0	3	83,276	27,759	2	28,250	14,125	1st	30,231 (10/02/96, 2-0 W vs. SJ)
1997	0-2-0	1	18,921	18,921	1	11,248	11,248	1st	18,921 (10/05/97, 0-0 SOL vs. DAL)
1998	2-2-0	2	35,154	17,577	2	40,874	20,437	3rd	25,107 (10/10/98, 0-1 L vs. CHI)
1999	4-2-0	3	59,382	19,794	2	20,358	10,179	1st	25,703 (11/11/99, 3-1 W vs. DAL)
2000	3-1-1	2	34,700	17,350	3	25,718	8,573	1st	20,849 (10/03/00, 2-1 W vs. KC)
2001	3-2-2	3	27,834	9,278	3	36,649	12,216	6th	11,580 (9/23/01, 1-1 T vs. MET)
2002	5-1-0	3	54,040	18,013	2	21,851	10,926	1st	24,742 (10/05/02, 4-0 W vs. COL)
2003	1-1-0	1	20,201	20,201	1	14,145	14,145	1st	20,201 (11/01/03, 2-0 W vs. SJ)
2004	1-2-0	1	20,026	20,026	2	19,959	9,980	1st	20,026 (10/30/04, 2-0 W vs. COL)
2005	3-0-1	1	17,466	17,466	2	30,613	15,307	3rd	17,466 (10/23/05, 3-1 W vs. SJ)
2009	2-0-2	2	52,373	26,187	1	25,218	25,218	3rd	27,000 (11/08/09, 1-0 W vs. CHV)
2010	2-1-0	2	54,000	27,000	1	35,521	35,521	2nd	27,000 (multiple occasions)
2011	4-0-0	2	50,437	25,219	1	22,663	22,663	2nd	27,000 (11/03/11, 2-1 W vs. NY)
TOT	34-17-5	26	527 810	20 300	23	333 067	14 481	1.4	

TOP TEN ALL-TIME HOME ATTENDANCES

TOP TEN ALL-TIME ROAD ATTENDANCES

Date	Орр.	Result	Attendance	Date	Орр.	Result	Attendance
June 16, 1996	Tampa Bay	W 3-2 (SO)	92,216	Aug. 10, 2005	Chivas USA	W 1-0	88,816
April 13, 1996	MetroStars	W 2-1	69,255	Aug. 9, 2006	Houston	W 1-0	70,550
July 4, 1996	New England	L 0-1	62,703	Aug. 18, 2007	New York	L 4-5	66,237
July 4, 1999	Miami	L 1-2	60,433	June 9, 1996	MetroStars	W 4-0	53,250
July 4, 2002	San Jose	W 2-1	55,234	July 19, 2008	New York	T 2-2	46,754
July 4, 2000	Columbus	W 1-0	53,844	Aug. 9, 2007	D.C. United	L 0-1	46,686
July 4, 1998	Kansas City	W 2-0	53,655	June 14, 2008	San Jose	W 3-0	39,872
March 29, 1997	D.C. United	L 0-1 (SO)	53.147	Aug. 30, 2008	New England	T 2-2	39,256
July 4, 2001	Columbus	L 0-2	52.634	Aug. 8, 1998	Chicago	W 2-1	37,122
July 4, 1997	New England	W 2-0	51,704	May 8, 2010	Seattle	W 4-0	36,273



RECORDS

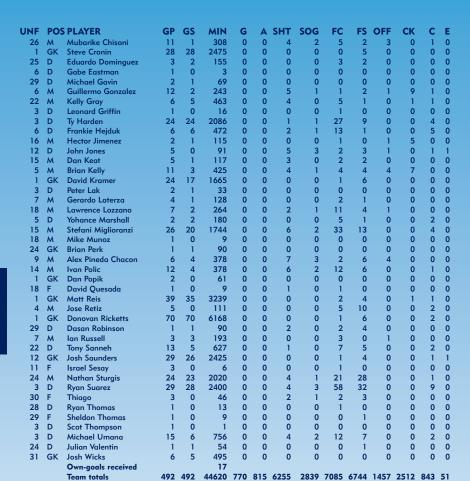
ALL-TIME STATISTICS (233-169-90, 767 pts.)

ALL-TIME SCORING & GOALKEEPING

ALL	- 1111	ME SIAIISII	C5 (23:	3-169	-90), /	6/	pts.)						
UNF	POS	PLAYER	GP	GS	MIN	G	Α	SHT	SOG	FC	FS	OFF	СК	С	Ε
10	М	Landon Donovan	168	159	14569	83	65	344	192	176	265	74	440	21	0
13	M	Cobi Jones	306	281	25157	70	91	458	247	239	637	163	529	25	0
20	F	Carlos Ruiz	82	72	6680	51	8	256	149	200	207	118	9	21	1
14	F	Edson Buddle	87	74	6352	42	5	240	114	124	100	81	2	9	0
10	М	Mauricio Cienfuegos	206	198	17710	35	80	285	141	202	340	49	156	25	-1
29	F	Eduardo Hurtado	50	49	4270	30	-11	160	92	89	60	62	0	8	0
- 11	F	Welton	69	48	4394	28	15	115	62	88	83	63	31	5	1
3	D	Greg Vanney	193	182	16273	21	20	174	74	247	122	8	226	33	0
- 11	F	Harut Karapetyan	73	49	4039	18	9	153	74	57	57	41	106	2	0
7	M	Jovan Kirovski	104	70	6066	18	9	150	59	100	76	40	72	11	1
17	D	Ezra Hendrickson	139	119	10973	17	26	126	53	208	76	20	1	22	5
11 21	M F	Sasha Victorine Alan Gordon	121 99	109 58	9758 5147	17 16	20 12	157 157	75 64	128 160	144 86	37 63	1 0	3 12	0
7	F	Herculez Gomez	53	35	3315	16	5	109	51	72	99	39	13	10	0
84	М	Clint Mathis	74	43	4346	15	17	146	49	55	58	28	14	6	2
8	M	Peter Vagenas	183	164	14511	14	25	112	39	244	228	9	42	22	1
27	F	Carlos Hermosillo	34	34	2810	14	15	77	46	51	39	37	0	3	i
15	F	Luis Hernandez	30	27	2596	12	9	109	53	65	79	50	2	11	0
15	F	Alejandro Moreno	61	29	2975	12	6	62	31	66	103	19	0	- 1	0
23	М	David Beckham	74	68	6081	11	31	100	36	60	106	6	253	20	1
12	М	Simon Elliott	122	115	10585	10	33	204	75	109	130	5	149	11	0
5	М	Martin Machon	61	56	5025	10	20	93	45	66	56	8	57	4	0
18	M	Mike Magee	66	48	4068	8	7	71	27	57	69	- 11	27	7	0
5	D	Chris Albright	116	105	9075	7	18	143	62	191	151	9	0	27	1
30	D	Alexi Lalas	59	54	4888	7	7	46	28	106	41	3	0	-11	0
- 11	F	Chad Barrett	27	20	1583	7	5	49	19	13	15	10	0	0	0
20	D	Paul Caligiuri	113	102	9040	6	12	63	25	140	102	6	26	20	2
9	F	Gavin Glinton	51	13	1926	6	5	51	31	27	54	15	0	3	0
19	M	Juninho	55	55	4562	6	4	69	22	72	69	0	14	9	1
17	D	Jose Vasquez	27	15	1415	6	2	33	19	47 150	26	6	0	6	0
6 23	M D	Danny Pena	103 103	97 95	8320 8814	5 5	4	112 54	37 22	196	114 81	2	0	30 27	2
19	F	Danny Califf Brian Mullan	31	19	1828	5	4	44	24	33	30	22	0	1	i
4	D	Omar Gonzalez	87	87	7791	5	2	44	14	67	53	0	0	16	Ö
5	D	Sean Franklin	93	88	7974	4	11	41	13	66	40	5	Ö	6	Ö
14	D	Tyrone Marshall	125	113	10122	4	8	50	16	220	91	5	0	29	2
10	М	Andreas Herzog	27	25	2048	4	7	68	26	27	48	2	97	7	0
21	F	Roy Myers	27	25	2119	4	7	33	21	60	60	- 11	6	5	0
14	М	Chris Armas	50	48	4009	4	6	42	18	90	62	4	3	6	1
5	D	Steve Jolley	66	54	4919	4	4	25	14	81	47	2	0	6	0
27	F	Joseph Ngwenya	40	15	1623	4	2	29	14	32	50	16	0	0	0
26	М	Sebastien Vorbe	19	10	915	4	0	18	7	24	18	3	0	- 1	0
6	M	Eddie Lewis	48	32	2864	3	6	44	23	38	43	9	43	6	3
7	M	Zak Ibsen	50	24	2338	3	5	41	21	39	26	6	4	5	0
18	M	Kyle Martino	35	31	2483	3	2	36	14 15	43	65	10	17	7	2
3 17	D F	Mark Semioli Diego Serna	40 10	38 8	3468 660	3	2	24 8	5	55 14	62 14	7 1	0	6 1	0
9	F	Juan Pablo Angel	22	17	1519	3	1	39	16	20	7	24	0	0	0
9	F	Seth George	23	6	660	3	Ö	18	11	18	12	19	0	2	0
20	F	Carlos Pavon	18	10	978	3	Ö	29	10	6	21	24	ĭ	0	0
25	F	Santino Quaranta	18	13	990	3	Ö	16	5	9	12	2	7	2	Ö
7	М	Chris Klein	90	64	6036	2	15	54	22	54	35	7	12	3	0
2	D	Todd Dunivant	129	128	11433	2	10	47	22	106	98	12	16	9	0
12	М	Guillermo Jara	37	8	1191	2	7	37	14	24	14	6	- 11	- 1	0
27	M	Bryan Jordan	48	13	1685	2	3	13	7	33	26	4	0	5	0
25	F	Marvin Quijano	24	- 11	1082	2	3	25	13	20	35	14	2	2	0
17	F	Tristan Bowen	18	10	879	2	2	22	11	10	9	4	0	3	0
4	D	Adam Frye	48	22	2259	2	2	23	- 11	34	35	3	0	4	0
19	D	Arash Noamouz	12	11	852	2	2	6	4	5	14	0	0	0	0
20	D	A.J. DeLaGarza	69	65	5688	2	1	7	4	59	76	2	0	8	0
14	F	Robbie Keane	4	3	275	2	1	5	3	1	1	6	0	0	0

LINIE	DOG	DIAVED	GP	GS	MAINI			SHT	SOG	FC	FS	OFF	СК		E
UNF 6	M	PLAYER Jorge Salcedo	GP 37	25	MIN 2381	G 2	A 1	3 П І	30G 8	27	26	1	LK 1	C 5	0
11	F	Alecko Eskandarian	37	3	213	2	Ö	9	5	5	20	0	Ö	2	0
20	F	Robbie Findley	9	3	379	2	0	11	5	8	10	4	Ô	0	0
26	F	Cornell Glen	4	3	235	2	0	7	5	7	6	2	0	2	0
26	M	Michael Stephens	50	33	2993	- 1	9	26	- 11	26	10	0	- 1	7	0
12	М	Ned Grabavoy	34	22	1934	- 1	6	22	9	30	37	- 1	28	2	0
7	М	Wellington Sanchez	12	9	688	- 1	4	15	8	21	24	2	- 11	5	0
8	M	Chris Birchall	57	46	4055	- 1	3	65	15	64	35	1	0	10	1
20	F	Ednaldo da Conceicao	20	9	970	1	3	15	7	20	13	18	0	4	0
6 25	M F	Josh Gardner	21 24	12 14	1096 1165	1	3	14 30	5 8	25 19	17 22	4 10	8	3	0
21	М	Miguel Lopez Dema Kovalenko	24	23	1949	i.	2	19	8	37	27	10	0	3	1
21	F	Arturo Torres	27	8	934	i i	2	19	10	20	8	Ö	Ö	1	Ö
88	M	Alex Cazumba	18	8	830	i i	ī	10	3	10	18	1	12	i	0
26	M	Ely Allen	12	11	848	- 1	- 1	15	8	25	- 11	2	0	2	0
15	М	Alvaro Pires	19	16	1253	- 1	- 1	9	3	27	28	0	0	4	1
9	F	Brian Ching	8	- 1	228	- 1	- 1	4	2	6	- 1	2	0	0	0
17	F	Adam Cristman	- 11	5	527	- 1	- 1	8	2	14	18	8	0	0	0
4	D	Robin Fraser	129	127	11207	- 1	- 1	19	4	145	77	0	0	19	3
32	D	Brandon McDonald	16	10	1036	- 1	- 1	12	5	19	11	3	0	4	0
17	F	Guillermo Ramirez	24	18	1593	1	1	62	30	26	47	3	2	2 10	0
4 27	M D	Marcelo Saragosa Pablo Chinchilla	40 19	36 17	3201 1400	1	0	15 7	4 2	101 11	82 9	0	0	2	0
19	М	Michael Enfield	11	3	375	i.	0	6	2	- 1	2	3	1	0	0
21	F	John Garvey	13	3	517	i.	Ö	10	5	5	7	0	2	Ö	0
19	M	Winston Griffiths	6	4	310	i i	Ö	6	4	7	5	Ô	ī	Ö	0
6	D	Kevin Harmse	17	13	1171	1	0	6	3	22	15	Ō	0	6	1
- 11	F	Nate Jaqua	10	9	770	- 1	0	23	8	19	17	3	0	3	0
22	D	Leonardo	17	17	1485	- 1	0	6	2	16	13	0	0	- 1	0
7	М	Antonio Martinez	4	3	212	- 1	0	2	- 1	3	4	- 1	0	0	0
32	F	Jack McBean	1	- 1	90	- 1	0	- 1	1	1	4	3	0	0	0
25	F	Ante Razov	6	1	251	- 1	0	13	7	2	6	2	0	0	0
16	M	Brian Taylor	11	5	413	1	0	9	4	13	14	5	0	1	1
8 27	D F	Brad Wilson	25 10	17 8	1191 651	1	0	10 17	3 9	32 11	8 7	1 10	8	5 1	0
16	М	John Wolyniec Joe Franchino	64	40	3538	0	7	32	9	72	50	2	1	9	0
17	M	Paulo Nagamura	54	50	4400	Ö	6	51	17	91	79	2	Ö	12	0
2	D	Mike Randolph	39	30	2919	Ō	4	14	6	26	37	2	Ô	5	0
9	GK	Jorge Campos	43	43	3847	0	3	2	1	4	12	3	1	5	1
4	D	Ante Jazic	44	41	3559	0	3	6	2	38	34	6	0	4	0
22	GK	Kevin Hartman	243	238	21735	0	2	0	0	4	56	0	0	3	1
18	D	Hong Myung-Bo	38	34	3154	0	2	8	1	39	19	0	7	6	0
15	M	Quavas Kirk	33	15	1431	0	2	- 11	2	18	23	3	0	0	0
29	D	Ricky Lewis	26	15	1653	0	2	0	0 2	25	19	1	0	1	0
19 6	M D	Josh Tudela Craig Waibel	23 21	20 11	1762 1139	0	2	6 7	3	25 25	13 7	0	0	5 3	0
17	D	Abel Xavier	20	19	1754	0	2	5	1	20	13	0	0	5	1
3	D	Gregg Berhalter	52	50	4445	Ö	ī	14	i	76	47	2	ĭ	8	2
8	F	Jose Botello	10	0	191	0	1	5	1	12	3	2	- 1	0	0
4	М	Paul Broome	29	23	2028	0	- 1	5	3	33	27	2	0	7	0
6	D	Dan Calichman	68	68	5902	0	- 1	16	4	81	72	1	0	15	0
23	М	Daniel Hernandez	29	12	1311	0	- 1	22	- 11	21	37	0	0	2	0
15	D	Ugo Ihemelu	54	52	4641	0	- 1	- 1	0	103	84	- 1	0	12	1
15	D	Manny Motajo	20	16	1486	0	- 1	5	1	35	13	0	0	5	0
26	M	Jesus Ochoa	19	11	923	0	- 1	12	2	9	16	0	3	0	0
20	D	Curt Onalfo	13	7	688	0	1	5	1	23	6	0	0	4	0
30 7	M F	Kyle Patterson	3	2 0	127	0	1	1 0	0	2 1	2 1	0	0	0	0
16	D D	Andrew Shue Kyle Veris	5 18	14	96 1274	0	1	13	3	21	9	1	0	4	0
28	D	Chris Aloisi	4	3	281	0	0	13	0	10	7	0	0	3	0
7	F	Isaias Bardales Jr.	13	1	291	0	0	6	3	9	16	2	0	0	0
3	D.	Benjamin Benditson	2	i i	106	Ö	ŏ	Ö	0	ó	1	ō	ő	Ö	Ö
16	M	Alex Bengard	7	0	82	Ō	0	2	2	4	0	Ō	Ō	1	0
25	F	Marc Burch	3	0	27	0	0	0	0	0	- 1	0	0	0	0
1	GK	Joe Cannon	29	29	2610	0	0	0	0	2	5	0	0	- 1	0
30	M	Paolo Cardozo	17	8	821	0	0	26	9	18	30	4	4	1	0
27	F	Mike Caso	1	- 1	45	0	0	0	0	0	0	0	0	0	0

12 D Troy Roberts



ALL-TIME SCORING & GOALKEEPING

INDIVIDUAL GOALKEEPING

492 492 44620 624 641 5860 2521 6907 6914 1646 2267 879 74

UNF POS	GOALKEEPER	GP	GS	MIN	SHTS	SV	GA	GAA	PG	PA	w		т	so
	GOALKEEPER	GP	GS				GA		PG	PA				30
18 F	Mike Magee	1	0	45	3	3	0	0.00	0	0	0	0	- 1	0
24 GK	Brian Perk	1	- 1	90	2	2	0	0.00	0	- 1	0	0	- 1	1
1 GK	Donovan Ricketts	70	70	6168	270	202	63	0.92	6	7	35	15	18	27
12 GK	Josh Saunders	29	26	2425	105	76	28	1.04	4	4	15	5	7	- 11
22 GK	Kevin Hartman	243	238	21735	1226	903	286	1.18	23	33	116	85	39	62
9 GK	Jorge Campos	43	43	3612	221	162	50	1.25	2	3	25	13	0	8
1 GK	Matt Reis	39	35	3239	179	125	50	1.39	4	5	17	10	7	9
1 GK	Dan Popik	2	0	61	3	2	- 1	1.48	0	0	0	- 1	0	0
1 GK	Joe Cannon	29	29	2610	171	119	46	1.59	4	5	9	13	7	5
1 GK	David Kramer	24	17	1665	138	91	35	1.89	6	6	8	12	0	3
1 GK	Steve Cronin	28	28	2475	170	112	53	1.93	3	3	7	13	7	2
31 GK	Josh Wicks	6	5	495	33	20	12	2.18	0	0	- 1	2	3	0
	Team totals	492	492	44620	2521	1817	624	1.26	52	67	233	169	90	131
	Opponent totals	492	492	44620	2840	1958	770	1.55	64	81	169	233	90	111

ALI	_TIM	16 R	ESERV	les !	STAT	ristic	5

DOS		IME RE	:SER GS	WES S	SIAII G		.5	E
POS F	PLAYER Chiatra	GP 7	GS 7	620	9	A 0	C 1	0
F	Gavin Glinton Herculez Gomez	11	10	967	8	6	2	0
F	Joseph Ngwenya	9	7	498	6	2	0	0
M	Mamba Chisoni	12	11	779	5	0	0	0
F	Bryan Jordan	15	15	1264	5	0	2	0
F	Alan Gordon	13	10	857	4	2	2	0
M	Josh Gardner	21	19	1599	3	2	4	1
F	Mike Caso	11	11	963	3	1	7	0
М	Hector Jimenez	9	9	786	3	0	- 1	0
M	Santino Quaranta	4	2	217	3	0	0	0
F	Israel Sesay	18	18	1595	2	4	- 1	0
F	Carlos Ruiz	2	2	180	2	2	0	0
F	Adam Cristman	7	6	495	2	1	0	0
F	Josh Hansen	5	5	462	2	0	0	0
F	Mike Enfield	23	17	1573	1	6	4	0
М	Guillermo Gonzalez	15	13	1009	1	4	2	0
М	Ned Grabavoy	10	9	694	1	3	3	0
М	Josh Tudela	18	18	1530	1	3	3	0
M	Paolo Cardozo	9	8	718	1	2	0	0
M	Johnny Bravo (G)	9	8	718	1	1	2	0
F	Ahmed Khalil (G)	3	1	169	1	1	0	0
D	Ryan Thomas	8	8	720	1	1	0	0
D	Gregg Berhalter	4	3	301	1	0	0	0
F	Jason Boyce (G)	7	3	421 289	1	0	2	0
M	Edson Buddle	12	11	1035	1	0	0	0
F	Taylor Canel (G) Robbie Findley	4	1	196	i	0	i	0
D	Ugo Ihemelu	2	i	101	i	0	i	0
М	David Johnson	6	5	468	i	0	i	0
M	Paulino Le Petit (G)	1	1	90	i	0	0	0
F	Miguel Lopez	4	3	223	i	0	0	0
M	Paulo Nagamura	i	1	90	1	0	1	0
M	Guillermo Ramirez	2	2	135	1	0	0	0
D	Troy Roberts	19	18	1563	1	0	3	0
D	Mark Schulte (G)	2	2	180	1	0	0	0
D	Kyle Veris	16	16	1434	1	0	5	0
F	Ednaldo da Conceicao	10	7	539	0	4	- 1	0
F	Jack McBean	5	4	317	0	4	0	0
М	Quavas Kirk	11	9	618	0	2	0	0
M	Ely Allen	8	5	562	0	1	2	0
D	Pablo Chinchilla	6	6	483	0	1	0	0
M	Eric Denton (G)	2	2	180	0	1	1	0
GK	Lance Friesz	10	9	810	0	1	0	0
M	Dru Hoshimiya (G)	2	8	180 720	0	1	0	2
M	Jovan Kirovski Kyle Martino	3	3	294	0	i	1	0
M	Mike Munoz	10	6	596	0	i	o	0
D	Aaron Lopez (G)	5	4	382	0	i	0	1
М	Rodrigo Lopez (G)	1	1	90	0	i	0	0
D	Mike Randolph	16	16	1390	0	i	0	0
М	Ryan Shaw (G)	5	4	353	0	i	1	0
M	Peter Vagenas	5	5	287	0	1	0	0
M	Vardan Adzemian	6	6	540	0	0	2	0
GK	Charles Alamo	1	0	34	0	0	0	0
D	Sean Alvarado	2	2	110	0	0	0	0
F	Juan Pablo Angel	1	1	45	0	0	0	0
M	Kevin Ara (G)	3	0	58	0	0	0	0
M	Jeremy Barlow	4	1	153	0	0	0	0
F	Chad Barrett	2	0	78	0	0	0	0
D	Ben Benditson	6	5	447	0	0	0	0
M	Emmanuel Bentil (G)	3	2	163	0	0	1	0

Opponent totals

ALL-1	TIME RESERVES STATISTICS
	CALARY CONTRACTOR OF THE CONTR

POS	PLAYER	GP	GS	MIN	G	A	С	Ε
М	Erick Bertsche (G)	1	0	11	0	0	0	0
М	Federico Bianchi (G)	1	1	90	0	0	0	0
М	Chris Birchall	4	4	313	0	0	0	0
D	Scott Bolkan	2	1	108	0	0	0	0
F	Tristan Bowen (G)	4	3	257	0	0	0	0
D	Paul Broome	4	4	329	0	0	1	0
M	March Burch	5	5	423	0	0	1	0
D	Dan Cerwinske (G)	1	1	90	0	0	0	0
F	Ante Cop (G)	1	0	18	0	0	0	0
GK	Steve Cronin	34	26	2513	0	0	1 0	0
D F	Kyle Davies	5 1	4 1	313 63	0	0	0	0
F	Thiago de Souza Justin Dhillon (A)	3	0	48	0	0	0	0
D	Eduardo Dominguez	4	3	311	0	0	0	0
D	Cameron Dunn (G)	5	5	450	0	0	1	0
D	Brian Dunseth	4	3 4	356	0	0	1	0
D	Omar Elminoufi (G)	2	2	180	0	0	0	0
D	Corey Farabi (G)	1	1	90	0	0	0	0
D	Greg Folk (G)	3	3	270	0	0	0	0
М	Joe Franchino	1	1	45	0	0	0	0
D	Sean Franklin	i	i	90	0	0	0	0
D	Michael Gavin	11	7	696	0	0	3	0
F	Cornell Glen	1	1	81	0	0	0	0
GK	Steve Gonzalez (G)	2	2	151	0	0	0	0
F	Steve Gonzales (G)	1	0	60	0	0	0	0
M	Jobobi Goodfellow (G)	2	2	180	0	0	0	0
M	Leonard Griffin (G)	4	2	254	0	0	1	0
D	Ty Harden	1	0	7	0	0	0	0
М	Kevin Harmse	i	1	45	0	0	0	0
M	Jeff Heckman (G)	i	0	18	0	0	0	0
D	Frankie Hejduk	5	5	426	0	0	0	0
F	David Hernandez (G)	1	0	45	0	0	0	0
GK	Vito Higgins	i	Ö	45	0	0	0	0
M	Grady Howe (A)	i	Ö	12	Ö	0	0	Ö
D	Ante Jazic	5	3	241	0	Ô	0	0
D	John Jones (G)	1	0	33	0	0	0	0
M	Dan Keat	8	6	622	Ō	Ö	2	0
М	Chuck Kim (G)	2	0	69	0	0	1	0
GK	Jordan King (G)	1	1	90	0	0	0	0
D	Gordon Kljestan (G)	6	6	513	0	0	0	0
D	Athanasios Koubouras (G)	1	0	45	0	0	0	0
М	Tony Lawson (G)	1	0	15	0	0	0	0
М	Wilmer Lopez (G)	6	4	444	0	0	0	0
М	Mike Magee	2	2	109	0	0	0	0
М	Roman Manak (G)	2	0	90	0	0	1	0
М	Ty Maurin (G)	1	1	45	0	0	0	0
М	Dustin McCarty	8	5	490	0	0	0	0
М	Brandon McDonald	4	3	298	0	0	0	0
М	Carlos Menjivar (G)	3	1	145	0	0	0	0
М	Stefani Miglioranzi	4	4	432	0	0	0	0
М	Stoian Mladenov (G)	1	0	45	0	0	0	0
М	Richard Mupfudze (G)	1	1	45	0	0	0	0
M	Drew Murphy (A)	1	0	5	0	0	0	0
M	Joel Murphy (G)	1	0	13	0	0	0	0
D	Kevin Murray (G)	1	0	45	0	0	0	0
D	Michael Nsien (G)	5	5	450	0	0	2	0
M	Jeff Payeras (A)	1	0	45	0	0	0	0
GK	Brian Perk	5	5	450	0	0	0	0
D	Andy O'Shay (G)	9	9	792	0	0	1	0
М	Brandon Owens (G)	3	2	183	0	0	0	0

ALL-TIME RESERVES STATISTICS

POS	PLAYER	GP	GS	MIN	G	A	С	E
М	Daniel Paladini	6	2	323	0	0	- 1	0
М	Raul Palomares (G)	8	5	463	0	0	1	0
D	Trevor Persons (G)	2	1	108	0	0	0	0
М	Alvaro Pires	7	5	387	0	0	0	1
GK	Donovan Ricketts	1	1	90	0	0	0	0
D	Dasan Robinson	1	1	90	0	0	0	0
F	Mario Rodriguez (A)	1	0	1	0	0	0	0
M	Chris Rosselli (G)	1	0	10	0	0	0	0
D	Tim Roty (G)	1	1	90	0	0	0	0
D	Ian Russell	3	3	250	0	0	- 1	0
F	Blake Ryan (G)	1	0	25	0	0	0	0
M	Marcelo Saragosa	3	3	225	0	0	- 1	0
GK	Josh Saunders	5	4	375	0	0	0	0
D	Lawrence Smalls (G)	4	2	240	0	0	0	0
М	Darren Spicer (G)	1	1	90	0	0	0	0
М	Michael Stephens	5	4	248	0	0	2	- 1
D	Khari Stephenson (G)	1	1	69	0	0	0	0
М	Nathan Sturgis	7	6	554	0	0	0	0
F	Matt Taylor (G)	1	1	90	0	0	0	0
D	Matt Tilley (A)	2	0	76	0	0	0	0
M	Carlos Torres (G)	1	0	7	0	0	0	0
D	Javan Toure (A)	2	0	31	0	0	0	0
D	Michael Umana	5	4	367	0	0	- 1	0
D	Ryan Valdez (G)	1	1	90	0	0	0	0
D	Julian Valentin	10	10	900	0	0	1	0
F	Jose Villarreal (A)	1	0	2	0	0	0	0
M	Diego Walsh (G)	1	1	45	0	0	0	0
M	Will Weatherly (G)	1	1	90	0	0	0	0
D	Brent Whitfield (G)	3	3	212	0	0	1	0
GK	Josh Wicks	9	9	630	0	0	1	0
D	Darren Williams (G)	2	2	147	0	0	1	0
D	Kevin Wilson (G)	1	1	90	0	0	0	0
W	Riley Wolfe (A)	1	0	1	0	0	0	0
F	John Wolyniec	2	2	155	0	0	0	0
	Total	56	56	5040	80	64	82	4

GAME-WINNING GOALS: Herculez Gomez 4, Gavin Glinton 2, Mamba Chisoni 1, Adam Cristman 1, Guillermo Gonzalez 1, Alan Gordon 1, Joseph Ngwenya 1, Santino Quaranta 1
GAME-WINNING ASSISTS: Paolo Cardozo 1, Mike Caso 1, Pablo Chinchilla 1, Lance Friesz 1, Josh Gardner 1, Guillermo Gonzalez 1, Aaron Lopez 1, Joseph Ngwenya 1, Carlos Ruiz 1, Israel Sesay 1
PENALTY KICK GOALS/ATTEMPTS: Bryan Jordan 2-2, Edson Buddle 1-1, Ned Grabavoy 1-1, Joseph Ngwenya 1-1, Santino Quaranta 1-1, Carlos Ruiz 1-1

RESERVES INDIVIDUAL GOALKEEPING

POS	GOALKEEPER	GP	GS	MIN	GA	GAA	PG	PA	W	L	т	SO
D	Eduardo Dominguez	- 1	0	- 11	0	0.00	0	0	0	0	0	0
GK	Josh Wicks	9	9	630	12	1.70	3	3	0	3	2	0
GK	Josh Saunders	5	4	375	10	2.40	- 1	- 1	0	4	0	0
GK	Steve Cronin	32	25	2455	52	1.91	- 1	3	8	14	6	4
GK	Brian Perk	5	5	450	0	2.00	0	0	- 1	2	2	0
GK	Donovan Ricketts	- 1	- 1	90	2	2.00	0	0	0	- 1	0	0
GK	Lance Friesz	10	9	754	2	2.63	0	0	2	5	2	- 1
GK	Charles Alamo	- 1	0	34	- 1	2.65	0	0	0	- 1	0	0
GK	Jordan King (G)	- 1	- 1	90	3	3.00	- 1	- 1	- 1	0	0	0
GK	Steve Gonzalez (G)	2	2	151	6	3.58	0	0	0	2	0	0
	Team totals	56	56	5040	118	2.11	6	8	12	32	12	5

⁽G) - Guest Player



⁽A) - Academy Player



INDIVIDUAL LEADERS (ALL-TIME)

ALL-TIME LEADERS

INDIVIDUAL	CEA	NDEKS	(ACC-11IVIC)					
GAMES PLAYED			SHOTS			EJECTIONS (RED (CARDS)	
PLAYER		GP	PLAYER	GP	SHOTS	PLAYER	GP	RC
Cobi Jones		306	Cobi Jones	306	458	Ezra Hendrickson	139	5
Kevin Hartman		243	Landon Donovan	168	344	Robin Fraser	129	3
Mauricio Cienfuegos		206	Mauricio Cienfuegos	206	285	Eddie Lewis	48	3
Greg Vanney		193	Carlos Ruiz	82	256	Gregg Berhalter	52	2
Peter Vagenas		183	Edson Buddle	87	240	Paul Caligiuri	113	2 2 2 2
Landon Donovan		168	Simon Elliott	122	204	Alan Gordon	99	2
Ezra Hendrickson Todd Dunivant		139 129	Greg Vanney	193 50	174 160	Tyrone Marshall	125 35	2
Robin Fraser		129	Eduardo Hurtado Alan Gordon	50 99	157	Kyle Martino Clint Mathis	35 74	2
Tyrone Marshall		125	Sasha Victorine	121	157	Danny Pena	103	2
Tyrone Marshall		123	Sasila Victorine	121	137	Duffiny Feria	103	
GAMES STARTED			SHOTS ON GOAL			CORNER KICKS		
PLAYER		GS	PLAYER	GP	SOG	PLAYER	GP	СК
Cobi Jones		281	Cobi Jones	306	247	Cobi Jones	306	529
Kevin Hartman		238	Landon Donovan	168	192	Landon Donovan	168	440
Mauricio Cienfuegos		198	Carlos Ruiz	82	149	David Beckham	74	253
Greg Vanney		182	Mauricio Cienfuegos	206	141	Greg Vanney	193	226
Peter Vagenas		164	Edson Buddle	87	114	Mauricio Cienfuegos	206	156
Landon Donovan		159	Eduardo Hurtado	50	92	Simon Elliott	122	149
Todd Dunivant		128	Simon Elliott	122	75	Harut Karapetyan	73	106
Robin Fraser		127	Sasha Victorine	121	75	Andreas Herzog	27	97
Ezra Hendrickson		119	Harut Karapetyan	73	74	Jovan Kirovski	104	72
Simon Elliott		115	Greg Vanney	193	74	Martin Machon	61	57
MINUTES PLAYED			FOUR COMMITTE			OFFSIDES		
			FOULS COMMITTE				CD.	055
PLAYER Cobi Jones		MIN 25157	PLAYER	GP 193	FC 247	PLAYER Cobi Jones	GP 306	OFF 163
Kevin Hartman		21735	Greg Vanney Peter Vagenas	183	247	Carlos Ruiz	82	118
Mauricio Cienfuegos		17710	Cobi Jones	306	239	Edson Buddle	87	81
Greg Vanney		16273	Tyrone Marshall	125	220	Landon Donovan	168	74
Landon Donovan		14569	Ezra Hendrickson	139	208	Alan Gordon	99	63
Peter Vagenas		14511	Mauricio Cienfuegos	206	202	Welton	69	63
Todd Dunivant		11433	Carlos Ruiz	82	200	Eduardo Hurtado	50	62
Robin Fraser		11207	Danny Califf	103	196	Luis Hernandez	30	50
Ezra Hendrickson		10973	Chris Albright	116	191	Mauricio Cienfuegos	206	49
Simon Elliott		10585	Landon Donovan	168	176	Harut Karapetyan	73	41
GOALS	C.D.	60416	FOULS SUFFERED	CD.		GAME-WINNING		CWC
PLAYER	GP	GOALS	PLAYER	GP	FS	PLAYER	GP	GWG
Landon Donovan	168	83	Cobi Jones	306	637	Landon Donovan	168	22
Cobi Jones Carlos Ruiz	306 82	70 51	Mauricio Cienfuegos Landon Donovan	206 168	340 265	Carlos Ruiz Edson Buddle	82 87	16 14
Edson Buddle	87	42	Peter Vagenas	183	203	Cobi Jones	306	13
Mauricio Cienfuegos	206	35	Carlos Ruiz	82	207	Mauricio Cienfuegos	206	11
Eduardo Hurtado	50	30	Chris Albright	116	151	Ezra Hendrickson	139	9
Welton	69	28	Sasha Victorine	121	144	Greg Vanney	193	ģ
Greg Vanney	193	21	Simon Elliott	122	130	Eduardo Hurtado	50	8
Harut Karapetyan	73	18	Greg Vanney	193	122	Jovan Kirovski	104	7
Jovan Kirovski	104	18	Danny Pena	103	114	Clint Mathis	74	7
ASSISTS						GAME-WINNING A		
PLAYER	GP	ASTS	CAUTIONS (YELLO	W CAI	RDS)	PLAYER	GP	GWA
Cobi Jones	306	91	PLAYER	GP	YC	Cobi Jones	306	30
Mauricio Cienfuegos	206	80	Greg Vanney	193	33	Mauricio Cienfuegos	206	28
Landon Donovan	168	65	Danny Pena	103	30	Landon Donovan	168	17
Simon Elliott	122	33	Tyrone Marshall	125	29	Simon Elliott	122	10
David Beckham	74 139	31 26	Chris Albright	116 103	27 27	Greg Vanney	193 74	10 9
Ezra Hendrickson	183	26 25	Danny Califf	206	27	David Beckham Ezra Hendrickson	74 139	9
Peter Vagenas Martin Machon	61	25 20	Mauricio Cienfuegos Cobi Jones	306	25 25	Peter Vagenas	183	9
Greg Vanney	193	20	Ezra Hendrickson	139	23	Carlos Hermosillo	34	6
Sasha Victorine	121	20	Peter Vagenas	183	22	Sasha Victorine	121	6
Sasila Fictorine	.21	20	Landon Donovan	168	21	Sasila Fictorine	121	3
			Carlos Ruiz	82	21			

National Collaboration Player Pla								
PLAYER GP HATS Cobi Jones ST A Cobi Jones								
Cobi Dones 306							VG.	
Eduardo Hurtado 50 3								
Education Denova 168 2								
Landon Donovon 168 2								, 1.10
Martin Machon 61 1							,	
Algoindro Moreno			1			WINDLINE DOT		
Carlos Ruiz School Victorine 9758 20 0.18 Joge Camps 43 25 13 0.658 Joge Vasure 27 Pater Vogenss 1415 25 0.16 Joge Camps 43 25 13 0.658 Joge Camps 43 10 Joge Camps 43 Joge Camps 43 10 Joge Camps 43 Joge C							OST TIED	DCT
Peter Vagenes 15 Peter Vagenes 16273 20 0.11								
Multi-Cola Games Aliminum: 20 assists Aliminum: 20 wins Aliminum: 20 wins Aliminum: 20 assists Aliminum: 20 wins Aliminum:		27	1					
MUIT-GOAL GAMES PLAYER GF GAMES Landon Donovon 168 19 19 10 15 20 12 PLAYER GF SHOTS GOALS PCT PLAYER GF WON Carlos Ruiz 20 12 PLAYER GF SHOTS GOALS PCT PLAYER GF WON Carlos Ruiz 20 15 20 15 20 20 20 20 20 20 20 2					20 0.11		85 39	.565
PLYER	MULTI-GOAL GAME	s		Minimum: 20 assists		Minimum: 20 wins		
Carlos Ruiz S2 12 PLAYER S SHOTS GOALS PCT PLAYER CGP WON								
Cobi Jones 306								
Eduardo Hurtado 50 6 Carlos Ruiz 82 256 119.9 Jores Campos 43 25. Mauricio Cientuegos 206 265 285 276 119.9 Jores Campos 43 25. Mauricio Cientuegos 206 265 285 276 277 27 27 27 27 28 25 256 277 27 27 27 28 277 27 28 277 27 28 277 27 28 277 27 28 277 27 27 28 277 27 28 277 27 28 277 27 28 277 27 28 277 27 28 277 27 27 27 28 277 27 27 28 277 27 27 28 277 27 27 28 277 27 27 28 277 27 27 28 277 27 27 28 27 27 27 27 28 27 27 27 27 28 27 27 27 27 28 27 27 27 27 27 28 27 27 27 27 28 27 27 27 28 27 27 27 27 28 27 27 27 27 28 28 28 28 28 28 28 28 28 28 28 28 28								
Eduardo Hurtado								
Mouricic Clerinusgos 206			6					
New Nationski 104			5					
Methon			4					
Herculer Gomez								
PENALTY-KICK GOALS			3					
PENALTY-KICK GOALS			3		21 12.1			
PLAYER GP NG PKG Landon Donovan 168 24 24 24 38 55 24 24 25 24 24 25 24 24 25 24 25 26 149 58.2 27 27 27 28 25 24 24 25 26 26 26 26 26 26 27 27 28 26 26 26 26 26 26 26 26 26 26 26 26 26	Harut Karapetyan	73	3			30311 1110103	, in the second	
PLAYER GP NG PKG Landon Donovan 168 24 24 24 38 55 24 24 25 24 24 25 24 24 25 24 25 26 149 58.2 27 27 27 28 25 24 24 25 26 26 26 26 26 26 27 27 28 26 26 26 26 26 26 26 26 26 26 26 26 26								
Carlos Ruiz Ray Carlos Ruiz Carlos	PENALTY-KICK GOA	LS			DATE DOT		CD	LOST
Carlos Ruiz S2 12 Eduardo Hurtado S0 160 92 57.5 Donovan Ricketts 70 15	PLAYER							
Mouricio Cienfuegos 206 10 Cobi Jones 306 438 247 53.9 Jose Compos 43 13								
Cob Jones 193 10								
Luis Hernandez 30 2 Mounter Cleintleges 206 285 141 49.5 35eve Cronin 28 13 24 12								
Dovara Kirovski 104 2	Luis Hernandez		2					
GOALS PER GAME			2					
Gold								
GOALS PER GAME PLAYER GP GOALS AVG PLAYER GP SAVES Carlos Ruiz 82 51 0.62 Carlos Ruiz 83 0.60 Donovan Ricketts 70 Cevin Hartman 243 903 Cevin Hartman 243 622 Cevin Hartman 243 623 Cevin Hartman 243	Andreas Herzog							2
PLAYER GP GOALS AVG Carlos Ruiz 82 51 0.62 SUBJECT Corlos Ruiz 82 51 0.62 SUBJECT Corlos Ruiz 82 51 0.62 SUBJECT Corlos Ruiz 82 51 0.62 SUBJECT CORD RUIZ 82 SUBJECT	Guilletino Rumirez	24				Dan Popik	2	1
PLAYER GP GOALS AVG Carlos Ruiz 82 51 0.62 SUBJECT Corlos Ruiz 82 51 0.62 SUBJECT Corlos Ruiz 82 51 0.62 SUBJECT Corlos Ruiz 82 51 0.62 SUBJECT CORD RUIZ 82 SUBJECT	COLLE DED CALLE			GAMES PLAYED IN GOA				
Carlos Ruiz 82 51 0.62 Kevin Hartman 243 PLAYER GP SVS		COALS	AVG			SAVES		
Eduardo Hurtado 50 30 0.60 Donovan Ricketts 70 Carpos 43 903 Landon Donovan 168 83 0.49 Jorge Campos 43 Donovan Ricketts 70 202 Edson Buddle 87 42 0.48 Matt Reis 39 Jorge Campos 43 162 Melton 69 28 0.41 Joe Cannon 29 Matt Reis 39 Jorge Campos 43 162 Melton 69 28 0.41 Joe Cannon 29 Matt Reis 39 125 Joe Cannon 29 Joe Cannon 24 Joe Cannon 29 Joe Cannon 20 Joe Cannon							GP	
Edson Buddle 87 42 0.48 Mat Reis 39 Jorge Campos 43 162 Melton 69 28 0.41 Joe Cannon 29 Matt Reis 39 125 Cobi Jones 306 70 0.23 Josh Saunders 29 Joe Cannon 29 119 Mauricio Cienfuegos 206 35 0.17 Steve Cronin 28 Steve Cronin 28 112 Greg Vanney 193 21 0.11 David Kramer 24 David Kramer 24 91 Josh Wicks 6 Josh Saunders 29 76 Josh Wicks 6 Josh Saunders 29 76 Milk Magee 1 3 3 Josh Wicks 6 Josh Saunders 29 76 Milk Magee 1 3 3 Josh Wicks 6 20 Milk Magee 1 3 3 Josh Wicks 6 20 Milk Magee 1 3 3 Josh Wicks 6 20 Milk Magee 1 3 3 Josh Wicks 6 20 Milk Magee 1 3 3 Josh Wicks 6 20 Milk Magee 1 3 3 Josh Wicks 6 20 Milk Magee 1 3 3 Josh Wicks 6 20 Milk Magee 1 3 3 Josh Wicks 6 20 Milk Magee 1 3 3 Josh Wicks 6 20 Milk Magee 1 3 3 Josh Wicks 6 20 Milk Magee 1 3 3 Josh Wicks 6 20 Milk Magee 1 3 3 Josh Wicks 6 20 Milk Magee 1 3 3 Josh Wicks 6 20 Milk Magee 1 3 3 Josh Wicks 6 20 Milk Magee 1 3 3 Josh Wicks 6 20 Milk Magee 1 3 3 Josh Wicks 6 2 Josh Saunders 29 76 Milk Magee 1 3 3 Josh Wicks 6 2 Josh Saunders 29 76 Milk Magee 1 3 3 Josh Wicks 6 2 Josh Saunders 29 Milk Magee 1 3 3 Josh Wicks 6 2 Josh Saunders 20 Josh Wicks 3 5 Josh Saunders 29 11 Josh Saunders 20 Josh Wicks 3 5 Josh Saunders 29 11 Josh Saunders 20 Josh Wicks 3 5 Josh Saunders 29 11 Josh Saunders 20 Josh Wicks 5 5 Steve Cronin 28 Jorge Campos 43 8 Josh Saunders 26 Jose Cannon 29 5 Steve Cronin 28 Josh Wicks 5 5 Steve Cronin 28 Josh Wicks 5 5 Steve Cronin 28 Josh Wilk Kevin Hartman 24 3 90 1226 73.7 Milliamum: 20 assists 8 Josh Saunders 24 1 Brian Perk 1 1 Josh Wicks 5 5 Steve Cronin 28 2 Josh Williamum: 150 saves 12 Josh Williamum: 160 Saves 12 Josh Williamum: 160 Saves 12 Josh Williamum: 160 Saves 12								
Welton 69 28 0.41 Joe Cannon 29 Matt Reis 39 125								
Cobi Jones 306 70 0.23 Josh Saunders 29 Joe Cannon 29 119								
Mauricio Cienfuegos 206 35 0.17 Carge Vanney 193 21 0.11 David Kramer 24 David Kramer 24 91 David Kramer 24 David Kramer 24 91 David Kramer 24 David Krame								
David Kramer 24 91 David Kramer 26 David Saunders 29 76 David Mick Magee 1 3 3 David Beckham 74 31 0.42 PLAYER GP ASTS AVG David Beckham 74 31 0.42 PLAYER GS SHUTOUTS David Mick Magee 1 3 David Kramer 238 PLAYER GP SHO Candon Donovan 168 65 0.39 Donovan Ricketts 70 Kevin Hartman 238 PLAYER GP SHO Candon Donovan 168 65 0.39 Donovan Ricketts 70 Kevin Hartman 243 62 Donovan Ricketts 70 Candon David Kramer 24 31 Donovan Ricketts 70 Candon David Kramer 24 33 Donovan Ricketts 70 Candon David Kramer 24 33 Donovan Ricketts 70 Candon David Kramer 27 David Kramer 28 David Kramer 29 11 David Kramer 17 David Kramer 24 33 David Kramer 24 34 David Kramer 24 34 David Kramer 24 34 David Kramer 24 34 David Kramer 24 35 David Kramer 24 36 David Kramer 24 37 David Kramer 24 37 David Kramer 24 37 David Kramer 24 38 David Kra								
ASSISTS PER GAME PLAYER GP ASTS AVG GAMES STARTED IN GOAL David Beckham 74 31 0.42 Mauricio Cienfuegos 206 80 0.39 Landon Donovan 168 65 0.30 Landon Donovan	Greg Vanney 193		0.11					
ASSISTS PER GAME PLAYER GP David Beckham 74 31 0.42 Mauricio Cienfuegos 206 80 0.39 Martin Machon 61 20 0.33 Martin Martin Martin Martin 62 Martin Machon 61 20 0.33 Martin Martin Martin 62 Martin Machon 61 20 0.33 Martin Martin Martin 62 Martin Machon 61 20 0.33 Martin Martin 62 Martin Machon 61 20 0.39 Martin Martin 62 Martin Machon 61 20 0.39 Martin Martin 62 Martin 62 Martin Martin 62 Martin 62 Martin 6	Minimum: 20 goals							
ASSISTS PER GAME				Dan ropik	2			
PLAYER								
Mauricio Cienfuegos 206 80 0.39 Cevin Hartman 238 PLAYER GP SHO	PLAYER GP					SHUTOUTS		
Landon Donovan 168 65 0.39 Donovan Ricketts 70 Kevin Hartman 243 62 Martin Machon 61 20 0.33 Jorge Campos 43 Donovan Ricketts 70 27 Cobi Jones 306 91 0.30 Matt Reis 35 Josh Saunders 29 11 Simon Elliott 122 33 0.27 Joe Cannon 29 Matt Reis 39 9 Ezra Hendrickson 139 26 0.19 Steve Cronin 28 Jorge Campos 43 8 Sasha Victorine 121 20 0.17 Josh Saunders 26 Joe Cannon 29 5 Peter Vagenas 183 25 0.14 David Kramer 17 David Kramer 24 3 3 3 3 3 3 3 3 3							GP	SHO
Martin Machon 61 20 0.33 Jorge Campos 43 Donovan Ricketts 70 27								
Cobi Jones 306 91 0.30 Matr Reis 35 Josh Saunders 29 11								
Erra Hendrickson 139 26 0.19 Steve Cronin 28 Jorge Campos 43 8 Sasha Victorine 121 20 0.17 Josh Saunders 26 Joe Cannon 29 5 Steve Cronin 24 3 3 Greg Vanney 193 20 0.10 Josh Wicks 5 Steve Cronin 28 2 Z Z Z Z Z Z Z Z Z	Cobi Jones 306	91	0.30	Matt Reis		Josh Saunders	29	11
Sasha Victorine 121 20 0.17 Josh Saunders 26 Joe Cannon 29 5								9
Peter Vagenas 183 25 0.14 David Kramer 17 David Kramer 24 3 3 3 3 3 5 5 5 5 5						Jorge Campos		
Greg Vanney 193 20 0.10 Josh Wicks 5 Steve Cronin 28 2 2 2 2 2 2 3 3 4 2 3 4 3 4 4 3 4 3 4 3 4 3 4 3 4 3 3								3
MINUTES PLAYED IN GOAL PLAYER MIN GOAL PLAYER PLAYER PLAYER GP SAVES SOG PCT PLAYER								2
GOALS PER 90 MIN. PLAYER MIN SAVES PERCENTAGE PLAYER MIN GOALS AVG Kevin Hartman 21735 PLAYER GP SAYES SOG PCT Corlos Ruiz 6680 51 0.69 Donovan Ricketts 6168 Donovan Ricketts 70 202 270 74.8 Eduardo Hurtado 4270 30 0.63 Jorge Campos 3612 Kevin Hartman 243 903 1226 73.7 Welton 4394 28 0.57 Joe Cannon 2610 Landon Donovan 14569 83 0.51 Steve Cronin 2475 Cobi Jones 25157 70 0.25 Josh Saunders 2425 Maurico Cienfuegos 17710 35 0.18 David Kramer 1665 Greg Vanney 16273 21 0.12 Josh Wicks 495				Brian Perk	1		1	
GOALS PER 90 MIN. PLAYER MIN SAVES PERCENTAGE PLAYER MIN GOALS AVG Kevin Hartman 21735 PLAYER GP SAYES SOG PCT Corlos Ruiz 6680 51 0.69 Donovan Ricketts 6168 Donovan Ricketts 70 202 270 74.8 Eduardo Hurtado 4270 30 0.63 Jorge Campos 3612 Kevin Hartman 243 903 1226 73.7 Welton 4394 28 0.57 Joe Cannon 2610 Landon Donovan 14569 83 0.51 Steve Cronin 2475 Cobi Jones 25157 70 0.25 Josh Saunders 2425 Maurico Cienfuegos 17710 35 0.18 David Kramer 1665 Greg Vanney 16273 21 0.12 Josh Wicks 495				MINUTES PLAYED IN GO	DAI			
PLAYER						SAVES PERCENTAG	E	
Eduardo Hurtado 4270 30 0.63 Jorge Campos 3612 Kevin Hartman 243 903 1226 73.7 Edson Buddle 6352 42 0.60 Matt Reis 3239 Minimum: 150 saves Welton 4394 28 0.57 Joe Cannon 2610 Landon Donovan 14569 83 0.51 Steve Cronin 2475 Cobi Jones 25157 70 0.25 Josh Saunders 2425 Mauricio Cienfuegos 17710 35 0.18 David Kramer 1665 Greg Vanney 16273 21 0.12 Josh Wicks 495	GOALS PER 90 MIN		AVG				VES SOG	
Edson Buddle 6352 42 0.60 Matt Reis 3239 Minimum: 150 saves Welton 4394 28 0.57 Joe Cannon 2610 Landon Donovan 14569 83 0.51 Cobi Jones 25157 70 0.25 Steve Cronin 2475 Guaricio Cienfuegos 17710 35 0.18 Greg Vanney 16273 21 0.12 Josh Wicks 495	PLAYER MIN	GOALS						740
Welton 4394 28 0.57 Joe Cannon 2610 Landon Donovan 14569 83 0.51 Steve Cronin 2475 Cobi Jones 25157 70 0.25 Josh Saunders 2425 Mauricio Cienfuegos 17710 35 0.18 David Kramer 1665 Greg Vanney 16273 21 0.12 Josh Wicks 495	PLAYER MIN Carlos Ruiz 6680	GOALS 51	0.69	Donovan Ricketts				
Landon Donovan 14569 83 0.51 Steve Cronin 2475 Cobi Jones 25157 70 0.25 Josh Saunders 2425 Mauricio Cienfuegos 17710 35 0.18 David Kramer 1665 Greg Vanney 16273 21 0.12 Josh Wicks 495	PLAYER MIN Carlos Ruiz 6680 Eduardo Hurtado 4270	GOALS 51 30	0.69 0.63	Donovan Ricketts Jorge Campos	3612	Kevin Hartman 243		
Cobi Jones 25157 70 0.25 Josh Saunders 2425 Mauricio Cienfuegos 17710 35 0.18 David Kramer 1665 Greg Vanney 16273 21 0.12 Josh Wicks 495	PLAYER MIN Carlos Ruiz 6680 Eduardo Hurtado 4270 Edson Buddle 6352	51 30 42	0.69 0.63 0.60	Donovan Ricketts Jorge Campos Matt Reis	3612 3239	Kevin Hartman 243		
Mauricio Cienfuegos 17710 35 0.18 David Kramer 1665 Greg Vanney 16273 21 0.12 Josh Wicks 495	PLAYER MIN Carlos Ruiz 6680 Eduardo Hurtado 4270 Edson Buddle 6352 Welton 4394	51 30 42 28	0.69 0.63 0.60 0.57	Donovan Ricketts Jorge Campos Matt Reis Joe Cannon	3612 3239 2610	Kevin Hartman 243		
	PLAYER MIN Carlos Ruiz 6680 Eduardo Hurtado 4270 Edson Buddle 6352 Welton 4394 Landon Donovan 14569 Cobi Jones 25157	51 30 42 28 83 70	0.69 0.63 0.60 0.57 0.51 0.25	Donovan Ricketts Jorge Campos Matt Reis Joe Cannon Steve Cronin Josh Saunders	3612 3239 2610 2475	Kevin Hartman 243		
Drian Perk 90	PLAYER MIN Carlos Ruiz 6680 Eduardo Hurtado 4270 Edson Buddle 6352 Welton 4394 Landon Donovan 14569 Cobi Jones 25157 Mauricio Cienfuegos 17710	51 30 42 28 83 70 35	0.69 0.63 0.60 0.57 0.51 0.25 0.18	Donovan Ricketts Jorge Campos Matt Reis Joe Cannon Steve Cronin Josh Saunders David Kramer	3612 3239 2610 2475 2425 1665	Kevin Hartman 243		
	PLAYER MIN Carlos Ruiz 6680 Eduardo Hurtado 4270 Edson Buddle 6352 Welton 4394 Landon Donovan 14569 Cobi Jones 25157 Mauricio Cienfuegos 17710 Greg Vanney 16273	51 30 42 28 83 70 35	0.69 0.63 0.60 0.57 0.51 0.25 0.18	Donovan Ricketts Jorge Campos Matt Reis Joe Cannon Steve Cronin Josh Saunders David Kramer Josh Wicks	3612 3239 2610 2475 2425 1665 495	Kevin Hartman 243		

ALL-TIME REGULAR SEASON PENALTY KICKS FOR GALAXY

ALL-TIME REGULAR SEASON PENALTY KICKS AGAINST GALAXY

ALL-	TIME R	EGULAR	SEASO	ON PENALTY K	ICKS FOR GA	LAXY	ALL-TIN	ME REG	SULAR S	EASON	PENALTY KIC	KS AGAINST	GALAXY
DATE	OPP.	RESULT	MIN.	PLAYER	GOALKEEPER	RESULT	DATE	OPP.	RESULT	MIN.	PLAYER	GOALKEEPER	RESULT
04/20/1996	at DC	W 2-1	21′	Mauricio Cienfuegos	Jeff Causey	Goal	05/19/1996	vs KC	W 2-0	20'	Preki	Jorge Campos	Saved
06/09/1996	at MET	W 4-0	81′	Eduardo Hurtado	Tony Meola	Goal		at TB	W 2-0 L 3-4	73'	Carlos Valderrama		
07/27/1996	at TB	L 3-4 L 1-2	22′	Mauricio Cienfuegos	Mark Dougherty	Wide Left	07/27/1996 07/27/1996	at TB	L 3-4 L 3-4	73 75'	Carlos Valderrama	David Kramer David Kramer	Goal
08/04/1996 08/21/1996	vs CLB vs KC	L 1-2 L 1-2	70'	Mauricio Cienfuegos Eduardo Hurtado	David Winner Garth Lagerwey	Goal	08/11/1996	at KC	L 2-3	13'	Preki	David Kramer David Kramer	Goal Goal
09/15/1996	vs KC vs SJ	W 4-2	22' 70' 24' 78' 38' 73' 57'	Eduardo Hurtado	Tom Liner	Goal Saved	09/15/1996	vs SJ	W 4-2	86'	Eric Wynalda	David Kramer David Kramer	Goal
04/12/1997	at SJ	L 1-4	38'	Mauricio Cienfuegos	Dave Salzwedel	Goal		at KC	W 4-2 L 2-3	41'	Preki		
04/26/1997	vs DAL	L 1-2	73′	Mauricio Cienfuegos	Mark Dodd	Goal	04/05/1997 05/02/1997		L 2-3 L 0-2	38'		David Kramer	Goal
07/25/1997	at DAL	W 3-0	57'	Mauricio Cienfuegos	Mark Dodd	Goal		at DC		30 74'	Jaime Moreno	David Kramer	Goal
08/17/1997	vs SJ	L 2-3	80′	Mauricio Cienfuegos	David Kramer	Goal	06/28/1997	at TB	L 2-3		Martin Vasquez	Kevin Hartman	Saved
04/18/1998 04/25/1998	at KC vs TB	W 2-1 W 5-1	89' 52' 60' 64' 76'	Mauricio Cienfuegos Mauricio Cienfuegos	Mike Ammann Thomas Ravelli	Goal Goal	07/27/1997 08/09/1997	at COL at DC	W 2-1 L 2-4	66' 40'	Chris Henderson Jaime Moreno	Jorge Campos Kevin Hartman	Goal Goal
06/18/1998	vs COL	W 2-1	60'	Mauricio Cienfuegos Mauricio Cienfuegos	Marcus Hahnemann	Goal		vs DAL	L 2-4 W 2-1	40 54'			
06/27/1998	at SJ	W 2-1	64'	Mauricio Cienfuegos	David Kramer	Saved	09/19/1997 08/22/1998	at NE	W 5-1	76'	Damian	Jorge Campos	Goal
07/18/1998	vs MIA	L 2-3	76'	Mauricio Cienfuegos	Jeff Cassar	Goal	07/11/1999	at NE	W 5-1 W 5-2	76 66'	Raul Diaz Arce Joe-Max Moore	Kevin Hartman Kevin Hartman	High
08/22/1998	at NE	W 5-1	71' 75' 68'	Cobi Jones	lan Feuer	Saved	08/21/1999	vs MET	W 4-1	71'	Mark Chung	Kevin Hartman	Goal Goal
04/24/1999	vs SJ	W 1-0	/5'	Mauricio Cienfuegos	Joe Cannon	Saved	10/03/1999	at DAL	L 3-4	71		Kevin Hartman	
08/07/1999 08/14/1999	at SJ vs DAL	W 4-1 W 2-0	00 6'	Mauricio Cienfuegos Cobi Jones	Joe Cannon Matt Jordan	Saved Saved		at DAL	L 3-4	64'	Jason Kreis		Saved
09/01/1999	vs SJ	W 3-1	6' 71'	Greg Vanney	Joe Cannon	Goal	10/03/1999 03/18/2000	vs COL	L 3-4 W 2-1	64'	Jason Kreis Paul Bravo	Kevin Hartman	Goal
03/18/2000	vs COL	W 2-1	74'	Greg Vanney	Adin Brown	Goal		vs COL vs TB	W 2-1 W 2-1	48'	Carlos Valderrama	Kevin Hartman Kevin Hartman	Goal Left Post
04/22/2000	vs MIA	W 2-0	3′	Greg Vanney	Garth Lagerwey	Goal	06/17/2000 07/08/2000	at MIA	W 2-1 W 5-3	46 82'			
04/29/2000	at MET	W 1-0	3' 83' 59'	Greg Vanney	Mike Ammann	Saved	07/08/2000	at MIA	w 5-3 L 0-2	02 74'	Henry Gutierrez	Kevin Hartman	Wide Right
05/20/2000 06/21/2000	vs DC vs CHI	W 2-1 T 1-1	89'	Greg Vanney	Mark Simpson Zach Thornton	Goal Goal	08/19/2000	at CHI	L 1-2	52'	Steve Ralston Hristo Stoitchkov	Matt Reis Matt Reis	Saved
07/01/2000	at DAL	L 2-4	03+	Greg Vanney Greg Vanney	Matt Jordan	Goal		vs SJ	W 2-1	52 89'	Dario Brose		Goal
08/26/2000	at SJ	W 3-0	75'	Luis Hernandez	Jon Conway	Goal	08/30/2000		W 2-1 W 2-1	18′		Kevin Hartman	Goal
04/14/2001	at KC	L 1-2	80'	Greg Vanney	Tony Meola	Saved	05/05/2001	vs KC at CHI	W 4-3	12'	Matt McKeon Hristo Stoitchkov	Matt Reis Matt Reis	Goal
05/05/2001	vs KC	W 2-1	32′	Greg Vanney	Tony Meola	Goal	05/30/2001 07/14/2001	vs MIA	W 4-3 W 3-0	33'	Preki	Kevin Hartman	Goal
05/09/2001	at TB	T 4-4 W 4-3	93+ 75' 80' 32' 62' 22' 83'	Greg Vanney	Scott Garlick	Goal		at KC	W 2-1	29'	Preki	Matt Reis	Saved
05/30/2001 07/07/2001	at CHI at DC	W 4-3 W 3-0	83'	Greg Vanney Luis Hernandez	Zach Thornton Mike Ammann	Goal Goal	05/04/2002						Goal
07/14/2001	vs MIA	W 3-0	91+	Greg Vanney	Nick Rimando	Goal	06/15/2002	at MET at CLB	L 0-5 L 2-3	92+ 24'	Mamadou Diallo	Kevin Hartman	Goal
08/11/2001	vs DC	W 1-0	64'	Greg Vanney	Mike Ammann	Saved	08/14/2002 09/21/2002	at SJ	W 1-0	24 15'	Kyle Martino Ronnie Ekelund	Kevin Hartman	Goal
03/23/2002	vs DC	W 2-1	64' 92' 5'	Carlos Ruiz	Nick Rimando	Goal		at MET	W 1-0 T 1-1	42'	Jaime Moreno	Kevin Hartman Kevin Hartman	Saved Goal
05/11/2002	at CHI	W 1-0	5′	Carlos Ruiz	Zach Thornton	Goal	04/19/2003 04/26/2003		L 0-1	42 54'			
07/20/2002	vs KC	T 2-2	31' 12'	Carlos Ruiz	Bo Oshoniyi	Saved		at SJ			Landon Donovan	Kevin Hartman	Goal
08/17/2002 09/21/2002	vs COL at SJ	W 4-0 W 1-0	94+	Mauricio Cienfuegos Carlos Ruiz	David Kramer Joe Cannon	Saved Goal	06/14/2003 08/23/2003	vs KC vs NE	W 2-1 W 2-1	97+ 86'	Preki Jose Cancela	Kevin Hartman Kevin Hartman	Saved Goal
06/07/2003	vs COL	W 2-0	91+ 73' 63' 28'	Carlos Ruiz	Scott Garlick	Goal		at NE	w ∠-1 L 1-2	00 71'	Jose Cancela Jose Cancela	Kevin Hartman	
06/14/2003	vs KC	W 2-1	73′	Carlos Ruiz	Tony Meola	Goal	05/01/2004 06/12/2004	vs CHI	W 3-2	67'	Ante Razov		Goal
06/28/2003	vs DAL	W 3-0	63'	Carlos Ruiz	D.J. Countess	Goal			W 2-0	87'		Kevin Hartman	Goal
07/04/2003	vs NE	T 2-2	28′	Carlos Ruiz	Adin Brown	Goal	07/10/2004 08/08/2004	vs COL at MET	W 2-0 L 0-3	36'	John Spencer Amado Guevara	Kevin Hartman	Saved Goal
08/09/2003 08/30/2003	vs CLB vs DAL	W 3-1 W 2-1	68' 50' 81'	Carlos Ruiz Carlos Ruiz	Jon Busch D.J. Countess	Goal Goal	09/04/2004	at CLB	L 1-3	30 68'	Ross Paule	Kevin Hartman Kevin Hartman	Goal
08/30/2003	vs DAL	W 2-1	81′	Carlos Ruiz	D.J. Countess	Saved	05/08/2005	vs COL	W 3-2	88′	Jeff Cunningham	Kevin Hartman	Goal
10/11/2003	at KC	L 1-2	67'	Carlos Ruiz	Tony Meola	Goal	06/15/2005	at COL	W 3-2 L 0-1	9′	Jeff Cunningham	Kevin Hartman	Goal
04/24/2004	vs CLB	W 2-0	59'	Carlos Ruiz	Jon Busch	Goal	07/09/2005	at MET	L 1-2	14'	Amado Guevara	Kevin Hartman	Goal
05/29/2004	vs DAL	W 4-1	94+ 47'	Jovan Kirovski	Scott Garlick	Goal	07/09/2005	at NE	T 1-1	26'	Shalrie Joseph	Kevin Hartman	
06/19/2004 07/17/2004	at MET at DC	L 1-2 T 1-1	47 66'	Andreas Herzog Carlos Ruiz	Zach Wells Troy Perkins	Goal Goal	08/13/2005	at CHI	L 1-2	20'	Jesse Marsch	Kevin Hartman	Goal Goal
10/02/2004	vs KC	Ť 1-1	16'	Carlos Ruiz	Bo Oshoniyi	Saved	08/20/2005	at DC	W 3-2	66'	Jaime Moreno	Kevin Hartman	Goal
05/08/2005	vs COL	W 3-2	86'	Landon Donovan	Joe Cannon	Goal	05/06/2006	at NE	L 0-4	69'	Shalrie Joseph	Kevin Hartman	Goal
05/08/2005	vs COL	W 3-2	91+	Landon Donovan	Joe Cannon	Goal	08/30/2006	at RSL	L 0-1	92+	Andy Williams	Kevin Hartman	Saved
06/04/2005	vs MET	T 2-2	19'	Jovan Kirovski	Zach Wells	Goal	09/23/2006	at CHI	L 1-2	84'	Andy Herron	Kevin Hartman	Goal
08/10/2005 09/10/2005	at CHV vs COL	W 1-0 W 4-1	83' 87'	Landon Donovan Guillermo Ramirez	Brad Guzan Joe Cannon	Goal Goal	04/12/2007	vs FCD	L 1-2	35′	Carlos Ruiz	Joe Cannon	Goal
10/15/2005	vs SJ	L 1-3	68′	Landon Donovan	Pat Onstad	Goal	06/09/2007	at FCD	L 1-3	53'	Abe Thompson	Joe Cannon	Goal
08/26/2006	at DC	W 5-2	66'	Landon Donovan	Troy Perkins	Goal	06/23/2007	vs CLB	L 2-3	39'	Ned Grabavoy	Joe Cannon	Save
06/23/2007	vs CLB	L 2-3	26'	Kyle Martino	William Hesmer	Save	09/16/2007	vs HOU	L 1-3	47'	Dwayne DeRosario	Joe Cannon	Goal
07/04/2007	vs CHI	W 2-0	16'	Landon Donovan	Jon Busch	Goal	09/19/2007	at RSL	T 2-2	56'	Carey Talley	Joe Cannon	Goal
07/04/2007	vs CHI	W 2-0	87' 50'	Landon Donovan	Jon Busch	Goal	03/29/2008	at COL	L 0-4	60′	Christian Gomez	Steve Cronin	Goal
09/01/2007 09/19/2007	vs RSL at RSL	L 1-2 T 2-2	30 79'	Landon Donovan Landon Donovan	Nick Rimando Nick Rimando	Save Goal	06/21/2008	vs CLB	T 3-3	71'	Guillermo Barros Sche		Goal
09/23/2007	vs FCD	W 2-1	79' 25'	Landon Donovan	Dario Sala	Goal	06/29/2008	at DC	L 1-4	5'	Jaime Moreno	Steve Cronin	Goal
10/13/2007	vs TFC	W 2-1	56'	Landon Donovan	Kenny Stamatopoulos	Goal	10/12/2008	vs COL	W 3-2	88'	Tom McManus	Josh Saunders	Goal
04/13/2008	vs TFC	L 2-3	58' 54' 83'	Landon Donovan	Greg Sutton	Goal	03/22/2009	vs COL vs DC	T 2-2	44'	Christian Gomez	Josh Saunders	Goal
05/24/2008	vs KC	W 3-1	54'	Landon Donovan	Kevin Hartman	Goal	05/06/2009	at RSL	T 2-2	92+	Will Johnson	Donovan Ricketts	Goal
06/21/2008 03/22/2009	vs CLB vs DC	T 3-3 T 2-2	83	Landon Donovan Landon Donovan	William Hesmer Josh Wicks	Goal Goal	06/20/2009	at SJ	L 1-2	6'	Pablo Campos	Donovan Ricketts	Goal
05/02/2009	vs DC vs NY	W 1-0	39'	Landon Donovan	Josh Wicks Jon Conway	Goal	07/16/2009	at NY	W 3-1	87'	Juan Pablo Angel	Donovan Ricketts	Goal
05/06/2009	at RSL	T 2-2	91+	Landon Donovan	Chris Seitz	Goal	07/16/2009	at NY	W 3-1	91+	Juan Pablo Angel	Donovan Ricketts	Save
07/18/2010	at DC	W 2-1	58′	Landon Donovan	Troy Perkins	Goal	08/08/2009	at NE	W 2-1	83'	Steve Ralston	Donovan Ricketts	Goal
08/01/2010	vs CHI	L 2-3	37′	Landon Donovan	Sean Johnson	Goal	09/24/2010	vs NY	L 0-2	60′	Juan Pablo Angel	Donovan Ricketts	Goal
08/01/2010 09/04/2010	vs CHI	L 2-3 T 1-1	81' 23'	Landon Donovan	Sean Johnson	Goal	03/26/2011	at RSL	L 1-4	10'	Javier Morales	Josh Saunders	Goal
04/23/2011	at CHI vs POR	W 3-0	23° 8′	Landon Donovan Landon Donovan	Sean Johnson Troy Perkins	Save Goal	04/09/2011	at DC	T 1-1	90'	Charlie Davies	Donovan Ricketts	Goal
05/14/2011	vs KC	W 4-1	44'	Landon Donovan	Eric Kronberg	Goal	07/04/2011	vs SEA	T 0-0	18'	Fredy Montero	Brian Perk	Save
05/25/2011	vs HOU	W 1-0	46+	Landon Donovan	Tally Hall	Goal	09/05/2011	at KC	T 2-2	92+	Omar Bravo	Josh Saunders	Goal
07/30/2011	at VAN	W 4-0	75'	Landon Donovan	Joe Cannon	Goal	07/03/2011	ut NC	1 2-2	72T	Jillar Blavo	Josh Jadhaers	Godi

222



									Y
PLAYER (GOALS)	DATE	OPP	RESULT	OPP. GK	PLAYER (GOALS)	DATE	OPP	RESULT	OPP. GK
Welton (2)	04/25/1998	vs TB	W 5-1	Thomas Ravelli	Carlos Ruiz (2)	08/23/2003	vs NE	W 2-1	Adin Brown
Cobi Jones (3)	05/06/1998	vs COL	W 7-4	Paul Grafer	Alejandro Moreno (2)	10/18/2003	vs SJ	W 3-0	Pat Onstad
Mauricio Cienfuegos (2)	05/06/1998	vs COL	W 7-4	Paul Grafer	Carlos Ruiz (2)	04/24/2004	vs CLB	W 2-0	Jon Busch
Welton (2)	05/06/1998	vs COL	W 7-4	Paul Grafer	Jovan Kirovski (2)	05/08/2004	at DAL	W 3-1	Scott Garlick
Martin Machon (3)	05/17/1998	at CLB	W 4-2	Mark Dougherty	Alejandro Moreno (3)	05/19/2004	at DC	W 4-2	Nick Rimando
Clint Mathis (2)	05/23/1998	vs DAL	W 4-1	Mark Dodd	Jovan Kirovski (2)	05/29/2004	vs DAL	W 4-1	Scott Garlick
Harut Karapetyan (3)	06/04/1998	at DAL	W 8-1	Mark Dodd	Carlos Ruiz (2)	07/04/2004	vs SJ	W 2-1	Pat Onstad
Ezra Hendrickson (2)	06/04/1998	at DAL	W 8-1	Mark Dodd	Jovan Kirovski (2)	10/09/2004	vs DAL	W 2-0	Scott Garlick
Ezra Hendrickson (2)	06/07/1998	vs NE	W 5-1	Ian Feuer	Landon Donovan (2)	04/09/2005	vs RSL	W 3-1	D.J. Countess
Mauricio Cienfuegos (2)	06/18/1998	vs COL	W 2-1	Marcus Hahnemann	Landon Donovan (2)	05/08/2005	vs COL	W 3-2	Joe Cannon
Mauricio Cienfuegos (2)	07/18/1998	vs MIA	L 2-3	Jeff Cassar	Herculez Gomez (2)	07/16/2005	vs CHV	W 2-0	Brad Guzan
Cobi Jones (3)	08/05/1998	at COL	W 6-1	Marcus Hahnemann	Landon Donovan (2)	08/20/2005	at DC	W 3-2	Nick Rimando
Welton (2)	08/05/1998	at COL	W 6-1	Marcus Hahnemann	Herculez Gomez (2)	09/10/2005	vs COL	W 4-1	Joe Cannon
Carlos Hermosillo (2)	08/13/1998	vs KC	W 3-0	Mike Ammann	Herculez Gomez (2)	10/01/2005	vs DAL	W 2-1	Scott Garlick
Cobi Jones (3)	08/22/1998	at NE	W 5-1	Ian Feuer	Cornell Glen (2)	04/15/2006	at CHV	W 2-1	Brad Guzan
Carlos Hermosillo (2)	08/22/1998	at NE	W 5-1	Ian Feuer	Landon Donovan (2)	07/01/2006	at KC	W 2-0	Bo Oshoniyi
Welton (2)	09/05/1998	at MIA	W 5-3	Matt Napoleon	Landon Donovan (2)	08/26/2006	at DC	W 5-2	Troy Perkins
Clint Mathis (2)	06/27/1999	at TB	W 4-2	Scott Garlick, Andy Kirk	Alan Gordon (2)	09/02/2006	vs KC	W 2-1	Bo Oshoniyi
Carlos Hermosillo (2)	08/21/1999	vs MET	W 4-1	Mike Ammann	Landon Donovan (2)	10/14/2006	vs DAL	W 5-2	Shaka Hislop
Zak Ibsen (2)	08/21/1999	vs MET	W 4-1	Mike Ammann	Landon Donovan (2)	07/04/2007	vs CHI	W 2-0	Jon Busch
Roy Myers (2)	09/01/1999	vs SJ	W 3-1	Joe Cannon	Cobi Jones (2)	07/07/2007	vs KC	T 2-2	Kevin Hartman
Cobi Jones (2)	09/29/1999	vs COL	W 4-0	Ian Feuer	Carlos Pavon (2)	08/18/2007	at NY	L 4-5	Ronald Waterreus
Carlos Hermosillo (2)	10/03/1999	at DAL	L 3-4	Matt Jordan	Landon Donovan (2)	04/13/2008	vs TFC	L 2-3	Greg Sutton
Cobi Jones (2)	03/25/2000	at DC	W 4-0	Tom Presthus	Landon Donovan (2)	04/19/2008	vs HOU	T 2-2	Tony Caig
Cobi Jones (2)	07/08/2000	at MIA	W 5-3	Jeff Cassar	Landon Donovan (3)	04/26/2008	vs CHV	W 5-2	Brad Guzan
Mauricio Cienfuegos (2)	08/05/2000	at KC	W 5-1	Tony Meola	Alan Gordon (2)	04/26/2008	vs CHV	W 5-2	Brad Guzan
Simon Elliott (2)	08/26/2000	at SJ	W 3-0	Jon Conway	David Beckham (2)	05/03/2008	at RSL	T 2-2	Nick Rimando
Cobi Jones (2)	04/28/2001	at COL	W 3-2	Adin Brown	Edson Buddle (3)	05/18/2008	at DAL	W 5-1	Dario Sala
Brian Mullan (2)	05/09/2001	at TB	T 4-4	Scott Garlick	Edson Buddle (3)	06/14/2008	at SJ	W 3-0	Joe Cannon
Luis Hernandez (2)	05/30/2001	at CHI	W 4-3	Zach Thornton	Landon Donovan (2)	06/21/2008	vs CLB	T 3-3	William Hesmer
Luis Hernandez (2)	06/23/2001	vs MET	W 2-0	Tim Howard	Landon Donovan (2)	08/30/2008	at NE	T 2-2	Matt Reis
Luis Hernandez (2)	07/17/2001	at NE	L 2-3	Jeff Causey	Landon Donovan (3)	09/20/2008	vs DC	W 5-2	Louis Crayton
Sasha Victorine (2)	08/18/2001	vs TB	W 5-1	Adin Brown	Landon Donovan (2)	03/22/2009	vs DC	T 2-2	Josh Wicks
Carlos Ruiz (2)	03/23/2002	vs DC	W 2-1	Nick Rimando	Edson Buddle (2)	04/01/2010	vs CHV	W 2-0	Zach Thornton
Carlos Ruiz (2)	04/06/2002	vs CHI	W 2-1	Zach Thornton	Edson Buddle (2)	04/10/2010	at HOU	W 2-0	Pat Onstad
Carlos Ruiz (2)	06/01/2002	at COL	L 2-3	Scott Garlick	Edson Buddle (2)	04/17/2010	vs RSL	W 2-1	Nick Rimando
Carlos Ruiz (2)	07/04/2002	vs SJ	W 2-1	Joe Cannon	Edson Buddle (2)	05/01/2010	vs PHI	W 3-1	Chris Seitz
Carlos Ruiz (2)	07/27/2002	vs CLB	W 2-1	Jon Busch	Jovan Kirovski (2)	06/05/2010	vs HOU	W 4-1	Pat Onstad
Cobi Jones (2)	08/10/2002	vs NE	W 2-1	Adin Brown	Landon Donovan (2)	08/01/2010	vs CHI	L 2-3	Sean Johnson
Mauricio Cienfuegos (2)	08/17/2002	vs COL	W 4-0	David Kramer	Landon Donovan (2)	09/18/2010	vs DC	W 2-1	Troy Perkins
Carlos Ruiz (3)	08/31/2002	vs MET	W 3-0	Tim Howard	Landon Donovan (2)	04/23/2011	vs POR	W 3-0	Troy Perkins
Carlos Ruiz (2)	09/07/2002	at CHI	W 2-1	Zach Thornton	Landon Donovan (2)	05/14/2011	vs KC	W 4-1	Eric Kronberg
Carlos Ruiz (2)	06/07/2003	vs COL	W 2-0	Scott Garlick	Landon Donovan (2)	07/30/2011	at VAN	W 4-0	Joe Cannon
Chris Albright (2)	06/25/2003	at COL	T 2-2	Scott Garlick	Sean Franklin (2)	09/05/2011	at KC	T 2-2	Jimmy Nielsen
Carlos Ruiz (2)	08/09/2003	vs CLB	W 3-1	Jon Busch	Mike Magee (2)	09/17/2011	vs VAN	W 3-0	Joe Cannon







06/09/1996	at MET W 4-0	Eduardo Hurtado (3)	08/05/1998	at COL W 6-1	Cobi Jones (3)
06/26/1996	vs COL W 3-1	Eduardo Hurtado (3)	08/22/1998	at NE W 5-1	Cobi Jones (3)
07/27/1996	at TB L 3-4	Cobi Jones (3)	08/31/2002	vs MET W 3-0	Carlos Ruiz (3)
09/07/1997	vs TB W 6-1	Eduardo Hurtado (3)	05/19/2004	at DC W 4-2	Alejandro Moreno (3)
09/21/1997	at SJ W 3-2	Jose Vasquez (3)	04/26/2008	vs CHV W 5-2	Landon Donovan (3)
05/06/1998	vs COL W 7-4	Cobi Jones (3)	05/18/2008	at DAL W 5-1	Edson Buddle (3)
05/17/1998	at CLB W 4-2	Martin Machon (3)	06/14/2008	at SJ W 3-0	Edson Buddle (3)
06/04/1998	at DAL W 8-1	Harut Karapetyan (3)	09/20/2008	vs DC_W 5-2	Landon Donovan (3)

HAT TRICKS, RED CARDS

GALAXY RED CARDS

PLAYER	DATE	OPP.	MINUTE	RESULT
Brian Taylor	04/05/1997	at KC	77'	L 2-3
Chris Armas	05/02/1997	at DC	24'	L 0-2
Jorge Campos	05/30/1997	vs KC	67'	L 1-3
John Jones	06/15/1997	vs TB	57'	W 4-1
Paul Caligiuri	09/10/1997	vs COL	90'	W 2-0
Danny Pena	04/04/1998	at COL	77′	W 1-0
Robin Fraser	04/11/1998	at MET	46'	W 3-2
Danny Pena	04/25/1998	vs TB	86'	W 5-1
Carlos Hermosillo	07/10/1998	at DC	82'	L 0-3
Welton	07/25/1998	vs DC	57'	L 0-1
Robin Fraser	07/29/1998	at DAL	33'	L 0-3
Clint Mathis	09/20/1998	vs SJ	66'	L 0-1
Clint Mathis	05/01/1999	at MET	74'	W 1-0
Paul Caligiuri	06/12/1999	vs CHI	51′	W 2-1
Ezra Hendrickson	05/24/2000	at NE	92+	L 1-2
Ezra Hendrickson	06/10/2000	at COL	72′	L 0-1
Ezra Hendrickson	07/08/2000	at MIA	94+	W 5-3
Robin Fraser	08/19/2000	at CHI	76'	L 1-2
Peter Vagenas	06/08/2002	vs CHI	69'	W 1-0
Danny Califf	07/20/2002	vs KC	78′	T 2-2
Kevin Hartman	08/14/2002	at CLB	92+	L 2-3
Brian Mullan	08/21/2002	vs KC	93+	W 2-1
Ezra Hendrickson	09/07/2002	at CHI	48+	W 2-1
Ezra Hendrickson	05/17/2003	at DAL	63'	T 1-1
Carlos Ruiz	05/24/2003	at KC	94+	L 1-2
Mauricio Cienfuegos	06/14/2003	vs KC	98+	W 2-1
Chris Albright	08/08/2004	at MET	68'	L 0-3
Ugo Ihemelu	05/21/2005	vs SJ	63'	W 2-1
Tyrone Marshall	10/15/2005	vs SJ	17'	L 1-3
Kyle Martino	05/26/2007	at COL	25'	L 0-1
Tyrone Marshall	06/09/2007	at DAL	89'	L 1-3
Kyle Martino	08/09/2007	at DC	67'	L 0-1
Kevin Harmse	08/23/2007	vs CHV	48+	L 0-3
Troy Roberts	09/01/2007	vs RSL	77'	L 1-2
Abel Xavier	03/29/2008	at COL	89′	L 0-4
Alan Gordon	06/07/2008	vs COL	44'	W 3-2
Alvaro Pires	10/26/2008	vs DAL	40′	T 2-2
Dema Kovalenko	04/04/2009	vs COL	59'	L 2-3
Alan Gordon	04/11/2009	vs CHV	71′	T 0-0
Gregg Berhalter	04/11/2009	vs CHV	79′	T 0-0
Gregg Berhalter	05/30/2009	vs KC	59′	T 1-1
Eddie Lewis	06/13/2009	vs RSL	65′	L 0-2
David Beckham	08/15/2009	vs SEA	17′	L 0-2
Eddie Lewis	08/15/2009	vs SEA	79′	L 0-2
Eddie Lewis	10/03/2010	at CHV	76′	W 2-1
Chris Birchall	04/02/2011	vs PHI	53′	W 1-0
Jovan Kirovski	04/09/2011	at DC	95+	T 1-1
Juninho	04/13/2011	at TOR	93+	T 0-0
Josh Saunders	06/25/2011	at SJ	43′	T 0-0

ALL-TIME REGULAR SEASON HAT TRICKS AGAINST GALAXY

05/09/2001	at TB T 4-4	Mamadou Diallo (
06/15/2002	at MET L 0-5	Mamadou Diallo (
09/04/2004	at CLB L 1-3	Ross Paule (3)
04/04/2009	vs COL L 2-3	Conor Casey (3)

	OPPONEN	I KED	CARDS	
PLAYER	DATE	OPP.	MINUTE	RESULT
Todd Yeagley	05/26/1996	vs CLB	23′	W 3-2 W 2-1
Diego Viera	06/01/1996	at TB	90′	W 2-1
Nicola Caricola Alexi Lalas	06/09/1996 07/04/1996	at MET vs NE	65' 79'	W 4-0 L 0-1
Mike Clark	08/04/1996	vs CLB	33'	L 1-2
Frankie Hejduk	06/15/1997	vs TB	57'	W 4-1
Ben Iroha	07/12/1997	vs DC	64'	W 3-1
Marco Etcheverry	07/12/1997	vs DC	65'	W 3-1 W 2-1
Ted Chronopoulos Istvan Urbanyi	08/14/1997 08/17/1997	at NE vs SJ	82' 84'	W 2-1 L 2-3
Steve Trittschuh	09/10/1997	vs COL	53'	W 2-0
Daniel Peinado	09/19/1997	vs DAL	76′	W 2-1
Mike Duhaney	04/25/1998	vs TB	50′	W 5-1
Leonel Alvarez Manny Motajo	06/04/1998 06/07/1998	at DAL vs NE	18' 27'	W 8-1 W 5-1
Mario Gori	07/25/1998	vs DC	16'	L 0-1
Mike Burns	08/22/1998	at NE	70'	W 5-1
Braeden Cloutier	04/03/1999	at SJ	74'	L 1-2
Scott Garlick	06/27/1999	at TB at DC	69' 63'	W 4-2 W 4-0
Marco Etcheverry Ivan McKinley	03/25/2000 04/01/2000	vs NE	78'	T 2-2
Pablo Mastroeni	07/08/2000	at MIA	94+	
Matt McKeon	08/12/2000 05/12/2001	vs KC	41′	T 1-1
Petter Villegas	05/12/2001	at MET	84'	L 0-2
Francisco Gomez	06/13/2001 03/23/2002	vs KC vs DC	56' 40'	W 4-0 W 2-1
Bobby Convey Tony Meola	07/20/2002	vs KC	27'	T 2-2
Tony Meola Kyle Martino	08/14/2002	at CLB	92+	L 2-3
Craig Ziadie	08/31/2002	vs MET	62′	W 3-0 W 2-1
Dema Kovalenko Ryan Suarez	09/07/2002 05/17/2003	at CHI at DAL	51' 94+	W 2-1 T 1-1
Tenywa Bonseu	08/30/2003	vs DAL	53 [']	W 2-1
Craig Waibel	10/18/2003	vs SJ	42'	W 3-0
Brian Mullan	07/04/2004	vs SJ	83′	W 2-1
Agron Lopez	04/23/2005 06/15/2005	vs CHV	51'	W 3-1
Pablo Mastroeni Guy Melamed	06/15/2005	at COL at COL	18' 60'	L 0-1 L 0-1
Bryan Namoff	08/20/2005	at DC	94+	W 3-2
Nat Borchers	09/10/2005	vs COL	21′	W 4-1
Greg Vanney	10/01/2005	vs DAL vs SJ	50' 22'	W 2-1
Kevin Goldthwaite Jason Kreis	10/15/2005 04/29/2006	at RSL	87'	L 1-3 W 3-2
Bobby Rhine	05/10/2006	at DAL	43'	L 0-1
Jimmy Conrad	07/01/2006	at KC	77′	W 2-0
Brian Mullan	09/10/2006	vs HOU	66'	L 1-2
Ryan Cochrane Ezra Hendrickson	04/08/2007 06/23/2007	at HOU vs CLB	76' 29'	T 0-0 L 2-3
Alex Zotinca	08/23/2007	vs CHV	48+	103
Chris Gbandi	09/23/2007	vs DAL	23'	W 2-1
Jimmy Conrad	09/27/2007	at KC	57'	W I-U
Davy Arnaud Marco Reda	09/27/2007 10/13/2007	at KC vs TOR	82' 54'	W 1-0 W 2-1
Ciaran O'Brien	03/29/2008	at COL	90'	L 0-4
Adrian Serioux	05/18/2008	at DAL	75'	W 5-1 W 3-2
Facundo Erpen	06/07/2008	vs COL	44'	W 3-2
Mark Burch Aaron Pitchkolan	09/20/2008 10/26/2008	vs DC vs DAL	63' 49'	W 5-2 T 2-2
Pablo Nagamura	04/11/2009	vs CHV	45'	T 0-0
James Riley	05/10/2009	at SEA	57'	T 1-1
Danny O'Rourke	05/17/2009	vs CLB	90′	I 1-1
Marcélo Saragosa	05/23/2009	at DAL	25′ 76′	T 1-1 L 0-2
Tyrone Marshall Maykel Galindo	08/15/2009 08/29/2009	vs SEA vs CHV	76° 82′	W 1-0
Brian Ching	10/18/2009	at HOU	84'	T 0-0
Luis Angel Landin	04/10/2010	at HOU	44'	W 2-0
Stefani Miglioranzi	05/01/2010	vs PHI	48+	W 3-1
Maksim Usanov Gonzalo Segares	05/15/2010 09/04/2010	vs TOR at CHI	94+ 21′	T 0-0 T 1-1
Jack McInerney	04/02/2011	vs PHI	95+	W 1-0
Santino Quaranta	04/09/2011	at DC	84'	T 1-1
Caleb Folan	06/18/2011	at COL	74'	W 3-1
Josep Mikulic Steven Beitashour	07/09/2011	vs CHI	95+ 81′	W 2-1 (B W 2-0
steven beitasnour	08/20/2011	vs SJ	01	W Z-U



226



AWARDS

OWN GOALS RECEIVED

PLAYER	DATE	OPP.	MINUTE	RESULT
Francis Okaroh	08/08/1998	at CHI	37'	W 2-1
Ted Eck	08/14/1999	vs DAL	58'	W 2-0
Brandon Pollard	10/03/1999	at DAL	30'	L 3-4
Carey Talley	05/20/2000	vs DC	35'	W 2-1
lan Bishop	06/16/2001	at MIA	35'	T 3-3
Joseph Addo	08/18/2001	vs TB	21′	W 5-1
Steve Jolley	05/29/2004	vs DAL	65'	W 4-1
Bobby Boswell	08/20/2005	at DC	28'	W 3-2
Bobby Rhine	09/21/2005	at DAL	86'	L 1-4
Bryan Namoff	08/26/2006	at DC	71′	W 5-2
Duilio Davino	05/18/2008	at DAL	34′	W 5-1
Ugo Ihemelu	10/12/2008	vs COL	70'	W 3-2
Jair Benitez	09/12/2009	vs DAL	26'	L 3-6
Bobby Burling	10/24/2009	vs SJ	24′	W 2-0
James Riley	07/04/2010	vs SEA	77'	W 3-1
Drew Moor	06/18/2011	at COL	25′	W 3-1
Jamison Olave	10/01/2011	vs RSL	72′	W 2-1

OWN GOALS CONCEDED

PLAYER	DATE	OPP.	MINUTE	RESULT
Greg Vanney	05/30/1997	vs KC	89'	L 1-3
Robin Fraser	07/25/1998	vs DC	44'	L 0-1
Danny Pena	08/08/1998	at CHI	87'	W 2-1
Ezra Hendrickson	09/05/1998	at MIA	14'	W 5-3
Ezra Hendrickson	09/04/1999	at MIA	27'	W 2-1
Sasha Victorine	10/02/2004	vs KC	89'	T 1-1
Michael Umana	06/25/2005	at SJ	65'	L 0-3
Tyrone Marshall	06/25/2005	at SJ	68'	L 0-3
Troy Roberts	09/21/2005	at DAL	34'	L 1-4
Chris Albright	08/26/2006	at DC	9'	W 5-2
Bryan Jordan	10/18/2008	at HOU	14'	L 0-3
Edson Buddle	10/16/2010	vs COL	18'	L 1-3
Omar Gonzalez	05/14/2011	vs KC	39'	W 4-1

LEAGUE AWARD WINNERS

Most Valuable Player - Carlos Ruiz (2002), Landon Donovan (2009) Finalists: Cobi Jones (1998), Landon Donovan (2008), Edson Buddle (2010)

MLS Scoring Champion/Golden Boot - Landon Donovan (2008)

Top 3: Eduardo Hurtado (3rd in 1996), Cobi Jones (2nd in 1998), Carlos Ruiz (2nd in 2002), Carlos Ruiz (2nd in 2003), Edson Buddle (3rd in 2008), Edson Buddle (2nd in 2010)

Goalkeeper of the Year – Kevin Hartman (1999), Donovan Ricketts (2010)

Finalists: Kevin Hartman (2000), Kevin Hartman (2003), Kevin Hartman (2004), Donovan Ricketts (2009)

Defender of the Year – Robin Fraser (1999), Omar Gonzalez (2011)
Finalists: Robin Fraser (1996), Robin Fraser (1998), Robin Fraser (2000), Alexi Lalas (2002), Tyrone Marshall (2005), Omar Gonzalez (2010)

Rookie of the Year - Sean Franklin (2008), Omar Gonzalez (2009) Finalists: Simon Elliott (1999), Danny Califf (2000)

Goal of the Year – Carlos Ruiz (2002), Landon Donovan (2009)
Finalists: Carlos Ruiz (2003), Jovan Kirovski (2004), Alecko Eskandarian (2009), Juninho (2010)

Coach of the Year - Sigi Schmid (1999), Bruce Arena (2009), Bruce Arena (2011) Finalists: Lothar Osiander (1996), Octavio Zambrano (1997), Octavio Zambrano (1998), Sigi Schmid (2002)

Comeback Player of the Year – David Beckham (2011) Finalists: Alexi Lalas (2002), Herculez Gomez (2005)

Fair Play Award - None Finalists: None

Humanitarian of the Year - None

Finalists: None

The Commissioner's Award - Cobi Jones (2007)

MLS BEST XI

1996 – Mauricio Cienfuegos, Robin Fraser, Eduardo Hurtado	2005 – Chris Albright
1997 – None	2006 – None
1998 – Mauricio Cienfuegos, Robin Fraser, Cobi Jones	2007 – None
1999 – Mauricio Cienfuegos, Robin Fraser, Kevin Hartman	2008 – Landon Donovan
2000 - Robin Fraser, Greg Vanney	2009 – Landon Donovan
2001 – Greg Vanney	2010 – Edson Buddle, Landon Donovan, Omar Gonzalez,
2002 – Alexi Lalas, Carlos Ruiz	Donovan Ricketts
2003 – None	2011 - David Beckham, Landon Donovan, Todd Dunivant
2004 – None	Omar Gonzalez

Chris Albright (2005), David Beckham (2011), Edson Buddle (2010), Mauricio Cienfuegos (1996, 1998, 1999), Landon Donovan (2008, 2009, 2010, 2011), Todd Dunivant (2011), Robin Fraser (1996, 1998, 1999, 2000), Omar Gonzalez (2010, 2011), Kevin Hartman (1999), Eduardo Hurtado (1996), Cobi Jones (1998), Alexi Lalas (2002), Donovan Ricketts (2010), Carlos Ruiz (2002), Greg Vanney (2000, 2001)

TEAM AWARD WINNERS

		Defender		Humanitarian
	MVP	of the Year	Golden Boot*	of the Year
1996	Eduardo Hurtado	Jorge Campos	Eduardo Hurtado	_
1997	Mauricio Cienfuegos	Robin Fraser	Welton	_
1998	Cobi Jones	Robin Fraser	Cobi Jones	_
1999	Kevin Hartman	Robin Fraser	Cobi Jones	_
2000	Simon Elliott	Danny Califf	Cobi Jones	Marvin Quijano
2001	Ezra Hendrickson	Greg Vanney	Cobi Jones	Mauricio Cienfuegos
2002	Carlos Ruiz	Alexi Lalas	Carlos Ruiz	Mauricio Cienfuegos
2003	Kevin Hartman	Danny Califf	Carlos Ruiz	Cobi Jones
2004	Kevin Hartman	Tyrone Marshall	Carlos Ruiz	Galaxy team
2005	Herculez Gomez	Tyrone Marshall	Landon Donovan	Kevin Hartman
2006	Landon Donovan	Chris Albright	Landon Donovan	Cobi Jones
2007	Chris Klein	Ty Harden	Landon Donovan	Landon Donovan
2008	Landon Donovan	Sean Franklin	Landon Donovan	Landon Donovan
2009	Landon Donovan	Donovan Ricketts	Landon Donovan	Todd Dunivant
2010	Edson Buddle	Omar Gonzalez	Edson Buddle	Edson Buddle
2011	Landon Donovan	Omar Gonzalez	Landon Donovan	Sean Franklin

^{* =} Previously known as the Scoring Champion 1996-2004.



MLS PLAYER OF THE MONTH

1996 – Mauricio Cienfuegos (April), Eduardo Hurtado (June) 1997 – Welton (July)

1998 - Cobi Jones (April)

1999 – None 2000 – None 2001 – None

2002 – Carlos Ruiz (April), Carlos Ruiz (July) 2003 – Carlos Ruiz (August) 2004 – Carlos Ruiz (April), Alejandro Moreno (May) 2005 – None

2006 - None

2008 – Landon Donovan (April)

2009 – Landon Donovan (July) 2010 – Edson Buddle (March/April)

2011 - Landon Donovan (May)

Edson Buddle (March/April 2010), Mauricio Cienfuegos (April 1996), Landon Donovan (April 2008, July 2009), Eduardo Hurtado (June 1996), Cobi Jones (April 1998), Alejandro Moreno (May 2004), Carlos Ruiz (April 2002, July 2002, August 2003, April 2004), Welton (July 1997)

MLS PLAYER OF THE WEEK

1996 – Jorge Campos (Week 7), Eduardo Hurtado (Week 10), Cobi Jones (Week 17)
1997 – Eduardo Hurtado (Week 25), Cobi Jones (Week 26), Jose Vasquez (Week 27)
1998 – Cobi Jones (Week 2), Cobi Jones (Week 3), Cobi Jones (Week 9), Mauricio Cienfuegos (Week 13),
Cobi Jones (Week 22), Cobi Jones (Week 24), Carlso Hermosillo (Week 26)
1999 – Kevin Hartman (Week 22)
2000 – Cobi Jones (Week 2), Danny Califf (Week 14)
2001 – Cobi Jones (Week 1), Carlos Ruiz (Week 3), Carlos Ruiz (Week 24), Kevin Hartman (Week 27)
2003 – Carlos Ruiz (Week 10), Chris Albright (Week 13), Carlos Ruiz (Week 19), Carlos Ruiz (Week 21)
2004 – Carlos Ruiz (Week 14), Jovan Kirovski (Week 6), Alejandro Moreno (Week 8), Jovan Kirovski (Week 9),
Ingan Kirovski (Week 28) Jovan Kirovski (Week 28) 2005 – Landon Donovan (Week 2), Herculez Gomez (Week 27) 2006 – Cornell Glen (Week 3), Landon Donovan (Week 5)

2007 – Landon Donovan (Week 4)
2008 – David Beckham (Week 2), Landon Donovan (Week 4), Landon Donovan (Week 5), David Beckham (Week 6), Edson Buddle (Week 8), Edson Buddle (Week 12), Landon Donovan (Week 13), Landon Donovan (Week 26)

2009 – Donovan Ricketts (Week 4), Landon Donovan (Week 29) 2010 – Edson Buddle (Week 4), Edson Buddle (Week 6), Landon Donovan (Week 7)

2011 - Landon Donovan (Week 5), Mike Magee (Week 15)

Chris Albright (Week 13, 2003), David Beckham (Week 2, 2008; Week 6, 2008), Edson Buddle (Week 8 - 2008, Week 12 - 2008, Chris Albright (Week 13, 2003), David Beckham (Week 2, 2008; Week 6, 2008), Edson Buddle (Week 8 - 2008, Week 12 - 2008, Week 4 - 2010, Week 6 - 2010), Danny Califf (Week 14, 2000), Jorge Campos (Week 7, 1996), Mauricio Cienfuegos (Week 13, 1998), Landon Donovan (Week 2 - 2005, Week 5 - 2006, Week 4 - 2007, Week 4 - 2008, Week 5 - 2008, Week 13 - 2008, Week 26 - 2008, Week 29 - 2009, Week 7 - 2010; Week 6 - 2011), Cornell Glen (Week 3, 2006), Herculez Gomez (Week 27, 2005), Kevin Hartman (Week 22, 1999; Week 27, 2002), Carlos Hermosillo (Week 26, 1998), Eduardo Hurtado (Week 10, 1996; Week 25, 1997), Cobi Jones (Week 17, 1996; Week 26, 1997; Week 2, 1998; Week 3, 1998; Week 9, 1998; Week 22, 1998; Week 24, 1998; Week 27, 2000; Week 4, 2001), Jovan Kirovski (Week 6, 2004; Week 9, 2004; Week 28, 2004), Mike Magee (Week 15 – 2011); Alejandro Moreno (Week 8, 2004), Donovan Ricketts (Week 4, 2009), Carlos Ruiz (Week 1, 2002; Week 3, 2002; Week 24, 2002; Week 10, 2003; Week 19, 2003; Week 21, 2003; Week 4, 2004), Jose Vasquez (Week 27, 1997)

MLS ALL-STARS

1996 – Dan Calichman, Jorge Campos, Mauricio Cienfuegos, Robin Fraser, Eduardo Hurtado, Cobi Jones 1997 – Jorge Campos, Mauricio Cienfuegos, Cobi Jones

1998 – Mauricio Cienfuegos, Robin Fraser, Cobi Jones, Martin Machon, Welton 1999 – Mauricio Cienfuegos, Robin Fraser, Carlos Hermosillo, Cobi Jones

2000 - Mauricio Cienfuegos, Robin Fraser, Kevin Hartman, Luis Hernandez, Cobi Jones, Greg Vanney

2001 - Mauricio Cienfuegos, Luis Hernandez, Cobi Jones

2002 – Cobi Jones, Alexi Lalas, Carlos Ruiz

2003 - Danny Califf, Mauricio Cienfuegos, Kevin Hartman, Cobi Jones, Tyrone Marshall, Hong Myung Bo, Carlos Ruiz

2004 – Chris Albright, Danny Califf, Kevin Hartman, Andreas Herzog, Joavn Kirovski, Carlos Ruiz 2005 – Chris Albright, Landon Donovan, Kevin Hartman, Tyrone Marshall

2006 - Chris Albright, Landon Donovan

2007 – Landon Donovan, Cobi Jones

2008 - David Beckham, Edson Buddle, Landon Donovan

2009 - Landon Donovan, Donovan Ricketts

2010 – Edson Buddle, Landon Donovan, Omar Gonzalez, Donovan Ricketts 2011 – David Beckham, Landon Donovan, Sean Franklin, Omar Gonzalez, Juninho

Chris Albright (2004, 2005, 2006), David Beckham (2008, 2011), Edson Buddle (2008, 2010), Dan Calichman (1996), Danny Califf (2003, 2004), Jorge Campos (1996, 1997), Mauricio Cienfuegos (1996, 1997, 1998, 1999, 2000, 2001, 2003), Landon Donovan (2005, 2006, 2007, 2008, 2009, 2010, 2011), Sean Franklin (2011), Robin Fraser (1996, 1998, 1999, 2000), Omar Gonzalez (2010, 2011), Kevin Hartman (2000, 2003, 2004, 2005), Carlos Hermosillo (1999), Luis Hernandez (2000, 2001), Andreas Herzog (2004), Eduardo Hurtado (1996), Cobi Jones (1996, 1997, 1998, 1999, 2000, 2001, 2002, 2003, 2007), Juninho (2011), Jovan Kirovski (2004), Alexi Lalas (2002), Martin Machon (1998), Tyrone Marshall (2003, 2005), Hong Myung Bo (2003), Donovan Ricketts (2009, 2010), Carlos Ruiz (2002, 2003, 2004), Greg Vanney (2000), Welton (1998)







ALL-TIME PLAYOFF RESULTS

2011 MLS CUP CHAMPIONS

2011						
DATE 10/30 11/03 11/06 11/20	OPPONENT at New York New York Real Salt Lake Houston	RESULT W 1-0 W 2-1 W 3-1 W 1-0	ATT. 22,663 27,000 23,437 30,281	AGG. 1-0 3-1 —	ROUND WC SEMI WC SEMI WC CHAMP MLS CUP	GALAXY GOALS Magee 15' Magee 42', Donovan 75' Donovan 23', Magee 58', Keane 68 Donovan 72'
2010						
DATE	OPPONENT	RESULT	ATT.	AGG.	ROUND	GALAXY GOALS
10/31	at Seattle	W 1-0	35,521	1-0	WC SEMI	Buddle 38'
11/07	Seattle	W 2-1	27.000	3-1	WC SEMI	Buddle 19', Gonzalez 27'
11/14	FC Dallas	L 0-3	27,000	_	WC CHAMP	None
2009	9					
DATE	OPPONENT	RESULT	ATT.	AGG.	ROUND	GALAXY GOALS
11/01	at Chivas USA	T 2-2	25,218	2-2	WC SEMI	Magee 14', Donovan 41'
11/08	Chivas USA	W 1-0	27,000	3-2	WC SEMI	Donovan 73'
11/13	Houston	W 2-0 (AET)	25,373	_	WC CHAMP	Berhalter 103', Donovan 109'
11/22	Real Salt Lake	T 1-1 (AET)	46,011	_	MLS CUP	Magee 41'
*** Re	al Salt Lake win 5-4	on penalties ***	ŧ			
*** MLS (Cup 2009 was played	at Qwest Field	in Seattle, \	Wash.		

2008

PLAYOFFS

Did Not Qualify for the 2008 MLS Cup Playoffs

2007

Did Not Qualify for the 2007 MLS Cup Playoffs

2006

Did Not Qualify for the 2006 MLS Cup Playoffs

2005

DATE	OPPONENT	RESULT	ATT.	AGG.	ROUND	GALAXY GOALS			
10/23	San Jose	W 3-1	17,466	3-1	WC SEMI	Gomez 13', Donovan 39', Donovan 8			
10/29	at San Jose	T 1-1	17,824	4-2	WC SEMI	Grabavoy 67'			
11/05	at Colorado	W 2-0	12,789	_	WC CHAMP	Donovan 28', Donovan 88'			
11/13	New England	W 1-0 (AET)	21,193	_	MLS CUP	Ramirez 105'			
*** MLS (Cup 2005 was played	l at Pizza Hut Po	ark in Frisco	, Texas					
2004									
DATE	OPPONENT	RESULT	ATT.	AGG.	ROUND	GALAXY GOALS			

200	3	DECLUT	ATT	466	DOUND	CALAXY COALS	
10/30	Colorado	W 2-0	20,026	2-1	WC SEMI	Ruiz 30' Marshall 45'	
11/05	at Kansas City	L 0-2	11,931	—	WC CHAMP	None	

DATE	OPPONENT	RESULT	ATT.	AGG.	ROUND	GALAXY GOALS
1/01 1/09	San Jose at San Jose	W 2-0 L 2-5 (OT)	20,201 14,145	2-0 4-5	WC SEMI WC SEMI	Victorine 59', Ruiz 62' Ruiz 7', Vagenas 13'
1/07	at Sail Jose	L 2-3 (O1)	14,143	4-3	WC SEMI	Ruiz 7, Yugenus 13

2002

DATE	OPPONENT	RESULT	ATT.	PTS.	ROUND	GALAXY GOALS		
09/25 09/28	Kansas City at Kansas City	W 3-2 (OT) L 1-4	14,585 9,484	3-0 3-3	MLS QTR MLS OTR	Ruiz 62', Jones 85', Ruiz 99' Albright 71'		
10/02	Kansas City	W 5-2	14,713	6-3	MLS QTR	Ruiz 34', Jones 46+, Jones 62', Ruiz 6		
10/05	Colorado	W 4-0	24,742	3-0	MLS SEMI	Califf 21', Ruiz 24', Hendrickson 71'		
10/09	at Colorado	W 1-0	12,367	6-0	MLS SEMI	Ruiz 64'		
10/20 *** MLS	New England Cup 2002 was playe	W 1-0 (AET)	61,316 lium in Fox	— boro. Ma	MLS CUP	Ruiz 113'		
miles dup 2002 mas prayed at dimette stadiam in respond, mass.								

1005

OPPONENT	RESULT	ATT.	PTS.	ROUND	GALAXY GOALS
MetroStars	T 1-1 (OT)	11,580	1-1	MLS OTR	Caligiuri 63'
at MetroStars	L 1-4 ` ´	12,817	1-4	MLS QTR	Victorine 4'
MetroStars	W 4-2 (ST)	6,154	5-4	MLS QTR	Victorine 21', Victorine 33', Frye 56',
					Cienfuegos 98'
at Chicago	T 1-1 (OT)	10,388	1-1	MLS SEMI	Hernandez 44'
Chicago	W 1-0 (OT)	10,100	4-1	MLS SEMI	Vagenas 94'
at Chicago	W 2-1 (OT)	13,444	7-1	MLS SEMI	Califf 44', Cienfuegos 98'
San Jose	L 1-2 (ÀET)	21,626	_	MLS CUP	Hernandez 21'
Cup 2001 was played	ed at Crew Stadiu	ım in Colun	nbus, Ohi	0	
	MetroStars at MetroStars MetroStars at Chicago Chicago at Chicago San Jose	MetroStars at MetroStars L 1-4 MetroStars W 4-2 (ST) at Chicago T 1-1 (OT) Chicago W 1-0 (OT) at Chicago W 2-1 (OT) San Jose L 1-2 (AET)	MetroStars at MetroStars L1-4 12,817 MetroStars W 4-2 (ST) 6,154 at Chicago T 1-1 (OT) 10,388 Chicago W 1-0 (OT) 10,100 at Chicago W 2-1 (OT) 13,444 San Jose L1-2 (AET) 21,626	MetroStars at MetroStars T 1-1 (OT) 11,580 1-1 at MetroStars L 1-4 12,817 1-4 MetroStars W 4-2 (ST) 6,154 5-4 at Chicago T 1-1 (OT) 10,388 1-1 Chicago W 1-0 (OT) 10,100 4-1 at Chicago W 2-1 (OT) 13,444 7-1 San Jose L 1-2 (AET) 21,626 —	MetroStars at MetroStars T 1-1 (OT) L 1-4 11,580 12,817 1-1 1-4 MLS QTR MLS QTR MetroStars W 4-2 (ST) 6,154 5-4 MLS QTR at Chicago T 1-1 (OT) 10,388 1-1 MLS SEMI ALS SEMI at Chicago W 1-0 (OT) 10,100 4-1 MLS SEMI MLS SEMI MLS SEMI

2000

DATE	OPPONENT	RESULT	ATT.	PTS.	ROUND	GALAXY GOALS
09/14	at Tampa Bay	W 1-0	5,583	3-0	MLS QTR	Vanney 61'
09/20	Tampa Bay	W 5-2	13,851	6-0	MLS QTR	Hendrickson 14', Kelly 19', Hernandez 48', Cienfuegos 51', Jones 85'
09/29	at Kansas City	T 0-0 (OT)	11,815	1-1	MLS SEMI	None
10/03	Kansas City	W 2-1 (OT)	20,849	4-1	MLS SEMI	Jones 16', Califf 93'
10/06	at Kansas City	L 0-2 (ST)	8,320	4-5	MLS SEMI	None

1999

ATE	OPPONENT	RESULT	ATT.	PTS.	ROUND	GALAXY GOALS			
0/17	Colorado	W 3-0	16,307	1-0	WC SEMI	Hendrickson 8', Vanney 52', Jones 57'			
0/24	at Colorado	W 2-0	6,542	2-0	WC SEMI	Pena 74', Franchino 84'			
0/31	Dallas	W 2-1	17,372	1-0	WC FINAL	Cienfuegos 39', Hendrickson 90'			
1/07	at Dallas	L 2-3 (SOL)	13,816	1-1	WC FINAL	Hermosillo 13', Hermosillo 54'			
1/11	Dallas	W 3-1	25,703	2-1	WC FINAL	Vanney 3', Hermosillo 20', Cienfuegos 68'			
1/21	D.C. United	L 0-2	44,910	_	MLS CUP	None			
** MIS	* MLS Cup 1999 was played at Foxhoro Stadium in Foxhoro Mass								

1998

DATE	OPPONENT	RESULT	ATT.	PTS.	ROUND
10/01	Dallas	W 6-1	10,047	1-0	WC SEMI
10/04	at Dallas	W 3-2	8,130	2-0	WC SEMI
10/10	Chicago	L 0-1	25,107	0-1	WC FINAL
10/16	at Chicago	L 1-2 (SOL)	32,744	0-2	WC FINAL

1997

DATE	OPPONENT	RESULT	ATT.	PTS.	ROUND	GALAXY GOALS
10/05	Dallas	L 0-1 (SOL)	18,921	0-1	WC SEMI	None
10/08	at Dallas	L 0-3	11,248	0-2	WC SEMI	None
1996						
DATE	OPPONENT	RESULT	ATT.	PTS.	ROUND	GALAXY GOALS

DATE OPPONENT RESULT ATT. PTS. RO	שאטי					
09/26 at San Jose L 0-1 17,209 0-1 WC	SEMI					
09/29 San Jose W 2-0 27,833 1-1 WC	SEMI					
10/02 San Jose W 2-0 30,231 2-1 WC	SEMI					
	FINAL					
10/13 at Kansas City W 2-1 (SOW) 11,041 2-0 WC	FINAL					
	S CUP					
*** MLS Cup 1996 was played at Foxboro Stadium in Foxboro, Mass.						

AET - After Extra Time
OT - Overtime
SOL - Shootout Loss
SOW - Shootout Win

ST - Series Tiebreaker (10 minute game
played if a series was tied 4-4 on points
after three games)

Playoff Record: 34-16-6

Playoff Appearances: 13 (1996-2005, 2009-2011)
Western Conference Semifinals/MLS Quarterfinals Record: 19-7-3
Western Conference Finals/MLS Semifinals Record: 12-6-2

GALAXY GOALS

Fraser 84', Hurtado 90' Hurtado 31', Cienfuegos 36' Armas 48', Vanney 57' Vanney 76' Hurtado 5', Armas 56'

Pena 37'

Pena 10', Hermosillo 16', Cienfuegos 20', Hermosillo 32', Welton 41', Pena 69' Hendrickson 80', Caligiuri 85', Mathis 88'

MLS Cup Record: 3-3-1 Home Playoff Record: 22-3-1 Road Playoff Record: 9-10-4 Neutral Site Record: 3-3-1

232



LA Galaxy 1 at New York Red Bulls 0 October 30, 2011 at Red Bull Arena

Western Conference Semifinal Series – Game 1 Scoring - LA - Magee (Beckham) 15'

NY - None Referee: Alex Prus Attendance: 22,663

Offsides Corners Shots Saves Fouls 10 NY 18

LA Galaxy 2 vs. New York Red Bulls 1

November 3, 2011 at The Home Depot CenterWestern Conference Semifinal Series – Game 2

Scoring – LA – Magee (Beckham) 42', Donovan (Penalty Kick) 75' NY – Rodgers (Henry) 4' Referee: Hilario Grajeda

Attendance: 27,000

	Shots	Saves	Fouls	Offsides	Corne
NY	12	4	17	3	5
LA	13	2	8	0	3

LA Galaxy 3 vs. Real Salt Lake 1

November 6, 2011 at The Home Depot Center Western Conference Championship

Scoring - LA - Donovan (Penalty Kick) 23', Magee (Beckham) 58', Keane (Donovan) 68' RSL – Saborio (Olave, Morales) 25'

Referee: Jorge Gonzalez

lance: 23,	43/			
Shots	Saves	Fouls	Offsides	Corners
10	1	15	2	5
14	3	16	2	3
	Shots 10	10 1	Shots Saves Fouls 10 1 15	Shots Saves Fouls Offsides 10 1 15 2

LA Galaxy 1 vs. Houston Dynamo 0

November 20, 2011 at The Home Depot Center

MLS Cup 2011

Scoring - LA - Donovan (Keane, Beckham) 72' HOU - None

Referee: Ricardo Salazar Attendance: 30,281

	Shots	Saves	Fouls	Offsides	Corne
HOU	8	2	13	5	1
LA	14	1	10	2	7

PLAYOFF LINELIPS

I CAIOII CIIICO			
at New York	vs. New York	vs. Real Salt Lake	vs. Houston
W 1-0 October 30	W 2-1 November 3	W 3-1 November 6	W 1-0 November 20
GK – Saunders	GK – Saunders	GK – Saunders	GK - Saunders
D – Dunivant	D – Dunivant	D – Dunivant	D – Dunivant
D – DeLaGarza	D – DeLaGarza	D – DeLaGarza	D – DeLaGarza
D – Gonzalez	D – Gonzalez	D – Gonzalez	D – Gonzalez
D – Franklin	D – Franklin	D – Franklin	D - Franklin
M - Donovan©	M – Donovan© 1	M – Donovan© 2	M – Donovan© 3
M – Juninho (Sent Off 96+)	M - Birchall	M – Juninho	M – Juninho
M – Beckham	M – Beckham (Stephens 79')	M - Beckham (Stephens 94+)	M – Beckham
M – Magee 1	M – Magee 2	M - Magee 3	M – Magee
F - Keane (Birchall 83')	F - Keane (Cardozo 89')	F - Keane 1	F – Keane
F – Barrett (Cristman 67')	F – Barrett (Cristman 83')	F - Barrett (Birchall 63')	F - Cristman (Birchall 57'

Playoff Format – Home and Home, aggregate goal Conference Semifinal Series, Single Game Conference Championship * - MLS Cup 2011 at The Home Depot Center



POSTSEASON STATISTICS (4-0-0, I2 pts.)

UNF	POS	PLAYER	GP	GS	MIN	G	A	SHT	SOG	FC	FS	OFF	СК	С	Ε
10	М	Landon Donovan	4	4	360	3	1	11	5	7	10	0	2	2	0
18	F	Mike Magee	4	4	360	3	0	9	3	1	5	0	0	0	0
14	F	Robbie Keane	4	4	352	1	1	11	3	2	3	5	0	0	0
23	М	David Beckham	4	4	348	0	4	7	1	8	11	1	12	1	0
11	F	Chad Barrett	3	3	211	0	0	3	1	2	1	0	0	0	0
8	М	Chris Birchall	4	1	157	0	0	2	1	3	0	0	0	0	0
30	М	Paolo Cardozo	1	0	1	0	0	0	0	0	0	0	0	0	0
17	F	Adam Cristman	3	1	89	0	0	3	0	3	1	0	0	1	0
20	D	A.J. DeLaGarza	4	4	360	0	0	0	0	8	0	0	0	0	0
2	D	Todd Dunivant	4	4	360	0	0	0	0	1	4	0	0	0	0
5	D	Sean Franklin	4	4	360	0	0	0	0	3	4	0	0	2	0
4	D	Omar Gonzalez	4	4	360	0	0	0	0	3	9	0	0	0	0
19	М	Juninho	3	3	270	0	0	2	1	3	2	0	0	1	1
12	G	Josh Saunders	4	4	360	0	0	0	0	0	0	0	0	0	0
26	М	Michael Stephens	2	0	12	0	0	0	0	0	0	0	0	0	0
		Team totals	4	4	360	7	6	48	15	44	54	6	14	7	1
		Opponent totals	4	4	360	2	3	48	13	54	44	11	17	7	1

GAME-WINNING GOALS: Mike Magee 2, Landon Donovan 2 GAME-WINNING ASSISTS: David Beckham 3, Robbie Keane 1 PENALTY KICK GOALS/ATTEMPTS: Landon Donovan 2-2

UNF	PUS	GOALKEEPEK	GP	GS	MIN	2112	24	GA	GAA	PG	PA	W	ь.		30
12	G	Josh Saunders	4	4	360	13	11	2	0.50	0	0	4	0	0	2
		Team totals	4	4	360	13	11	2	0.50	0	0	4	0	0	2
		Opponent totals	4	4	360	15	8	7	1.75	2	2	0	4	0	0





October 31, 2010 at Qwest Field Western Conference Semifinal Series – Game 1

Scoring – LA – Buddle (Gonzalez) 38'

SEA - None

Referee: Ricardo Salazar

Attendance: 35,521

				•	
LA	10	8	16	2	3
SEA	15	4	13	3	8

LA Galaxy 2 vs. Seattle Sounders FC 1

November 7, 2010 at The Home Depot Center Western Conference Semifinal Series – Game 2

Scoring – LA – Buddle (Beckham) 19', Gonzalez (Beckham) 27';

SEA – Zakuani (Jaqua) 86' Referee: Baldomero Toledo Attendance: 27,000

	Shots	Saves	Fouls	Offsides	Corn
SEA	13	2	13	0	5
LA	9	3	12	3	5

LA Galaxy 0 vs. FC Dallas 3

November 14, 2010 at The Home Depot Center Western Conference Championship

Scoring – LA – None

DAL – Ferreira (Chavez, Harris) 26', John (Shea, Ihemelu) 54',

Chavez (Ferreira) 73' Referee: Jair Marrufo Attendance: 27.000

	Shots	Saves	Fouls	Offsides	Corners	
AL	8	6	13	1	3	
A	18	2	12	1	7	

PLAYOFF LINEUPS

at Seattle	vs. Seattle	vs. FC Dallas
W 1-0 October 31	W 2-1 November 7	L 0-3 November 14
GK – Ricketts	GK – Ricketts	GK – Ricketts
D – Lewis (Berhalter 84')	D – Lewis	D - Lewis (Kirovski 82')
D – DeLaGarza	D – DeLaGarza	D – DeLaGarza
D – Gonzalez	D – Gonzalez 1	D – Gonzalez
D – Franklin	D – Franklin	D – Franklin
M - Kovalenko (Birchall 70')	M - Kovalenko (Birchall 74')	M - Kovalenko (Birchall 6
M - Donovan©	M – Donovan©	M - Donovan©
M – Juninho	M – Juninho	M – Juninho
M – Beckham	M – Beckham	M – Beckham
F - Magee	F – Magee (Dunivant 80')	F - Magee (Cazumba 55'
F – Buddle 1 (Kirovski 73')	F - Buddle 2 (Bowen 71')	F – Buddle

Playoff Format – Home and Home, aggregate goal Conference Semifinal Series, Single Game Conference Championship



POSTSEASON STATISTICS (2-I-O)

UNF	POS	PLAYER	GP	GS	MIN	G	A	SHT	SOG	FC	FS	OFF	СК	С	Ε
14	F	Edson Buddle	3	3	234	2	0	5	2	5	4	4	0	0	0
4	D	Omar Gonzalez	3	3	270	1	1	3	3	2	1	0	0	0	0
23	М	David Beckham	3	3	270	0	2	9	5	3	4	0	14	2	0
88	D	Alex Cazumba	1	0	35	0	0	0	0	1	2	0	0	1	0
16	D	Gregg Berhalter	1	0	6	0	0	0	0	0	1	0	0	0	0
- 11	М	Chris Birchall	3	0	61	0	0	2	0	1	1	0	0	1	0
17	F	Tristan Bowen	1	0	19	0	0	0	0	1	0	1	0	0	0
20	D	A.J. DeLaGarza	3	3	270	0	0	0	0	3	3	0	0	0	0
10	F	Landon Donovan	3	3	270	0	0	6	2	2	7	0	1	0	0
2	D	Todd Dunivant	1	0	10	0	0	0	0	1	0	0	0	0	0
28	D	Sean Franklin	3	3	270	0	0	1	1	3	2	0	0	0	0
19	М	Juninho	3	3	270	0	0	5	1	4	0	0	0	1	0
9	М	Jovan Kirovski	2	0	25	0	0	1	0	1	0	0	0	1	0
21	М	Dema Kovalenko	3	3	209	0	0	0	0	8	3	0	0	2	0
6	М	Eddie Lewis	3	3	256	0	0	0	0	1	2	0	0	0	0
18	F	Mike Magee	3	3	225	0	0	5	2	4	5	1	0	0	0
1	GK	Donovan Ricketts	3	3	270	0	0	0	0	0	1	0	0	0	0
		Team totals	3	3	270	3	3	37	16	40	39	6	15	8	0
		Opponent totals	3	3	270	4	6	36	17	39	40	4	16	4	0

GAME-WINNING GOALS: Omar Gonzalez 1, Edson Buddle 1
GAME-WINNING ASSISTS: Omar Gonzalez 1, David Beckham 1
PENALTY KICK GOALS/ATTEMPTS: None

INDIVIDUAL GOALKEEPING

UNF	POS	GOALKEEPER	GP	GS	MIN	SHTS	SV	GA	GAA	PG	PA	W	L	Т	SO	
1	GK	Donovan Ricketts	3	3	270	17	13	4	1.33	0	0	2	1	0	1	
		Team totals	3	3	270	17	13	4	1.33	0	0	2	1	0	1	
		Opponent totals	3	3	270	16	12	3	1.00	0	0	1	2	0	1	

PLAYOFFS





LA Galaxy 2 at Chivas USA 2 November 1, 2009 at The Home Depot Center Western Conference Semifinals – Game 1

Scoring – LA – Magee (Unassisted) 14', Donovan (Unassisted)

CHV - Santos (Kljestan) 4', Galindo (Unassisted) 50' Referee: Kevin Stott

Attendance: 25,218

	Shots	Saves	Fouls	Offsides	Corners
LA	12	2	12	1	3
CHV	8	3	6	8	6

LA Galaxy 1 vs. Chivas USA 0

November 8, 2009 at The Home Depot Center Western Conference Semifinals – Game 2 Scoring – LA – Donovan (Penalty Kick) 73'; CHV – None

Referee: Ricardo Salazar Attendance: 27,000

	Shots	Saves	Fouls	Offsides	Corners
CHV	9	5	15	2	10
LΔ	17	2	11	0	6

LA Galaxy 2 vs. Houston Dynamo 0 (AET) November 13, 2009 at The Home Depot Center

Western Conference Championship

Scoring - LA - Berhalter (Unassisted) 103', Donovan (Penalty Kick) 109'; HOU - None

Referee: Terry Vaughn Attendance: 25,373

	Shots	Saves	Fouls	Offsides	Corners
HOU	14	4	20	7	9
LA	16	5	21	0	4

LA Galaxy 1 vs. Real Salt Lake 1 (AET) (Real Salt Lake win 5-4 on Penalties)

November 22, 2009 at Qwest Field

MLS Cup 2009

Scoring – LA – Magee (Donovan, Beckham) 41'
RSL – Findley (Unassisted) 64'

Referee: Kevin Stott . 46 011

	Shots	Saves	Fouls	Offsides	Corne					
RSL	19	2	19	8	4					
IΔ	13	3	22	5	7					

PLAYOFF LINEUPS

at Chivas USA	vs. Chivas USA	vs. Houston	vs. Real Salt Lake*
T 2-2 November 1	W 1-0 November 8	W 2-0 (AET) November 13	T 1-1 (AET) November 22
GK – Ricketts	GK – Ricketts	GK – Ricketts	(Galaxy Lose 5-4 on penalties)
D – Dunivant	D – Dunivant	D – DeLaGarza	GK – Ricketts (Saunders 66')
D – Berhalter	D – Berhalter	D – Berhalter 1	D – Dunivant
D – Gonzalez	D – Gonzalez	D – Gonzalez	D – Berhalter
D – Franklin	D – Franklin	D – Franklin	D – Gonzalez (DeLaGarza 89')
M – Kovalenko	M – Kovalenko	M – Kovalenko	D – Franklin
M – Donovan© 1	M – Donovan© 2	M - Donovan© 3	M – Birchall (Klein 79')
M – Beckham	M – Beckham (Gordon 78')	M – Beckham	M - Donovan©
M - Birchall (Klein 77')	M - Klein (Kirovski 67')	M – Klein (Kirovski 63')	M – Kirovski
F - Magee 1 (Lewis 63')	F - Magee (Lewis 86')	F - Magee (Lewis 101')	M – Beckham
F - Buddle (Gordon 69')	F – Buddle	F - Buddle (Gordon 96')	F - Magee 2
			F _ Ruddlo

Playoff Format – Home and Home, aggregate goal Conference Semifinal, Single Game Conference Championship * - MLS Cup 2009 at Qwest Field



POSTSEASON STATISTICS (2-0-2)

UNF	POS	PLAYER	GP	GS	MIN	G	A	SHT	sog	FC	FS	OFF	СК	С	E
10	F	Landon Donovan	4	4	420	3	1	18	8	8	13	0	1	1	0
18	М	Mike Magee	4	4	370	2	0	12	3	4	5	0	0	0	0
16	D	Gregg Berhalter	4	4	420	1	0	2	1	9	6	0	0	0	0
23	М	David Beckham	4	4	408	0	1	6	1	11	5	1	19	0	0
33	М	Chris Birchall	2	2	156	0	0	1	0	2	0	0	0	2	0
14	F	Edson Buddle	4	4	375	0	0	6	3	6	4	3	0	0	0
20	D	A.J. DeLaGarza	2	1	151	0	0	1	0	1	7	0	0	0	0
2	D	Todd Dunivant	3	3	300	0	0	0	0	2	0	1	0	0	0
28	D	Sean Franklin	4	4	420	0	0	0	0	5	0	0	0	1	0
4	D	Omar Gonzalez	4	4	389	0	0	3	0	2	1	0	0	0	0
21	F	Alan Gordon	3	0	57	0	0	1	0	1	6	1	0	0	0
9	F	Jovan Kirovski	3	1	200	0	0	2	1	6	0	0	0	0	0
7	М	Chris Klein	4	2	184	0	0	4	2	2	1	0	0	0	0
8	М	Dema Kovalenko	3	3	300	0	0	1	1	6	3	0	0	1	0
6	М	Eddie Lewis	3	0	50	0	0	0	0	1	2	0	0	0	0
- 1	GK	Donovan Ricketts	4	4	366	0	0	1	1	0	1	0	0	0	0
12	GK	Josh Saunders	1	0	54	0	0	0	0	0	0	0	0	0	0
		Team totals	4	4	420	6	2	58	21	66	60	6	20	5	0
		Opponent totals	4	4	420	3	1	50	15	60	66	25	29	10	0

GAME-WINNING GOALS: Landon Donovan 1, Gregg Berhalter 1 **GAME-WINNING ASSISTS: None**

PENALTY KICK GOALS/ATTEMPTS: Landon Donovan 2-2

INDIVIDUAL GOALKEEPING

UNF	POS	GOALKEEPEK	GP	GS	MIN	2H12	24	GA	GAA	PG	PA	W	ъ.		20	
12	GK	Josh Saunders	1	0	54	1	1	0	0.00	0	0	0	0	1	0	
1	GK	Donovan Ricketts	4	4	366	14	11	3	0.74	0	0	2	0	1	2	
		Team totals	4	4	420	15	12	3	0.64	0	0	2	0	2	2	
		Opponent totals	4	4	420	21	14	6	1.29	2	2	0	2	2	0	

PLAYOFFS

238





LA Galaxy 3 vs. San Jose Earthquakes 1 October 23, 2005 at The Home Depot Center

Western Conference Semifinals – Game 1 Scoring - LA - Gomez (Unassisted) 13', Donovan (Unassisted) 39', Donovan (Jones, Albright) 87' SJ – Clark (Unassisted) 68' Referee: Abbey Okulaja Attendance: 17,466

	Shots	Saves	Fouls	Offsides	Corners
SJ	16	2	18	3	2
LA	9	5	21	5	2

LA Galaxy 1 at San Jose Earthquakes 1 October 29, 2005 at Spartan Stadium

Western Conference Semifinals – Game 2

Scoring – LA – Grabavoy (Donovan, Vagenas) 67'
SJ – Ching (Mullan) 42'

Referee: Alex Prus

	Shots	Saves	Fouls	Offsides	Corners						
LA	6	6	18	1	2						
S I	18	2	15	6	1						

LA Galaxy 2 at Colorado Rapids 0
November 5, 2005 at INVESCO Field at Mile High

Western Conference Championship

Scoring - LA - Donovan (Jones) 28', Donovan (Unassisted) 88' COL - None

Referee: Brian Hall Attendance: 12,789

	Shots	Saves	Fouls	Offsides	Corne
LA	6	3	21	5	3
COL	10	2	14	5	2

LA Galaxy 1 vs. New England Revolution 0 (AET) November 13, 2005 at Pizza Hut Park

MLS Cup 2005

Scoring – LA – Ramirez (Unassisted) 105' NE – None

Referee: Kevin Stott Attendance: 21,193

	Shots	Saves	Fouls	Offsides	Corne
LA	25	2	27	7	1
NE	11	7	24	7	5

PLAYOFF LINEUPS

vs. San Jose	at San Jose	vs. Colorado	vs. New England*
W 3-1 October 23	T 1-1 October 29	W 2-0 November 5	W 1-0 (AET) November 13
GK – Hartman	GK – Hartman	GK – Hartman	GK – Hartman
D – Albright	D – Albright	D – Albright	D – Albright
D – Ihemelu	D – Ihemelu	D – Ihemelu	D – Ihemelu
D – Chinchilla	D – Marshall	D – Marshall	D – Marshall
D – Dunivant	D – Dunivant	D – Dunivant	D – Dunivant
M – Saragosa (Nagamura 21')	M – Nagamura	M – Nagamura	M – Nagamura
M – Vagenas©	M – Vagenas©	M – Vagenas©	M – Vagenas©
M – Grabavoy	M – Grabavoy 1 (Gordon 72')	M – Grabavoy (Saragosa 70')	M – Grabavoy (Ramirez 66' 1)
M – Jones (Naldo 93+)	M – Jones (Naldo 78')	M – Jones (Naldo 94+)	M – Jones (Naldo 109')
F – Gomez 1	F – Gomez	F - Gomez (Gordon 81')	F - Gomez (Gordon 119')
F – Donovan 1,2	F – Donovan	F – Donovan 3,4	F – Donovan

Playoff Format - Home and Home, aggregate goal Conference Semifinal. Single Game Conference Championship * - MLS Cup 2005 at Pizza Hut Park



POSTSEASON STATISTICS (3-0-I)

UNF	POS	PLAYER	GP	GS	MIN	G	A	SHT	sog	FC	FS	OFF	СК	С	E
10	F	Landon Donovan	4	4	390	4	1	12	9	7	8	3	18	0	0
16	F	Herculez Gomez	4	4	380	1	0	15	4	14	7	4	0	2	0
- 11	М	Ned Grabavoy	4	4	298	1	0	6	3	3	6	0	0	0	0
17	М	Guillermo Ramirez	1	0	54	1	0	4	2	3	1	0	0	0	0
13	М	Cobi Jones	4	4	365	0	2	4	1	4	10	0	0	0	0
5	D	Chris Albright	4	4	390	0	1	3	0	9	1	0	0	2	0
8	М	Peter Vagenas	4	4	390	0	1	0	0	7	11	0	0	0	0
27	D	Pablo Chinchilla	1	1	90	0	0	0	0	2	0	0	0	0	0
29	F	Ednaldo da Conceicao	4	0	25	0	0	0	0	1	0	0	0	0	0
2	D	Todd Dunivant	4	4	390	0	0	0	0	6	1	0	0	2	0
21	F	Alan Gordon	3	0	28	0	0	0	0	1	1	1	0	0	0
22	GK	Kevin Hartman	4	4	390	0	0	0	0	0	1	0	0	0	0
15	D	Ugo Ihemelu	4	4	390	0	0	0	0	13	5	0	0	1	0
14	D	Tyrone Marshall	3	3	300	0	0	0	0	7	5	0	0	2	0
28	М	Paulo Nagamura	4	3	369	0	0	2	2	7	8	0	0	2	0
99	М	Marcelo Saragosa	2	1	41	0	0	0	0	3	1	0	0	0	0
		Team totals	4	4	390	7	5	46	21	87	68	8	18	11	0
		Opponent totals	4	4	390	2	1	55	18	71	84	10	21	11	0

GAME-WINNING GOALS: Landon Donovan 2, Guillermo Ramirez 1 **GAME-WINNING ASSISTS:** Cobi Jones 1

PENALTY KICK GOALS/ATTEMPTS: None

UNF	POS	GOALKEEPER	GP	GS	MIN	SHTS	SV	GA	GAA	PG	PA	W	L	Т	SO	
22	GK	Kevin Hartman	4	4	390	18	16	2	0.46	0	0	3	0	1	2	
		Team totals	4	4	390	18	16	2	0.46	0	0	3	0	1	2	
		Opponent totals	4	4	390	21	13	7	1.62	0	0	0	3	1	0	





LA Galaxy 0 at Colorado Rapids 1 October 22, 2004 at INVESCO Field at Mile High Western Conference Semifinals – Game 1

2004 PLAYOFFS

Scoring – LA – None
COL – Peguero (Borchers) 30'
Referee: Terry Vaughn

Attendance: 8,028

	Shots	Saves	Fouls	Offsides	Corner
LA	13	3	17	3	1
COL	10	5	21	4	0

LA Galaxy 2 vs. Colorado Rapids 0 October 30, 2004 at The Home Depot Center Western Conference Semifinals – Game 2 Scoring – LA – Ruiz (Albright, Kirovski) 30', Marshall (Unassisted) 48+ COL - None

Referee: Michael Kennedy Attendance: 20,026

	Shots		Fouls	Offsides	Corners
COL	7	3	19	6	2
LA	11	3	18	2	4

LA Galaxy 0 at Kansas City Wizards 2

November 5, 2004 at Arrowhead Stadium Western Conference Championship Scoring - LA - None

KC – Arnaud (Wolff) 24', Arnaud (Zotinca) 69' Referee: Abbey Okulaja

	Shots	Saves	Fouls	Offsides	Corner
LA	9	4	17	5	1
KC	14	3	19	5	3

PLAYOFF LINEUPS

at Colorado	vs. Colorado	at Kansas City
L 0-1 October 22	W 2-0 October 30	L 0-2 November 5
GK – Hartman	GK – Hartman	GK – Hartman
D - Albright	D – Albright	D – Albright
D - Califf	D - Califf	D - Califf (Moreno 78')
D – Marshall	D – Marshall 1	D – Marshall
M - Saragosa	D – Broome	D – Broome
M - Vagenas©	M – Saragosa	M – Saragosa (Torres 6
M - Victorine	M – Vagenas©	M – Vagenas©
M - Kirovski (Gordon 87')	M - Victorine (Suarez 81')	M - Victorine
M – Ngwenya (Jones 57')	M – Jones (Torres 59')	M - Jones (Herzog 59')
F - Moreno (Broome 61')	F – Kirovski	F – Kirovski
F - Ruiz	F – Ruiz 1	F – Ruiz

Playoff Format - Home and Home, aggregate goal Conference Semifinal. Single Game Conference Championship




POSTSEASON STATISTICS (I-2-0)

UNF	POS	PLAYER	GP	GS	MIN	G	A	SHT	sog	FC	FS	OFF	СК	С	Ε
14	D	Tyrone Marshall	3	3	270	1	0	1	1	4	5	0	0	0	0
20	F	Carlos Ruiz	3	3	270	1	0	8	4	12	9	4	0	1	0
5	D	Chris Albright	3	3	270	0	1	3	1	2	7	0	0	0	0
7	F	Jovan Kirovski	3	3	267	0	1	11	4	5	3	2	9	0	0
4	D	Paul Broome	3	2	209	0	0	0	0	3	5	0	0	2	0
23	D	Danny Califf	3	3	258	0	0	2	1	2	2	0	0	1	0
16	F	Alan Gordon	1	0	3	0	0	0	0	0	0	0	0	0	0
22	GK	Kevin Hartman	3	3	270	0	0	0	0	0	0	0	0	1	0
10	М	Andreas Herzog	1	0	31	0	0	0	0	1	1	0	1	1	0
13	М	Cobi Jones	3	2	143	0	0	0	0	0	4	0	0	0	0
15	F	Alejandro Moreno	2	1	73	0	0	0	0	3	3	0	0	0	0
27	F	Joseph Ngwenya	1	1	57	0	0	1	0	1	3	0	0	0	0
26	М	Marcelo Saragosa	3	3	242	0	0	2	1	8	7	0	0	0	0
3	D	Ryan Suarez	1	0	9	0	0	0	0	0	0	0	0	0	0
21	М	Arturo Torres	2	0	67	0	0	1	0	3	1	0	0	0	0
8	М	Peter Vagenas	3	3	270	0	0	2	0	5	3	0	0	1	0
- 11	М	Sasha Victorine	3	3	261	0	0	2	1	3	5	0	0	0	0
		Team totals	3	3	270	2	2	33	13	52	58	6	10	7	0
		Opponent totals	3	3	270	3	3	31	13	59	49	5	15	6	0

GAME-WINNING GOALS: Carlos Ruiz 1 GAME-WINNING ASSISTS: Jovan Kirovski 1, Chris Albright 1 **PENALTY KICK GOALS/ATTEMPTS: None**

UNF	POS	GOALKEEPER	GP	GS	MIN	SHTS	SV	GA	GAA	PG	PA	W	L	Т	SO	
22	GK	Kevin Hartman	3	3	270	13	10	3	1.00	0	0	1	2	0	1	
		Team totals	3	3	270	13	10	3	1.00	0	0	1	2	0	1	
		Opponent totals	3	3	270	13	11	2	0.67	0	0	2	1	0	2	



Western Conference Semifinal Series - Game 1

Scoring – LA – Victorine (Unassisted) 59', Ruiz (Myung-Bo) 62' SJ - None

Referee: Noel Kenny Attendance: 20,201

	Shots	Saves	Fouls	Offsides	Corner
SJ	11	3	17	3	1
LA	11	4	18	5	1

LA Galaxy 2 at San Jose Earthquakes 5 (AET) November 9, 2003 at Spartan Stadium Western Conference Semifinal Series - Game 2

Scoring – LA – Ruiz (Myung-Bo) 7', Vagenas (Moreno) 13' SJ – Agoos (Ekelund) 21', Donovan (Walker, Mulrooney) 35', Walker (Mulrooney) 50', Roner (Mulrooney, Dayak) 90', Faria

(Donovan, Russell) 96' Referee: Alex Prus

	Shots	Saves	Fouls	Offsides	Corners							
Α	10	4	16	2	3							
ı	23	4	15	6	2							

PLAYOFF LINEUPS

vs. San Jose	at San Jose
W 2-0 November 1	L 2-5 (AET) November 9
GK – Hartman	GK – Hartman
D – Califf	D – Califf
D – Marshall	D – Marshall
D – Hong	D – Hong
M – Vagenas	M – Vagenas 1
M – Elliott	M – Elliott
M - Torres (Lewis 89')	M - Torres (Cienfuegos
M - Victorine 1 (Albright 73')	M - Victorine (Albright

M - Jones©

F – Jones© F - Moreno F - Moreno F - Ruiz 1 F - Ruiz 2

Playoff Format - Home and Home, aggregate goal Conference Semifinal, Single Game Conference Final



POSTSEASON STATISTICS (I-I-O)

UNF	POS	PLAYER	GP	GS	MIN	G	A	SHT	SOG	FC	FS	OFF	СК	С	E
20	F	Carlos Ruiz	2	2	186	2	0	6	3	7	7	3	0	0	0
8	М	Peter Vagenas	2	2	186	1	0	2	1	4	4	0	0	0	0
11	М	Sasha Victorine	2	2	154	1	0	4	3	1	2	0	0	0	0
18	D	Hong Myung Bo	2	2	186	0	2	0	0	1	0	0	1	1	0
15	F	Alejandro Moreno	2	2	186	0	1	6	2	3	11	0	0	0	0
5	D	Chris Albright	2	0	32	0	0	0	0	4	1	0	0	0	0
23	D	Danny Califf	2	2	186	0	0	1	1	4	0	0	0	1	0
10	М	Mauricio Cienfuegos	1	0	6	0	0	0	0	1	0	0	0	0	0
12	М	Simon Elliott	2	2	186	0	0	0	0	1	1	0	3	0	0
22	GK	Kevin Hartman	2	2	186	0	0	0	0	0	1	0	0	1	0
13	М	Cobi Jones	2	2	186	0	0	1	0	0	3	0	3	0	0
29	D	Ricky Lewis	1	0	1	0	0	0	0	0	0	0	0	0	0
14	D	Tyrone Marshall	2	2	186	0	0	0	0	3	2	0	0	1	0
21	F	Arturo Torres	2	2	179	0	0	1	1	5	0	1	0	0	0
		Team totals	2	2	186	4	3	21	11	34	32	4	7	4	0
		Opponent totals	2	2	186	5	8	34	13	32	31	3	9	4	0

GAME-WINNING GOALS: Sasha Victorine 1 GAME-WINNING ASSISTS: None PENALTY KICK GOALS/ATTEMPTS: None

INDIVIDUAL GOALKEEPING

UNF	POS	GOALKEEPER	GP	GS	MIN	SHTS	SV	GA	GAA	PG	PA	W	L	Т	SO
22	GK	Kevin Hartman	2	2	186	13	8	5	2.42	0	0	1	1	0	1
		Team totals	2	2	186	13	8	5	2.42	0	0	1	1	0	1
		Opponent totals	2	2	186	11	7	4	1.94	0	0	1	1	0	0

243

PLAYOFFS





LA Galaxy 3 vs. Kansas City Wizards 2 (OT) September 25, 2002 at Rose Bowl MLS Cup Playoff Quarterfinals - Game 1

2002 PLAYOFFS

Scoring - LA - Ruiz (Penalty Kick) 62', Jones (Marshall) 85', Ruiz (Elliott) 99'

KC - Preki (Brown, Quill) 25', Brown (Klein) 70' Referee: Richard Heron

Attendance: 14.585

	Shots	Saves	Fouls	Offsides	Corners
KC	13	7	20	5	0
LA	19	2	19	3	5

LA Galaxy 1 at Kansas City Wizards 4
September 28, 2002 at Arrowhead Stadium MLS Cup Playoff Quarterfinals – Game 2

Scoring - LA - Albright (Ruiz) 71'

KC – Simutenkov (Garcia) 19', Quill (Vermes, Preki) 37', Preki (Unassisted) 70', Fabbro (Quill) 73'

Referee: Kevin Terry Attendance: 9,484

	Shots	Saves	Fouls	Offsides	Corners	
LA	14	4	9	5	2	
KC	13	3	22	3	4	

LA Galaxy 5 vs. Kansas City Wizards 2 October 2, 2002 at Rose Bowl

MLS Cup Playoff Quarterfinals - Game 3

Scoring – LA – Ruiz (Victorine) 34', Jones (Unassisted) 46+, Jones (Ruiz) 62', Ruiz (Jones, Waibel) 66', Tennyson (Unassisted) 93+

KC – Klein (Quill, Brown) 47', Preki (Unassisted) 72'

Referee: Michael Kennedy ... 14 712

Attendunce. 14,710										
	Shots	Saves	Fouls	Offsides	Corners					
KC	15	3	13	4	3					
LA	12	5	26	4	8					

LA Galaxy 4 vs. Colorado Rapids 0

October 5, 2002 at Rose Bowl MLS Cup Playoff Semifinals - Game 1

Scoring - LA - Califf (Jones) 21', Ruiz (Moreno) 24', Hendrickson (Cienfuegos) 71', Ruiz (Elliott, Jones) 84' COL - None

Referee: Kevin Terry

	Shots	Saves	Fouls	Offsides	Corners
OL	12	6	27	3	4
A	22	8	15	3	0

LA Galaxy 1 at Colorado Rapids 0

October 9, 2002 at INVESCO Field at Mile High MLS Cup Playoff Semifinals – Game 2 Scoring - LA - Ruiz (Jones, Vagenas) 64'

COL - None Referee: Alex Prus

Attendance: 12,367 Attendance: 12,367

	Shots	Saves	Fouls	Offsides	Corners
١.	11	1	16	7	3
DL	14	4	22	6	2

LA Galaxy 1 vs. New England Revolution 0 (AET)

October 20, 2002 at Gillette Stadium MLS Cup 2002

Scoring - LA - Ruiz (Marshall, Albright) 113' NE - None

Referee: Kevin Terry Attendance: 61,316

	Shots	Saves	Fouls	Offsides	Corners
NE	9	6	24	0	5
IΔ	17	1	18	5	6

PLAYOFF LINEUPS

vs. Kansas City	at Kansas City
W 3-2 (OT) September 25	L 1-4 September 28
GK – Hartman	GK – Hartman
D – Califf	D - Califf
D – Marshall	D – Marshall
D – Lalas (Mullan 84')	D – Lalas (Mullan 73')
M – Hendrickson	M – Hendrickson
M – Elliott	M – Vagenas (Frye 76')
M – Victorine	M – Elliott
M – Cienfuegos	M – Victorine
M – Jones© 1	M - Cienfuegos (Albright 46' 1
F – Albright (Moreno 70')	F – Jones©
F – Ruiz 1.2	F – Ruiz

at Colorado	vs. New England*
W 1-0 October 9	W 1-0 (AET) October 20
GK – Hartman	GK – Hartman
D - Califf	D – Califf
D – Marshall	D – Marshall
D - Waibel	D – Lalas
M – Hendrickson	M – Hendrickson
M – Elliott	M – Elliott
M - Victorine	M - Victorine
M - Cienfuegos (Vagenas 63')	M – Cienfuegos (Vagenas 61')
M – Jones©	M – Jones©
F – Moreno (Mullan 66')	F - Moreno (Albright 67')

F - Ruiz 8

Playoff Format - First to Five Points * - MLS Cup 2002 at Gillette Stadium

F - Ruiz 7

vs. Kansas City	vs. Colorado
W 5-2 October 2	W 4-0 October 5
GK – Hartman	GK – Hartman
D – Califf	D – Califf 1
D – Marshall	D – Marshall
D – Lalas	D – Lalas
M – Hendrickson	M – Hendrickson 1
M – Albright (Waibel 62')	M – Elliott
M – Elliott	M – Victorine
M - Victorine	M – Cienfuegos (Frye 82')
M – Jones© 2,3	M – Jones©
F – Moreno (Mullan 71')	F - Moreno (Albright 72')
F – Ruiz 3,4 (Tennyson 89' 1)	F – Ruiz 5,6 (Tennyson 86')

POSTSEASON STATISTICS (5-I-O)

UNF	POS	PLAYER	GP	GS	MIN	G	A	SHT	SOG	FC	FS	OFF	СК	С	E
20	F	Carlos Ruiz	6	6	567	8	2	34	19	13	30	13	0	2	0
13	М	Cobi Jones	6	6	572	3	4	11	4	10	20	1	28	1	0
5	D	Chris Albright	5	2	241	1	1	5	4	7	1	1	0	0	0
23	D	Danny Califf	6	6	572	1	0	4	2	14	4	0	0	0	0
17	D	Ezra Hendrickson	6	6	572	1	0	4	3	6	3	1	0	0	0
2	М	McKinley Tennyson	2	0	5	1	0	1	1	1	1	0	0	0	0
12	М	Simon Elliott	6	6	572	0	2	12	2	8	8	0	0	2	0
15	F	Tyrone Marshall	6	6	572	0	2	3	1	13	7	0	0	0	0
10	М	Mauricio Cienfuegos	5	5	350	0	1	5	3	4	9	0	0	0	0
15	F	Alejandro Moreno	5	4	305	0	1	5	1	7	16	3	0	0	0
8	М	Peter Vagenas	3	1	155	0	1	0	0	2	3	1	0	0	0
11	М	Sasha Victorine	6	6	572	0	1	6	0	10	12	1	0	0	0
6	М	Craig Waibel	2	1	118	0	1	0	0	3	1	0	0	1	0
4	D	Adam Frye	2	0	22	0	0	1	1	0	0	0	0	0	0
22	GK	Kevin Hartman	6	6	572	0	0	0	0	0	2	0	0	0	0
30	D	Alexi Lalas	5	5	450	0	0	1	0	5	3	0	0	2	0
9	F	Brian Mullan	4	0	75	0	0	3	3	0	1	2	0	0	0
		Team totals	6	6	572	15	16	95	44	103	121	23	28	8	0
		Opponent totals	6	6	572	8	9	76	29	128	98	13	26	13	0

GAME-WINNING GOALS: Carlos Ruiz 3, Cobi Jones 1, Danny Califf 1 GAME-WINNING ASSISTS: Cobi Jones 2, Peter Vagenas 1, Carlos Ruiz 1, Tyrone Marshall 1, Simon Elliott 1, Chris Albright 1 PENALTY KICK GOALS/ATTEMPTS: Carlos Ruiz 1-1

UNF	POS	GOALKEEPER	GP	GS	MIN	SHTS	SV	GA	GAA	PG	PA	W	L	Т	SO	
22	GK	Kevin Hartman	6	6	572	29	20	8	1.26	0	1	5	1	0	3	
		Team totals	6	6	572	29	20	8	1.26	0	1	5	1	0	3	
		Opponent totals	6	6	572	44	28	15	2.36	1	1	1	5	0	0	





LA Galaxy 1 vs. MetroStars 1 September 23, 2001 at Rose Bowl MLS Cup Playoff Quarterfinals – Game 1 Scoring – LA – Caligiuri (Frye, Hernandez) 63' MET – Faria (Valencia, Gilmar) 29' Referee: Terry Vaughn Attendance: 11,580 Shots Saves

Fouls 14 LA 29 13

LA Galaxy 1 at MetroStars 4 September 26, 2001 at Giants Stadium MLS Cup Playoff Quarterfinals - Game 2 Scoring - LA - Victorine (Hendrickson, Elliott) 4' MET – Faria (Valencia, Chung) 72', Chung (Hernandez) 75', Faria (Villegas, Hernandez) 80', Valencia (Unassisted) 83' Referee: Noel Kenny

Attendance: 12,817 Shots Saves Fouls 19 Offsides Corners MET 20 10

LA Galaxy 4 vs. MetroStars 2* September 29, 2001 at Rose Bowl MLS Cup Playoff Quarterfinals – Game 3 Scoring – LA – Victorine (Elliott, Lalas) 21, Victorine (Jones, Cienfuegos) 33', Frye (Lalas, Jones) 56', Cienfuegos (Unassisted) 98' MET – Villegas (Faria, Valencia) 49', Villegas (Chung, Paule) 61' Referee: Paul Tamberino Attendance: 6,154

Shots Saves Offsides Corners 12 LA 17 17 10

LA Galaxy 1 at Chicago Fire 1 October 10, 2001 at Soldier Field MLS Cup Playoff Semifinals – Game 1 Scoring – LA – Hernandez (Unassisted) 44' CHI – Wynalda (D. Beasley, Nowak) 32' Referee: Kevin Stott

Attendance: 10,388 Shots CHI 17

LA Galaxy 1 vs. Chicago Fire 0 (OT) October 13, 2001 at Titan Stadium MLS Cup Playoff Semifinals - Game 2 Scoring - LA - Vagenas (Hernandez) 94'; CHI - None Referee: Alex Prus Attendance: 10,100

Shots Saves Offsides Corners Fouls

LA Galaxy 2 at Chicago Fire 1 (OT) October 17, 2001 at Rose Bowl MLS Cup Playoff Semifinals – Game 3 Scoring – LA – Califf (Victorine, Jones) 44', Cienfuegos (Mullan) 98'; CHI – D. Beasley (Armas) 30' Referee: Gerry Corrie Attendance: 13,444

Offsides Corners Shots Saves Fouls СНІ

LA Galaxy 1 vs. San Jose Earthquakes 2 (OT) October 21, 2001 at Crew Stadium MLS Cup 2001

Scoring – LA – Hernandez (Vanney, Hartman) 21' SJ - Donovan (Russell, Mulrooney) 43', DeRosario (Ekelund, Ibsen) 96 Referee: Kevin Stott Attendance: 21,626

Offsides Shots Saves Fouls Corners

PLAYOFF LINEUPS

vs. MetroStars at MetroStars vs. MetroStars* at Chicago T 1-1 September 23 L 1-4 September 26 W 4-2 September 29 T 1-1 October 10 GK - Hartman GK - Hartman GK - Hartman GK - Hartman D - Caligiuri 1 (Sent Off 83') D - Waibel D – Caligiuri D – Caligiuri D - Califf (Lalas 87') D - Califf D - Califf (Sent Off 71') D - Lalas (Waibel 86') D - Hendrickson D - Hendrickson D - Hendrickson D - Hendrickson (Frye 34') D - Vanney D - Vanney (Sent Off 45') D - Lalas D - Vanney M - Vagenas M - Vagenas M - Vagenas M - Vagenas M - Frye M - Frye M - Frye 1 (Waibel 75') M - Victorine M - Elliott M - Elliott M - Flliott M - Elliott M - Cienfuegos 1 M - Cienfuegos (Lalas 96') M – Cienfuegos (Quijano 65') M - Cienfuegos F - Victorine (Hernandez 59') F - Victorine 1 F - Victorine 2, 3 F - Hernandez 1 (Mullan 90') F - Jones© F - Jones© (Ching 88') F - Jones© F - Jones©

vs. Chicago at Chicago vs. San Jose** W 1-0 (OT) October 13 W 2-1 (OT) October 17 L 1-2 (AET) October 20 GK - Hartman GK - Hartman GK - Hartman D - Caliaiuri D - Caliaiuri D - Caligiuri (Frye 53') D - Califf D - Califf 1 D - Califf D - Frye (Hendrickson 80') D - Vanney D - Hendrickson D - Califf M - Vagenas D - Vanney M - Vagenas 1 M - Vagenas M - Frye (Hendrickson 74') M - Elliott M - Elliott M - Elliott M - Cienfuegos M - Cienfuegos 2 M - Cienfuegos F - Mullan (Hernandez 62') M - Victorine (Mullan 75') M - Victorine (Mullan 82') F - Victorine (Ching 91') F - Hernandez (Lalas 91') F - Hernandez 2 F - lones@ F - lones@ F - lones@

Playoff Format - First to Five Points * - Includes Series Tiebreaker

246



POSTSEASON STATISTICS (3-2-2)

UNF	POS	PLAYER	GP	GS	MIN	G	A	SHT	SOG	FC	FS	OFF	СК	С	E
- 11	М	Sasha Victorine	7	7	594	3	1	12	8	12	19	1	0	0	0
15	F	Luis Hernandez	5	3	349	2	2	10	8	14	10	6	1	2	0
10	М	Mauricio Cienfuegos	7	7	646	2	1	12	5	14	9	2	1	1	0
18	D	Adam Frye	7	5	528	1	1	9	6	11	17	3	0	1	0
23	D	Danny Califf	6	6	546	1	0	6	3	18	3	0	0	1	1
20	D	Paul Caligiuri	6	6	526	1	0	3	2	10	2	0	0	2	1
8	М	Peter Vagenas	7	7	676	1	0	3	1	8	8	1	0	0	0
13	М	Cobi Jones	7	7	674	0	3	14	8	10	18	2	21	1	0
12	М	Simon Elliott	7	7	676	0	2	13	3	2	5	0	19	0	0
30	D	Alexi Lalas	5	2	200	0	2	1	1	5	0	1	0	0	0
22	GK	Kevin Hartman	7	7	676	0	1	0	0	0	1	0	0	0	0
17	D	Ezra Hendrickson	7	5	456	0	1	8	0	8	2	0	0	0	0
19	F	Brian Mullan	4	1	109	0	1	0	0	2	2	0	0	0	0
3	D	Greg Vanney	6	6	536	0	1	2	0	9	7	0	0	2	1
9	F	Brian Ching	2	0	6	0	0	0	0	1	0	0	0	0	0
25	F	Marvin Quijano	1	0	25	0	0	0	0	1	0	0	0	0	0
6	D	Craig Waibel	3	1	127	0	0	2	0	2	0	0	0	0	0
		Team totals	7	7	676	11	16	95	45	127	103	16	42	10	3
		Opponent totals	7	7	676	11	18	98	32	110	123	20	39	17	2

GAME-WINNING GOALS: Peter Vagenas 1, Adam Frye 1, Mauricio Cienfuegos 1 GAME-WINNING ASSISTS: Brian Mullan 1, Alexi Lalas 1, Cobi Jones 1, Luis Hernandez 1 PENALTY KICK GOALS/ATTEMPTS: Luis Hernandez 0-1

INDIVIDUAL GOALKEEPING

UNF	POS	GOALKEEPER	GP	GS	MIN	SHTS	SV	GA	GAA	PG	PA	W	L	т	SO	
22	GK	Kevin Hartman	7	7	676	32	19	11	1.46	0	0	3	2	2	1	
		Team totals	7	7	676	32	19	11	1.46	0	0	3	2	2	1	
		Opponent totals	7	7	676	45	31	11	1.46	0	1	2	3	2	0	



PLAYOFFS





LA Galaxy 1 at Tampa Bay Mutiny 0 September 14, 2000 at Raymond James Stadium MLS Cup Playoff Quarterfinals - Game 1 Scoring - LA - Vanney (Penalty Kick) 61'; TB - None Referee: Kevin Terry

Attendance: 5,583

	Shots	Saves	Fouls	Offsides	Corners
LA	10	-1	19	1	8
TB	11	2	13	6	5

LA Galaxy 5 vs. Tampa Bay Mutiny 2 September 20, 2000 at Rose Bowl MLS Cup Playoff Quarterfinals - Game 2

Scoring - LA - Hendrickson (Cienfuegos, Jones) 14', Kelly (Elliott, Hernandez) 19', Hernandez (Cienfuegos) 48', Cienfuegos (Hernandez, Vanney) 51', Jones (Hernandez) 85' TB – Diallo (Keller) 21', Diallo (Lagos) 67'

Referee: Alex Prus Attendance: 13,851

	Shots	Saves	Fouls	Offsides	Corners
ТВ	15	5	8	8	6
LA	22	4	13	6	10

LA Galaxy 0 at Kansas City Wizards 0

September 29, 2000 at Arrowhead Stadium MLS Cup Playoff Semifinals - Game 1

Scoring - LA - None; KC - None Referee: Brian Hall

Attendance: 11,815

	Snots	Saves	rouis	Ottsides	Corner
LA	6	8	22	6	4
KC	20	1	10	10	1

LA Galaxy 2 vs. Kansas City Wizards 1 (OT)

October 3, 2000 at Rose Bowl MLS Cup Playoff Semifinals - Game 2

Scoring - LA - Jones (Hendrickson) 16', Califf (Jones) 93'

KC – McKeon (Zavagnin) 29' Referee: Paul Tamberino

Attendance: 20,849								
	Shots	Saves	Fouls	Offsides	Corners			
KC	11	4	8	8	0			
LA	9	5	16	6	5			

LA Galaxy 0 at Kansas City Wizards 2* October 6, 2000 at Arrowhead Stadium MLS Cup Playoff Semifinals – Game 3

Scoring - LA - None KC - Molnar (Penalty Kick) 21', Molnar (Johnston) 96' Referee: Kevin Terry

	Shots	Saves	Fouls	Offsides	Corners
LA	9	2	20	7	5
KC	16	4	27	5	2

PLAYOFF LINEUPS

at Tampa Bay	
W 1-0 September 14	
GK – Hartman (Reis 39')	
D – Caligiuri	

D - Fraser© D - Hendrickson D - Ibsen

PLAYOFFS

M - Vanney 1 M - Kelly (Vorbe 85')

M - Elliott M - Cienfuegos M – Jones

F - Hernandez (Frye 81')

vs. Tampa Bay W 5-2 September 20 at Kansas City T 0-0 September 29

GK - Hartman D – Caliaiuri D – Fraser©

D - Hendrickson 1 D - Ibsen D - Ibsen M - Vanney M - Vanney

M - Kelly 1 (Frye 81') M - Elliott M - Cienfuegos

M - Elliott M - Cienfuegos 1 M - Jones 1 (Vorbe 87') M – Jones F - Hernandez 1 (Quijano 89') F - Hernandez

GK - Hartman D – Caliaiuri D - Fraser© D - Hendrickson

M - Kelly (Vorbe 77')

vs. Kansas City

W 2-1 (OT) October 3 GK - Hartman D – Caliaiuri

D – Fraser© D - Hendrickson

D - Ibsen (Califf 46' 1) M - Vanney

M - Kelly (Victorine 55') M - Elliott M - Cienfuegos

M – Jones 2 F - Hernandez

POSTSEASON STATISTICS (3-I-I)

UNF	POS	PLAYER	GP	GS	MIN	G	A	SHT	sog	FC	FS	OFF	СК	С	E
13	М	Cobi Jones	5	5	466	2	2	10	5	7	9	2	11	1	0
15	F	Luis Hernandez	5	5	459	1	3	11	5	13	9	17	0	2	0
10	М	Mauricio Cienfuegos	5	5	469	1	2	9	5	8	6	3	15	1	0
17	D	Ezra Hendrickson	5	5	469	1	1	3	2	12	3	2	0	1	0
3	D	Greg Vanney	5	5	469	1	1	2	1	14	1	0	0	1	0
23	D	Danny Califf	2	1	144	1	0	2	1	4	3	0	0	0	0
5	М	Brian Kelly	4	4	298	1	0	9	3	5	1	3	0	0	0
12	М	Simon Elliott	5	5	469	0	1	2	0	4	6	1	0	1	0
20	D	Paul Caligiuri	5	5	469	0	0	1	0	6	12	0	0	0	0
4	D	Robin Fraser	5	5	469	0	0	1	0	5	2	0	0	1	0
18	D	Adam Frye	2	0	18	0	0	0	0	0	1	1	0	0	0
22	GK	Kevin Hartman	5	5	418	0	0	0	0	0	1	0	0	0	0
7	М	Zak Ibsen	4	4	325	0	0	4	1	8	5	0	0	0	0
25	F	Marvin Quijano	1	0	1	0	0	0	0	0	0	2	0	0	0
1	GK	Matt Reis	1	0	51	0	0	0	0	0	0	0	0	0	0
- 11	М	Sasha Victorine	2	1	134	0	0	2	1	1	5	0	0	0	0
26	М	Sebastien Vorbe	3	0	31	0	0	0	0	3	0	1	0	0	0
		Team totals	5	5	469	8	10	56	24	90	64	32	26	8	0
		Opponent totals	5	5	469	5	4	73	25	66	86	14	37	8	0

GAME-WINNING GOALS: Greg Vanney 1, Luis Hernandez 1, Danny Califf 1 GAME-WINNING ASSISTS: Cobi Jones 1, Mauricio Cienfuegos 1 PENALTY KICK GOALS/ATTEMPTS: Greg Vanney 1-1

INDIVIDUAL GOALKEEPING

UNF	POS	GOALKEEPER	GP	GS	MIN	SHTS	SV	GA	GAA	PG	PA	W	L	Т	SO
1	GK	Matt Reis	1	0	51	0	0	0	0.00	0	0	1	0	0	1
22	GK	Kevin Hartman	5	5	418	25	20	5	1.08	1	1	2	1	1	1
		Team totals	5	5	469	25	20	5	0.96	1	1	3	1	1	2
		Opponent totals	5	5	469	24	15	8	1.54	1	1	1	3	1	2



at Kansas City* L 0-2 October 6

GK - Hartman D - Caligiuri

D - Fraser© D - Hendrickson

D - Califf M - Vanney

M - Victorine

M - Elliott M - Cienfuegos

M - Jones

F - Hernandez

248

Playoff Format - First to Five Points

* - Includes Series Tiebreaker





LA Galaxy 3 vs. Colorado Rapids 0 October 17, 1999 at Rose Bowl

Western Conference Semifinals – Game 1

1999 PLAYOFFS

Scoring – LA – Hendrickson (Cienfuegos, Myers) 8', Vanney (Penalty Kick) 52', Jones (Unassisted) 57'

COL - None

Referee: Marcel Yonan Attendance: 16,307

	Shots	Saves	Fouls	Offsides	Corners
COL	14	3	19	5	2
LA	12	8	11	3	2

LA Galaxy 2 at Colorado Rapids 0

October 24, 1999 at Mile High Stadium Western Conference Semifinals - Game 2

Scoring – LA – Pena (Cienfuegos) 74', Franchino (Unassisted) 84'; **COL** – None

Referee: Rich Grady Attendance: 6.542

	Shots	Saves	Fouls	Offsides	Corners		
LA	16	5	18	5	1		
COL	16	5	13	7	3		

LA Galaxy 2 vs. Dallas Burn 1

October 31, 1999 at Rose Bowl

Western Conference Finals - Game 1

Scoring - LA - Cienfuegos (Unassisted) 39', Hendrickson (Elliott) 90'; DAL - Graziani (Broome, Eck) 75'

Referee: Noel Kelly Attendance: 17,372

	Shots	Saves	Fouls	Offsides	Corner
DAL	12	4	21	5	1
LA	16	4	16	6	2

LA Galaxy 2 at Dallas Burn 3(SO)

November 7, 1999 at Cotton Bowl

Western Conference Finals – Game 2

Scoring - LA - Hermosillo (Jones, Myers) 13', Hermosillo (Cienfuegos, Vanney) 54'; DAL - Graziani (Santel, Dade) 33',

Graziani (Daniv, Santel) 73' Referee: Ricardo Valenzuela

Attendance: 13,816									
	Shots	Saves	Fouls	Offsides	Corners				
LA	10	5	15	4	1				
DAL	13	3	18	6	1				

LA Galaxy 3 vs. Dallas Burn 1

November 11, 1999 at Rose Bowl Western Conference Finals - Game 3

Scoring - LA - Vanney (Penalty Kick) 3', Hermosillo (Mathis,

Myers) 20', Cienfuegos (Hendrickson, Myers) 68' DAL - Kreis (Penalty Kick) 89'

Referee: Brian Hall

	Shots	Saves	Fouls	Offsides	Corners				
ΑL	7	2	15	10	0				
4	13	1	19	4	4				

LA Galaxy 0 vs. D.C. United 2

November 21, 1999 at Foxboro Stadium

MLS Cup 1999

Scoring - LA - None

DC - Moreno (Lassiter) 19', Olsen (Unassisted) 48+

Referee: Tim Weyland Attendance: 44.910

	Shots	Saves	Fouls	Offsides	Corners
DC	11	1	22	-1	4
LΔ	7	3	18	6	6

PLAYOFF LINEUPS

F - Mathis (Franchino 75')

D - Hendrickson D - Fraser© D - Caliaiuri D - Vanney M - Peña 1 M - Mathis (Jolley 86') M - Cienfuegos M - Jones F - Hermosillo (Ibsen 70')

at Colorado

W 2-0 October 24 GK - Hartman M - Myers (Franchino 79' 1) M - Myers (Elliott 73')

vs. Dallas W 2-1 October 31 GK - Hartman D - Hendrickson 2 D - Fraser© D - Caliaiuri D - Vanney M – Peña M - Mathis M - Cienfuegos 1 F - Jones (Ibsen 87') F - Hermosillo

at Dallas SOL 2-3 November 7 GK - Hartman D - Hendrickson D - Fraser© D - Caliaiuri D - Vanney M - Peña M - Myers (Elliott 74') M - Mathis (Ibsen 78') M - Cienfuegos F - Jones F - Hermosillo 1,2

vs. D.C. United* vs. Dallas W 3-1 November 11 L 0-2 November 21 GK - Hartman GK - Hartman D - Hendrickson D - Hendrickson D - Fraser© D - Fraser© (Jolley 9', Ibsen 80') D - Caligiuri D - Caligiuri D - Vanney 2 D - Vanney M - Peña (Franchino 85') M - Peña (Elliott 73') M - Myers (Elliott 69') M - Mvers M - Mathis M - Mathis M - Cienfuegos 2 M - Cienfuegos F - Jones F - Jones

Playoff Format - Best of 3 Games * - 1999 MLS Cup at Foxboro Stadium

F - Hermosillo 3 (Ibsen 81')


250

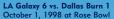
POSTSEASON STATISTICS (4-2)

UNF	POS	PLAYER	GP	GS	MIN	G	A	SHT	SOG	FC	FS	OFF	СК	С	E
27	F	Carlos Hermosillo	5	5	421	3	0	7	4	14	3	9	0	0	0
10	М	Mauricio Cienfuegos	6	6	540	2	3	12	4	6	17	0	1	2	0
17	D	Ezra Hendrickson	6	6	540	2	1	4	4	9	6	0	0	2	0
3	D	Greg Vanney	6	6	540	2	1	6	3	8	2	0	27	0	0
13	М	Cobi Jones	6	6	534	1	1	10	5	8	28	1	0	2	0
16	D	Joe Franchino	3	0	31	1	0	1	1	1	0	0	0	1	0
2	D	Danny Pena	6	6	518	1	0	9	2	7	7	0	0	2	0
21	М	Roy Myers	6	6	466	0	4	7	1	15	12	2	0	1	0
12	М	Simon Elliott	5	1	89	0	1	2	1	2	2	0	0	1	1
14	М	Clint Mathis	6	6	509	0	1	11	4	17	10	4	0	0	0
20	D	Paul Caligiuri	6	6	540	0	0	0	0	3	8	0	0	2	0
4	D	Robin Fraser	6	6	459	0	0	3	1	4	2	0	0	0	0
29	F	Seth George	1	0	3	0	0	0	0	0	0	0	0	0	0
22	GK	Kevin Hartman	6	6	540	0	0	0	0	1	2	0	0	0	0
7	М	Zak Ibsen	5	0	54	0	0	1	1	2	1	0	0	0	0
5	D	Steve Jolley	2	0	75	0	0	1	0	0	1	0	0	0	0
7	М	Jorge Salcedo	1	0	9	0	0	0	0	0	0	0	0	0	0
		Team totals	6	6	540	12	12	74	31	97	101	16	28	13	1
		Opponent totals	6	6	540	6	7	73	32	108	91	8	37	20	0

GAME-WINNING GOALS: Ezra Hendrickson 2, Danny Pena 1, Carlos Hermosillo 1 GAME-WINNING ASSISTS: Roy Myers 2, Mauricio Cienfuegos 2, Clint Mathis 1, Simon Elliott 1 PENALTY KICK GOALS/ATTEMPTS: Greg Vanney 2-2

UNF	POS	GOALKEEPER	GP	GS	MIN	SHTS	SV	GA	GAA	PG	PA	W	L	т	SO
22	GK	Kevin Hartman	6	6	540	32	25	6	1.00	1	1	4	2	0	2
		Team totals	6	6	540	32	25	6	1.00	1	1	4	2	0	2
		Opponent totals	6	6	540	31	17	12	2 00	2	2	2	4	0	1





Western Conference Semifinals – Game 1

Scoring – LA – Pena (Machon, Cienfuegos) 10', Hermosillo (Jolley, Machon) 16, Cienfuegos (Unassisted) 20', Hermosillo (Welton, Cienfuegos) 32', Welton (Hermosillo, Cienfuegos) 41', Pena (Machon) 69'; DAL - Washington (Unassisted) 47' Referee: Ted Covaciu Attendance: 10,047

	Shots	Saves	Fouls	Offsides	Corners
DAL	11	7	21	5	2
LA	19	6	18	6	3

LA Galaxy 3 at Dallas Burn 2

October 4, 1998 at Cotton Bowl

Western Conference Semifinals - Game 2

Scoring - LA - Hendrickson (Cienfuegos, Welton) 80', Caligiuri (Cienfuegos) 85', Mathis (Unassisted) 88' DAL – Haynes (Unassisted) 44', Kreis (Trotman) 48' Referee: Brian Hall Attendance: 8.130

	Shots	Saves	Fouls	Offsides	Corners
LA	12	5	13	7	3
DΔI	12	2	14	4	5

LA Galaxy 0 vs. Chicago Fire 1 October 10, 1998 at Rose Bowl Western Conference Finals – Game 1

Scoring - LA - None CHI - Marsch (Kubik) 86'

Referee: Kevin Terry Attendance: 25 107

	Shots		Fouls	Offsides	Corners
CHI	5	4	18	1	6
LA	- 11	1	14	10	1

LA Galaxy 1 at Chicago Fire 2 (SO) October 16, 1998 at Soldier Field Western Conference Finals – Game 2 Scoring – LA – Pena (Jones, Caligiuri) 37'

CHI - Nowak (Razov, Brown) 31' Referee: Paul Tamberino

Attendance: 32.744

	Shots		Fouls	Offsides	Corne
LA	10	4	16	8	1
CHI	10	3	12	4	5

PLAYOFF LINEUPS

vs. Dallas	
W 6-1 October	1
GK – Hartman	

D - Fraser© D - Jolley

D - Caligiuri M - Peña 1, 2 (Hernandez 72')

M - Machon M - Cienfuegos 1 (Calichman 77')

F - Welton 1

F – Hermosillo 1,2 (Sanchez 70')

at Dallas

W 3-2 October 4 GK - Hartman

D - Franchino (Hendrickson 57' 1)

D - Fraser© D - Jolley D - Caligiuri 1 M – Peña (Sanchez 63')

M - Machon (Mathis 57' 1) M - Cienfuegos M – Jones F - Welton F - Hermosillo

M – Jones F - Welton

vs. Chicago L 0-1 October 10

GK - Hartman D - Franchino (Mathis 85')

D - Fraser© D - Jolley

D - Caligiuri (Hendrickson 68') M - Peña (Sanchez 69')

M - Machon M - Cienfuegos

F - Hermosillo

at Chicago SOL 1-2 October 16 GK - Hartman

D - Franchino (Vanney 88') D - Fraser©


D - Jolley D - Caligiuri (Welton 67')

M - Peña 3 M - Machon

M - Cienfuegos M- Jones F - Hendrickson

F - Hermosillo (Mathis 79')

Playoff Format - Best of 3 Games



POSTSEASON STATISTICS (2-2)

UNF	POS	PLAYER	GP	GS	MIN	G	A	SHT	sog	FC	FS	OFF	СК	С	E
2	D	Danny Pena	4	4	294	3	0	5	3	5	4	0	0	2	0
27	F	Carlos Hermosillo	4	4	329	2	1	9	6	9	9	1	0	0	0
10	М	Mauricio Cienfuegos	4	4	347	1	5	6	3	6	8	1	3	0	0
19	F	Welton	4	3	293	1	2	10	4	3	6	2	0	0	0
5	D	Paul Caligiuri	4	4	315	1	1	4	3	4	4	1	0	1	0
17	D	Ezra Hendrickson	3	1	145	1	0	3	2	4	2	0	0	0	0
14	М	Clint Mathis	3	0	49	1	0	2	1	3	0	0	0	0	0
5	М	Martin Machon	4	4	327	0	3	2	1	7	3	0	11	1	0
15	D	Steve Jolley	4	4	360	0	1	1	1	5	5	0	0	0	0
13	М	Cobi Jones	4	4	360	0	1	6	1	4	8	2	11	1	0
6	D	Dan Calichman	1	0	13	0	0	0	0	0	0	0	0	0	0
16	D	Joe Franchino	4	4	320	0	0	0	0	8	6	0	0	2	0
4	D	Robin Fraser	4	4	360	0	0	1	0	2	4	0	0	1	0
22	GK	Kevin Hartman	4	4	360	0	0	0	0	0	0	0	0	0	0
23	М	Daniel Hernandez	1	0	18	0	0	0	0	0	0	0	0	0	0
7	М	Wellington Sanchez	3	0	68	0	0	3	1	1	4	1	6	0	0
3	D	Greg Vanney	1	0	2	0	0	0	0	0	0	0	0	0	0
		Team totals	4	4	360	10	14	52	26	61	63	8	31	8	0
		Opponent totals	4	4	360	5	4	38	21	65	59	18	14	5	0

GAME-WINNING GOALS: Clint Mathis 1, Carlos Hermosillo 1 GAME-WINNING ASSISTS: Martin Machon 1, Steve Jolley 1 PENALTY KICK GOALS/ATTEMPTS: None

INDIVIDUAL GOALKEEPING

UNF	POS	GOALKEEPER	GP	GS	MIN	SHTS	SV	GA	GAA	PG	PA	W	L	Т	SO	
22	GK	Kevin Hartman	4	4	360	21	15	5	1.25	0	0	2	2	0	0	
		Team totals	4	4	360	21	15	5	1.25	0	0	2	2	0	0	
		Opponent totals	4	4	360	26	16	10	2.50	0	0	2	2	0	1	

253

PLAYOFFS

254



Western Conference Semifinals – Game 1 Scoring – LA – None DAL – None

Referee: Kevin Stott Attendance: 18,921 Shots Save

	Snots	Saves	rouis	Ottsides	Corne
DAL	6	3	12	0	3
LA	6	1	14	7	1

LA Galaxy 0 at Dallas Burn 3 October 8, 1997 at Cotton Bowl

October 8, 1997 at Cotton Bowl Western Conference Semifinals – Game 2

Scoring – LA – None
DAL – Washington (Santel, Alvarez) 29', Washington (Sutter)
69', Peinado (Kreis) 86'

Referee: Esse Baharmast Attendance: 11,248

li en c	idiice. 11,	240				
	Shots	Saves	Fouls	Offsides	Corners	
A	8	3	16	6	2	
ΑI	15	1	11	1	6	



vs. Dallas
SOL 0-1 October 5
GK – Hartman
D – Calichman©
D – Caligiuri
D – Hendrickson
D – Vanney
M – Armas
M - Peña

F - Hurtado

at Dallas L 0-3 October 8 GK – Campos D – Calichman© D – Caligiuri (Taylor 82') D – Hendrickson D – Vanney (Welton 57')

F – Jones

 M - Armas
 M - Armas

 M - Peña
 M - Peña

 M - Machon
 M - Machon

 F - Welton (Jones 63')
 M - Cienfuegos

 F - Karapetyan
 F - Karapetyan

Playoff Format - Best of 3 Games



POSTSEASON STATISTICS (0-2)

UNF	POS	PLAYER	GP	GS	MIN	G	Α	SHT	SOG	FC	FS	OFF	СК	С	E
14	М	Chris Armas	2	2	180	0	0	2	1	5	1	1	0	0	0
6	D	Dan Calichman	2	2	180	0	0	0	0	1	2	0	0	1	0
20	D	Paul Caligiuri	2	2	172	0	0	0	0	2	3	0	0	0	0
10	М	Mauricio Cienfuegos	1	1	90	0	0	1	0	0	2	1	3	0	0
22	GK	Kevin Hartman	2	2	180	0	0	0	0	0	1	0	0	0	0
17	D	Ezra Hendrickson	2	2	180	0	0	0	0	5	0	0	0	0	0
29	F	Eduardo Hurtado	1	1	90	0	0	1	1	2	1	0	0	0	0
13	М	Cobi Jones	2	1	117	0	0	0	0	2	2	0	0	0	0
- 11	F	Harut Karapetyan	2	2	180	0	0	5	1	1	3	0	5	0	0
5	М	Martin Machon	2	2	180	0	0	2	1	2	4	0	3	0	0
19	F	Welton	2	1	96	0	0	2	1	3	2	1	2	0	0
2	D	Danny Pena	2	2	180	0	0	1	0	4	0	0	0	2	0
16	М	Brian Taylor	1	0	8	0	0	0	0	0	1	0	0	0	0
18	D	Greg Vanney	2	2	147	0	0	0	0	3	1	0	0	1	0
		Team totals	2	2	180	0	0	14	5	30	23	3	13	4	0
		Opponent totals	2	2	180	3	4	21	8	23	30	9	4	4	0

GAME-WINNING GOALS: None
GAME-WINNING ASSISTS: None
PENALTY KICK GOALS/ATTEMPTS: None

UNF	POS	GOALKEEPER	GP	GS	MIN	SHTS	SV	GA	GAA	PG	PA	W	L	Т	SO	
22	GK	Kevin Hartman	2	2	180	8	4	3	1.50	0	0	0	2	0	1	
		Team totals	2	2	180	8	4	3	1.50	0	0	0	2	0	1	
		Opponent totals	2	2	180	5	3	0	0.00	0	0	2	0	0	2	



LA Galaxy 0 at San Jose Clash 1 September 26, 1996 at Spartan Stadium

Western Conference Semifinals - Game 1 Scoring – LA – None; SJ – Ianni (Wynalda) 36' Referee: Kevin Stott

Attendance: 17.209

	Shots	Saves	Fouls	Offsides	Corners
LA	12	5	15	6	1
SJ	12	7	21	7	9

LA Galaxy 2 vs. San Jose Clash 0

September 29, 1996 at Rose Bowl Western Conference Semifinals - Game 2

Scoring - LA - Fraser (Unassisted) 84', Hurtado (Campos) 90' SJ - None

Referee: Joshua Patlak

Attendance: 27,833

	Shots	Saves	Fouls	Offsides	Corners	
SJ	12	6	14	8	2	
LA	21	5	14	11	2	

LA Galaxy 2 vs. San Jose Clash 0 October 2, 1996 at Rose Bowl

Western Conference Semifinals - Game 3

Scoring - LA - Hurtado (Razov) 31', Cienfuegos (Penalty Kick) 36'; SJ - None

Referee: Esse Baharmast Attendance: 30,231

	Snots	Saves	rouis	Offsides	Corn
SJ	14	5	12	10	4
LA	12	6	14	4	5

LA Galaxy 2 vs. Kansas City Wizards 1

October 10,1996 at Rose Bowl Western Conference Finals - Game 1

Scoring - LA - Armas (Unassisted) 48', Vanney (Unassisted) 57'; KC - Preki (Unassisted) 52'

Referee: Brian Hall Attendance: 25,212

	Shots	Saves	Fouls	Offsides	Corners
2	11	6	-11	4	3
١.	14	6	11	3	6

LA Galaxy 2 at Kansas City Wizards 1 (SO)

October 13, 1996 at Arrowhead Stadium Western Conference Finals – Game 2 Scoring - LA - Vanney (Cienfuegos) 76'

KC - Preki (Unassisted) 69' Referee: Zimmerman Boulos

Attendance: 11.041

	Shots		Fouls	Offsides	Corners
LA	9	6	18	8	3
KC	14	3	23	5	4

LA Galaxy 2 vs. D.C. United 3 (AET)

October 20, 1996 at Foxboro Stadium

MLS Cup 1996

Scoring – LA – Hurtado (Cienfuegos) 5', Amas (Unassisted) 56'; DC - Sanneh (Etcheverry) 73', Medved (Unassisted) 81',

Pope (Etcheverry) 94' Referee: Esse Baharmast Attendance: 34,643

F - Razov (Karapetyan 46')

F - Hurtado 2

	Shots	Saves	Fouls	Offsides	Corner
DC	13	2	16	5	7
LA	6	4	20	6	3

PLAYOFF LINEUPS

at San Jose	
L 0-1 September 26	
GK – Campos	
D – Calichman©	

D - Noamouz (Salcedo 46') D - Vanney

M – Armas M - Onalfo (Garvey 84') M - Cienfuegos

M - Jones (Vasquez 67')

at Kansas City

256

F - Karapetyan (Kramer 69') F - Hurtado

GK - Campos D - Calichman© D - Fraser 1 D – Semioli (Karapetyan 63') D - Vanney M - Armas M - Salcedo

W 2-0 September 29

M - Cienfuegos M - Jones F - Razov (Kramer 56')

vs. San Jose

F - Hurtado 1

M - Cienfuegos

M - Jones

vs. D.C. United*

SOW 2-1 October 13 L 2-3 (AET) October 20 GK - Campos GK - Campos D - Calichman© D - Noamouz D - Fraser D - Fraser©

D - Semioli (Noamouz 71') D - Semioli D - Vanney 2 D - Vanney M - Armas M - Armas 2 M - Salcedo (Kramer 73') M - Salcedo (Onalfo 77')

M - Cienfuegos M - Jones

F - Razov (Karapetyan 54') F - Karapetyan (Razov 76') F - Hurtado F - Hurtado 3

Playoff Format - Best of 3 Games * - MLS Cup 1996 at Foxboro Stadium

vs. San Jose vs. Kansas City W 2-1 October 10 W 2-0 October 2 GK - Campos GK - Campos D - Calichman© (Onalfo 41') D - Calichman© D - Fraser D - Fraser D - Semioli (Wilson 88') D - Semioli D - Vanney D - Vanney 1 M – Armas M - Armas 1 M - Salcedo M - Salcedo M - Cienfuegos 1 M - Cienfuegos M - Jones M - Jones

F - Razov (Jara 78')

F - Karapetyan (Hurtado 46')

POSTSEASON STATISTICS (4-2)

UNF	POS	PLAYER	GP	GS	MIN	G	A	SHT	SOG	FC	FS	OFF	СК	С	E
29	F	Eduardo Hurtado	6	5	499	3	0	13	10	16	14	6	0	2	0
14	М	Chris Armas	6	6	544	2	0	8	3	10	15	0	1	1	0
18	М	Greg Vanney	6	6	544	2	0	11	6	6	7	0	4	0	0
10	М	Mauricio Cienfuegos	6	6	544	1	2	6	4	10	17	2	17	1	0
4	D	Robin Fraser	6	6	544	1	0	1	1	6	2	0	0	0	0
9	GK	Jorge Campos	6	6	544	0	1	1	1	0	0	2	0	0	0
25	F	Ante Razov	5	4	251	0	1	6	2	7	3	3	0	0	0
6	D	Dan Calichman	5	5	401	0	0	1	1	4	1	0	0	3	0
21	F	John Garvey	1	0	6	0	0	0	0	0	1	0	0	0	0
12	М	Guillermo Jara	1	0	12	0	0	0	0	0	0	1	1	0	0
13	М	Cobi Jones	6	6	521	0	0	10	5	5	11	8	9	0	0
- 11	F	Harut Karapetyan	6	3	298	0	0	10	5	7	4	0	3	0	0
1	GK	David Kramer	3	0	72	0	0	0	0	0	0	0	0	0	0
19	D	Arash Noamouz	3	2	158	0	0	0	0	5	3	0	0	1	0
20	D	Curt Onalfo	3	1	150	0	0	0	0	5	1	0	0	1	0
18	М	Jorge Salcedo	6	5	465	0	0	4	0	5	9	0	0	1	0
3	D	Mark Semioli	5	5	406	0	0	1	0	4	8	1	0	1	0
17	D	Jose Vasquez	1	0	23	0	0	2	0	2	1	0	0	0	0
8	D	Brad Wilson	1	0	2	0	0	0	0	0	0	0	0	0	0
		Team totals	6	6	544	9	4	74	38	92	97	23	35	11	0
		Opponent totals	6	6	544	6	3	76	38	97	92	27	41	12	2

GAME-WINNING GOALS: Greg Vanney 1, Eduardo Hurtado 1, Robin Fraser 1 **GAME-WINNING ASSISTS:** Ante Razov 1 PENALTY KICK GOALS/ATTEMPTS: Mauricio Cienfuegos 1-1

INDIVIDUAL GOALKEEPING

UNF	POS	GOALKEEPER	GP	GS	MIN	SHTS	SV	GA	GAA	PG	PA	W	L	Т	SO
1	GK	David Kramer	3	0	72	3	2	0	0.00	0	0	2	0	0	1
9	GK	Jorge Campos	6	6	472	35	25	6	1.14	0	0	2	2	0	1
		Team totals	6	6	544	38	32	6	0.99	0	0	4	2	0	2
		Opponent totals	6	6	544	38	29	9	1.49	1	1	2	4	0	1



257



ALL-TIME PLAYOFF SCORING

ALL	-TIM	IE POSTSEAS	5ON	STA	TIS1	rics	(3	4-le	5-6,	105	pt	s.)			
UNF	POS	PLAYER	GP	GS	MIN	G		SHT S		FC	FS	OFF	СК	С	E
20	F	Carlos Ruiz	- 11	- 11	1023	-11	2	48	26	32	46	20	0	3	0
10	M	Landon Donovan	15	15	1440	10	3	47	24	24	38	3	22	3	0
10	M	Mauricio Cienfuegos	35	34	2992	7	14	51	24	49	68	9	40	5	0
13	M	Cobi Jones	45	43	3938	6	13	66	29	50	113	16	83	6	0
17	D	Ezra Hendrickson	29	25	2362	5	3	22	11	44	16	3	0	3	0
3	M F	Greg Vanney	26	25 9	2238	5	3 1	21	10	40	18	0	31	4	1
27 18	F	Carlos Hermosillo	9 11	11	750 955	5 5	0	16 26	10 8	23 9	12 15	10 1	0	0	0
11	М	Mike Magee Sasha Victorine	20	19	1715	4	2	26	13	27	43	2	0	0	0
6	D	Danny Pena	12	12	992	4	0	15	5	16	11	0	0	6	0
15	F	Luis Hernandez	10	8	808	3	5	21	13	27	19	23	1	4	0
23	D	Danny Califf	19	18	1706	3	0	15	8	42	12	0	0	3	ĭ
29	F	Eduardo Hurtado	7	6	589	3	0	14	- 11	18	15	6	0	2	0
15	М	Peter Vagenas	19	17	1677	2	2	7	2	26	29	2	0	- 1	0
20	D	Paul Caligiuri	23	23	2022	2	- 1	8	5	25	29	- 1	0	5	- 1
14	М	Chris Armas	8	8	724	2	0	10	4	15	16	- 1	- 1	- 1	0
14	F	Edson Buddle	7	7	609	2	0	- 11	5	- 11	8	7	0	0	0
5	F	Chris Albright	14	9	933	- 1	3	11	5	22	10	- 1	0	2	0
14	F	Tyrone Marshall	14	14	1328	- 1	2	4	2	27	19	0	0	3	0
-11	F	Welton	6	4	389	- 1	2	12	5	6	8	3	2	0	0
4	D	Adam Frye	- 11	5	568	- 1	- 1	10	7	- 11	18	4	0	- 1	0
4	D	Omar Gonzalez	- 11	- 11	1019	1	- 1	6	3	7	- 11	0	0	0	0
14	F	Robbie Keane	4	4	352	1	- 1	11	3	2	3	5	0	0	0
84	W	Clint Mathis	9 5	6 4	558	1	1	13 2	5 1	20 9	10	4 0	0	0	0
3 16	D D	Gregg Berhalter	7	4	426 351	1	0	1	i.	9	7 6	0	0	3	0
4	D	Joe Franchino Robin Fraser	21	21	1832	i	0	6	2	17	10	0	0	2	0
7	F	Herculez Gomez	4	4	380	i	0	15	4	14	7	4	0	2	0
12	M	Ned Grabavoy	4	4	298	i	Ö	6	3	3	6	0	0	0	Ö
5	M	Brian Kelly	4	4	298	1	0	9	3	5	1	3	0	0	0
17	F	Guillermo Ramirez	1	0	54	- 1	0	4	2	3	- 1	0	0	0	0
2	М	McKinley Tennyson	2	0	5	- 1	0	1	- 1	- 1	- 1	0	0	0	0
23	М	David Beckham	- 11	- 11	1026	0	7	22	7	22	20	2	45	3	0
12	M	Simon Elliott	25	21	1992	0	6	29	6	17	22	- 1	22	4	- 1
21	M	Roy Myers	6	6	466	0	4	7	- 1	15	12	2	0	1	0
5	M	Martin Machon	6	6	507	0	3	4	2	9	7	0	14	1	0
18	D	Hong Myung-Bo	2	2	186	0	2	0	0	1	0	0	1	1	0
30	D	Alexi Lalas	10	7	650	0	2	2	1	10	3	1	0	2	0
15	F	Alejandro Moreno	9	7	564	0	2	11	3	13	30	3	0	0	0
9 22	G G	Jorge Campos	6 39	6 39	544 3592	0	1	0	0	0 1	0 9	2	0	0	0
5	D	Kevin Hartman Steve Jolley	6	4	435	0	i.	2	1	5	6	0	0	0	0
7	F	Jovan Kirovski	8	4	492	0	i	14	5	12	3	2	9	1	0
19	F	Brian Mullan	8	1	184	0	i i	3	3	2	3	2	Ó	Ö	Ö
25	F	Ante Razov	5	4	251	0	i	6	2	7	3	3	0	0	0
6	M	Craig Waibel	5	2	245	Ō	1	2	0	5	1	0	Ö	1	0
88	D	Alex Cazumba	1	0	35	0	0	0	0	1	2	0	0	- 1	0
11	F	Chad Barrett	3	3	211	0	0	3	- 1	2	- 1	0	0	0	0
8	M	Chris Birchall	9	3	374	0	0	5	- 1	6	- 1	0	0	3	0
17	F	Tristan Bowen	- 1	0	19	0	0	0	0	1	0	- 1	0	0	0
4	M	Paul Broome	3	2	209	0	0	0	0	3	5	0	0	2	0
6	D	Dan Calichman	8	7	594	0	0	1	1	5	3	0	0	4	0
30	M	Paolo Cardozo	1	0	1	0	0	0	0	0	0	0	0	0	0
27	D	Pablo Chinchilla	1	1	90	0	0	0	0	2	0	0	0	0	0
9 17	F F	Brian Ching	2	0	6 89	0	0	0	0	1	0	0	0	0 1	0
20	F	Adam Cristman Ednaldo da Conceicao	4	0	25	0	0	0	0	3 1	0	0	0	0	0
20	D	A.J. DeLaGarza	9	8	781	0	0	1	0	12	10	0	0	0	0
2	D	Todd Dunivant	12	11	1060	Ö	0	Ö	ő	10	5	1	Ö	2	Ö
5	D	Sean Franklin	11	- 11	1050	Ō	ō	1	1	11	6	0	Ö	3	ō
21	F	John Garvey	1	0	6	Ö	Ō	0	0	0	1	Ō	Ö	Ō	0

UNF	POS	PLAYER	GP	GS	MIN	G	Α	SHT	SOG	FC	FS	OFF	СК	С	E
9	F	Seth George	1	0	3	0	0	0	0	0	0	0	0	0	0
21	F	Alan Gordon	7	0	88	0	0	- 1	0	2	7	2	0	0	0
23	М	Daniel Hernandez	- 1	0	18	0	0	0	0	0	0	0	0	0	0
10	М	Andreas Herzog	1	0	31	0	0	0	0	- 1	- 1	0	- 1	- 1	0
7	М	Zak Ibsen	9	4	379	0	0	5	2	10	6	0	0	0	0
15	D	Ugo Ihemelu	4	4	390	0	0	0	0	13	5	0	0	1	0
12	M	Guillermo Jara	1	0	12	0	0	0	0	0	0	1	- 1	0	0
19	M	Juninho	6	6	540	0	0	7	2	7	2	0	0	2	- 1
11	F	Harut Karapetyan	8	5	478	0	0	15	6	8	7	0	8	0	0
7	M	Chris Klein	4	2	184	0	0	4	2	2	- 1	0	0	0	0
21	F	Dema Kovalenko	6	6	509	0	0	- 1	- 1	14	6	0	0	3	0
- 1	G	David Kramer	3	0	72	0	0	0	0	0	0	0	0	0	0
6	М	Eddie Lewis	6	3	306	0	0	0	0	2	4	0	0	0	0
29	D	Ricky Lewis	1	0	- 1	0	0	0	0	0	0	0	0	0	0
17	M	Paulo Nagamura	4	3	369	0	0	2	2	7	8	0	0	2	0
27	F	Joseph Ngwenya	1	- 1	57	0	0	- 1	0	- 1	3	0	0	0	0
19	D	Arash Noamouz	3	2	158	0	0	0	0	5	3	0	0	- 1	0
20	D	Curt Onalfo	3	- 1	150	0	0	0	0	5	- 1	0	0	- 1	0
25	F	Marvin Quijano	2	0	26	0	0	0	0	- 1	0	2	0	0	0
- 1	G	Matt Reis	1	0	51	0	0	0	0	0	0	0	0	0	0
- 1	G	Donovan Ricketts	7	7	636	0	0	- 1	- 1	0	2	0	0	0	0
6	М	Jorge Salcedo	7	5	474	0	0	4	0	5	9	0	0	- 1	0
7	M	Wellington Sanchez	3	0	68	0	0	3	- 1	- 1	4	- 1	6	0	0
4	М	Marcelo Saragosa	5	4	283	0	0	2	- 1	- 11	8	0	0	0	0
12	G	Josh Saunders	5	4	414	0	0	0	0	0	0	0	0	0	0
3	D	Mark Semioli	5	5	406	0	0	- 1	0	4	8	- 1	0	- 1	0
26	M	Michael Stephens	2	0	12	0	0	0	0	0	0	0	0	0	0
3	D	Ryan Suarez	1	0	9	0	0	0	0	0	0	0	0	0	0
16	М	Brian Taylor	1	0	8	0	0	0	0	0	- 1	0	0	0	0
21	F	Arturo Torres	4	2	246	0	0	2	1	8	- 1	- 1	0	0	0
17	D	Jose Vasquez	1	0	23	0	0	2	0	2	- 1	0	0	0	0
26	M	Sebastien Vorbe	3	0	31	0	0	0	0	3	0	- 1	0	0	0
8	D	Brad Wilson	1	0	2	0	0	0	0	0	0	0	0	0	0
		Team totals	56	56	5253	94	93	703	310	923	883	157	287	104	5
		Opponent totals	56	56	5253	63	71	709	274	912	893	167	305	121	5

																UI
UNF	POS	GOALKEEPER	GP	GS	MIN	SHTS	SV	GA	GAA	PG	PA	W	L	Т	SO	RECORD
1	G	David Kramer	3	0	72	3	2	0	0.00	0	0	2	0	0	- 1	0-0-0
1	G	Matt Reis	- 1	0	51	0	0	0	0.00	0	0	- 1	0	0	- 1	0-0-0
12	G	Josh Saunders	5	4	414	14	12	2	0.43	0	0	4	0	-1	2	0-0-1
1	G	Donovan Ricketts	7	7	636	31	24	7	0.99	0	0	4	- 1	-1	3	1-0-0
9	G	Jorge Campos	6	6	544	35	25	6	0.99	0	0	2	2	0	- 1	0-1-0
22	G	Kevin Hartman	39	39	3592	191	137	48	1.20	2	3	21	13	4	12	6-1-3
		Team totals	56	56	5253	274	205	63	1.08	2	3	34	16	6	20	7-2-4
		Opponent totals	56	56	5253	310	204	94	1.61	9	10	16	34	6	10	2-7-4





COMPETITIONS

262



CONCACAF CHAMPIONS LEAGUE

Starting in August 2008, CONCACAF debuted the CONCACAF Champions League to decide who would be crowned the best club team in the region and represent CONCACAF in the FIFA World Club Cup.

The Galaxy were first entered in the CONCACAF Champions League in July 2010. As the reigning MLS Cup runner-up, the Galaxy were drawn into the Preliminary Round of the competition, where they met the Puerto Rico Islanders. LA were shocked in the first leg at home, losing 4-1, leaving them an uphill climb heading into the second leg on the road in

Puerto Rico. The Galaxy were able to win that game 2-1 with Sean Franklin scoring the game-winning-goal for his first-ever goal for the club, but it was not enough and LA were eliminated by a score of 5-3 on aggregate.

After winning the Supporters' Shield in 2010, Bruce Arena's squad once again qualified for the Champions League, this time bypassing the Preliminary Round and being drawn into Group A with LA Alajuelense of Costa Rica, Club Motagua of Honduras and Monarcas Morelia from Mexico.

LA quickly raced out to the top spot in the group, winning home games over Motagua and Alajuelense before heading to Mexico to face Morelia. Looking for their first-ever win in Mexico in an official game, the Galaxy led 1-0 and appeared to take a 2-1 lead in the 90th minute, only to see Robbie Keane's goal waved off at one end of the field while the hosts went down the field an scored a winner of their own, stealing three points from the Galaxy.

Another road loss, this time in Costa Rica to Alajuelense, left the Galaxy in need of a win at home against Morelia in order to stay alive in the competition. They were able to get just that with Juninho scoring early in second half stoppage time to give LA a 2-1 victory. That win allowed the Galaxy to go to Honduras for the final group game knowing that a win would see them become just the second MLS team to win their group in the competition. Juninho was once again the hero, scoring a first half goal to give LA the 1-0 win that allowed them to finish in first place in the group on tiebreakers.

The Galaxy continue their quest for the 2011-12 CONCACAF Champions League title in March with a quarterfinal series against Toronto FC. If they can advance past that round, they will face the winner of the series between Santos Laguna and Seattle Sounders FC in the semifinals at the end of March and early April with the finals being held later that month.

In addition to playing in the 2011-12 Champions League, the Galaxy have also qualified for the 2012-13 edition of the tournament. CONCACAF unveiled a change to the format of the tournament in January 2012, announcing that the Preliminary Round had been eliminated and that the 24 qualifying teams will be divided into eight groups of three. All teams will play four Group Stage games with the eight group winners advancing to the quarterfinals next spring



Champions League Group Stage - August 16, 2011 Group A - Round 1

LA Galaxy 2, Club Motagua (HON) 0

The Home Depot Center - Carson, Calif.

Scoring Summary: LA – Adam Cristman 12', Landon Donovan 60'

LA Lineup: Josh Saunders; A.J. DeLaGarza, Omar Gonzalez, Gregg Berhalter, Todd Dunivant; Sean Franklin (Chris Birchall 84'), David Beckham (Michael Stephens 76'), Juninho, Mike Magee (Miguel Lopez 88'); Landon Donovan, Adam Cristman.

Champions League Group Stage - August 25, 2011 Group A - Round 2

LA Galaxy 2, LD Alajuelense (CRC) 0

The Home Depot Center - Carson, Calif.

Scoring Summary: LA – Omar Gonzalez 41', Chad Barrett 77'

LA Lineup: Josh Saunders; A.J. DeLaGarza, Omar Gonzalez, Gregg Berhalter (Sean Franklin 27'), Todd Dunivant; Landon Donovan, David Beckham, Juninho (Sent Off 88'), Mike Magee; Robbie Keane (Chris Birchall 91+), Adam Cristman (Chad Barrett 71').

Champions League Group Stage - September 13, 2011 Group A - Round 3

LA Galaxy 1, Monarcas Morelia (MEX) 2

Estadio Morelos - Morelia, ***, Mexico

Scoring Summary:

LA - Robbie Keane 52'

MOR - Adrian Aldrete 83', Miguel Sabah 92+

LA Lineup: Josh Saunders; Frankie Hejduk, Omar Gonzalez, A.J. DeLaGarza, Todd Dunivant; Mike Magee (Bryan Jordan 77'), Chris Birchall (Jovan Kirovski 87'), Michael Stephens, Landon Donovan; Robbie Keane, Adam Cristman (Chad Barrett 64').

Champions League Group Stage - September 21, 2011 Group A – Round 4

LA Galaxy 0, LD Alajuelense (CRC) 1 Estadio Morera Soto – Alajuela, Costa Rica

Scorina Summary:

LA - None

LDA - Pedro Gabas 28'

LA Lineup: Josh Saunders; Bryan Jordan, Omar Gonzalez, A.J. DeLaGarza, Todd Dunivant; Mike Magee, David Beckham, Juninho (Paolo Cardozo 68'), Landon Donovan; Robbie Keane, Chad Barrett (Adam Cristman 62').

Champions League Group Stage - September 28, 2011

Group A - Round 5

LA Galaxy 2, Monarcas Morelia (MEX) 1

The Home Depot Center - Carson, Calif.

Scoring Summary:

LA - Mike Magee 21', Juninho 91+

MOR - Rafael Marquez Lugo 60'

LA Lineup: Josh Saunders; Frankie Hejduk (Hector Jimenez 72'), Omar Gonzalez, A.J. DeLaGarza, Todd Dunivant; Juninho, Michael Stephens, Landon Donovan, Mike Magee (Bryan Jordan 46'): Paolo Cardozo, Adam Cristman (Chad

Champions League Group Stage - October 20, 2011

LA Galaxy 1, Club Motagua (HON) 0

Estadio Nacional - Tegucigalpa, Honduras

Scoring Summary LA - Juninho 29'

MOT - None

LA Lineup: Josh Saunders; Frankie Hejduk, Omar Gonzalez, A.J. DeLaGarza, Todd Dunivant: Mike Magee, Juninho, David Beckham, Paolo Cardozo; Miguel Lopez (Landon Donovan 69'), Chad Barrett (Chris Birchall 64').

Champions League Preliminary Round - July 27

First Leg

LA Galaxy 1, Puerto Rico Islanders (PR) 4

Scoring Summa LA - Own Goal (Richard Martinez) 83'

PR - David Foley 26'; Nicolas Addlery 45'; Josh Hansen 55'; Nicolas Addlery 81'

LA Lineup: Josh Saunders; A.J. DeLaGarza (Michael Stephens 39'), Leonardo, Gregg Berhalter (Tristan Bowen 64'), Eddie Lewis; Chris Birchall, Sean Franklin, Juninho, Landon Donovan; Edson Buddle, Alan Gordon (Alex Cazumba 64').

Champions League Preliminary Round - August 4 Second Leg

Bayamon, Puerto Rico

LA Galaxy 2, Puerto Rico Islanders (PR) 1

(Puerto Rico Islanders win series 5-3 on aggregate)

Scoring Summary:

LA - Own Goal (Marco Velez) 37'; Sean Franklin 84'

PR - David Foley 33'

LA Lineup: Donovan Ricketts; Sean Franklin, Omar Gonzalez, Leonardo, Todd Dunivant; Dema Kovalenko, Bryan Jordan (Alan Gordon 57'), Landon Donovan, Alex Cazumba (Eddie Lewis 82'): Edson Buddle, Tristan Bowen (Mike Magee 68').







UNF	POS	PLAYER	GP	GS	MIN	G	С	Ε
19	M	Juninho	5	5	426	2	0	1
11	F	Chad Barrett	5	2	193	1	0	0
10	M	Landon Donovan	6	5	471	1	1	0
17	F	Adam Cristman	5	4	321	1	0	0
4	D	Omar Gonzalez	6	6	540	1	1	0
14	F	Robbie Keane	3	3	269	1	0	0
18	F	Mike Magee	6	6	480	1	1	0
23	M	David Beckham	4	4	346	0	2	0
20	D	A.J. DeLaGarza	6	6	540	0	1	0
2	D	Todd Dunivant	6	6	540	0	0	0
5	D	Sean Franklin	2	1	147	0	0	0
3	D	Gregg Berhalter	2	2	117	0	1	0
8	M	Chris Birchall	4	1	120	0	0	0
30	M	Paolo Cardozo	3	2	192	0	1	0
6	D	Frankie Hejduk	3	3	252	0	0	0
16	M	Hector Jimenez	1	0	18	0	0	0
27	M	Bryan Jordan	3	1	148	0	1	0
7	M	Jovan Kirovski	1	0	3	0	0	0
25	M	Miguel Lopez	2	1	71	0	0	0
12	GK	Josh Saunders	6	6	540	0	1	0
26	M	Michael Stephens	4	2	204	0	0	0
		Team totals	6	6	540	8	10	1
		Opponent totals	6	6	540	4	8	1

GAME-WINNING GOALS: Juninho 2, Adam Cristman 1, Omar Gonzalez 1 PENALTY KICK GOALS/ATTEMPTS: None

INDIVIDUAL GOALKEEPING

UNF	POS	GOALKEEPER	GP	GS	MIN	GA	GAA	W	L	Т	SO
12	GK	Josh Saunders	6	6	540	4	0.67	4	2	0	3
		Team totals	6	6	540	4	0.67	4	2	0	3
		Opponent totals	6	6	540	8	1.33	2	4	0	- 1

2010

POS	PLAYER	GP	GS	G
DEF	Sean Franklin	2	2	- 1
DEF	Gregg Berhalter	1	1	0
MID	Chris Birchall	1	1	0
FWD	Tristan Bowen	2	1	0
FWD	Edson Buddle	2	2	0
DEF	Alex Cazumba	2	1	0
DEF	A.J. DeLaGarza	1	1	0
FWD	Landon Donovan	2	2	0
DEF	Todd Dunivant	1	1	0
DEF	Omar Gonzalez	1	1	0
FWD	Alan Gordon	2	1	0
FWD	Bryan Jordan	1	1	0
MID	Juninho	1	1	0
MID	Dema Kovalenko	1	1	0
DEF	Leonardo	2	2	0
MID	Eddie Lewis	2	1	0
FWD	Mike Magee	1	0	0
GK	Donovan Ricketts	1	1	0
GK	Josh Saunders	1	1	0
MID	Michael Stephens	1	0	0
	Own Goals Received			2
	Totals	2	2	3

GAME-WINNING GOALS: Sean Franklin 1

INDIVIDUAL GOALKEEPING

POS	GOALKEEPER	GP	GS	GAA	GA	w	1.0	т	SC
		٠.	-05					•	
GK	Donovan Ricketts	- 1	- 1	1.00	- 1	- 1	0	0	0
GK	Josh Saunders	1	1	4.00	4	0	- 1	0	0
	Team totals	2	2	2.50	5	1	1	0	0
	Team totals	2	2	1.29	3	0	1	1	1

POS	PLAYER	GP	GS	MIN	G	С	E
M	luninho	6	6	516	2	0	-ī
F	Chad Barrett	5	2	193	1	0	0
м	Landon Donovan	8	7	651	i.	1	0
F	Adam Cristman	5	4	321	- 1	0	0
D	Sean Franklin	3	2	237	i.	0	0
D	Omar Gonzalez	7	7	630	i	1	0
F	Robbie Keane	3	3	269	i	0	0
F	Mike Magee	7	6	502	i	1	0
D.	Gregg Berhalter	3	3	181	0	i	0
М	David Beckham	4	4	346	0	2	0
М	Chris Birchall	5	2	210	0	0	0
F	Tristan Bowen	2	1	94	0	0	0
F	Edson Buddle	2	2	180	0	1	0
M	Paolo Cardozo	3	2	192	0	i	0
М	Alex Cazumba	2	1	108	0	1	0
D	A.J. DeLaGarza	7	7	579	0	i.	0
D	Todd Dunivant	7	7	630	0	0	0
F	Alan Gordon	2	1	97	0	1	0
D	Frankie Hejduk	3	3	252	0	0	0
М	Hector Jimenez	1	0	18	0	0	0
М	Bryan Jordan	4	2	205	0	-1	0
М	Jovan Kirovski	1	0	3	0	0	0
М	Dema Kovalenko	1	1	90	0	0	0
D	Leonardo	2	2	180	0	1	0
М	Eddie Lewis	2	1	98	0	0	0
М	Miguel Lopez	2	1	71	0	0	0
GK	Donovan Ricketts	1	1	90	0	0	0
GK	Josh Saunders	7	7	630	0	1	0
М	Michael Stephens	5	2	255	0	0	0
	Own Goals Received	2					
	Team totals	8	8	720	-11	14	-1
	Opponent totals	8	8	720	9	10	- 1

GAME-WINNING GOALS: Juninho 2, Adam Cristman 1, Sean Franklin 1, Omar Gonzalez 1 PENALTY KICK GOALS/ATTEMPTS: None

INDIVIDUAL GOALKEEPING

POS	GOALKEEPER	GP	GS	MIN	GA	GAA	W	L	Т	SO
GK	Donovan Ricketts	1	1	90	1	1.00	1	0	0	0
GK	Josh Saunders	7	7	630	8	1.14	4	3	0	3
	Team totals	8	8	720	9	1.13	5	3	0	3
	Opponent totals	8	8	720	- 11	1.38	3	5	0	- 1

COMPETITIONS

COMPETITIONS



CHAMPIONS CUP

Prior to the creation of the CONCACAF Champions League, CONCACAF had hosted the Champions Cup every year since 1962. MLS teams began entering the competition in 1997 and did so for the next 12 years until the final installment of the tournament was completed

The Galaxy qualified for the Champions Cup five times from 1997-2008 and became the second MLS team to win it when they did so in January 2001.

After winning the Western Conference Championship in 1996, the Galaxy were entered into the 1997 Champions Cup where they would go on to reach the Final against Mexican side Cruz Azul. LA reached the final of the-then 16-team tournament by defeating Santos Laguna (Mexico) 4-1 in the first round and knocking off Luis Angel Firpo (El Salvador) 2-1 in the quarterfinals. The Galaxy then defeated MLS rival D.C. United 1-0 in their own stadium in the semifinals to qualify for the Champions Cup Final. However, despite taking an early 2-0 lead over Cruz Azul in the Final, the Galaxy gave up five straight goals and eventually fell 5-3.

LA was back in the Champions Cup in 1999, but their involvement was short-lived as they fell to Mexican side Necaxa on penalties in a Play-In Game. However, one year later the Galaxy were able to make it back to the Champions Cup Final and went one step further, winning the tournament by defeating Olimpia of Honduras 3-2 in the final at Los Angeles Memorial Coliseum on January 21, 2001. The Galaxy reached the Champions Cup Final by edging past Real Espana of Honduras and D.C. United in the quarterfinals and semifinals respectively, with both wins coming via penalties.

In the final, Danilo Tosello gave the Central Americans a 1-0 lead after 34 minutes, only for Ezra Hendrickson to equalize two minutes later for LA. Two minutes later the Galaxy were in front as Cobi Jones tallied, giving LA a 2-1 halftime lead. However, just six minutes after the break, the Honduran side equalized through Robert Lima, much to the chagrin of the Galaxy faithful in attendance. But with the clock, creeping toward full time and the Galaxy appearing to be heading to extra time for the third straight game, Hendrickson notched his second goal of the contest, finishing a pass from Mauricio Cienfuegos, in the 78th minute to give LA a 3-2 lead which they would hold until the final whistle.

The Galaxy were back in the Champions Cup in 2003, facing CD Motagua of Honduras in the Round of 16. LA advanced through that series, claiming a 2-2 draw on the road before returning home and winning 1-0 in the second leg on a dramatic Alexi Lalas goal for a 3-2 win on aggregate. But that would be as far as the Galaxy would go as they were once again eliminated by Necaxa in the quarterfinals, falling 6-2 on aggregate. LA lost the first game 4-1 in Fullerton, Calif. before falling 2-1 in the return leg in

LA qualified for the Champions Cup for the final time in 2006 when they fell to Deportivo Saprissa of Costa Rica in the quarterfinals. Despite looking like a team still in the early stages of preseason - and facing a team that placed third in the FIFA Club World Championship barely two months earlier - the Galaxy managed to scrape out a scoreless draw with Saprissa in the first leg of their quarterfinal at The Home Depot Center. In the return leg in Costa Rica on March 8, the Galaxy took a 2-0 lead into the half behind goals from Landon Donovan and Josh Gardner, but they could not hang on and dethrone the defending CONCACAF champion, falling 3-2 in extra time.



Champions Cup Quarterfinals - February 23

First Leg

Carson, Calif.

LA Galaxy 0, Deportivo Saprissa (CRC) 0

Scoring Summary:

LA - None

DS - None

LA Lineup: Kevin Hartman; Troy Roberts, Ugo Ihemelu, Tyrone Marshall, Nathan Sturgis; Cobi Jones, Marcelo Saragosa (Alan Gordon 75'), Peter Vagenas, Guillermo Gonzalez (Josh Gardner 46'), Herculez Gomez, Landon

Champions Cup Quarterfinals - March 8

Second Leg San Jose, Costa Rica

LA Galaxy 2, Deportivo Saprissa (CRC) 3 (After Extra Time)

(Deportivo Saprissa win series 3-2 on aggregate) Scoring Summary:

LA - Josh Gardner 20', Landon Donovan 40'

DS - Walter Centeno 46', Alonso Solis 56', Reynaldo Parks 95' LA Lineup: Kevin Hartman; Chris Albright, Tyrone Marshall, Ugo Ihemelu, Nathan Sturgis (Alan Gordon 103'); Peter Vagenas, Marcelo Saragosa (Brian Dunseth 66'), Cobi Jones (Ednaldo Da Conceicao 81'), Josh Gardner, Herculez Gomez, Landon Donovan

Champions Cup Round of 16 - March 16

First Leg

Tegucigalpa, Honduras LA Galaxy 2, CD Motagua (HON) 2

LA - Carlos Ruiz 21', Alexi Lalas 68'

MOT - Amado Guevara 33', Amado Guevara 85' LA Lineup: Kevin Hartman; Danny Califf, Ezra Hendrickson, Hona Myuna-Bo, Alexi Lalas, Tyrone Marshall: Simon Elliott. Cobi Jones, Sasha Victorine; Chris Albright (Alex Pineda Chacon 70'), Carlos Ruiz.

Champions Cup Round of 16 - March 23

Second Leg

Fullerton, Calif.

LA Galaxy 1, CD Motagua (HON) 0

(Galaxy win series 3-2 on aggregate)

LA - Alexi Lalas 72'

MOT - None

LA Lineup: Kevin Hartman; Danny Califf, Ezra Hendrickson, Hong Myung-Bo, Alexi Lalas, Tyrone Marshall; Simon Elliott, Alex Pineda Chacon (Mauricio Cienfuegos 63'), Sasha Victorine; Chris Albright (Gavin Glinton 72'), Cobi Jones.

Champions Cup Quarterfinals - April 9

First Leg

Fullerton, Calif.

LA Galaxy 1, Necaxa (MEX) 4

LA - Alex Pineda Chacon 36'

NEC - Juan Franco 27', Juan Franco 51', Luis Roberto Alves 81', Miguel Larossa 87'

LA Lineup: Kevin Hartman; Ezra Hendrickson, Hong Myung-Bo (Carlos Ruiz 82'), Alexi Lalas, Tyrone Marshall; Peter Vagenas, Simon Elliott, Sasha Victorine, Cobi Jones; Chris Albright (Gavin Glinton 61'), Alex Pineda Chacon (Mauricio Cienfuegos 64').

Champions Cup Quarterfinals - April 16

Aguascalientes, Mexico

LA Galaxy 1, Necaxa (MEX) 2

(Necaxa win series 6-2 on aggregate)

LA - Chris Albright 19'

NEC - Missael Espinoza 44', Missael Espinoza 67' LA Lineup: Kevin Hartman; Danny Califf, Hong Myung-Bo, Alexi Lalas (Ezra Hendrickson 59'); Jose Retiz, Jesus Ochoa (Sasha Victorine 46'), Peter Vagenas, Mauricio Cienfuegos (Cobi Jones 64'); Chris Albright, Alejandro Moreno, Carlos

2000

Champions Cup Quarterfinals – January 17, 2001

Fullerton, Calif.

LA Galaxy O, Real España O

(Galaxy win 5-3 on penalties) Scoring Summary:

LA - None

RE - None

LA Lineup: Kevin Hartman; Paul Caligiuri, Greg Vanney, Alexi Lalas, Ezra Hendrickson; Zak Ibsen (Brian Kelly 74'), Simon Elliott, Peter Vagenas, Mauricio Cienfuegos, Adam Frye (Sasha Victorine 71'); Cobi Jones.

Champions Cup Semifinals – January 19, 2001

Los Angeles, Calif.

LA Galaxy 1, D.C. United 1 (Galaxy win 4-2 on penalties)

Scoring Summary:

LA - Greg Vanney 29' (Penalty Kick)

DC - Marco Etcheverry 48' (Penalty Kick)

LA Lineup: Kevin Hartman; Paul Caligiuri, Greg Vanney, Alexi Lalas, Ezra Hendrickson; Zak Ibsen (Brian Kelly 88'), Simon Elliott, Peter Vagenas, Mauricio Cienfuegos, Adam Frye (Sasha Victorine 62'); Cobi Jones.

Champions Cup Final – January 21, 2001

Los Angeles, Calif.

LA Galaxy 3, CD Olimpia (HON) 2

Scoring Summary: LA – Ezra Hendrickson 36', Cobi Jones 38', Ezra Hendrickson

CDO - Danilo Tosello 34', Robert Lima 51'

LA Lineup: Kevin Hartman; Paul Caligiuri, Greg Vanney, Alexi Lalas, Ezra Hendrickson; Zak Ibsen, Simon Elliott, Peter Vagenas, Mauricio Cienfuegos (Brian Kelly 92+), Adam Frye (Sasha Victorine 60'); Cobi Jones.







North Zone Playoff Play-In Game - August 18

Los Angeles, Calif.

LA Galaxy 1, Necaxa (MEX) 1

(Necaxa wins 4-3 on penalties)

Scoring Summary: LA - Ezra Hendrickson 2'

NEC - David Oliva 71'

LA Lineup: Kevin Hartman; Ezra Hendrickson (Joe Franchino 105'), Paul Caligiuri, Robin Fraser, Greg Vanney; Danny Pena, Zak Ibsen (Marvin Quijano 70'), Simon Elliott (Steve Jolley 105'), Mauricio Cienfuegos; Cobi Jones, Carlos Hermosillo.

1997

North Zone Playoff - July 30

Los Angeles, Calif.

LA Galaxy 4, Santos Laguna (MEX) 1

Scoring Summary:

LA – Mauricio Cienfuegos 64', Eduardo Hurtado 65', Martin Machon 80', Welton 84'

SL - Nicolas Ramirez 70'

LA Lineup: Jorge Campos; Danny Peña, Robin Fraser, Paul Caligiuri, Greg Vanney; Martin Machon, Guillermo Jara (Gerardo Laterza 85'), Cobi Jones, Mauricio Cienfuegos; Harut Karapetyan (Welton 76'), Eduardo Hurtado.

Champions Cup Quarterfinals – August 12 Washington D.C.

LA Galaxy 2, Luis Ángel Firpo (SLV) 0

Scoring Summary: LA – Welton 45', Eduardo Hurtado 78'

LAF - None

COMPETITIONS

268

LA Lineup: Jorge Campos, Jose Vasquez, Paul Caligiuri, Danny Pena, Greg Vanney; Gerardo Laterza (Kevin Hartman 46'), Martin Machon, Guillermo Jara (Welton 34'), Cobi Jones, Eduardo Hurtado, Harut Karapetyan (Peter Lak 62').

Champions Cup Semifinals - August 22

Washington D.C.

LA Galaxy 1, D.C. United 0

Scoring Summary: LA – Cobi Jones 10'

DC - None

CONCACAF CHAMPIONS CUP GAME SUMMARIES

LA Lineup: Jorge Campos; Paul Caligiuri, Danny Pena, Robin Fraser, Greg Vanney; Cobi Jones, Martin Machon (Peter Lak 88'), Chris Armas (Ezra Hendrickson 57'), Mauricio Cienfuegos, Jose Botello; Eduardo Hurtado.

Champions Cup Final – August 24

Washington D.C.

LA Galaxy 3, Cruz Azul (MEX) 5

Scoring Summary:

LA - Eduardo Hurtado 8', Eduardo Hurtado 14', Jorge Campos

CA - Benjamin Galindo 31' (Penalty Kick), Johan Rodriguez 32', Hector Adomaitis 36', Carlos Hermosillo 62', Carlos Hermosillo 66'

LA Lineup: Jorge Campos; Paul Caligiuri, Dan Calichman, Robin Fraser, Greg Vanney; Cobi Jones, Martin Machon (Ezra Hendrickson 73'), Danny Pena, Mauricio Cienfuegos (Jose Botello 22'), Chris Armas (Kevin Hartman 46'), Eduardo Hurtado.

2006

POS	PLAYER	GP	GS	G
FWD	Landon Donovan	2	2	- 1
MID	Josh Gardner	2	1	- 1
DEF	Chris Albright	1	- 1	0
FWD	Ednaldo da Conceicao	1	0	0
DEF	Brian Dunseth	1	0	0
FWD	Herculez Gomez	2	2	0
MID	Guillermo Gonzalez	1	- 1	0
FWD	Alan Gordon	2	0	0
GK	Kevin Hartman	2	2	0
DEF	Ugo Ihemelu	2	2	0
MID	Cobi Jones	2	2	0
DEF	Tyrone Marshall	2	2	0
DEF	Troy Roberts	1	1	0
MID	Marcelo Saragosa	2	2	0
DEF	Nathan Sturgis	2	2	0
MID	Peter Vagenas	2	2	0
	Totals	2	2	2

GAME-WINNING GOALS: None

INDIVIDUAL GOALKEEPING

POS	GOALKEEPER	GP	GS	GAA	GA	W	L	т	SO
GK	Kevin Hartman	2	2	1.29	3	0	- 1	- 1	- 1
	Team totals	2	2	1.29	3	0	- 1	- 1	- 1

2003

POS	PLAYER	GP	GS	G
DEF	Alexi Lalas	4	4	2
DEF	Chris Albright	4	4	- 1
MID	Alex Pineda Chacon	3	2	- 1
FWD	Carlos Ruiz	3	2	- 1
DEF	Danny Califf	3	3	0
MID	Mauricio Cienfuegos	3	1	0
MID	Simon Elliott	3	3	0
FWD	Gavin Glinton	2	0	0
GK	Kevin Hartman	4	4	0
DEF	Ezra Hendrickson	4	3	0
MID	Cobi Jones	4	3	0
DEF	Tyrone Marshall	3	3	0
FWD	Alejandro Moreno	1	1	0
DEF	Hong Myung-Bo	4	4	0
MID	Jesus Ochoa	1	1	0
DEF	Jose Retiz	1	1	0
MID	Peter Vagenas	2	2	0
MID	Sasha Victorine	4	3	0
	Totals	4	4	- 5

GAME-WINNING GOALS: Alexi Lalas 1

POS	GOALKEEPER	GP	GS	GAA	GA	W	L	Т	SO
GK	Kevin Hartman	4	4	2.00	8	1	2	1	1
	Team totals	4	4	2.00	8	1	2	1	1





POS	PLAYER	GP	GS	G
DEF	Ezra Hendrickson	3	3	2
MID	Cobi Jones	3	3	- 1
DEF	Greg Vanney	3	3	- 1
DEF	Paul Caligiuri	3	3	0
MID	Mauricio Cienfuegos	3	3	0
MID	Simon Elliott	3	3	0
MID	Adam Frye	3	3	0
GK	Kevin Hartman	3	3	0
MID	Zak Ibsen	3	3	0
MID	Brian Kelly	3	0	0
DEF	Alexi Lalas	3	3	0
MID	Peter Vagenas	3	3	0
MID	Sasha Victorine	3	3	0
	Totals	3	3	4

GAME-WINNING GOALS: Ezra Hendrickson 1

INDIVIDUAL GOALKEEPING

POS	GOALKEEPER	GP	GS	GAA	GA	W	L	Т	SO
GK	Kevin Hartman	3	3	0.82	3	- 1	0	2	- 1
	Team totals	3	3	0.82	3	1	0	2	- 1

1999

POS	PLAYER	GP	GS	G
DEF	Ezra Hendrickson	1	1	- 1
DEF	Paul Caligiuri	1	1	0
MID	Mauricio Cienfuegos	1	1	0
MID	Simon Elliott	1	1	0
DEF	Joe Franchino	1	0	0
DEF	Robin Fraser	1	1	0
GK	Kevin Hartman	1	1	0
FWD	Carlos Hermosillo	1	1	0
MID	Zak Ibsen	1	1	0
DEF	Steve Jolley	1	0	0
MID	Cobi Jones	1	1	0
MID	Danny Pena	1	1	0
FWD	Marvin Quijano	1	0	0
DEF	Greg Vanney	1	1	0
	Totals	1	1	1

GAME-WINNING GOALS: None

INDIVIDUAL GOALKEEPING

POS	GOALKEEPER	GP	GS	GAA	GA	W	L	т	SO
GK	Kevin Hartman	1	1	1.00	1	0	0	1	0
	Team totals	1	1	1.00	1	0	0	- 1	0

1997

POS	PLAYER	GP	GS	G
FWD	Eduardo Hurtado	4	4	4
FWD	Welton	2	0	2
GK	Jorge Campos	4	4	- 1
MID	Mauricio Cienfuegos	3	3	1
MID	Cobi Jones	4	4	1
MID	Martin Machon	4	4	- 1
MID	Chris Armas	2	2	0
FWD	Jose Botello	2	1	0
DEF	Dan Calichman	1	1	0
DEF	Paul Caligiuri	4	4	0
DEF	Robin Fraser	3	3	0
GK	Kevin Hartman	2	0	0
DEF	Ezra Hendrickson	2	0	0
MID	Guillermo Jara	2	2	0
FWD	Harut Karapetyan	2	2	0
MID	Peter Lak	2	0	0
MID	Gerardo Laterza	2	0	0
DEF	Danny Pena	4	4	0
DEF	Jose Vasquez	1	1	0
DEF	Greg Vanney	4	4	0
	Totals	4	4	10

GAME-WINNING GOALS: Eduardo Hurtado 1, Cobi Jones 1, Welton 1

INDIVIDUAL GOALKEEPING

POS	GOALKEEPEK	GP	GS	GAA	GA	w			20
GK	Jorge Campos	4	4	1.33	4	3	- 1	0	2
GK	Kevin Hartman	2	0	2.00	2	0	0	0	0
	Team totals	4	4	1.50	6	3	1	0	2



COMPETITIONS

ALL-TIME LA GALAXY CONCACAF CHAMPIONS CUP STATISTICS

_				
				_
v				

POS	PLAYER	GP	GS	G	POS	PLAYER	GP	GS	G
F	Eduardo Hurtado	4	4	4	F	Herculez Gomez	2	2	0
D	Ezra Hendrickson	10	7	3	М	Guillermo Gonzalez	1	1	0
М	Cobi Jones	14	13	2	F	Alan Gordon	2	0	0
D	Alexi Lalas	7	7	2	GK	Kevin Hartman	12	10	0
F	Welton	2	0	2	F	Carlos Hermosillo	1	- 1	0
D	Chris Albright	5	5	1	D	Zak Ibsen	4	4	0
GK	Jorge Campos	4	4	1	D	Ugo Ihemelu	2	2	0
М	Mauricio Cienfuegos	10	8	- 1	М	Guillermo Jara	2	2	0
F	Landon Donovan	2	2	1	D	Steve Jolley	1	0	0
М	Josh Gardner	2	1	1	F	Harut Karpetyan	2	2	0
М	Martin Machon	4	4	1	М	Brian Kelly	3	0	0
F	Alex Pineda Chacon	3	2	1	D	Peter Lak	2	0	0
F	Carlos Ruiz	3	2	1	М	Gerardo Laterza	2	1	0
D	Greg Vanney	8	8	1	D	Tyrone Marshall	5	5	0
М	Chris Armas	2	2	0	F	Alejandro Moreno	1	1	0
F	Jose Botello	2	1	0	D	Hong Myung-Bo	4	4	0
D	Dan Calichman	1	1	0	М	Jesus Ochoa	1	1	0
D	Danny Califf	3	3	0	D	Danny Pena	5	5	0
D	Paul Caligiuri	8	8	0	F	Marvin Quijano	1	0	0
F	Ednaldo da Conceicao	1	0	0	М	Jose Retiz	1	1	0
D	Brian Dunseth	1	0	0	D	Troy Roberts	1	1	0
М	Simon Elliott	7	7	0	М	Marcelo Saragosa	2	2	0
D	Joe Franchino	1	0	0	D	Nathan Strugis	2	2	0
D	Robin Fraser	4	4	0	I M	Peter Vagenas	7	7	0
М	Adam Frye	3	3	0	D	Jose Vasquez	1	1	0
F	Gavin Glinton	2	0	0	м	Sasha Victorine	7	3	0
						Totals	14	14	22

GAME-WINNING GOALS: Ezra Hendrickson 1, Eduardo Hurtado 1, Cobi Jones 1, Alexi Lalas 1, Welton 1

INDIVIDUAL GOALKEEPING

POS	GOALKEEPER	GP	GS	GAA	GA	W	L	т	SO
GK	Jorge Campos	4	4	1.33	4	3	- 1	0	2
GK	Kevin Hartman	12	10	1.38	17	2	3	5	3
	Team totals	14	14	1.37	21	5	4	5	5

POS	PLAYER	GP	GS	G	POS	PLAYER	GP	GS	G
F	Eduardo Hurtado	4	4	4	F	Gavin Glinton	2	0	0
D	Ezra Hendrickson	10	7	3	F	Herculez Gomez	2	2	0
F	Landon Donovan	10	9	2	М	Guillermo Gonzalez	1	1	0
М	Cobi Jones	14	13	2	F	Alan Gordon	4	- 1	0
М	Juninho	6	6	2	GK	Kevin Hartman	12	10	0
D	Alexi Lalas	7	7	2	D	Frankie Hejduk	3	3	0
F	Welton	2	0	2	F	Carlos Hermosillo	1	1	0
F	Chad Barrett	5	2	1	D	Zak Ibsen	4	4	0
D	Chris Albright	5	5	1	D	Ugo Ihemelu	2	2	0
GK	Jorge Campos	4	4	1	M	Guillermo Jara	2	2	0
М	Mauricio Cienfuegos	10	8	1	D	Steve Jolley	1	0	0
F	Adam Cristman	5	4	1	F	Bryan Jordan	4	2	0
D	Sean Franklin	4	3	- 1	l F	Harut Karpetyan	2	2	0
М	Josh Gardner	2	1	- 1	I M	Brian Kelly	3	0	0
D	Omar Gonzalez	7	7	- 1	M	Jovan Kirovski	1	0	0
F	Robbie Keane	3	3	- 1	M	Dema Kovalenko	1	1	0
М	Martin Machon	4	4	- 1	D	Peter Lak	2	0	0
F	Mike Magee	7	6	- 1	I M	Gerardo Laterza	2	1	0
F	Alex Pineda Chacon	3	2	- 1	D	Leonardo	2	2	0
F	Carlos Ruiz	3	2	- 1	I M	Eddie Lewis	2	- 1	0
D	Greg Vanney	8	8	- 1	F	Miguel Lopez	2	- 1	0
М	Chris Armas	2	2	0	I M	David Beckham	4	4	0
D	Gregg Berhalter	3	3	0	D	Tyrone Marshall	5	5	0
М	Chris Birchall	5	2	0	l F	Alejandro Moreno	1	1	0
F	Jose Botello	2	- 1	0	l D	Hong Myung-Bo	4	4	0
F	Tristan Bowen	2	1	0	l M	Jesus Ochoa	1	1	0
F	Edson Buddle	2	2	0	D	Danny Pena	5	5	0
D	Dan Calichman	- 1	- 1	0	l F	Marvin Quijano	1	0	0
D	Danny Califf	3	3	0	I M	Jose Retiz	1	1	0
D	Paul Caligiuri	8	8	0	GK	Donovan Ricketts	1	- 1	0
М	Paolo Cardozo	3	2	0	D	Troy Roberts	1	- 1	0
D	Alex Cazumba	2	- 1	0	I M	Marcelo Saragosa	2	2	0
F	Ednaldo da Conceicao	- 1	0	0	GK	Josh Saunders	7	7	0
D	A.J. DeLaGarza	7	7	0	M	Michael Stephens	5	2	0
D	Todd Dunivant	7	7	0	D	Nathan Sturgis	2	2	0
D	Brian Dunseth	1	0	0	I M	Peter Vagenas	7	7	0
M	Simon Elliott	7	7	0	D	Jose Vasquez	1	1	0
D	Joe Franchino	i	0	0	I M	Sasha Victorine	7	3	Ô
D	Robin Fraser	4	4	Ö		Own Goals Received	•	Ī	2
М	Adam Frye	3	3	0		Total	22	22	33
.,,	7.00111 1170	•	•	Ü	'				3.

GAME-WINNING GOALS: Juninho 2, Adam Cristman 1, Sean Franklin 1, Omar Gonzalez 1, Ezra Hendrickson 1, Eduardo Hurtado 1, Cobi Jones 1, Alexi Lalas 1, Welton 1

POS	GOALKEEPER	GP	GS	GAA	GA	W	L	Т	SO
GK	Donovan Ricketts	1	1	1	1.00	1	0	0	0
GK	Josh Saunders	7	7	8	1.14	4	3	0	3
GK	Jorge Campos	4	4	4	1.33	3	-1	0	2
GK	Kevin Hartman	12	10	17	1.38	2	3	5	3
	Team totals	22	22	30	1.36	10	7	5	8







SUPERLIGA

SUPERLIGA

SuperLiga was introduced in 2007 as the region's first tournament to decide North American superiority. Four MLS clubs battled four of the Mexican First Division rivals in a tournament with a one million dollar payout to the winner.

The Galaxy were one of four MLS teams entered into the inaugural SuperLiga, where they were joined by D.C. United, FC Dallas and Houston, as well as Mexican sides CD Chivas de Guadalajara, Club America, Morelia and Pachuca.

Placed into Group A along with FC Dallas, Pachuca, and Chivas, the Galaxy split their first two games, earning a 2-1 home win over Pachuca and falling 2-1 to Chivas at the Los Angeles Coliseum. That set up a situation where the Galaxy went to their final group game, against FC Dallas at Pizza Hut Park, knowing that a win would see them advance to the semifinals

The Galaxy came out flying against FCD, scoring four goals in the opening 18 minutes to take a 4-0 lead, stunning the home side. FC Dallas tied to come back in the second half, cutting the lead to 4-3, but Landon Donovan and Carlos Pavon scored late on as LA held on for a 6-5 win that gave them the top spot in Group A, finishing two points ahead of second place Pachuca, and setting up a semifinal meeting with D.C. United at The Home Depot Center.

In the semifinals, the Galaxy and their fans witnessed history as David Beckham, making his first-ever start for the club, scored with one of his trademark freekicks for his first goal in a Galaxy uniform, giving the home side a 1-0 halftime lead. Just after the break, Beckham set up Donovan for his tournament-best fourth goal of the competition, giving the Galaxy a 2-0 advantage which they would not relinquish.

The inaugural SuperLiga Final was a replay of one of the tournament's first games with the Galaxy hosting Pachuca. In a match that is not soon to be forgotten, the visitors took the early lead following an own goal by the Galaxy's Peter Vagenas. That lead would last until the waning moments of regulation when Chris Klein's last second bicycle kick beat Pachuca keeper Miquel Calero, sending the match to extra time.

Neither side was able to score in the extra 30 minutes meaning that the championship would be decided on penalty kicks, with Pachuca going on to win 4-3 to claim the SuperLiga title.

The Galaxy never again qualified for SuperLiga, with the tournament being discontinued after the 2010 edition.

2007 Group A

The Home Depot Center - Carson, Calif July 24, 2007

LA Galaxy 2, Pachuca (MEX) 1

Scoring Summary:

LA - Alan Gordon (Landon Donovan) 51', Landon Donovan (Cobi Jones) 81'

PAC - Rafael Marquez Lugo (Damian Alvarez) 78' LA Lineup: Joe Cannon; Ante Jazic, Ty Harden, Abel Xavier, Troy Roberts (Quavas Kirk 58'); Kelly Gray, Kyle Martino (Cobi Jones 46'), Chris Klein, Landon Donovan; Alan Gordon (Gavin Glinton 82'), Carlos Pavon (Peter Vagenas 65').

Group A

Los Angeles Memorial Coliseum - Los Angeles, Calif. July 28, 2007

LA Galaxy 1, CD Chivas de Guadalajara (MEX) 2 Scoring Summary:

LA - Landon Donovan (Unassisted) 88'

CDC - Francisco Rodriguez (Omar Esparza) 59', Omar Bravo (Ramon Morales) 82'

LA Lineup: Joe Cannon; Ante Jazic, Ty Harden, Abel Xavier, Troy Roberts (Gavin Glinton 76'); Kelly Gray (Edson Buddle 91+), Quavas Kirk (Kevin Harmse 64'), Chris Klein, Landon Donovan; Alan Gordon (Peter Vagenas 40'), Carlos Pavon.

Group A

Pizza Hut Park - Frisco, Texas July 31, 2007 LA Galaxy 6, FC Dallas 5

Scoring Summary:

LA - Alan Gordon (Landon Donovan) 3', Chris Klein (Landon Donovan) 12', Alan Gordon (Ante Jazic) 15', Kevin Harmse (Alan Gordon) 18', Landon Donovan (Unassisted) 84', Carlos Pavon (Landon Donovan) 95+

FCD - Arturo Alvarez (Drew Moor) 43', Juan Toja (Dominic Oduro) 78', Arturo Alvarez (Juan Toja) 82', Carlos Ruiz (Drew Moor) 91+, Abe Thompson (Dax McCarty) 96+ LA Lineup: Joe Cannon; Ante Jazic, Ty Harden, Abel Xavier, Troy Roberts; Kelly Gray, Kevin Harmse (Quavas Kirk 55'), Peter Vagenas, Chris Klein; Alan Gordon (Carlos Pavon 46'), Landon Donovan.

SuperLiga Semifinal

The Home Depot Center - Carson, Calif August 15, 2007

LA Galaxy 2, D.C. United 0 Scoring Summary:

LA - David Beckham (Unassisted) 27', Landon Donovan

(David Beckham) 47'

DC - None

LA Lineup: Joe Cannon; Mike Randolph, Ty Harden, Abel Xavier, Chris Klein: Kevin Harmse, Kyle Martino (Cobi Jones 71'), David Beckham (Peter Vagenas 63'), Landon Donovan; Edson Buddle (Gavin Glinton 76'), Carlos Pavon.

SuperLiga Final

The Home Depot Center - Carson, Calif August 29, 2007

LA Galaxy 1, Pachuca (MEX) 1

(Pachuca win 4-3 on penalties)

Scoring Summary:

LA - Chris Klein (Unassisted) 93+ PAC - Own Goal (Peter Vagenas) 28'

LA Lineup: Joe Cannon; Mike Randolph, Troy Roberts, Abel Xavier, Chris Klein: Kevin Harmse (Gavin Glinton 112'). Peter Vagenas, Kyle Martino (Edson Buddle 79'), David Beckham (Alan Gordon 33'); Carlos Pavon (Cobi Jones 54'),

										V .					
	POS	PLAYER	GP	GS	MIN	G	Α	SHT	SOG	FC	FS	OFF	СК	С	Ε
	FWD	Landon Donovan	5	5	480	4	4	12	9	10	9	0	15	-1	0
	FWD	Alan Gordon	4	3	254	3	-1	7	4	9	3	5	0	3	0
1	MID	Chris Klein	5	5	480	2	0	2	2	1	1	2	0	0	0
1	MID	David Beckham	2	2	96	1	1	2	2	2	2	0	2	-1	0
1	MID	Kevin Harmse	4	3	286	-1	1	2	1	7	3	1	0	-1	0
	FWD	Carlos Pavon	5	4	344	-1	0	6	2	2	2	3	0	0	0
1	MID	Cobi Jones	3	0	130	0	1	1	1	0	3	0	2	0	0
	DEF	Troy Roberts	4	4	344	0	1	0	0	5	-1	0	0	-1	0
	FWD	Edson Buddle	3	1	118	0	0	3	1	-1	2	3	0	0	0
	GK	Joe Cannon	5	5	480	0	0	0	0	0	-1	0	0	-1	0
	FWD	Gavin Glinton	5	0	42	0	0	1	0	-1	-1	2	0	-1	0
1	MID	Kelly Gray	3	3	269	0	0	2	1	5	-1	0	0	2	0
	DEF	Ty Harden	4	4	360	0	0	0	0	5	2	0	0	0	0
	DEF	Ante Jazic	3	3	270	0	0	0	0	9	0	0	0	2	0
1	MID	Quavas Kirk	3	1	131	0	0	1	0	-1	2	0	0	0	0
1	MID	Kyle Martino	3	3	195	0	0	1	0	-1	4	1	0	0	0
	DEF	Mike Randolph	2	2	210	0	0	1	0	4	3	0	0	-1	0
1	MID	Peter Vagenas	5	2	311	0	0	2	1	9	5	0	0	0	0
- 1	DEF	Abel Xavier	5	5	480	0	0	1	0	6	4	0	0	0	0
- 1	DEF	Chris Albright	0	0	0	0	0	0	0	0	0	0	0	0	0
- 1	FWD	Mike Caso	0	0	0	0	0	0	0	0	0	0	0	0	0
	GK	Steve Cronin	0	0	0	0	0	0	0	0	0	0	0	0	0
	GK	Lance Friesz	0	0	0	0	0	0	0	0	0	0	0	0	0
1	MID	Josh Tudela	0	0	0	0	0	0	0	0	0	0	0	0	0
	DEF	Kyle Veris	0	0	0	0	0	0	0	0	0	0	0	0	0
		Team Totals	5	5	480	12	9	44	24	78	56	17	19	14	0
		Opponent totals	5	5	480	9	8	99	43	57	77	24	36	10	0

GAME-WINNING GOALS: David Beckham 1, Landon Donovan 1, Carlos Pavon 1 GAME-WINNING ASSISTS: Landon Donovan 1, Cobi Jones 1 PENALTY KICK GOALS/ATTEMPTS: None

INDIVIDUAL GOALKEEPING

POS	GOALKEEPER	GP	GS	MIN	SHTS	SV	GA	GAA	PG	PA	W	L	Т	SO	
	Joe Cannon	5	5	480	43	32	9	1.69	0	0	3	2	0	1	
	Team totals	5	5	480	43	32	9	1.69	0	0	3	2	0	1	
	Opponent totals	5	5	480	24	12	12	2.25	0	0	2	3	0	0	



COMPETITIONS









LAMAR HUNT U.S. OPEN CUP

Dating back to 1914, the Lamar Hunt U.S. Open Cup is the oldest soccer cup competition in the United States and among the oldest in the world. Open to affiliated amateur and professional teams in the United States, the annual U.S. Open Cup is a 97-year-old, single-elimination tournament based upon similar competitions played across the world concurrent with domestic league competition.

The Galaxy have entered the competition every year since 1999, winning the Open Cup twice and reaching the final on two other occasions

In their first-ever foray to the Open Cup in 1999, the Galaxy won its inaugural game in the tournament, defeating the San Diego Flash 3-2 on a late Clint Mathis goal before seeing their Cup run ended by the Columbus Crew in the guarterfinals.

The Galaxy would go one step further in the 2000 Open Cup, defeating Seattle, San Diego and San Jose before bowing out in the semifinals to Chicago.

In 2001, the Galaxy would claim their first Open Cup title, doing so in dramatic fashion. After comfortable second and third round wins over the Nashville Metros and Seattle Sounders respectively, craziness ensued. A 1-1 draw after 120 minutes with San Jose saw the two sides' quarterfinal matchup go to penalties. There, the Galaxy outlasted the Earthquakes 10-9 as Kevin Hartman saved San Jose's 10th attempt after the two sides had converted 19 consecutive penalties, sending LA to the Semifinals for the second straight season and a rematch with the Chicago Fire. An Alexi Lalas extra time tally gave the Galaxy a 1-0 win over Chicago in the semifinals, booking LA a berth in their first-ever Open Cup Final.

Just days after losing on a heartbreaking Golden Goal in the 2001 MLS Cup, it again looked as if a championship would elude the Galaxy. Facing New England in the Final, the Revolution's Wolde Harris gave his team a 1-0 first half advantage. That lead would remain intact until the 70th minute when Ezra Hendrickson equalized, eventually sending the game to extra time. The Galaxy's third straight extra time encounter would end in similar fashion to the first two, as Danny Califf headed home a Cobi Jones corner kick to give the Galaxy the Open Cup for the first time ever.

One year later, wins over Minnesota, San Jose and Dallas put the defending Open Cup champions back in the Final where they would meet the Columbus Crew. The Open Cup Final was played just four days after LA had won its first MLS Cup Championship in New England, but there would not be a similar result this time as the Crew got a first half goal from Freddy Garcia and held on

A year later, the Galaxy made it back to the semifinals with wins over the Fresno Fuego and Seattle Sounders, but dreams of a berth in the Final were ended by a wild 3-2 loss to the eventual champion Chicago Fire at Cardinal Stadium.

The Galaxy's appearance in 2004 was short-lived, bowing out in their first game of the tournament, a 1-0 Fourth Round loss to the Minnesota Thunder, for the first time ever.

The pain of the Galaxy's early exit in 2004 carried over to 2005 and the club showed a determination to get back to the Open Cup Final for a third time. Steve Sampson's team was able to do just that and won their second Open Cup championship, defeating FC Dallas 1-0 in the Open Cup Final at The Home Depot Center. Galaxy forward Herculez Gomez was the hero in the Final, driving home a spectacular first half scissor kick goal to give his team a 1-0 lead that goalkeeper Kevin Hartman would make stand up, giving LA the first piece in the eventual "Double". On their way to the title match, the Galaxy exacted some revenge for their 2004 elimination, knocking off the Minnesota Thunder, 5-2 in the semifinals after edging San Jose, 2-1 in the quarterfinals and opening the tournament with a 5-2 victory over inter-city rival Chivas USA in the Fourth Round.

The Galaxy began their defense of the 2005 title by facing a USASA (adult amateur) team for the first time ever. Goals from Quavas Kirk and Alan Gordon saw the Galaxy end Roma FC's Cinderella run, winning 2-0 at The Home Depot Center to advance to the quarterfinals. There, the Galaxy continued its quest to become the first repeat winner of the tournament since 1982-83, with a 3-1 extra time win over Colorado. After falling behind early in the match, Quavas Kirk tied the game late in the first half. The score stayed 1-1 until extra time where Landon Donovan provided the game-winner in the 93rd minute before putting the game away with a second goal five minutes from time for the final 3-1 scoreline. LA were able to advance to the Open Cup Final for the fourth time in five years, beating the Houston Dynamo 3-1 in the Semifinals. Landon Donovan and Alan Gordon each had a goal and an assist in the match, giving the Galaxy a berth in the Open Cup Final for the fourth time in club history.

However, the Galaxy were unable to repeat as champions as they fell 3-1 to the Chicago Fire at TOYOTA Park. The Galaxy were trying to match the Fire's record for Open Cup titles by an MLS team with three, but Nate Jaqua and Andy Herron scored within six minutes of one another early on en route to the victory. Alan Gordon pulled a goal back for the Galaxy early in the second half to make a game of it. However, any thoughts of an LA comeback were ended in the 88th minute when Thiago assured a win, and the Open Cup, for the home side with a late goal.

As a result of not making the 2006 MLS Playoffs, the Galaxy had to win a pair of Play-In Games in 2007, defeating Columbus 1-0 on the road and edging New York 3-1 in extra time behind a sensational performance from goalkeeper Steve Cronin, to join seven other MLS clubs in the Third Round draw. There, the Galaxy were eliminated by USL Second Division side Richmond Kickers 1-0, marking just the second time in club history that the Galaxy had been knocked out of the Open Cup by a non-MLS side

The Galaxy were forced to attempt to qualify for the tournament via a Play-In Game again in both 2008 and 2009, but were defeat-

They returned to the tournament proper in the 2010, defeating AC St. Louis 2-0 at The Home Depot Center in the Third Round before losing a week later to Seattle in the Quarterfinals. That scenario was repeated in 2011 as the Galaxy beat the L.A. Blues 2-1 in the Third Round, only to lose to the Sounders once again on the road in the guarterfinals.

The Galaxy will once again enter the Open Cup at the Third Round this season, where they will be joined by 15 other MLS teams.

2011 Third Round - June 28, 2011 LA Galaxy 2, Los Angeles Blues (USL Pro) 1

Titan Stadium - Fullerton, Calif.

Scoring Summary:

LA: Omar Gonzalez (Juninho) 75', Mike Magee (Omar Gonzalez) 81'

LAB: Cesar Rivera (Carlos Borja) 62'

LA Lineup: Brian Perk: Sean Franklin, Omar Gonzalez, Grega Berhalter, A.J. DeLaGarza; Jovan Kirovski (Juninho 64'), Michael Stephens, Bryan Jordan (Miguel Lopez 46'), Mike Magee; Paolo Cardozo, Chad Barrett (Adam Cristman 83').

Quarterfinals - July 13, 2011

LA Galaxy 1, Seattle Sounders FC 3

Starfire Sports Complex - Tukwila, Wash.

Scoring Summary:

LA: Adam Cristman (Chris Birchall) 40'

SEA: Nate Jaqua (Pat Noonan) 4', Fredy Montero (Nate Jaqua) 25', Lamar Neagle (Alvaro Fernandez) 74'

LA Lineup: Josh Saunders: Bryan Jordan, A.J. DeLaGarza, Gregg Berhalter, Todd Dunivant; Chris Birchall, Juninho (Jovan Kirovski 78'), Michael Stephens, Landon Donovan (Hector Jimenez 75'); Paolo Cardozo (Miguel Lopez 64'), Adam Cristman

2010

Third Round - June 29, 2010

LA Galaxy 2, AC St. Louis (USSF Second Division) 0

The Home Depot Center - Carson, Calif.

Scoring Summary: LA: Chris Klein (Tristan Bowen) 69', Juninho (Eddie Lewis) 80'

STL: None

LA Lineup: Josh Saunders; Alex Cazumba, A.J. DeLaGarza, Leonardo, Bryan Jordan; Eddie Lewis, Jovan Kirovski, Clint Mathis (Chris Birchall 81'), Chris Klein; Alan Gordon, Tristan Bowen (Juninho 73').

Quarterfinals - July 7, 2010 LA Galaxy 0, Seattle Sounders FC 2

Starfire Sports Complex - Tukwila, Wash.

Scoring Summary:

LA: None

SEA: Nate Jaqua (Unassisted) 50', Nate Jaqua (Miguel Montano) 62'

LA Lineup: Josh Saunders: Eddie Lewis, Leonardo, (Sean Franklin 71'), Omar Gonzalez, A.J. DeLaGarza; Alex Cazumba, Jovan Kirovski (Juninho 72'), Clint Mathis, Chris Klein (Dema Kovalenko 69'), Bryan Jordan; Alan Gordon.

2009

First Round Play-In Game - April 7, 2009

LA Galaxy 0, Colorado Rapids 0 (AET)

(Rapids win 4-2 on penalties)

The Home Depot Center - Carson, Calif.

Scoring Summary:

LA: None

COL: None

LA Lineup: Josh Saunders; Omar Gonzalez (Josh Tudela 91'), Gregg Berhalter (Mike Magee 74'), Yohance Marshall, A.J. DeLaGarza; Stefani Miglioranzi, Kyle Patterson (Chris Klein 61'), Jovan Kirovski, Sean Franklin; Bryan Jordan, Tristan Bowen (Alan Gordon 61').

2008

First Round Play-In Game - May 24, 2008

LA Galaxy 0, Colorado Rapids 1

The Home Depot Center - Carson, Calif.

Scoring Summary: LA: None

COL: Conor Casey (Terry Cooke) 82'

LA Lineup: Steve Cronin; Ante Jazic, Abel Xavier, Sean Franklin, Chris Klein; Peter Vagenas, Brandon McDonald (Josh Tudela 72'), Ely Allen (Mike Randolph 46+); Edson Buddle, Alan Gordon, Carlos Ruiz (Israel Sesay 63').

First Round Play-In Game - April 24, 2007

LA Galaxy 1, Columbus Crew 0

Columbus Crew Stadium - Columbus, Ohio

Scoring Summary:

LA: Nate Jaqua (Landon Donovan) 17'

CLB: None

LA Lineup: Steve Cronin; Mike Randolph, Ty Harden, Shavar Thomas, Ian Russell (Cobi Jones 72'): Kevin Harmse, Nathan Sturgis, Quavas Kirk (Chris Albright 63'), Kyle Martino (Robbie Findley 74'): Nate Jaqua, Landon Donovan.

Second Round Play-In Game - May 8, 2007

LA Galaxy 3, New York Red Bulls 1 (AET)

The Home Depot Center - Carson, Calif.

Scoring Summary:

LA: Landon Donovan (Penalty Kick) 93', Kyle Martino (Santino Quaranta, Landon Donovan) 103', Santino Quaranta (Landon Donovan, Peter Vagenas) 120'

NY: Juan Pablo Angel (Unassisted) 109'

LA Lineup: Steve Cronin; Ante Jazic, Ty Harden, Nathan Sturgis, Chris Albright (Ian Russell 111'); Kevin Harmse, Peter Vagenas, Mike Randolph (Kyle Martino 60'), Cobi Jones; Robbie Findley (Santino Quaranta 91'), Nate Jaqua (Landon Donovan 64').

Third Round - July 10, 2007

LA Galaxy O. Richmond Kickers (USL Second Division) 1 University of Richmond Stadium - Richmond, Va.

Scoring Summary:

LA: None

RICH: David Bulow (Unassisted) 28'

LA Lineup: Steve Cronin; Ante Jazic, Ty Harden, Abel Xavier, Quavas Kirk (Peter Vagenas 46'); Mike Randolph (Troy Roberts 76'), Kelly Gray, Josh Tudela, Kyle Martino (Alan Gordon 46'); Gavin Glinton, Edson Buddle (Landon Donovan 46').

2006

Fourth Round - August 1, 2006

Los Angeles Galaxy 2, FC Roma (USASA) 0

The Home Depot Center Track & Field Complex - Carson, Calif **Scoring Summary:**

LA: Quavas Kirk (Peter Vagenas) 33', Alan Gordon (Unassisted) 69'

FC Roma: None

LA Lineup: Kevin Hartman; Chris Albright (Michael Enfield 88'), Troy Roberts, Cobi Jones, Kyle Veris; Josh Gardner, Peter Vagenas, Kyle Martino (Paulo Nagamura 64'), Quavas Kirk; Herculez Gomez (John Wolyniec 72'), Alan Gordon.













Quarterfinals – August 23, 2006

Los Angeles Galaxy 3, Colorado Rapids 1 (AET)

The Home Depot Center - Carson, Calif.

Scoring Summary:

LA: Quavas Kirk (Nathan Sturgis, Chris Albright) 45', Landon Donovan (Quavas Kirk) 93', Landon Donovan (Peter Vagenas, Troy Roberts) 115'

COL: Clint Mathis (Kyle Beckerman) 3'

LA Lineup: Kevin Hartman: Chris Albright, Ugo Ihemelu, Trov Roberts, Ante Jazic; Quavas Kirk (Tyrone Marshall 110'), Nathan Sturgis, Peter Vagenas, Santino Quaranta (Cobi Jones 67'); Cornell Glen (Landon Donovan 37'), Herculez Gomez

Semifinals - September 6, 2006

Los Angeles Galaxy 3, Houston Dynamo 1

The Home Depot Center - Carson, Calif.

Scoring Summary: LA: Alan Gordon (Landon Donovan) 6', Landon Donovan (Unassisted) 44', Santino Quaranta (Peter Vagenas, Alan Gordon) 93+

HOU: Dwayne DeRosario (Unassisted) 13'

LA Lineup: Kevin Hartman; Chris Albright, Ugo Ihemelu, Tyrone Marshall, Ante Jazic (Kyle Veris 69'); Cobi Jones (Quavas Kirk 66'), Paulo Nagmura, Peter Vagenas, Santino Quaranta; Landon Donovan, Alan Gordon.

Final - September 27, 2006

Los Angeles Galaxy 1, Chicago Fire 3 TOYOTA Park - Bridgeview, III.

Scoring Summary:

LA: Alan Gordon (unassisted) 51'

CHI: Nate Jaqua (Andy Herron) 10', Andy Herron (Justin Mapp) 16', Thiago (Tony Sanneh) 88'

LA Lineup: Kevin Hartman; Chris Albright, Ugo Ihemelu (Herculez Gomez 77'), Tyrone Marshall, Ante Jazic; Cobi Jones (Quavas Kirk 72'), Paulo Nagamura, Peter Vagenas, Santino Quaranta (Josh Gardner 88'); Alan Gordon, Landon Donovan.

COMPETITIONS

278

Fourth Round - August 3, 2005 Los Angeles Galaxy 5, Chivas USA 2

The Home Depot Center - Carson, Calif.

Scoring Summary:

LA: Cobi Jones (Unassisted) 16', Joseph Ngwenya (Unassisted) 36', Herculez Gomez (Unassisted) 45', Landon Donovan (Unassisted) 89', Chris Albright (Landon Donovan) 91+

CHV: Douglas Sequeira (Francisco Gomez) 4', Ramon Ramirez

(Unassisted) 20'

LA Lineup: Steve Cronin; Troy Roberts, Todd Dunivant, Ugo Ihemelu, Pablo Chinchilla; Paulo Nagamura, Guillermo Ramirez, Cobi Jones (Peter Vagenas 74'), Jovan Kirovski (Chris Albright 55'); Herculez Gomez (Landon Donovan 46'), Joseph Ngwenya (Alan Gordon 91+)

Quarterfinals - August 24, 2005

Los Angeles Galaxy 2, San Jose Earthquakes 1

Spartan Stadium - San Jose, Calif.

Scoring Summary:

LA: Herculez Gomez (Jovan Kirovski) 5', Herculez Gomez (Jovan Kirovski) 31'

SJ: Ronald Cerritos (Brian Mullan) 76'

LA Lineup: Kevin Hartman; Troy Roberts, Todd Dunivant (Sent Off 63'), Tyrone Marshall, Pablo Chinchilla; Paulo Nagamura, Peter Vagenas, Ned Grabavoy (Cobi Jones 70'), Guillermo Ramirez; Jovan Kirovski (Ugo Ihemelu 67'), Herculez Gomez (Ednaldo da Conceição 83').

Semifinals - September 14, 2005

Los Angeles Galaxy 5, Minnesota Thunder (USL First Division) 2 The Home Depot Center - Carson, Calif.

Scoring Summary:

LA: Landon Donovan (Cobi Jones) 29', Herculez Gomez (Landon Donovan) 44', Tyrone Marshall (Unassisted) 77', Herculez Gomez (Unassisted) 81', Joseph Ngwenya (Cobi Jones) 82'

MIN: Johnny Menyongar (Jay Alberts) 54', Chad Dombrowski

LA Lineup: Kevin Hartman; Michael Umana, Chris Albright, Tyrone Marshall, Pablo Chinchilla (Troy Roberts 71'); Paulo Nagamura, Peter Vagenas (Joseph Ngwenya 66'), Ned Grabavoy (Guillermo Ramirez 46'), Cobi Jones; Landon Donovan; Herculez Gomez (Alan Gordon 85').

Final - September 28, 2005

Los Angeles Galaxy 1, FC Dallas 0

The Home Depot Center - Carson, Calif.

Scoring Summary:

LA: Herculez Gomez (Chris Albright) 25'

LA Lineup: Kevin Hartman; Chris Albright, Todd Dunivant, Ugo Ihemelu, Tyrone Marshall; Marcelo Saragosa, Peter Vagenas, Cobi Jones, Landon Donovan; Herculez Gomez (Michael Umana 90'), Joseph Ngwenya (Alan Gordon 90').

2004

Fourth Round - July 20, 2004

Los Angeles Galaxy 0, Minnesota Thunder (USL First Division) 1 Hubert H. Humphrey Metrodome – Minneapolis, Minn.

Scoring Summary:

LA: None

MINN: Chris Brunt (Unassisted) 21'

LA Lineup: Dan Popik; Ricky Lewis, Ryan Suarez (Marcelo Saragosa 46'), Chris Aloisi; Paul Broome (Josh Gardner 46'), Ned Grabavoy (Guillermo Gonzalez 79'), Sasha Victorine, Arturo Torres, Jovan Kirovski; Alejandro Moreno, Joseph Nawenya (Carlos Ruiz 57').

2003

Fourth Round - August 6, 2003

Los Angeles Galaxy 3, Fresno Fuego (PDL) 1

The Home Depot Center - Carson, Calif.

Scoring Summary:

LA: Arturo Torres (Unassisted) 25', Alejandro Moreno (Unassisted) 33', Paul Broome (Arturo Torres) 89'

FRE: Eddie Gutierrez 23'

LA Lineup: Dan Popik; Ryan Suarez (Danny Califf 39'), Alexi Lalas (Hong Myung-Bo 46'), Ricky Lewis; Jesus Ochoa, Peter Vagenas (Sasha Victorine 64'), Chris Albright, Paul Broome, Mauricio Cienfuegos; Alejandro Moreno, Arturo Torres.

Quarterfinals - August 27, 2003

Los Angeles Galaxy 5, Seattle Sounders (A-League) 1 Seahawks Stadium - Seattle, Wash.

Scoring Summary:

LA: Carlos Ruiz (Penalty Kick) 3', Antonio Martinez (Simon Elliott) 39', Alejandro Moreno (Antonio Martinez) 67', Carlos Ruiz (Jesus Ochoa) 87', Carlos Ruiz (Simon Elliott) 90' SEA: Jason Farrell (Scott Jenkins) 70'

LA Lineup: Kevin Hartman; Danny Califf, Alexi Lalas, Tyrone Marshall (Jesus Ochoa 46'); Peter Vagenas (Ryan Suarez 54'), Simon Elliott, Chris Albright (Arturo Torres 46'), Antonio Martinez, Mauricio Cienfuegos (Cobi Jones 79'); Alejandro Moreno, Carlos Ruiz.

Semifinals - September 23, 2003

Los Angeles Galaxy 2, Chicago Fire 3

Cardinal Stadium - Naperville, III.

Scoring Summary: LA: Alejandro Moreno (Simon Elliott) 73', Arturo Torres (Unassisted) 75'

CHI: DaMarcus Beasley (Damani Ralph) 55', Damani Ralph (Evan Whitfield) 63', Ante Razov (DaMarcus Beasley) 69' LA Lineup: Kevin Hartman; Danny Califf (Ryan Suarez 66'), Hong Myung-Bo (Sent Off 90'), Tyrone Marshall; Peter Vagenas, Simon Elliott, Chris Albright (Antonio Martinez 74'), Mauricio Cienfuegos (Arturo Torres 64'), Cobi Jones; Alejandro Moreno, Carlos Ruiz.

2002

Third Round - July 17, 2002

Los Angeles Galaxy 4, Minnesota Thunder (A-League) 0

National Sport Center - Blaine, Minn.

Scoring Summary:

LA: Alejandro Moreno (Carlos Ruiz 18'), Chris Albright (Alejandro Moreno) 26', Carlos Ruiz (Alexi Lalas) 59', Chris Albright (Gavin Glinton) 70'

MIN: None

LA Lineup: Matt Reis; Craig Waibel, Jesus Ochoa, Tyrone Marshall (Alexi Lalas 45'), Ezra Hendrickson; Adam Frye, Chris Albright, Sasha Victorine, Cobi Jones (Mauricio Cienfuegos 40'): Aleiandro Moreno, Carlos Ruiz (Gavin Glinton 62').

Quarterfinals - August 7, 2002

Los Angeles Galaxy 1, San Jose Earthquakes 0 (AET) Spartan Stadium - San Jose, Calif.

Scoring Summary:

LA: Carlos Ruiz (Ezra Hendrickson) 101'

SJ: None

LA Lineup: Matt Reis; Danny Califf, Alexi Lalas, Tyrone Marshall, Ezra Hendrickson; Simon Elliott, Mauricio Cienfuegos, Sasha Victorine (Brian Mullan 90'), Cobi Jones; Alejandro Moreno (Gavin Glinton 80'), Carlos Ruiz.

Semifinals - September 3, 2002

Los Angeles Galaxy 4, Dallas Burn 1

Titan Stadium - Fullerton, Calif.

Scoring Summary:

LA: Carlos Ruiz (Sasha Victorine) 11', Mauricio Cienfuegos (Carlos Ruiz) 17', Cobi Jones (Carlos Ruiz) 34', Simon Elliott (Penalty Kick) 81'

DAL: Ronald Cerritos (Antonio Martinez) 89'

LA Lineup: Matt Reis; Danny Califf, Alexi Lalas, Tyrone Marshall (Adam Frye 84'), Ezra Hendrickson; Peter Vagenas, Simon Elliott, Mauricio Cienfuegos (Alex Bengard 82'), Sasha Victorine; Cobi Jones (Brian Mullan 77'), Carlos Ruiz (Chris Albright 67').

Final - October 24, 2002

Los Angeles Galaxy 0, Columbus Crew 1

Crew Stadium - Columbus, Ohio Scoring Summary:

LA: None

CLB: Freddy Garcia (Brian West) 30'

LA Lineup: Matt Reis; Danny Califf, Alexi Lalas (Mauricio Cienfuegos 76'), Tyrone Marshall, Ezra Hendrickson; Peter Vagenas (Brian Mullan 86'), Simon Elliott, Sasha Victorine, Cobi Jones; Chris Albright (Alejandro Moreno 59'), Carlos Ruiz.

2001

Second Round – June 7, 2001

Los Angeles Galaxy 5, Nashville Metros (A-League) 0

National Sport Center - Blaine, Minn.

Scoring Summary:

LA: Marvin Quijano (Sasha Victorine) 24', Peter Vagenas (Penalty Kick) 38', Sasha Victorine (Marvin Quijano, Danny Pena) 56', Simon Elliott (Penalty Kick) 86', Simon Elliott (Mauricio Cienfuegos) 90'.

NSH: None

LA Lineup: Kevin Hartman; Danny Califf, Alexi Lalas, Adam Frye, Craig Waibel; Danny Pena, Peter Vagenas (Paul Caligiuri 71'), Sasha Victorine (Simon Elliott 61'); Isaias Bardales Jr., Marvin Quijano (Mauricio Cienfuegos 88'), Brian Ching.

Third Round - July 11, 2001

Los Angeles Galaxy 3, Seattle Sounders Select (PDL) 1

Titan Stadium - Fullerton, Calif.

Scoring Summary:

LA: Craig Waibel (Ezra Hendrickson, Greg Vanney) 60', Alexi Lalas (Simon Elliott) 63', Isaias Bardales Jr. (Brian Ching) 81' SEA: Sv Reeves (Zach Kinaslev) 58'

LA Lineup: Kevin Hartman; Greg Vanney, Alexi Lalas, Craig Waibel, Ezra Hendrickson (Danny Califf 70'); Peter Vagenas (Alex Bengard 83'), Simon Elliott, Adam Frye, Sasha Victorine (Mauricio Cienfuegos 45'); Isaias Bardales Jr., Brian Ching.

Quarterfinals - July 24, 2001

Los Angeles Galaxy 1, San Jose Earthquakes 1

(Galaxy Win 10-9 on Penalties)

Negoesco Soccer Stadium - San Francisco, Calif.

Scoring Summary:

LA: Simon Elliott (Unassisted) 73'

SJ: Junior Agogo (Wade Barret) 81

LA Lineup: Kevin Hartman; Greg Vanney, Danny Califf, Craig Waibel, Ezra Hendrickson; Peter Vagenas, Simon Elliott, Adam Frye (Isaias Bardales Jr. 96'), Mauricio Cienfuegos, Sasha Victorine (Paul Caligiuri 110'); Cobi Jones.

Semifinals - August 22, 2001

Los Angeles Galaxy 1, Chicago Fire 0 (AET)

Titan Stadium - Fullerton, Calif.

Scoring Summary:

LA: Alexi Lalas (Simon Elliott) 94' CHI: None

LA Lineup: Kevin Hartman; Greg Vanney, Adam Frye, Danny Califf (Alexi Lalas 77'), Ezra Hendrickson; Peter Vagenas, Simon Elliott, Mauricio Cienfuegos, Sasha Victorine, Cobi Jones; Marvin Quijano (Isaias Bardales Jr. 63').

Final - October 27, 2001

Los Angeles Galaxy 2, New England Revolution 1

Titan Stadium - Fullerton, Calif.

Scoring Summary:

LA: Ezra Hendrickson (Greg Vanney) 70', Danny Califf (Cobi Jones) 92'

NE: Wolde Harris (Unassisted) 30'

LA Lineup: Kevin Hartman; Greg Vanney, Paul Caligiuri (Brian Mullan 64'), Danny Califf, Ezra Hendrickson; Peter Vagenas, Simon Elliott, Adam Frye, Mauricio Cienfuegos, Sasha Victorine (Alexi Lalas 91'): Cobi Jones.







Second Round - June 14, 2000

Los Angeles Galaxy 2, Seattle Sounders (A-League) 1 Titan Stadium - Fullerton, Calif.

Scoring Summary: LA: Greg Vanney (Penalty Kick) 23', Cobi Jones (Ezra Hendrickson, Luis Hernandez) 90'

SEA: Greg Howes (Unassisted) 48'

LA Lineup: Matt Reis; Robin Fraser, Greg Vanney, Danny Califf, Ezra Hendrickson; Brian Kelly (Zak Ibsen 85'), Peter Vagenas, Simon Elliott, Mauricio Cienfuegos; Seth George (Cobi Jones 46'), Luis Hernandez.

Third Round – July 25, 2000 Los Angeles Galaxy 2, San Diego Flash (A-League) 0 Douglas Stadium – San Diego, Calif.

Scoring Summary: LA: Sasha Victorine (Cobi Jones) 50', Ivan Polic (Mauricio Cienfuegos) 67'

SD: None

LA Lineup: Matt Reis; Robin Fraser, Greg Vanney, Danny Califf, Jorge Salcedo (Ivan Polic 63', Sent Off 90'); Ezra Hendrickson, Peter Vagenas (Cobi Jones 38'), Simon Elliott, Mauricio Cienfuegos, Sasha Victorine; Sebastian Vorbe (Paul Caligiuri

Quarterfinals – August 9, 2000 Los Angeles Galaxy 2, San Jose Earthquakes 0 Titan Stadium - Fullerton, Calif.

Scoring Summary: LA: Mauricio Cienfuegos (Peter Vagenas) 77', Seth George (Sasha Victorine) 81'

COMPETITIONS

280

LA Lineup: Matt Reis; Robin Fraser, Greg Vanney, Danny Califf, Paul Caligiuri; Jorge Salcedo (Peter Vagenas 57'), Simon Elliott, Mauricio Cienfuegos, Sasha Victorine; Cobi Jones (Seth George 63'), Sebastian Vorbe (Zak Ibsen 71').

Semifinals – August 23, 2000 Los Angeles Galaxy 1, Chicago Fire 2 (AET) Titan Stadium – Fullerton, Calif.

Scoring Summary: LA: Cobi Jones (Luis Hernandez, Mauricio Cienfuegos) 79' CHI: Ante Razov (Josh Wolff, Peter Nowak) 85', Josh Wolff

(DaMarcus Beasley, Ante Razov) 112'

LA Lineup: Matt Reis; Robin Fraser, Greg Vanney, Danny Califf,
Ezra Hendrickson; Zak Ibsen (Peter Vagenas 60'), Simon Elliott, Mauricio Cienfuegos, Sasha Victorine; Cobi Jones, Luis

Third Round – July 20, 1999 Los Angeles Galaxy 3, San Diego Flash (A-League) 2 Douglas Stadium – San Diego, Calif.

Scoring Summary:
LA: Clint Mathis (Roy Myers) 53', Danny Pena (Ezra Hendrickson) 61', Clint Mathis (Greg Vanney) 85'
SD: Antonio Robles (Nate Hetherington) 20', Carlos Farias 25'
LA Lineup: Matt Reis; Ezra Hendrickson, Steve Jolley, Daniel Hernandez, Greg Vanney; Danny Pena (Sent Off 76'), Simon Elliott, Mauricio Cienfuegos, Roy Myers (Joe Franchino 78'); Clint Mathis, Carlos Hermosillo (Sent Off 26').

Quarterfinals - August 11, 1999

Los Angeles Galaxy 1, Columbus Crew 3 Titan Stadium – Fullerton, Calif.

Scoring Summary:

LA: Greg Vanney (Unassisted) 37

CLB: Brian McBride (Brian West) 4', Jason Farrell (Unassisted)

65', Brian McBride (Mike Clark) 88'

70'), Robin Fraser, Greg Vanney; Danny Pena (Marvin Quijano 79'), Ezra Hendrickson (Zak Ibsen 83'), Simon Elliott, Mauricio Cienfuegos (Sent Off 61'), Roy Myers; Cobi Jones.

2011

UNI	F POS	PLAYER	GP	GS	MIN	G	Α	С	E
4	D	Omar Gonzalez	1	1	90	-1	1	0	0
17	F	Adam Cristman	2	- 1	97	-1	0	1	0
18	F	Mike Magee	1	- 1	90	-1	0	0	0
8	М	Chris Birchall	1	- 1	90	0	1	0	0
19	М	Juninho	2	1	104	0	1	0	0
- 11	F	Chad Barrett	1	1	83	0	0	0	0
3	D	Gregg Berhalter	2	2	180	0	0	1	0
30	М	Paolo Cardozo	2	2	154	0	0	1	0
20	D	A.J. DeLaGarza	2	2	180	0	0	0	0
10	М	Landon Donovan	1	1	75	0	0	0	0
2	D	Todd Dunivant	1	1	90	0	0	0	0
5	D	Sean Franklin	1	1	90	0	0	0	0
16	М	Hector Jimenez	1	0	15	0	0	0	0
27	М	Bryan Jordan	2	2	135	0	0	0	0
7	M	Jovan Kirovski	2	- 1	76	0	0	0	0
25	M	Miguel Lopez	2	0	71	0	0	0	0
24	GK	Brian Perk	1	1	90	0	0	0	0
12	GK	Josh Saunders	1	1	90	0	0	0	0
26	M	Michael Stephens	2	2	180	0	0	0	0
		Team Totals	2	2	180	3	3	3	0
		Opponent Totals	2	2	180	4	4	7	1

GAME-WINNING GOALS: Chris Klein 1 GAME-WINNING ASSISTS: Tristan Bowen 1 **PENALTY KICKS: None**

INDIVIDUAL GOALKEEPING

UNF	PUS	GOALKEEPEK	GP	GS	MIN	GA	GAA	PG	PA	W	L	- 1	20
24	GK	Brian Perk	1	-1	90	- 1	1.00	0	0	-1	0	0	0
12	GK	Josh Saunders	1	-1	90	3	3.00	0	0	0	- 1	0	0
		Team Totals	2	2	180	4	2.00	0	0	-1	- 1	0	0
		Opponent Totals	2	2	180	3	1.50	0	0	-1	- 1	0	0

2010

POS	PLAYER	GP	GS	MIN	G	A	С	E
MID	Juninho	2	0	35	1	0	0	0
MID	Chris Klein	2	2	159	1	0	0	0
FWD	Tristan Bowen	1	- 1	73	0	1	0	0
MID	Eddie Lewis	2	2	180	0	1	0	0
MID	Chris Birchall	1	0	9	0	0	0	0
DEF	Alex Cazumba	2	2	180	0	0	1	0
DEF	A.J. DeLaGarza	2	2	180	0	0	0	0
DEF	Sean Franklin	1	0	19	0	0	0	0
DEF	Omar Gonzalez	1	1	90	0	0	0	0
FWD	Alan Gordon	2	2	180	0	0	1	0
FWD	Bryan Jordan	2	2	180	0	0	1	0
MID	Jovan Kirovski	2	2	162	0	0	1	0
MID	Dema Kovalenko	1	0	21	0	0	0	0
DEF	Leonardo	2	2	161	0	0	0	0
MID	Clint Mathis	2	2	171	0	0	0	0
GK	Josh Saunders	2	2	180	0	0	0	0
	Totals	2	2	180	2	2	4	0

GAME-WINNING GOALS: Chris Klein 1 GAME-WINNING ASSISTS: Tristan Bowen 1 **PENALTY KICKS: None**

POS	GOALKEEPER	GP	GS	MIN	GΑ	GAA	PG	PA	W	L	т	SO
GK	Josh Saunders	2	2	180	2	1.00	0	0	1	1	0	1
	Team totals	2	2	180	2	1.00	0	0	1	1	0	1





COMPETITIONS

282





POS	PLAYER	GP	GS	MIN	G	Α	С	E
DEF	Gregg Berhalter	1	- 1	74	0	0	0	0
FWD	Tristan Bowen	1	- 1	61	0	0	0	0
DEF	A.J. DeLaGarza	1	- 1	120	0	0	0	0
DEF	Sean Franklin	1	- 1	120	0	0	0	0
DEF	Omar Gonzalez	1	1	90	0	0	- 1	0
FWD	Alan Gordon	1	0	59	0	0	0	0
FWD	Bryan Jordan	1	- 1	120	0	0	0	0
FWD	Jovan Kirovski	1	1	120	0	0	0	0
MID	Chris Klein	1	0	59	0	0	0	0
FWD	Mike Magee	1	0	46	0	0	- 1	0
DEF	Yohance Marshall	1	- 1	120	0	0	- 1	0
MID	Stefani Miglioranzi	1	- 1	120	0	0	0	0
MID	Kyle Patterson	1	- 1	61	0	0	0	0
GK	Josh Saunders	1	- 1	120	0	0	0	0
MID	Josh Tudela	1	0	30	0	0	0	0
	Totals	1	1	120	0	0	3	0

GAME-WINNING GOALS: None GAME-WINNING ASSISTS: None PENALTY KICKS: None

INDIVIDUAL GOALKEEPING

POS	GOALKEEPER	GP	GS	MIN	GA	GAA	PG	PA	W	L	т	SO
GK	Josh Saunders	- 1	1	120	0	0.00	0	0	0	0	- 1	- 1
	Team totals	- 1	1	120	0	0.00	0	0	0	0	- 1	- 1

2008

POS	PLAYER	GP	GS	MIN	G	Α	С	Ε
MID	Ely Allen	1	- 1	45	0	0	1	0
FWD	Edson Buddle	1	- 1	90	0	0	0	0
GK	Steve Cronin	1	1	90	0	0	0	0
DEF	Sean Franklin	1	- 1	90	0	0	0	0
FWD	Alan Gordon	1	- 1	90	0	0	- 1	0
DEF	Ante Jazic	- 1	- 1	90	0	0	0	0
DEF	Chris Klein	- 1	- 1	90	0	0	0	0
MID	Brandon McDonald	1	- 1	72	0	0	0	0
DEF	Mike Randolph	- 1	0	45	0	0	0	0
FWD	Carlos Ruiz	- 1	- 1	63	0	0	0	0
FWD	Israel Sesay	1	0	27	0	0	0	0
MID	Josh Tudela	1	0	18	0	0	0	0
MID	Peter Vagenas	1	- 1	90	0	0	0	0
DEF	Abel Xavier	1	- 1	90	0	0	0	0
	Totals	1	1	90	0	0	2	0

GAME-WINNING GOALS: None GAME-WINNING ASSISTS: None PENALTY KICKS: None

INDIVIDUAL GOALKEEPING

POS	GOALKEEPER	GP	GS	MIN	GA	GAA	PG	PA	W	L	Т	SC
GK	Steve Cronin	1	1	90	1	1.00	0	0	0	1	0	0
	Toom totals	1	1	90	1	1.00	0	0	٥	1	0	0

2007

POS	PLAYER	GP	GS	MIN	G	A	С	E
FWD	Landon Donovan	3	- 1	190	-1	3	0	0
FWD	Nate Jaqua	2	2	154	-1	0	1	0
MID	Kyle Martino	3	2	180	-1	0	0	0
FWD	Santino Quaranta	1	0	30	-1	1	0	0
MID	Peter Vagenas	2	1	164	0	1	0	0
DEF	Chris Albright	2	- 1	132	0	0	- 1	0
FWD	Edson Buddle	1	- 1	46	0	0	0	0
GK	Steve Cronin	3	3	300	0	0	0	0
FWD	Robbie Findley	2	- 1	106	0	0	0	0
FWD	Gavin Glinton	1	1	90	0	0	0	0
FWD	Alan Gordon	1	0	44	0	0	- 1	0
MID	Kelly Gray	1	1	90	0	0	0	0
DEF	Ty Harden	3	3	300	0	0	- 1	0
MID	Kevin Harmse	2	2	210	0	0	2	0
DEF	Ante Jazic	2	2	210	0	0	0	0
MID	Cobi Jones	2	- 1	72	0	0	0	- 1
MID	Quavas Kirk	2	2	109	0	0	0	0
DEF	Ian Russell	2	1	87	0	0	0	0
DEF	Nathan Sturgis	2	2	210	0	0	- 1	0
DEF	Shavar Thomas	1	1	90	0	0	0	0
DEF	Mike Randolph	3	3	226	0	0	0	0
DEF	Troy Roberts	1	0	14	0	0	0	0
MID	Josh Tudela	1	- 1	90	0	0	0	0
DEF	Abel Xavier	1	- 1	90	0	0	0	0
	Totals	3	3	300	4	5	7	1

GAME-WINNING GOALS: Nate Jaqua (1); Kyle Martino (1)
GAME-WINNING ASSISTS: Landon Donovan (2); Santino Quaranta (1)
PENALTY KICKS: Landon Donovan (1)

INDIVIDUAL GOALKEEPING

POS	GOALKEEPER	GP	GS	MIN	GA	GAA	PG	PA	W	L	т	SO
GK	Steve Cronin	3	3	300	2	0.60	0	0	2	- 1	0	1
	Team totals	3	3	300	2	0.60	0	0	2	- 1	0	1

2006

POS	PLAYER	GP	GS	MIN	G	A	С	Ε
FWD	Landon Donovan	3	2	263	3	- 1	0	0
FWD	Alan Gordon	4	3	313	3	- 1	2	0
MID	Quavas Kirk	4	2	242	2	- 1	0	Ó
FWD	Santino Quaranta	3	3	245	1	0	i	Ó
MID	Peter Vagenas	4	4	390	0	3	0	0
DEF	Chris Albright	4	4	388	Ó	i	2	Ó
DEF	Nathan Sturgis	1	1	120	Ó	- 1	0	Ó
DEF	Troy Roberts	2	2	210	0	1	0	0
FWD	Michael Enfield	ī	0	2	Õ	Ó	Ŏ	Õ
MID	Josh Gardner	2	i	92	Ö	Ŏ	Ŏ	Ŏ
FWD	Cornell Glen	1	1	39	0	0	0	0
FWD	Herculez Gomez	3	2	162	Ö	Õ	Ŏ	Ŏ
GK	Kevin Hartman	4	4	390	Ó	Ó	Ó	Ó
DEF	Ugo Ihemelu	3	3	287	0	0	i	0
DEF	Ante Jazic	3	3	279	Ö	Õ	2	Ŏ
MID	Cobi Jones	4	3	281	Ŏ	Ŏ	0	Ŏ
DEF	Tyrone Marshall	3	2	190	0	0	0	0
MID	Kyle Martino	ĭ	ī	64	Ŏ	Õ	Ŏ	Ŏ
MID	Paulo Nagamura	3	2	206	Ó	Ó	i	Ó
DEF	Kyle Veris	2	1	111	0	0	0	0
FWD	John Wolyniec	1	0	18	0	Ó	Ó	Ō
	Totals	4	4	390	9	9	8	Ö

GAME-WINNING GOALS: Landon Donovan 2, Quavas Kirk 1 GAME-WINNING ASSISTS: Quavas Kirk 1, Peter Vagenas 1 PENALTY KICKS: None

POS	GOALKEEPER	GP	GS	MIN	GA	GAA	PG	PA	W	L	Т	SO
GK	Kevin Hartman	4	4	390	5	0.92	0	0	3	1	0	1
	Team totals	4	4	390	5	0.92	0	0	3	1	0	1





POS	PLAYER	GP	GS	MIN	G	Α	С	E
FWD	Herculez Gomez	4	4	303	6	0	- 1	0
FWD	Landon Donovan	3	2	225	2	2	Ó	Ö
FWD	Joseph Ngwenya	3	2	204	2	0	1	0
MID	Cobi Jones	4	3	274	- 1	2	2	Ö
DEF	Chris Albright	3	2	215	- 1	- 1	0	Ö
DEF	Tyrone Marshall	3	3	270	- 1	0	0	0
FWD	Jóvan Kirovski	2	2	122	0	2	0	0
DEF	Pablo Chinchilla	3	3	251	0	0	1	0
GK	Steve Cronin	- 1	1	90	0	0	0	0
FWD	Edaldo da Conceicao	- 1	0	7	0	0	0	0
DEF	Todd Dunivent	3	3	270	0	0	- 1	- 1
FWD	Alan Gordon	3	0	7	0	0	0	0
MID	Ned Grabavoy	2	2	115	0	0	0	0
GK	Kevin Hartman	3	3	270	0	0	0	0
DEF	Ugo Ihemelu	3	2	203	0	0	0	0
MID	Paulo Nagamura	3	3	270	0	0	2	0
MID	Pando Ramirez	3	2	223	0	0	2	0
DEF	Troy Roberts	3	2	199	0	0	0	0
MID	Marcelo Saragosa	- 1	- 1	90	0	0	0	0
DEF	Michael Umana	2	1	91	0	0	0	0
MID	Peter Vagenas	4	3	262	0	0	0	0
	Totals	4	4	360	13	7	10	- 1

GAME-WINNING GOALS: Herculez Gomez 3, Tyrone Marshall 1 GAME-WINNING ASSISTS: Chris Albright 1, Jovan Kirovski 1 PENALTY KICKS: None

INDIVIDUAL GOALKEEPING

POS	GOALKEEPER	GP	GS	MIN	GA	GAA	PG	PA	W	L	т	SO	
GK	Kevin Hartman	3	3	270	3	1.00	0	0	3	0	0	- 1	
GK	Steve Cronin	1	- 1	90	2	2.00	0	0	- 1	0	0	0	
	Team totals	4	4	360	5	1.25	0	0	4	0	0	- 1	

2004

POS	PLAYER	GP	GS	MIN	G	Α	С	E
DEF	Chris Aloisi	1	- 1	90	0	0	0	0
DEF	Paul Broome	1	- 1	45	0	0	1	0
MID	Josh Gardner	1	0	45	0	0	0	0
MID	Guillermo Gonzalez	1	0	11	0	0	0	0
MID	Ned Grabavoy	- 1	- 1	79	0	0	0	0
FWD	Jovan Kirovski	1	- 1	90	0	0	0	0
DEF	Ricky Lewis	1	- 1	90	0	0	0	0
FWD	Alejandro Moreno	1	- 1	90	0	0	0	0
FWD	Joseph Ngwenya	1	- 1	57	0	0	0	0
GK	Dan Popik	1	- 1	90	0	0	0	0
FWD	Carlos Ruiz	- 1	0	33	0	0	1	0
DEF	Ryan Suarez	1	- 1	45	0	0	0	0
MID	Arturo Torres	1	- 1	90	0	0	0	0
MID	Sasha Victorine	1	- 1	90	0	0	0	0
	Totals	1	1	90	0	0	2	0

GAME-WINNING GOALS: None GAME-WINNING ASSISTS: None PENALTY KICKS: None

INDIVIDUAL GOALKEEPING

POS	GOALKEEPER	GP	GS	MIN	GA	GAA	PG	PA	W	L	Т	SO
GK	Dan Popik	1	1	90	1	1.00	0	0	0	1	0	0
	Team totals	1	1	90	1	1.00	0	0	0	- 1	0	0

2003

POS	PLAYER	GP	GS	MIN	G	Α	С	E
FWD	Alejandro Moreno	3	3	270	3	0	0	0
FWD	Carlos Ruiz	2	2	180	3	0	- 1	0
FWD	Arturo Torres	3	- 1	161	2	- 1	0	0
MID	Antonio Martinez	2	1	106	1	- 1	2	0
DEF	Paul Broome	1	- 1	90	- 1	0	0	0
MID	Simon Elliott	2	2	180	0	3	0	0
MID	Jesus Ochoa	2	1	135	0	- 1	0	0
DEF	Chris Albright	3	3	209	0	0	- 1	0
DEF	Danny Califf	3	2	207	0	0	0	0
MID	Mauricio Cienfuegos	3	3	233	0	0	0	0
GK	Kevin Hartman	2	2	180	0	0	0	0
MID	Cobi Jones	2	1	101	0	0	0	0
DEF	Alexi Lalas	2	1	135	0	0	0	0
DEF	Ricky Lewis	1	- 1	90	0	0	- 1	0
DEF	Tyrone Marshall	2	1	135	0	0	0	0
DEF	Hong Myung-Bo	2	1	135	0	0	2	- 1
GK	Dan Popik	1	1	90	0	0	0	0
DEF	Ryan Suarez	3	1	99	0	0	0	0
MID	Peter Vagenas	3	3	208	0	0	1	0
MID	Sasha Victorine	1	0	26	0	0	0	0
	Totals	3	3	270	10	6	8	- 1

GAME-WINNING GOALS: Antonio Martinez 1, Alejandro Moreno 1 GAME-WINNING ASSISTS: Simon Elliott 1 PENALTY KICKS: Carlos Ruiz 1

INDIVIDUAL GOALKEEPING

POS	GOALKEEPER	GP	GS	MIN	GA	GAA	PG	PA	W	L	т	SO
GK	Dan Popik	1	1	90	1	1.00	0	0	1	0	0	0
GK	Kevin Hartman	2	2	180	4	2.00	0	0	1	- 1	0	0
	Team totals	3	3	270	5	1.66	0	0	1	-1	0	0
				200	כר							

POS	PLAYER	GP	GS	MIN	G	Α	С	E	
FWD	Carlos Ruiz	4	4	320	3	3	- 1	0	
FWD	Chris Albright	3	2	172	2	0	1	0	
MID	Mauricio Cienfuegos	4	2	247	1	0	0	0	
MID	Simon Elliott	3	3	281	1	0	0	0	
MID	Cobi Jones	4	4	308	1	0	1	0	
FWD	Alejandro Moreno	3	2	201	1	1	0	0	
FWD	Gavin Glinton	2	0	49	0	1	0	0	
DEF	Ezra Hendrickson	4	4	371	0	1	0	0	
DEF	Alexi Lalas	4	3	312	0	1	1	0	
MID	Sasha Victorine	4	4	344	0	1	1	0	
FWD	Alex Bengard	2	0	25	0	0	0	0	
DEF	Danny Califf	3	3	281	0	0	0	0	
DEF	Adam Frye	2	1	96	0	0	1	0	
DEF	Tyrone Marshall	4	4	320	0	0	0	0	
MID	Brian Mullan	3	0	27	0	0	0	0	
DEF	Jesus Ochoa	1	1	90	0	0	0	0	
GK	Matt Reis	4	4	371	0	0	0	0	
MID	Peter Vagenas	2	2	176	0	0	1	0	
DEF	Craig Waibel	1	1	90	0	0	0	0	
	Totals	4	4	371	9	8	7	0	

GAME-WINNING GOALS: Mauricio Cienfuegos 1, Alejandro Moreno 1, Carlos Ruiz 1 GAME-WINNING ASSISTS: Chris Albright 1, Jovan Kirovski 1, Ezra Hendrickson 1, Alejandro Moreno 1, Carlos Ruiz 1 PENALTY KICKS: Simon Elliott 1

INDIVIDUAL GOALKEEPING

POS	GOALKEEPER	GP	GS	MIN	GA	GAA	PG	PA	W	L	Т	SO
GK	Matt Reis	4	4	371	2	0.49	0	0	3	1	0	2
	Team totals	4	4	371	2	0.49	0	0	3	- 1	0	2



COMPETITIONS

COMPETITIONS

286



2001

POS	PLAYER	GP	GS	MIN	G	Α	С	E
MID	Simon Elliott	5	4	457	3	2	2	0
DEF	Alexi Lalas	4	2	198	2	0	- 1	0
DEF	Ezra Hendrickson	4	4	376	- 1	1	0	0
FWD	Marvin Quijano	2	2	151	- 1	1	- 1	0
MID	Sasha Victorine	5	5	401	- 1	1	0	0
FWD	Isaias Bardales Jr.	4	2	235	- 1	0	0	0
DEF	Danny Califf	5	4	399	1	0	3	0
MID	Peter Vagenas	5	5	460	1	0	0	0
DEF	Craig Waibel	3	3	300	- 1	0	- 1	0
DEF	Greg Vanney	4	4	396	0	2	- 1	0
FWD	Brian Ching	2	2	180	0	1	0	0
MID	Mauricio Cienfuegos	5	3	439	0	1	0	0
MID	Cobi Jones	3	3	306	0	- 1	- 1	0
MID	Danny Peña	1	1	90	0	1	0	0
MID	Alex Bengard	1	0	7	0	0	0	0
DEF	Paul Caligiuri	3	1	93	0	0	0	0
MID	Adam Frye	5	5	472	0	0	2	0
GK	Kevin Hartman	5	5	486	0	0	0	0
MID	Brian Mullan	1	0	28	0	0	0	0
	Totals	5	5	486	12	11	12	0

GAME-WINNING GOALS: Alexi Lalas 2, Danny Califf 1, Marvin Quijano 1 GAME-WINNING ASSISTS: Simon Elliott 2, Cobi Jones 1, Sasha Victorine 1 PENALTY KICKS: Simon Elliott 1, Peter Vagenas 1

INDIVIDUAL GOALKEEPING

POS	GOALKEEPER	GP	GS	MIN	GA	GAA	PG	PA	W	L	т	SO
GK	Kevin Hartman	5	5	486	3	0.55	0	0	4	0	- 1	2
	Team totals	5	5	486	3	0.55	0	0	4	0	- 1	2

2000

POS	PLAYER	GP	GS	MIN	G	Α	С	E
MID	Cobi Jones	4	2	271	2	1	0	0
MID	Mauricio Cienfuegos	4	4	382	1	2	2	0
FWD	Seth George	2	2	73	- 1	0	0	0
MID	Ivan Polic	- 1	0	27	- 1	0	0	- 1
DEF	Greg Vanney	4	4	382	1	0	1	0
MID	Sasha Victorine	3	3	293	1	1	0	0
FWD	Luis Hernandez	2	2	202	0	2	1	0
DEF	Ezra Hendrickson	3	3	293	0	1	1	0
MID	Peter Vagenas	4	2	213	0	1	0	0
DEF	Danny Califf	4	4	382	0	0	1	0
DEF	Paul Čaligiuri	2	1	100	0	0	0	0
MID	Simon Elliott	4	4	382	0	0	1	0
DEF	Robin Fraser	4	4	382	0	0	1	0
DEF	Zak Ibsen	3	1	84	0	0	0	0
MID	Brian Kelly	1	1	85	0	0	0	0
GK	Matt Reis	4	4	382	0	0	0	0
DEF	Jorge Salcedo	2	2	120	0	0	0	0
FWD	Sebastian Vorbe	2	2	151	0	0	0	0
	Totals	4	4	382	7	8	8	- 1

GAME-WINNING GOALS: Maurcicio Cienfuegos 1, Cobi Jones 1, Sasha Victorine 1
GAME-WINNING ASSISTS: Ezra Hendrickson 1, Luis Hernandez 1, Cobi Jones 1, Peter Vagenas 1
PENALTY KICKS: Greg Vanney 1

INDIVIDUAL GOALKEEPING

POS	GOALKEEPER	GP	GS	MIN	GA	GAA	PG	PA	W	L	Т	SO
GK	Matt Reis	4	4	382	3	0.71	0	0	3	1	0	2
	Team totals	4	4	382	3	0.71	0	0	3	1	0	2

1999

POS	PLAYER	GP	GS	MIN	G	Α	С	E
FWD	Clint Mathis	1	1	90	2	0	0	0
MID	Danny Peña	2	2	155	1	0	0	- 1
DEF	Grge Vanney	2	2	180	1	- 1	0	0
DEF	Ezra Hendrickson	2	2	173	0	- 1	0	0
FWD	Roy Myers	2	2	168	0	- 1	0	0
DEF	Paul Caligiuri	1	- 1	90	0	0	0	0
MID	Mauricio Cienfuegos	2	2	151	0	0	0	- 1
MID	Simon Elliott	2	2	180	0	0	0	0
DEF	Joe Franchino	1	0	12	0	0	0	0
DEF	Robin Fraser	1	- 1	90	0	0	0	0
FWD	Seth George	1	0	20	0	0	0	0
FWD	Carlos Hermosillo	1	1	26	0	0	0	- 1
DEF	Daniel Hernandez	1	- 1	90	0	0	0	0
DEF	Zak Ibsen	1	0	7	0	0	0	0
DEF	Steve Jolley	2	2	160	0	0	1	0
MID	Cobi Jones	1	- 1	90	0	0	0	0
FWD	Marvin Quijano	1	0	11	0	0	0	0
GK	Matt Reis	2	2	180	0	0	0	0
	Totals	2	2	180	4	3	1	3

GAME-WINNING GOALS: Clint Mathis 1
GAME-WINNING ASSISTS: Greg Vanney 1
PENALTY KICKS: None

INDIVIDUAL GOALKEEPING

POS	GOALKEEPER	GP	GS	MIN	GA	GAA	PG	PA	W	L	т	SO
GK	Matt Reis	2	2	180	5	2.50	0	0	- 1	- 1	0	0
	Team totals	2	2	180	5	2.50	0	0	1	- 1	0	0



287

COMPETITIONS





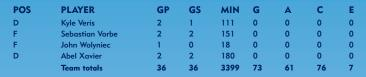
POS	PLAYER	GP	GS	MIN	G	A	С	E
F	Landon Donovan	10	6	753	6	5	0	0
F	Carlos Ruiz	8	7	596	6	3	3	0
F	Herculez Gomez	7	6	465	6	0	1	0
М	Simon Elliott	16	15	1480	4	5	3	0
М	Cobi Jones	24	18	1703	4	4	4	1
F	Alejandro Moreno	7	6	561	4	1	0	0
D	Chris Albright	15	12	1116	3	1	5	0
F	Alan Gordon	12	6	693	3	0	5	0
М	Sasha Victorine	14	13	1154	2	3	1	0
М	Mauricio Cienfuegos	18	14	1452	2	2	2	1
D	Greg Vanney	10	10	958	2	2	2	0
М	Quavas Kirk	6	4	351	2	1	0	0
D	Alexi Lalas	10	6	645	2	1	2	0
F	Santino Quaranta	4	3	275	2	1	1	0
М	Arturo Torres	4	2	251	2	1	0	0
F	Clint Mathis	3	3	261	2	0	0	0
F	Joseph Ngwenya	4	3	261	2	0	1	0
D	Ezra Hendrickson	13	13	1213	1	4	1	0
М	Peter Vagenas	25	21	1963	1	4	2	0
D	Omar Gonzalez	3	3	271	1	1	1	0
М	Juninho	4	1	139	1	1	0	0
М	Antonio Martinez	2	1	106	1	1	2	0
F	Marvin Quijano	3	2	162	1	1	1	0
F	Isaias Bardales Jr.	4	2	235	1	0	0	0
D	Paul Broome	2	2	135	1	0	1	0
D	Danny Califf	15	13	1269	1	0	4	0
F	Adam Cristman	2	1	97	1	0	1	0
F	Seth George	3	2	93	1	0	0	0
F	Nate Jaqua	2	2	154	1	0	1	0
M	Chris Klein	4	3	308	1	0	0	0
F	Mike Magee	2	1	136	1	0	1	0
D	Tyrone Marshall	12	10	915	1	0	0	0
M	Kyle Martino	4	3	244	1	0	0	0
M	Danny Peña	3	3	245 27	1	0	0	1
M D	Ivan Polic	4	0	390	1	0	0	1
	Craig Waibel							
F	Jovan Kirovski	8	7	570 99	0	2	0	0
M F	Chris Birchall Tristan Bowen	2	2	134	0	1	0	0
F	Brian Ching	2	2	180	0	1	0	0
F	Gavin Glinton	3	1	139	0	1	0	0
F	Luis Hernandez	2	2	202	0	i	1	0
M	Eddie Lewis	2	2	180	0	i	0	0
F	Roy Myers	2	2	168	0	i	0	0
M	Jesus Ochoa	3	2	225	0	i	0	0
D	Nathan Sturgis	3	3	330	0	i	1	0
М	Ely Allen	1	1	45	0	0	i	0
D	Chris Aloisi	i	i	90	0	0	0	0
F	Chad Barrett	i	i	83	0	0	0	0
F	Alex Bengard	3	0	32	0	0	0	0
D	Gregg Berhalter	3	3	254	0	0	1	0
F	Edson Buddle	2	2	136	0	0	0	0
D	Paul Caligiuri	6	3	283	0	0	0	0
М	Paolo Cardozo	2	2	154	0	0	1	0
D	Alex Cazumba	2	2	180	0	0	i	0

ALL-TIME U.S. OPEN CUP STATISTICS

POS	PLAYER	GP	GS	MIN	G	Α	С	E
D	Pablo Chinchilla	3	3	251	0	0	1	0
GK	Steve Cronin	4	4	390	0	0	0	0
F	Edaldo da Conceicao	1	0	7	0	0	0	0
D	A.J. DeLaGarza	5	5	480	0	0	0	0
D	Todd Dunivent	4	4	360	0	0	1	- 1
F	Michael Enfield	1	0	2	0	0	0	0
F	Robbie Findley	2	1	106	0	0	0	0
D	Joe Franchino	1	0	12	0	0	0	0
D	Sean Franklin	4	3	319	0	0	0	0
D	Robin Fraser	5	5	472	0	0	1	0
М	Adam Frye	7	6	568	0	0	3	0
М	Josh Gardner	3	1	137	0	0	0	0
F	Cornell Glen	1	1	39	0	0	0	0
М	Guillermo Gonzalez	1	0	11	0	0	0	0
М	Ned Grabavov	3	3	194	0	0	0	0
М	Kelly Gray	1	1	90	0	0	0	0
D	Ty Harden	3	3	300	0	0	1	0
М	Kevin Harmse	2	2	210	0	0	2	0
GK	Kevin Hartman	14	14	1326	0	0	0	0
F	Carlos Hermosillo	1	1	26	0	0	0	1
D	Daniel Hernandez	1	1	90	0	0	0	0
D	Zak Ibsen	4	1	91	0	0	0	0
D	Ugo Ihemelu	6	5	490	0	0	1	0
D	Ante Jazic	6	6	579	0	0	2	0
М	Hector Jimenez	1	0	15	0	0	0	0
D	Steve Jolley	2	2	160	0	0	1	0
F	Bryan Jordan	5	5	435	0	0	1	0
М	Brian Kelly	1	1	85	0	0	0	0
M	Dema Kovalenko	1	0	21	0	0	0	0
D	Leonardo	2	2	161	0	0	0	0
D	Ricky Lewis	2	2	190	0	0	1	0
F	Miguel Lopez	2	0	71	0	0	0	0
D	Yohance Marshall	1	1	120	0	0	1	0
м	Brandon McDonald	1	1	72	0	0	0	0
M	Stefani Mialioranzi	1	1	120	0	0	0	0
М	Brian Mullan	4	0	55	0	0	0	0
D	Hong Myung-Bo	2	1	135	0	0	2	1
М	Paulo Nagamura	6	5	476	0	0	3	0
M	Kyle Patterson	1	1	61	0	0	0	0
GK	Brian Perk	1	1	90	0	0	0	0
GK	Dan Popik	2	2	180	0	0	0	0
M	Mike Randolph	4	3	271	0	0	0	0
D	Guillermo Ramirez	3	2	223	0	0	2	0
GK	Matt Reis	10	10	933	0	0	0	0
D	Trov Roberts	6	4	423	0	0	0	0
D	Ian Russell	2	1	87	0	0	0	0
D	Jorge Salcedo	2	2	120	0	0	0	0
м	Marcelo Saragosa	1	1	90	0	0	0	0
GK	Josh Saunders	4	4	390	0	0	0	0
F	Israel Sesay	1	0	27	0	0	0	0
M	Michael Stephens	2	2	180	0	0	0	0
D	Ryan Suarez	4	2	144	0	0	0	0
D	Shavar Thomas	1	ī	90	0	0	0	0
М	Josh Tudela	3	i	137	0	0	0	0
D	Michael Umana	2	i	91	0	0	0	0
_		_				•	•	•







GAME-WINNING GOALS: Herculez Gomez 3, Mauricio Cienfuegos 2, Landon Donovan 2, Alexi Lalas 2, Alejandro Moreno 2, Danny Califf 1, Nate Jaqua 1, Cobi Jones 1, Quavas Kirk 1, Chris Klein 1, Mike Magee 1, Tyrone Marshall 1, Antonio Martinez 1, Kyle Martino 1, Clint Mathis 1, Marvin Quijano 1, Carlos Ruiz 1, Sasha Victorine 1

GAME-WINNING ASSISTS: Simon Elliott 3, Ezra Hendrickson 2, Cobi Jones 2, Carlos Ruiz 2, Peter Vagenas 2, Chris Albright 1, Tristan Bowen 1, Landon Donovan 1, Omar Gonzalez 1, Quavas Kirk 1, Jovan Kirovski 1, Santino Quaranta 1, Greg Vanney 1, Sasha Victorine 1

PENALTY KICKS GOALS: Simon Elliott 2, Landon Donovan 1, Carlos Ruiz 1, Greg Vanney 1

INDIVIDUAL GOALKEEPING

POS	GOALKEEPER	GP	GS	MIN	GA	GAA	W	L	т	SO
GK	Steve Cronin	5	5	480	5	0.94	3	2	0	1
GK	Matt Reis	10	10	933	10	0.96	8	2	0	4
GK	Brian Perk	1	1	90	1	1.00	1	0	0	0
GK	Dan Popik	2	2	180	2	1.00	1	-1	0	0
GK	Kevin Hartman	14	14	1326	15	1.02	10	3	-1	4
GK	Josh Saunders	4	4	390	5	1.15	1	2	-1	2
	Team totals	36	36	3399	38	1.01	24	10	2	11



In addition to playing regular season games and traditional tournaments such as the CONCACAF Champions League, SuperLiga and the Lamar Hunt U.S. Open Cup, the Galaxy also play friendlies in and out of season against teams from outside of MLS. Since 1996, the Galaxy have played in nearly 90 of these games, compiling a record of 38-23-27. In 2011, the Galaxy went 2-1-3 in international friendlies, playing to a 2-2 draw with Mexico's Club Tijuana before falling 4-3 on penalties in a preseason friendly San Diego while also going 0-1-1 against Real Madrid and Manchester City as part of the Herbalife World Football Challenge. Following the completion of the MLS season, the Galaxy embarked on a three-nation postseason tour, winning in Indonesia and the Philippines before playing to a 2-2 draw in Australia against the Melbourne Victory, beating them 4-3 on penalties.

1996

Sat., July 11 LA Galaxy 1 vs. El Salvador 1 (Pasadena, Calif.)
Sat., Aug. 14 LA Galaxy 1 vs. Necaxa (MEX) 1 (Pasadena, Calif.)
Sun., Oct. 27 LA Galaxy 2 vs. Deportivo Cali (COL) 3 (Pasadena, Calif.)

1997

Wed., May 21 LA Galaxy 1 vs. Aston Villa (ENG) 1 (Pasadena, Calif.)
Sun., July 6 LA Galaxy 0 vs. CD Guadalajara (MEX) 0 (Chicago, Ill.) (Galaxy win 4-2 on penalties)
Wed., Nov. 12 LA Galaxy 1 vs. Atlante (MEX) 1 (Pasadena, Calif.)

Sat., Nov. 15 LA Galaxy 0 vs. Atlas (MEX) 4 (Fresno, Calif.)

1998

DID NOT PLAY ANY INTERNATIONAL EXHIBITIONS

1999

Sun., Feb. 21
LA Galaxy 1 at Aguila (SLV) 1 (San Salvador, El Salvador)
Sun., Feb. 28
LA Galaxy 5 vs. Atlas (MEX) 1 (Bakersfield, Calif.)
Wed., March 3
LA Galaxy 1 at Atlas (MEX) 1 (Guadalajara, Mexico)
Fri., March 5
LA Galaxy 6 at Gallos de Jalisco (MEX) 0 (Guadalajara, Mexico)
Wed., Aug. 4
LA Galaxy 3 vs. CD Guadalajara (MEX) 1 (Pasadena, Calif.)
Thurs., Aug. 19
LA Galaxy 1 vs. Necaxa (MEX) 1 (Pasadena, Calif.)

2000

Wed., March 1
LA Galaxy 1 at Irapuato (MEX) 2 (Tabasco, Mexico)
Mon., March 6
LA Galaxy 2 at Cordoba All-Stars (ARG) 2 (Cordoba, Argentina)
Wed., March 8
LA Galaxy 2 at Tallares de Cordoba (ARG) 1 (Cordoba, Argentina)
Wed., April 26
LA Galaxy 1 vs. CD Guadalajara (MEX) 1 (Pasadena, Calif.)
Sun., Dec. 10
LA Galaxy 3 vs. Puebla (MEX) 2 (Los Angeles, Calif.)
Tues., Dec. 12
LA Galaxy 1 vs. Puebla (MEX) 0 (Fullerton, Calif.)

2001

Sun., Jan. 7

LA Galaxy 2 at Nacional de Tijuana (MEX) 1 (Tijuana, Mexico)
Wed., Feb. 21

LA Galaxy 3 at China PR 1 (CHN) (Yuxi, China)
Fri., Feb. 23

LA Galaxy 2 at Tokyo Verdy 1969 (JPN) 3 (Tokyo, Japan)
Sun., Feb. 25

LA Galaxy 1 at Urawa Red Diamonds (JPN) 2 (Urawa, Japan)
Tues., May 1

LA Galaxy 2 at CD Guadalajara (MEX) 1 (Mexico City, Mexico)
Tues., Aug. 7

LA Galaxy 2 vs. Necaxa (MEX) 2 (Sacramento, Calif.)

2002

Wed., Jan. 16 LA Galaxy 1 vs. Korean National Team (KOR) 0 (Pasadena, Calif.) Tues., Feb. 19 LA Galaxy 3 at Magallanes (CHI) 1 (Santiago, Chile) Thurs., Feb. 21 LA Galaxy 2 at Colo Colo (CHI) 2 (Santiago, Chile) Fri., Feb. 22 LA Galaxy 2 at Universidad de Chile (CHI) 0 (Santiago, Chile) Mon., Feb. 25 LA Galaxy 1 at Universidad Catolica (CHI) 0 (Santiago, Chile) Wed., Feb. 27 LA Galaxy 3 at San Felipe (CHI) 0 (San Felipe, Chile) Tues., Mar. 12 LA Galaxy 1 vs. Cruz Azul (MEX) 0 (Los Angeles, Calif.) Wed., May 29 LA Galaxy 3 vs. Aguila (SLV) 1 (Pasadena, Calif.) Wed., Nov. 6 LA Galaxy 1 vs. Club Santos Laguna (MEX) 1 (Houston, Texas)

2003

Wed., Feb. 12	LA Galaxy 2 vs. Shanghai Shenhua FC (CHN) 0 (Pasadena, Calif.)
Tues., Feb. 18	LA Galaxy 5 vs. Lyn Oslo FC (NOR) 0 (Cartagena, Spain)
Fri., Feb. 21	LA Galaxy 3 vs. Torpedo Moscow (RUS) 0 (Cartagena, Spain)
Mon., Feb. 24	LA Galaxy 0 vs. Odd Grenland (NOR) 1 (Cartagena, Spain)
Fri., Feb. 28	LA Galaxy 3 vs. Viking FK (NOR) 0 (Cartagena, Spain)
Wed., July 16	LA Galaxy 0 vs. Nacional (URU) 0 (Jeonju, South Korea)
Fri., July 18	LA Galaxy 0 vs. 1860 Munchen (GER) 0 (Daejeon, South Korea)
Sun., July 20	LA Galaxy 0 vs. PSV Eindhoven (NED) 4 (Suwon, South Korea)
Wed., Sept. 3	LA Galaxy 0 vs. China PR (CHN) 0 (Carson, Calif.)



COMPETITIONS

INTERNATIONAL EXHIBITIONS

2004

Wed., Feb. 25

Mon., Mar. 1

LA Galaxy 0 at AS Istres (FRA) 2 (Istres, France)

Mon., Mar. 1

LA Galaxy 2 at Sainte Raphael (FRA) 1 (Sainte-Raphael, France)

Wed., Mar. 3

LA Galaxy 1 at OCG Nice (FRA) 0 (Nice, France)

Tues., April 20

LA Galaxy 1 vs. Tecos UAG (MEX) 1 (Nashville, Tenn.)

Sat., June 12

LA Galaxy 1 vs. San Paulo (BRA) 1 (Carson, Calif.)

Fri., Dec. 3

LA Galaxy 4 vs. Necaxa (MEX) 1 (Carson, Calif.)

2005

Tues., Mar. 8

LA Galaxy 2 vs. CS Osasuna "B" (ESP) 1 (Pamplona, Spain)

Wed., Mar. 9

LA Galaxy 0 vs. CA Osasuna (ESP) 1 (Pamplona, Spain)

Thurs., Mar. 10

LA Galaxy 1 vs. Real Madrid "B" (ESP) 1 (Los Rozas, Spain)

LA Galaxy 0 vs. Yokohama F Marinos (JPN) 2 (Carson, Calif.)

Mon., July 18

LA Galaxy 0 vs. Real Madrid (ESP) 2 (Carson, Calif.)

Wed., Aug. 31

LA Galaxy 10 vs. Dandy Town Hornets (BER) 0 (Carson, Calif.)

5006

Thurs., Feb. 2 LA Galaxy 2 vs. Hammarby IF (SWE) 0 (Carson, Calif.)
Wed., Feb. 8 LA Galaxy 0 vs. Korean National Team (KOR) 3 (Carson, Calif.)
Thurs., March 9 LA Galaxy 4 vs. Cartaginés (CRC) 1 (San José, Costa Rica)
Wed., July 12 LA Galaxy 0 vs. Necoxa (MEX) 1 (Carson, Calif.)

Wed., July 19
LA Galaxy vs. Crystal Palace (ENG) (Richmond, Va.) (Match abandoned at halftime because of rain)
Wed., July 26
LA Galaxy 1 vs. Cruz Azul (MEX) 4 (Santa Barbara, Calif.)

2007

Fri., Feb. 23
LA Galaxy 4 at Bermuda National Team (BER) 0 (Hamilton, Bermuda)
Wed., May 23
LA Galaxy 0 vs. Rangers FC (SCO) 1 (Carson, Calif.)
Tues., July 17
LA Galaxy 0 vs. Tigres UANL (MEX) 3 (Carson, Calif.)
LA Galaxy 0 vs. Chelsea FC (ENG) 1 (Carson, Calif.)
Tues., Nov. 27
LA Galaxy 3 at Sydney FC (AUS) 5 (Sydney, Australia)
Sat., Dec. 1
LA Galaxy 4 at Wellington Phoenix (NZL) 1 (Wellington, New Zealand)

2008

Wed., Feb. 20
LA Galaxy 0 vs. Gamba Osaka (JPN) 1 (Honolulu, Hawaii)
Sat., Feb. 23
LA Galaxy 2 vs. Sydney FC (AUS) 1 (Honolulu, Hawaii)
Sat., Mar. 1
LA Galaxy 1 vs. FC Seoul (KOR) 1 (Seoul, South Korea) (Galaxy lose 2-1 on penalties)
Wed., Mar. 5
LA Galaxy 3 vs. Shanghai Hong Kong (CHN) 0 (Shanghai, China)
Sun., Mar. 9
LA Galaxy 2 vs. Hong Kong Union (HK) 2 (Hong Kong) (Galaxy lose 5-4 on penalties)
Sat., Dec. 6
LA Galaxy 3 vs. Oceania All-Stars 0 (Auckland, New Zealand)

2009

Wed., Feb. 18
LA Galaxy 2 vs. Oita Trinita (JPN) 0 (Carson, Calif.)
Sat., Feb. 21
LA Galaxy 1 vs. Suwon Samsung Bluewings (KOR) 1 (Carson, Calif.) (Galaxy Lose 4-2 on penalties)
Tues., June 9
LA Galaxy 1 vs. CS Herediano (CRC) 0 (Carson, Calif.)
LA Galaxy 2 vs. AC Milan (ITA) 2 (Carson Calif.)
Sat., Aug. 1
LA Galaxy 1 vs. FC Barcelona (ESP) 2 (Pasadena, Calif.)

2010

Wed., Mar. 10
Sun., Mar. 21
LA Galaxy 1 vs. Puntarenas FC (CRC) 0 (Fullerton, Calif.)
Sun., Mar. 21
LA Galaxy 0 vs. CD Aguila (SLV) 0 (Carson, Calif.)
Sun., May 23
LA Galaxy 1 vs. Boca Juniors (ARG) 0 (Carson, Calif.)
Sat., Aug. 7
LA Galaxy 2 vs. Real Madrid (ESP) 3 (Pasadena, Calif.)
Sat., Nov. 27
LA Galaxy 1 at Newcastle Jets (AUS) 2 (Newcastle, Australia)

2011

Wed., Mar. 2

LA Galaxy 2 vs. Club Tijuana (MEX) 2 (San Diego, Calif.)
(Galaxy Lose 4-3 on penalties)

Sat., July 16

LA Galaxy 1 vs. Real Madrid (ESP) 4 (Los Angeles, Calif.)

LA Galaxy 1 vs. Manchester City (ENG) 1 (Carson, Calif.)
(Galaxy Lose 7-6 on penalties)

Wed., Nov. 30

LA Galaxy 1 at Indonesia Selection (IDN) 0 (Jakarta, Indonesia)

Sat., Dec. 3

LA Galaxy 6 at Philippines National Team (PHI) 1 (Mania, Philippines)

LA Galaxy 2 at Melbourne Victory (AUS) 2 (Melbourne, Australia)
(Galaxy Win 4-3 on penalties)

Games against clubs from leagues played inside the U.S. (USL, PDL, etc.) or U.S. National Teams (U-18, U-20, etc.) are not included.









The LA Galaxy Academy is the official youth development program of the LA Galaxy. Officially launched in April 2007 with the goal of identifying and training the best young talent in the region and enabling people to achieve their life goals through the sport of soccer, the Academy features U-12, U-13, U-14, U-15, U-16 and U-18 teams under the tutelage of Chris Klein, who was named the Senior Director of the Galaxy Academy in December 2010.

The LA Galaxy Academy enables people to achieve their life goals through soccer. With the purpose of becoming the best soccer Academy in the United States, the Galaxy Academy U-16 and U-18 teams began play in the U.S. Soccer Development Academy, which features the top youth clubs from across the United States, in 2008.

The Galaxy U-16's reached the Development Academy Playoffs during their first season while the U-18's qualified for the post-season during the 2009/10 season, their second year of play. Last summer, the Galaxy U-16's once again reached the Academy Playoffs and were crowed U-16 National Champions for the first time ever after beating PA Classics 4-1 behind goals from Justin Dhillon, Drew Murphy and Willie Raygoza.

The Academy also annually competes in the Generation adidas Cup, winning the U-17 competition for the first time in 2011 while also competing at the U-15 level. That same year, the Galaxy also began playing in the Southern California Developmental Soccer League, fielding U-12, U-13, U-14 and U-15 teams.

The primary objective of the Galaxy Youth Academy is to identify and develop local players who can make an impact as professionals with the Galaxy and contribute to the winning traditions of Major League Soccer's most storied franchise. The club strives to inspire in all Academy players discipline, character, respect and excellence both on and off the field. These qualities will assist players in achieving their personal goals and produce players worthy of wearing the Galaxy uniform. In addition to the personal growth of each of our Academy players, successful Academy teams will enhance the Galaxy brand in the local youth soccer community further contributing to the growth of the club.

The LA Galaxy Youth Academy provides and ideal training environment for developing players and gives those players the tools to succeed in the game at the next level. Players registered for at least 12 months in the Galaxy's Academy become eligible to sign a professional contract with the club as a Homegrown Player, without entering the MLS SuperPordf.

Since the formation of the Academy, the Galaxy have signed three players, Tristan Bowen, the first player in MLD history to sign directly from an Academy, Jack McBean, who became the youngest player in club history ever to score a goal, and Jose Villarreal, who was signed by the club in December. All three of those players, as well as a number of other players such as Justin Dhillon, Willie Raygoza, Mario Rodriguez, Jaime Villarreal and Riley Wolfe have received call-ups to various U.S. Youth National Teams since joining the Academy.

At all levels, Galaxy Academy teams train a minimum of three days a week in addition to their schedule of games. Additionally, the Academy is fully funded by the club, meaning that there are no costs involved for players, who receive expert coaching to go along with professional level equipment and training facilities.

To learn more about the Galaxy Academy, please visit www.lagalaxy.com/academy.



Eddie Soto

Head Coach U-18's

An Assistant Coach at UCLA with more than 10 years of college coaching experience, Eddie Soto is in his third season as the Galaxy Academy's U-18 Head Coach. A native of Long Beach, Calif., Soto has spent the last seven years as an Assistant Coach for the Bruins, helping them reach the 2005 College Cup Final in his first year with the program. In 2011, the Bruins reached the College Cup Semifinals before falling on penalties to eventual champion North Carolina.

The second leading scorer in the history of Cal State Fullerton, Soto was a two-time All-American for the Titans. He scored 38 goals in his three years of college soccer, including a school record 18 as a senior in 1994. He helped Fullerton reach the NCAA Tournament quarterfinals that year, one year after leading them to the College Cup Semifinals for the first time in school history.

He began his college coaching career as an Assistant Coach for the women's soccer team at Long Beach City College in 1997, before returning to his alma mater as an assistant coach in 2001. Soto also spent time as an assistant coach for the women's soccer team at Long Beach State before joining Jorge Salcedo's staff at UCLA in 2006.

An assistant for the Galaxy Academy U-16's in 2009 before becoming the U-18 head coach in 2010, Soto was drafted by the MetroStars in the 1996 MLS Inaugural Player Draft and was then taken by San Jose in the 1998 MLS Supplemental Draft. He also played for the L.A. Salsa and Orange County Zodiac of the USISL.



Kenny Arena

Head Coach U-16's

A former MLS player and an Assistant Coach for the UCLA men's soccer team, Kenny Arena is in his fourth season as the Galaxy Academy's U-16 Head Coach. A native of Charlottesville, Va., Arena played at the University of Virginia before being selected by the MetroStars in the Fourth Round of the 2003 MLS SuperDraft. He spent two years with the MetroStars before joining D.C. United for the 2005 season.

He moved to the coaching realm in 2006 as a volunteer coach with the University of Virginia before being hired at George Mason University in 2007. After one season with the Patriots, Arena joined Jorge Salcedo's staff at UCLA, helping the Bruins win the Pac-10 title in 2008 and 2009, and reach the NCAA Tournament in each of his four years with the program, including a College Cup Semifinal berth in 2011.

A former member of the U.S. Youth National Team setup, Arena, who is the son of Galaxy General Manager and Head Coach Bruce Arena, played for his country at the 2001 World Youth Championships. scoring one goal at the tournament.



Craig Harrington

Head Coach U-14's and U-15's

A former youth player at Swindon Town and Oxford United, Craig Harrington is in his second year with the Galaxy Academy after being hired in January 2011 as an Academy Coach and Administrator. In this role, Harrington assists Galaxy Academy Senior Director Chris Klein in the development and growth of all of the Galaxy Academy programs.

Prior to joining the Galaxy, the Carterton, England native had spent the previous six years helping to develop some of the top young players in Southern California as the Director of Coaching at the Newport Mesa Soccer Club and the Technical Director at the Tustin Premier Soccer Club. Additionally, Harrington spent the past two years as an Assistant Coach with the Santiago Community College men's soccer team.

A graduate of the University of Kent in England where he played three years for the school's soccer team, Harrington holds a USSF "A" coaching license.







Billy Bizzaro

Head Coach U-13's

A leader amongst coaches and administrators in the local youth soccer landscape, Billy Bizzaro is in his second season with the Galaxy Academy, serving as the program's U-13 head coach. He achieved a successful playing career in high school and college, starring at Ayala High School and then on to Cal State Dominguez Hills. During his four years at Ayala, Bizzaro was selected as a first team all league selection three times. After graduating he continued his playing career at Cal State Dominguez Hills from 1995 to 1998. After wrapping up his collegiate soccer career, Bizzaro became the Director of Coaching for the Stampede Soccer Club in 2000, growing the club from two teams to more than forty by 2006.

After transforming and growing the Stampede Soccer Club, Bizzaro became Director of Legends FC, where he spent three years directing a club with Gold and Premier level teams of every age. In 2010, as Youth Director of the Cosmos Academy West, Bizzaro pushed the academy to the #3 ranked academy in the nation and also coached both the U-11 and U-13 teams.

In addition to having coached several successful squads, Bizzaro has held soccer clinics for children in Germany, Turkey, Norway, and England.



Sal Diaz

Head Coach U-12's

A star at Harbor City Junior College, Sal Diaz is in his second year serving as the head coach of the Galaxy's Under-12 team. Diaz, who previously served as an assistant coach with the Academy's U-18's and U-20's, holds a USSF "C" coaching license.

A native of Harbor City, Calif., Diaz was a star at Banning High School in Wilmington before making his way to Harbor City Junior College. In two years there, he became the school's all-time leader in goals and assists, while also earning a pair of South Coast Conference Player of the Year awards. He spent his final two years of college eligibility playing at Loyola Marymount University, helping the team reach the NCAA Tournament twice while scoring three goals and adding five assists. In addition to coaching with the Galaxy Academy, Diaz has served as an assistant coach with Harbor City Junior College, as well as the head coach at the Chadwick School and as a coach with the Palos Verdes Soccer Club.



296

Ruben Messina

Goalkeepers Coach

A native of Rosario, Argentina Ruben Messina is in his second year as the goalkeeper coach for the Galaxy Academy. He came to the United States in 1980 and began playing in the Los Angeles Great League for the United States Yugoslavian team. Messina was part of various state and national championship teams such as Atletico Latino, Maccabi, and Atletico Guadalajara.

After retiring as a player, Messina began coaching at the Batata Soccer Academy and later served for five years as director of coaches and founder of player development program for the Lancaster Rattlers Soccer Club.

He has also worked with a number of other local clubs, serving as a coach or director with AV Heat, AVSC Ambush, AV United, Magic FC, AC Milan, LAFC Chelsea, LA Premiere, and the New York Cosmos Academy, as well as the Nino Piazzi Academia International in Argentina.



No.	Player	Pos.	Year of Birth	Hometown
1	Juan Cervantes	GK	1994	Gardena, Calif.
2	Abel Leon	M	1994	Buena Park, Calif.
4	Oscar Sorto	D	1993	Los Angeles, Calif.
5	Jeffrey Payeras	D	1993	Hawthorne, Calif.
7	Jack McBean (HGP)	F	1994	Newport Beach, Calif.
8	Pedro Lugo	M	1993	Carson, Calif.
9	Raul Mendiola	M	1994	San Bernardino, Calif.
10	Jose Villarreal (HGP)	F	1993	Inglewood, Calif.
11	Peter Velasquez	F	1994	Wilmington, Calif.
12	Michael Bautista	D	1993	Norwalk, Calif.
15	Kebe Mamadou	D	1994	Abidjan, Ivory Coast
19	Javan Torre	D	1993	Santa Monica, Calif.
20	Mario Rodriguez	F	1994	North Hollywood, Calif.
28	Grady Howe	М	1994	Newport Beach, Calif.
29	Drew Murphy	M	1994	Palos Verdes, Calif.
31	Nathan Smith	D	1994	Clovis, Calif.
32	Ludwing Vargas	D	1994	Los Angeles, Calif.
34	Irvin Parra	F	1993	Inglewood, Calif.
35	Jose Rivera	M	1993	Torrance, Calif.
37	Sagar Jambsaria	D	1994	San Clemente, Calif.
38	Josh McNeely	GK	1994	Calabasas, Calif.
42	Michael Bautista	М	1993	Norwalk, Calif.
50	Chris Antunez	D	1994	Perris, Calif.
53	Sebastian Velasquez	F	1994	Los Angeles, Calif.
77	Matt Tilley	D	1994	Lichfield, England

Head Coach: Eddie Soto Assistant Coach: Gordon Kljestan Goalkeepers Coach: Ruben Messina Athletic Trainer: Natasha Darber Academy Senior Director: Chris Klein Academy Coordinator: Bre Tosti HGP - Homegrown Player on the Galaxy MLS Roster









No.	Player	Pos.	Year of Birth	Hometown
3	Kevin Labastida	F	1995	Riverside, Calif.
4	Rolando Munoz			
6	Juan Arellano	М	1995	Hawthorne, Calif.
9	Ozzie Yanez	F	1995	Lancaster, Calif.
14	Mario Ortiz-Flores	M	1995	Los Angeles, Calif.
18	Jaime Villarreal	F	1995	Inglewood, Calif.
21	Grayson Cornwell	GK	1995	Mission Viejo, Calif.
22	Nathan Castillo	D	1996	Downey, Calif.
23	Bryan Guzman	M	1995	San Bernardino, Calif.
24	Chris Constantini	D	1996	Torrance, Calif.
25	Alejandro Vergara	M	1997	Carson, Calif.
27	Daniil Slepukhin	GK	1995	Torrance, Calif.
31	Jose Mora	D	1995	Norwalk, Calif.
33	Joseph Barakat	F	1996	Torrance, Calif.
34	Ivan Vasquez	D	1995	Fullerton, Calif.
35	Axel Mendez	M	1996	Montebello, Calif.
36	Manuel Padilla	D	1996	Los Angeles, Calif.
40	Justin Dhillon	F	1995	Rancho Santa Margarita, Calif.
43	Justin Schottenhammer	D	1996	Manhattan Beach, Calif.
44	Douglas Perez	M	1995	Los Angeles, Calif.
45	Willie Raygoza	M	1995	El Monte, Calif.
46	Vincent Henry Reyes	D	1995	West Covina, Calif.
59	Matthew Perez	F	1995	Corona, Calif.
60	Angel Josue Espana	F	1996	Baldwin Park, Calif.
64	Juan Lopez	GK	1996	Lancaster, Calif.
65	Steven Marsella	GK	1996	Torrance, Calif.
76	Steve Ortiz	D	1995	Southgate, Calif.
78	Steve Martinez	F	1996	Los Angeles, Calif.
88	Martin Arrieta			
	Juan Reyna			
	Aaron Lombardi			

Head Coach: Kenny Arena Assistant Coach: Alex Yi Goalkeepers Coach: Ruben Messina Athletic Trainer: Natasha Darber Academy Senior Director: Chris Klein



No.	Player	Pos.	Year of Birth	Hometown				
1	Michael Suchy	GK	1997	Aliso Vejo, Calif.				
4	Rolando Munoz	М	1996	Rancho Cucamonga, Calif.				
7	Adrian Vera	F	1997	Norwalk, Calif.				
12	Jeffery Urizar	GK	1997					
13	Mark Slepukhin	М	1997	Torrance, Calif.				
16	Hector Rojo	D	1997	Paramount, Calif.				
17	Colin Hossum	F	1997	Los Angeles, Calif.				
19	B.J. O'Hara	D	1997	Riverside, Calif.				
20	Christian Onalfo	D	1997	Manhattan Beach, Calif.				
21	Juan Reyna	D	1996	Downey, Calif.				
25	Alejandro Vergara Jr.	F	1997	Long Beach, Calif.				
51	Milano Sanchez-Johnson	М	1996	Los Angeles, Calif.				
62	Mason Shortland	М	1997	Torrance, Calif.				
75	Michael Lopez	D	1997	Cypress, Calif.				

Head Coach: Craig Harrington Assistant Coach: Gordon Kljestan Goalkeepers Coach: Ruben Messina Athletic Trainer: Natasha Darber **Academy Senior Director: Chris Klein**





U-14 LA GALAXY ACADEMY ROSTER

No.	Player	Pos.	Hometown	
1	Abraham Romero	GK	1998	
2	Tyler Sady Kennedy	D	1998	Ladera Ranch, Calif.
3	Troy Paulsson	D	1997	Manhattan Beach, Calif.
4	Connor Ryan	M	1997	Santa Ana, Calif.
6	Sean Fabian	D	1998	Redondo Beach, Calif.
7	Kouske Ide	F	1998	Irvine, Calif.
8	Fernando Robledo	M	1997	Torrance, Calif.
9	Dylan Bielanski	F	1997	Castaic, Calif.
11	Cesar Farias Barbosa	F	1997	Wilmington, Calif.
12	Hunter Ashworth	M	1998	Laguna Beach, Calif.
13	Michael Cushing	M	1998	Orange, Calif.
16	Asa Silverman	M	1997	South Pasadena, Calif.
18	Pierce Ashworth	GK	1998	Laguna Beach, Calif.
21	Sergio Rodriguez	F	1997	Lawndale, Calif.
Head C	Coach: Craig Harrington			

13	Michael Cushing	M	- 1
16	Asa Silverman	M	- 1
18	Pierce Ashworth	GK	- 1
21	Sergio Rodriguez	F	1
Head (Coach: Craig Harrington		
Assista	ınt Coach: Gordon Kljestan		
Goalke	epers Coach: Ruben Messi	na	
Athleti	c Trainer: Natasha Darber		
Acade	my Senior Director: Chris K	(lein	



No.	Player	Pos.	Year of Birth	Hometown
1	Angel Villela	GK	1998	Moreno Valley, Calif.
2	Keden Loversky	D	1999	Manhattan Beach, Calif.
3	Jorge Cardona	D	1999	Whittier, Calif.
4	Ian Lonergan	М	1999	Manhattan Beach, Calif.
5	Ateno Ajeakwa		1999	Gardena, Calif.
6	Kevin Moran	М	1998	South Gate, Calif.
7	Darren Tahbaz	F	1998	Rancho Palos Verdes, Calif.
8	Juan Reyes	М	1998	Lynwood, Calif.
9	Jesus Nunez	M/F	1999	Anaheim, Calif.
10	Rahpa Diogo	M/F	1999	Culver City, Calif.
11	Christian Perez	M/F	1999	Paramount, Calif.
12	Alan Carillo	GK	1998	La Mirada, Calif.
13	David Petersen	D	1999	La Mirada, Calif.
14	Salvador Segura	F	1999	Bell Gardens, Calif.
15	Francisco Carranza	D/M	1998	South Gate, Calif.
16	Jackson Basil	M	1999	El Segundo, Calif.
17	Jesus Magellon	F	1998	Downey, Calif.
23	Brooklyn Beckham	М	1999	Beverly Hills, Calif.

Head Coach: Billy Bizarro Technical Coach: Mauricio Cienfuegos Goalkeepers Coach: Ruben Messina Athletic Trainer: Natasha Darber Academy Senior Director: Chris Klein







No.	Player	Pos.	Year of Birth	Hometown
1	Alain Hernandez	GK	1999	Downey, Calif.
2	Brecc Evans	D	1999	Culver City, Calif.
3	Christopher Braybrooke	D	1999	Hermosa Beach, Calif.
4	Jake Milch	F	1999	Palos Verdes Peninsula, Calif.
5	Tony Arredondo	D	1999	Pomona, Calif.
6	Lucas Holopainen	М	1999	San Gabriel, Calif.
8	Jacob Muchnick	М	2000	Newport Beach, Calif.
9	Nicholas Braybrooke	D	1999	Hermosa Beach, Calif.
10	Arturo Vasquez	F	2000	Mira Loma, Calif.
11	Sergio Flores	D	2000	Lakewood, Calif.
12	Fabian Diaz	М	1999	Montebello, Calif.
13	Jordan Aldama	GK	1999	Torrance, Calif.
14	Daguan Dawkins	F	1999	Inglewood, Calif.
15	Wolfgang Prentice	F	2000	Redondo Beach, Calif.
16	Taiga Fukuyama	D	1999	San Pedro, Calif.
17	Lucas Rosales	F	1999	Thermal, Calif.
18	Owen Zaldivar	M	2001	Lawndale, Calif.
21	Tristan Trager	F	1999	San Clemente, Calif.

Head Coach: Sal Diaz
Technical Coach: Mauricio Cienfuegos
Goalkeepers Coach: Ruben Messina
Athletic Trainer: Natasha Darber
Academy Senior Director: Chris Klein







MAJOR LEAGUE SOCCER/ SOCCER UNITED MARKETING

420 Fifth Avenue, 7th Floor New York, New York 10018 Phone: (212) 450-1200 Fax: (212) 450-1300 www.MLSsoccer.com



COMMISIONER'S OFFICE

President, MLS: Mark Abbott
President, SUM: Kathy Carter
Chief Financial Officer: Sean Prendergast
Interim Chief Marketing Officer: Howard Handler
Executive Vice President, MLS: JoAnn Neale
Executive Assistant to the Commissioner: Erin Grady
Executive Assistant, MLS: Ashley Geveda
Executive Assistant, SUM: Monique Beau
Special Assistant to the Office of the Commissioner,
Legal Counsel: Brett Lashbrook

BROADCASTING

Vice President, Broadcasting: Larry Tiscornia Manager, Broadcasting: Johanna Rojas

BUSINESS DEVELOPMENT

Senior Director, Business Development: Mark Foxton
Senior Director, Club Development & Special Projects:
Dave Mosca

Account Executive, Business Development: Luis Rodriguez
Account Executive, Business Development: Vicki Lopez
Sales Planner: Nye Sleeper

CLUB SERVICES & NATIONAL SALES CENTER

Vice President, Club Services: Brad Pursel
Vice President, Club Services: Bryant Pfeiffer
Vice President, Club Services: Declan Bolger
Director, National Sales Center: Brett Zalaski
Senior Manager, National Sales Center: Jeff Berryhill
Coordinator, Club Services: lan Campbell

COMMUNICATIONS

304

Executive Vice President, Communications:
Dan Courtemanche
Senior Director. International Communications:

Senior Director, International Communications: Marisabel Muñoz

Director, Communications: Will Kuhns
Director, Corporate Communications: Sean Dennison
Manager. Communications: Lauren Brophy

Coordinator, Communications: Susan Marschall
Coordinator, International Communications: Irene Gutierrez

Consultant, International Communications: Gabriel Gabor Executive Assistant: Natalia Campos

Consultant, Communications: Rick Lawes

COMPETITION, PLAYER RELATIONS AND DEVELOPMENT

Executive Vice President, Player Relations and Competition:

Vice President, Player Relations and Competition:

Director, Player Relations and Competition: Tim Bezbachenko

Director, Player Relations and Competition: Ali Curtis Director, Player Relations and Competition: Jessica Minetti

Coordinator, Player Relations & Competition:
Meahan Cameron

Consultant, Player Relations & Competition: Jose Galvan

COMPETITION, TECHNICAL AND GAME OPERATIONS

Executive Vice President, Competition, Technical and Game Operations: Nelson Rodriguez Senior Director, Supporter Relations & Security: Evan Dabby Director, Player Programs: Alfonso Mondelo Technical Director: Jeff Agoos

Manager, Operations: Brent Delgado
Coordinator, Operations: Christoph Schoenbeck

...., .., .., ...,

CONSUMER PRODUCTS

Senior Vice President, Consumer Products: Maribeth Towers Vice President, Consumer Products: Stuart Crystal Retail Manager: Andrew Chek Coordinator, Consumer Products: Tanya Rojas

DIGITAL STRATEGY & SALES

Vice President, MLS Digital Properties: Eric Krasnoo General Manager, MLS Digital: Chris Schlosser Director, Digital Sales: Derek Gamble Account Executive, SUM Digital Properties: Sean Greene Account Executive, SUM Digital Properties: Ernie Burrell Account Executive, SUM Digital Properties (Chicago): David Salinas Senior Sales Planner: Katie Leinen Sales Planner: Peter Amador

Consultant, Digital Strategy: Juan Carlos Delgado

FINANCE

Director, Payroll & Tax: Walter Konopka
Senior Director, Finance: Josh Neier
Manager, Accounting: Yesenia Martinez
Manager, Finance: Evan Burns
Staff Accountant: Edwin Fernandez
Coordinator, Accounts Payable: Camille Carillo
Coordinator, Accounting: Matthew Williams
Staff Accountant: David Scholl
Financial Analyst: Meredith Krill
Senior Accountant: Oscar Oriondo



MAJOR LEAGUE SOCCER/ SOCCER UNITED MARKETING

420 Fifth Avenue, 7th Floor New York, New York 10018 Phone: (212) 450-1200 Fax: (212) 450-1300 www.MLSsoccer.com



HUMAN RESOURCES & ADMINISTRATION

Senior Director, Human Resources & Administration:
Susie DeFrancis

Manager, Human Resources & Administration:
Donna Martinez

Manager, Benefits: Yanick Sohan Manager, Benefits: Jennifer Tunis Office Administrator: Georgia Crosby Receptionist: Catherine Irick

INFORMATION TECHNOLOGY

Vice President, Information Technology: John Sullivan Director, Information Technology: Phil Pirri Coordinator, Information Technology: Chris Mahedo

INTERNATIONAL BUSINESS

Senior Director, SUM International: Orlando Conguta Senior Director, International Business: Marco Liceaga Senior Director, International Business: Court Jeske Operations Coordinator, SUM International: Art Castro

LEGAL

Senior Vice President and General Counsel:
William Z. Ordower
Senior Legal Counsel: Dimitrios Efstathiou
Legal Counsel: Giselle Torres
Legal Counsel: Olivier Manigat
Administrator, Legal: Jasmin Rivera

MARKETING & COMMUNITY RELATIONS

Manager, Marketing: Charlie Shin Senior Director, Community Relations: Jan Greenberg Creative Director: Thibault Chevillard Traffic Coordinator: Michele DeMaria Graphic Designer: Brian Keyrouze Graphic Designer: Alex Payne

MLSsoccer.com and FutbolMLS.com

Editor-in-Chief, MLSsoccer.com: Greg Lalas Managing Editor: Jonah Freedman Editor. FutbolMLS.com: Kristel Valencia

Senior Editor: Nick Firchau
Senior Editor: Simon Borg

Editor: Matt Doyle Editor: David Agrell

Associate Editor, FutbolMLS.com: Edgar Acero

New Media Editor: Fidencio Enriquez

Director, Video Content, MLS Digital: Jason Saghini

Digital Content Manager: Shawn Francis

Editor: Carlos Rodriguez
Lead Producer: Scott Riddell

Multimedia Coordinator/Editor for Broadcasting:

Producer/Editor: Jon Bettin
Production Assistant: Nate Loucks

Director, Product Development and Club Services,

MLS Digital: Chris Bettin

Manager, Digital Club Services, MLS Digital: Judy Concha Senior Developer, MLS Digital: Hans Gutknecht Digital Business Analyst: Turchese d'Andrea

PARTNERSHIP MARKETING

Senior Vice President, Global Sponsorships: David Wright Senior Director, Partnership Marketing: Russell Sargeant Senior Director, Partnership Marketing: Camilo Durana Director, Marketing Operations, Partnership Marketing: Craia McCarthy

Manager, Partnership Marketing: Jose Luis De Los Arcos Manager, Partnership Marketing: Anne Grahame Manager, Partnership Marketing: Ixzchel Salgado Manager, Partnership Marketing: Lina Staropoli Manager, Partnership Marketing: Danny Urquia Account Executive, Fan Development: Jesse Perl Coordinator, Partnership Marketing: Brendan Fitzgerald

SPECIAL EVENTS

Vice President, Special Events: Jen Maurillo Director, Special Events: Lindsay Nevins Manager, Special Events: Alexandra Rieben

Coordinator, Partnership Marketing: Nan Moses











2011 MLS STANDINGS & LEADERS

				OV	OVERALL					HOME					ROAD				
EASTERN	GP	W	L	т	PTS	GF	GA	GD	W	L	т	GF	GA	W	L	т	GF	GA	
Sporting KC	34	13	9	12	51	50	40	10	9	2	6	29	16	4	7	6	21	24	
Houston	34	12	9	13	49	45	41	4	10	3	4	32	20	2	6	9	13	21	
Philadelphia	34	11	8	15	48	44	36	8	7	1	9	24	18	4	7	6	20	18	
Columbus	34	13	13	8	47	43	44	-1	9	3	5	27	18	4	10	3	16	26	
New York	34	10	8	16	46	50	44	6	8	3	6	29	17	2	5	10	21	27	
Chicago	34	9	9	16	43	46	45	1	6	3	8	24	19	3	6	8	22	26	
D.C. United	34	9	13	12	39	49	52	-3	4	5	8	28	27	5	8	4	21	25	
Toronto FC	34	6	13	15	33	36	59	-23	5	4	8	18	21	1	9	7	18	38	
New England	34	5	16	13	28	38	58	-20	4	7	6	17	24	1	9	7	21	34	
WESTERN	GP	W	L	т	PTS	GF	GA	GD	W	L	т	GF	GA	W	L	т	GF	GA	
LA Galaxy	34	19	5	10	67	48	28	20	12	0	5	28	8	7	5	5	20	20	
Seattle	34	18	7	9	63	56	37	19	9	4	4	32	20	9	3	5	24	17	
Real Salt Lake	34	15	11	8	53	44	36	8	10	3	4	29	15	5	8	4	15	21	
FC Dallas	34	15	12	7	52	42	39	3	9	5	3	20	11	6	7	4	22	28	
Colorado	34	12	9	13	49	44	41	3	6	2	9	25	16	6	7	4	19	25	
Portland	34	11	14	9	42	40	48	-8	9	5	3	30	22	2	9	6	10	26	
San Jose	34	8	12	14	38	40	45	-5	5	4	8	24	19	3	8	6	16	26	
Chivas USA	34	8	14	12	36	41	43	-2	5	7	5	19	17	3	7	7	22	26	
Vancouver	34	6	18	10	28	35	55	-20	6	6	5	24	24	0	12	5	11	31	

BUDWEISER GOLDEN BOOT

	TEAM	GP	GOALS
Dwayne De Rosario	DC*	33	16
Chris Wondolowski	SJ	30	16
Thierry Henry	NY	26	14
Andres Mendoza	CLB	29	13
Camilo	VAN	32	12
Landon Donovan	LA	23	12
Fredy Montero	SEA	30	12
Dominic Oduro	CHI*	34	12
Charlie Davies	DC	26	11
Sebastien Le Toux	PHI	34	11
Alvaro Saborio	RSL	23	11
Brek Shea	DAL	31	11
A	SSISTS		
A	ASSISTS TEAM	GP	ASTS
Brad Davis		GP 34	ASTS 16
Ī	TEAM	-	
Brad Davis	TEAM HOU	34	16
Brad Davis David Beckham	TEAM HOU LA	34 26	16 15
Brad Davis David Beckham Mauro Rosales	TEAM HOU LA SEA	34 26 26	16 15 13
Brad Davis David Beckham Mauro Rosales Dwayne De Rosario	TEAM HOU LA SEA DC*	34 26 26 33	16 15 13
Brad Davis David Beckham Mauro Rosales Dwayne De Rosario Kyle Beckerman	TEAM HOU LA SEA DC* RSL	34 26 26 33 29	16 15 13 12
Brad Davis David Beckham Mauro Rosales Dwayne De Rosario Kyle Beckerman Davide Chiumiento	TEAM HOU LA SEA DC* RSL VAN	34 26 26 33 29 26	16 15 13 12 9
Brad Davis David Beckham Mauro Rosales Dwayne De Rosario Kyle Beckerman Davide Chiumiento Sebastien Le Toux	TEAM HOU LA SEA DC* RSL VAN PHI	34 26 26 33 29 26 34	16 15 13 12 9

GOALKEEPING LEADERS

	TEAM	GP	MIN	SHTS	SVS	GA	GAA	W-L-T	SHO
Donovan Ricketts	LA	15	1284	52	41	11	0.77	7-3-4	7
Josh Saunders	LA	19	1639	72	55	17	0.93	12-2-4	8
Faryd Mondragon	PHI	27	2385	77	49	28	1.06	8-8-11	7
Kevin Hartman	DAL	33	2970	120	85	35	1.06	15-11-7	13
Kasey Keller	SEA	34	3060	147	110	37	1.09	18-7-9	9
Nick Rimando	RSL	33	2970	131	95	36	1.09	14-11-8	13
Bouna Coundoul	NY	12	1035	50	37	13	1.13	3-2-6	3
Jimmy Nielsen	KC	31	2767	114	79	35	1.14	12-8-11	7
Tally Hall	HOU	34	3060	140	99	41	1.21	12-9-13	6
Matt Pickens	COL	34	3060	118	77	41	1.21	12-9-13	8
Dan Kennedy	CHV	32	2880	139	100	39	1.22	8-12-12	9
Troy Perkins	POR	29	2610	129	91	38	1.31	9-12-8	9
Sean Johnson	CHI	28	2520	113	76	37	1.32	9-7-12	7
Jon Busch	SJ	33	2970	158	114	44	1.33	7-12-14	7
Frank Rost	NY	11	945	40	26	14	1.33	4-4-3	5
William Hesmer	CLB	32	2880	136	92	44	1.38	11-13-8	8
Bill Hamid	DC	28	2392	114	77	37	1.39	7-9-10	7
Greg Sutton	NY	10	900	45	30	15	1.50	3-2-5	2
Matt Reis	NE	27	2430	154	111	43	1.59	5-12-10	5
Joe Cannon	VAN	20	1800	98	66	32	1.60	4-12-4	3
Jay Nolly	VAN	14	1260	62	39	23	1.64	2-6-6	2
Stefan Frei	TOR	27	2406	155	106	49	1.83	3-12-11	6

Minimum: 900 minutes played

TEAM ATTENDANCE REPORT

		HOME GAN	AES		ROAD GAM	AES
	DATES	TOTAL	AVERAGE	DATES	TOTAL	AVERAGE
Chicago Fire	17	242,648	14,273	17	317,700	18,688
Chivas USA	17	252,102	14,830	17	296,834	17,461
Colorado Rapids	17	252,248	14,838	17	283,265	16,663
Columbus Crew	17	207,147	12,185	17	320,004	18,824
FC Dallas	17	218,636	12,861	17	296,664	17,451
D.C. United	17	258,332	15,196	17	289,166	17,010
Houston Dynamo	17	300,796	17,694	17	273,964	16,116
Sporting Kansas City	17	302,776	17,810	17	288,433	16,967
LA Galaxy	17	396,693	23,335	17	386,251	22,721
New England Revolution	17	224,770	13,222	17	300,146	17,656
New York Red Bulls	17	335,740	19,749	17	368,480	21,675
Philadelphia Union	17	310,401	18,259	17	304,167	17,892
Portland Timbers	17	320,051	18,827	17	296,340	17,432
Real Salt Lake	17	299,047	17,591	17	292,465	17,204
San Jose Earthquakes	17	201,587	11,858	17	322,679	18,981
Seattle Sounders FC	17	654,431	38,496	17	286,725	16,866
Toronto FC	17	344,535	20,267	17	271,642	15,979
Vancouver Whitecaps FC	17	346,909	20,406	17	273,924	16,113
MLS Totals	306	5,468,849	17,872	306	5,468,849	17,872











The 19 MLS teams are divided into two conferences:

Eastern Conference – Chicago Fire, Columbus Crew, D.C. United, Houston Dynamo, Sporting Kansas City, Montreal Impact, New England Revolution, New York Red Bulls, Philadelphia Union, Toronto FC.

Western Conference — Chivas USA, Colorado Rapids, FC Dallas, LA Galaxy, Portland Timbers, Real Salt Lake, San Jose Earthquakes, Seattle Sounders FC, Vancouver Whitecaps FC.

SCHEDULE:

Each team plays a 34-game regular season schedule; 17 home games, 17 away games. Western Conference – 24 in-conference + 10 out-of-conference games:

- Western Conference teams will play each West opponent three times (24 games):
- o West teams will play four conference opponents twice at home and once away
- o They will play the other four conference opponents once at home and twice away.
- o The home and away games will be reversed in 2013.
- Western Conference teams will play each East opponent once each (10 games):
- o Five of these will be at home and five will be away.
- o The East opponents each team faces at home and away will be reversed in 2013.

Eastern Conference – 25 in-conference + 9 out-of-conference games:

- Eastern Conference teams will play 25 games against other East teams:
 - o East teams will play seven conference opponents three times each (21 games) and
 - o Two conference opponents twice each (four games).
- Eastern Conference teams will play each West opponent once each (9 games):
 - o Some will play four at home and five away while others will play five at home and four away.

The West opponents each team faces at home and away will be reversed in 2013.

POINT SYSTEM:

Teams will receive three points for a win, one point for a tie and zero points for a loss.

REFEREES

All referees in MLS are either USSF (United States Soccer Federation) or CSA (Canadian Soccer Association) National Referees.

All MLS games played in the US will be assigned by USSF and all games played in Canada will be assigned by CSA.

GAME CLOCK:

The official game time for all Major League Soccer games will be managed on the field by the referee. If necessary, the referee may also allot extra time (a.k.a. "stoppage time") at the end of each period (first half, second half, and if applicable, first overtime period and second overtime period during playoff matches) to allow for injuries, time-wasting or other disturbances.

The stadium clock will display the time from 0:00 to 45:00 and from 45:00 to 90:00 (plus stoppage time where applicable in each half). For statistical purposes, the minutes for goals, substitutions, yellow cards, etc., will be listed from the first minute until the 90th minute. A goal scored at 15 minutes 10 seconds will be listed as having been scored in the 16th minute. Events occurring during stoppage time will follow the international norm by being demarcated with a "+" sign and the extra minutes. For example, a goal scored three minutes into first half stoppage time will be officially identified as happening at "48+".

GAME DAY ROSTERS:

Each team can nominate 18 players for a game day roster. Teams are allowed three substitutions per game.

CAUTIONS AND SUSPENSIONS:

A player will be suspended for one game upon receiving his fifth yellow card – regardless of the nature of the infraction that resulted in his being awarded a yellow card. A second suspension of one game would result after the awarding of an additional three cards, as would a third suspension after the awarding of card number eleven. With the "Good Behavior" incentive, it is possible for a player to have a caution expunged. If a player goes three games without receiving a yellow card, after an initial warning, the player will have one yellow card expunged. A player may take advantage of the "Good Behavior" incentive only once throughout the season.

MLS CUP PLAYOFFS FORMAT

WHO QUALIFIES:

Ten teams, the top five in points from each conference at the end of the regular season, qualify for the 2012 MLS Cup Playoffs.

The fourth and fifth place teams in each conference will play a single knockout game, the winner of which will advance to the Conference Semifinals and face the first place team in the conference.

The four Conference Semifinals will be decided by two-game aggregate series, with the lower seed hosting the first leg and the higher seed hosting the second leg. If the aggregate score is tied after 180 minutes of play, two 15-minute extra time periods will be played in their entirety, followed by penalty kicks, if necessary.

The two Conference Championships will be decided by a two-game aggregate series, with the lower seed hosting the first leg and the higher seed hosting the second leg. If the aggregate score is tied after 180 minutes of play, two 15-minute extra time periods will be played in their entirety, followed by penalty kicks, if necessary.

MLS Cup will be a single championship match hosted by the higher seed. If the score is tied after 90 minutes of play, two 15-minute extra time periods will be played in their entirety, followed by penalty kicks, if necessary.

TEAM-STANDINGS TIE-BREAKING PROCEDURES

The team awarded the highest position in the MLS standings will be the team with the greatest number of points (three points for a win, one point for a tie, zero points for a loss). In the event that two teams finish the regular season with an equal number of points, the following system will be used to break the tie:

- 1) The highest position shall be awarded to the team with the better win/loss record in current regular season games against all other teams equal in points. (head-to-head competition)
- 2) If the teams are still equal in the standings, the highest position shall be awarded to the team with the greater goal difference against all other teams during the regular season. (goal differential)
- 3) If the teams are still equal in the standings, the highest position shall be awarded to the team scoring the greatest number of total goals against all other teams during the regular season. (total goals)
- 4) If the teams are still equal in the standings, the procedures described in this section shall be applied only to games played on the road by each team against all other teams during the regular season. (road 1-3)
- 5) If the teams are still equal in the standings, the procedures described in this section shall be applied only to games played at home by each team against all other teams during the regular season. (home 1-3)
- 6) If the teams are still equal in the standings, the highest position shall be awarded to the team with the fewest team disciplinary points in the League Fair Play table during the regular season.
- 7) If the teams are still equal in the standings, the highest position in the standings shall be determined by the toss of a coin.
- 8) The first tiebreaker in a three-way tie is also head-to-head, but it is determined via points-per-game versus the other two teams. If two teams are tied in points-per-game head-to-head, the next tie breaker is goal difference.

NOTE: If two teams remain tied after another teams with the same number of points advances during any step, the tie breaker reverts to step 1 of the two-team format.





I. MLS ROSTER COMPOSITION

A Major League Soccer club's first team roster is comprised of up to 30 players. All 30 players are eligible for selection to each 18-player game-day squad during the regular season and playoffs.

Salary & Budget:

- Players occupying roster spots 1-20 count against the club's 2012 salary budget of \$2,810,000, and are referred to collectively as the club's Salary Budget Players.
 - o Roster spots 19 and 20 are not required to be filled, and teams may spread their salary budget across only 18 Salary Budget Players. A minimum salary budget charge will be imputed against a team's salary budget for each unfilled senior roster slot below 18.
 - The maximum budget charge for a single player is \$350,000.*
 - A Designated Player over the age of 23 counts as \$350,000 against the club's salary budget, unless the player joins his club in the middle of the season, in which case his budget charge will be \$175,000.
 - A Designated Player 20 years old or younger** (referred to as Young Designated Players or Young DPs) to counts as \$150,000 against the club's salary budget
 - A Designated Player 21-23 years old** counts as \$200,000 against the club's salary budget.
- The budget charge for the midseason signing of a Young DP is \$150,000 and this amount cannot be lowered with allocation funds.
- Clubs will not have to buy the third DP roster slot to accommodate a Young Designated Player whereas clubs are normally required to buy that slot for a one-time fee of \$250,000.
- o Clubs are responsible for all amounts above the budget charge for all Designated Players.

 See section entitled Allocation Money below, under Player Acquisition Mechanisms, for details on buying down a player's budget charge.
- ** Age of player is determined by year (not date) of birth.
 - Players occupying roster spots 21-30 do not count against the club's salary budget, and are referred to collectively as the club's Off-Budget Players (maximum of 10 per team).
 - o All Generation adidas players are Off-Budget players.
 - Players occupying roster spots 1-24 will earn at least \$44,000 in 2012.
 - Players occupying roster spots 25-30 will earn at least \$33,750 in 2012.
 - Clubs may elect to leave up to two of these roster spots (25-30) vacant and use \$35,000 for each empty spot as allo-
 - o Clubs may sign up to two Homegrown Players contracts above the minimum salary and similar to Generation adidas

Age Designations:

Any player making \$33,750 must be under the age 25 (does not turn 25 or older in 2012).

- In 2012, a total of 152 international slots are divided among the 19 clubs. Each club began with eight international slots, which are tradable. There is no limit on the number of international slots on each club's roster.
 - o The remaining roster slots must belong to domestic players. For clubs based in the United States, a domestic player is either a U.S. citizen, a permanent resident (green card holder) or the holder of other special status (e.g., refugee or asylum status)
- . The three MLS clubs based in Canada Montreal Impact, Toronto FC and Vancouver Whitecaps FC began with eight international slots, but their domestic slots may be filled with either Canadian or U.S. domestic players.
- MLS clubs based in Canada are required to have a minimum of three Canadian domestic players on their rosters.
- Players with the legal right to work in Canada are considered Canadian domestic players (i.e., Canadian citizen, permanent resident, part of a protected class).

NOTE: The terms Homegrown and Generation adidas are used to describe mechanisms by which players are acquired. They are not roster designations. All players' roster slots are determined by their compensation and/or age as outlined above.

II. PLAYER ACQUISITION MECHANISMS

MLS teams may acquire players and add them to their rosters via the following mechanisms:

(A) ALLOCATION RANKING

The allocation ranking is the mechanism used to determine which MLS club has first priority to acquire a U.S. National Team player who signs with MLS after playing abroad, or a former MLS player who returns to the League after having gone to a club abroad for a transfer fee. The allocation rank--ings may also be used in the event two or more clubs file a request for the same player on the same day when the discovery period opens in December. The allocations will be ranked in reverse order of finish for the 2011 season, taking playoff performance into account.

Once the club uses its allocation ranking to acquire a player, it drops to the bottom of the list. A ranking can be traded, provided that part of the compensation received in return is the other club's ranking. At all times, each club is assigned one ranking. The rankings reset at the end of each MLS League season.

Allocation Money

Allocation money is a resource available to clubs in addition to their respective salary budgets.

A club may receive allocation money for:

- (1) failure to auglify for the MLS Cup Playoffs:
- (2) the transfer of a player to a club outside of MLS for value;
- (3) expansion status;
- (4) qualification for the CONCACAF Champions League;
- (5) trading in up to two Off-Budget roster spots;
- (6) funds from purchased third designated player roster spots.

Each year the MLS Competition Committee determines the allocation amount to be made available to each club. Allocation money can be traded by clubs. Allocation money does not count against a club's salary budget and can be used:

2012 MLS PLAYER RULES AND REGULATIONS

- To sign players new to MLS (that is, a player who did not play in MLS during the previous season).
- To re-sign an existing MLS player, subject to League approval.

 To "buy-down" a player's salary budget charge below the League maximum of \$350,000.
- · In connection with the exercise of an option to purchase a player's rights or the extension of a player's contract for the second year provided the player was new to MLS in the immediately prior year.

NOTE: To protect the interests of MLS and its clubs during discussions with prospective players or clubs in other leagues, amounts of allocation money held by each club will not be shared publicly.

(B) DESIGNATED PLAYER

The Designated Player Rule allows clubs to acquire up to three players whose salaries exceed their budget charges, with the club bearing financial responsibility for the amount of compensation above each player's budget charge. Designated Player slots may be used to acquire players new to MLS or to retain current MLS players, subject to League approval.

In 2012, a Designated Player over the age of 23** will carry a salary budget charge of \$350,000, unless the player joins his club in the middle of the season, in which case his budget charge will be \$175,000.

A Designated Player 20 years old or younger** counts as \$150,000 against the club's salary budget and a Designated Player 21-23 years old counts as \$200,000 against the club's salary budget.

Clubs have the option of "buying down" the budget charge of a Designated Player with allocation money. The reduced charge may not be less than \$150,000.

The budget charge for the midseason signing of a young Designated Player (23 years old and younger) is \$150,000 and this amount cannot be lowered with allocation funds.

Each club has two Designated Player slots and clubs are allowed to "purchase" a third Designated Player slot for a one-time fee of \$250,000 that will be dispersed in the form of allocation money to all clubs that do not have three Designated Players. Clubs will not have to buy the third DP roster slot to accommodate Designated Players 23 years old and younger.

Designated Player slots are not tradable.

** Age of player is determined by year (not date) of birth.

(C) SUPERDRAFT

The 2012 MLS SuperDraft, held Jan. 12 in Kansas City, Mo., consisted of two rounds of 19 picks for a total of 38 player selections. A supplemental draft was held Jan. 17 via teleconference and consisted of four rounds of 19 picks.

The majority of draft prospects are NCAA college seniors who have exhausted their college eligibility. Generation adidas players and non-collegiate international players are also eligible for selection in the SuperDraft and supplemental draft. Clubs may nominate players for the League's draft-eligible list, and only players from that list may be selected.

Generation adidas is a joint program between MLS and adidas that is dedicated to developing exceptional domestic talent in a professional environment. Each year, a handful of top domestic underclassmen and youth national team players are signed to the league and placed in the SuperDraft through this program. Generation adidas players also receive an educational stipend.

Draft Order: The Montreal Impact held the first overall selection in the 2012 MLS SuperDraft as expansion clubs are always given the top spot in the SuperDraft and the Supplemental Draft. The next eight selections went to clubs that did not qualify for the 2011 MLS Cup Playoffs beginning with the club with fewest regular season points (3 points per win, one point per tie). The remaining ten positions were ranked by fewest regular season points among the teams that were eliminated in the same round of the MLS Cup Playoffs.

Unless claimed on waivers, a player who was drafted by a particular team through the SuperDraft or supplemental draft and did not sign with the League, is placed on that team's "College Protected List" until the second December 31 following the draft in question, after which the team loses the rights to the player.

(D) TRADES

Players, SuperDraft and Supplemental draft picks, allocation money, allocation rankings, and international player slots may all be exchanged in trades approved by the MLS League Office, provided all of the necessary rules regarding roster and salary budget compliance are met and the trade is completed during a valid trading period. No trades may occur after the Roster Freeze Deadline of September 15, 2012 at 5 p.m. ET.

(E) DISCOVERY SIGNINGS

Clubs may make discovery claims on players not yet under MLS contract who are not subject to the allocation ranking or lottery

Each club has the opportunity to make six discovery signings per season (expansion teams may make 10 discovery signings in their inaugural season). A club may have up to 10 discovery claims on unsigned players at any time and may remove or add players at any time. The last day for discovery player signings is September 15, 2012 – coinciding with the roster freeze date and trade dead-

The six discovery signings can be used to fill senior roster spots only. If multiple clubs claim the same player using a discovery, the club that filed the claim first will have first rights to the player. Discovery claims expire following each season. If the League and player are unable to reach an agreement during the season, the club that first filed the discovery retains the right of first refusal in the event the player is later signed by the League.

NOTE: To protect interests of MLS clubs in scouting and negotiations with prospective players, the League office will not publicize the names of players on club discovery lists, nor specify if a discovery claim has been filed on a particular player.







A club may sign a player to his first professional contract without subjecting him to the MLS SuperDraft if the player has trained for at least one year in the club's youth development program and has met the League's Homegrown Player criteria. Players joining MLS through this mechanism are known as Homegrown Players.

There is no limit to the number of Homegrown Players a club may sign in a given year.

(G) RE-ENTRY PROCESS

The 2012 Re-Entry Process will commence after MLS Cup. The priority order for the Re-Entry Draft is reverse order of finish in 2012, taking into account playoff performance.

Available to all teams in Stage 1 of the Re-Entry draft will be:

- Players who are at least 23 years old and have a minimum of three years experience in MLS whose options were not exercised by their clubs (available at option salary for 2013).
- 2. Players who are at least 25 years old with a minimum of four years of MLS experience who are out of contract and whose club does not wish to re-sign them at their previous salary (available for at least their 2012 salary).
- 3. Players who are at least 30 years old with a minimum of eight years of MLS experience who are out of contract and whose club does not wish to re-sign them (available for at least 105% of their 2012 salary).

Players who are not selected in Stage 1 of the Re-Entry Draft will be made available in Stage 2. Clubs selecting players in Stage 2 will negotiate a new salary with the player.

Players who remain unselected after Stage 2 will be available to any MLS club on a first come, first serve basis.

(H) WAIVERS

A team may place a player on waivers at any time during the regular season at which point he is made available to all other teams. The waiver claiming period shall commence on the first business day after the League delivers notice to teams and shall expire a period is 48 hours. The Waiver Draft order is determined via points per game once all teams have played at least three MLS League games. If the waiver takes place prior to all teams playing in at least three League games, priority shall be granted based upon the prior year's performance, taking playoff performance first, with teams eliminated from playoff contention at the same stage separated according to their point totals through the end of the regular season. New expansion teams shall be at the bottom of the waiver order.

Once a team selects a player off waivers, that club is automatically moved to the bottom of the priority list for subsequent waiver selections in a given season, regardless of its points-per-game total. Players who may be placed on the MLS waiver wire are as follows:

- (i) A player waived by an MLS team in the current season;
- (ii) A player who completed his college eligibility within the past season, who was not made available in the SuperDraft or Supplemental Draft;
- (iii) A player who has remaining college eligibility (and was not made available in the SuperDraft or Supplemental Draft), but the League at its discretion and after taking into account exceptional circumstances determines the player may be offered an MLS contract:
- (iv) A player who has played in MLS previously where his last MLS team does not wish to exercise their right of first refusal, except in the case of returning U.S. National Team players as stated above.
- (v) A player who was drafted in the SuperDraft or supplemental draft, and who after a trial with the club is not offered a contract by the first Monday of June.

(I) LOTTERY

Some players shall be assigned to MLS teams via the weighted Lottery process. Any team assigned a player through the lottery in any particular season shall not be assigned another lottery player that season unless and until all teams have received a lottery player or have agreed to waive their option to participate in a Lottery. The players made available through lotteries include:

- (i) Generation adidas players signed after the MLS SuperDraft;
- (ii) Draft eligible players to whom an MLS contract was offered but who failed to sign with the League prior to the Draft.

The weighted lottery takes into consideration each team's performance over its last 34 regular season games and the most recent postseason. The team with the worst record over its last 34 regular season games (dating back to previous season if necessary and taking playoff performance into account) will have the greatest probability of winning the lottery. Teams are not required to participate in a lottery. Players are assigned via the lottery system in order to prevent a player from potentially influencing his destination club with a strategic holdout.

(J) EXTREME HARDSHIP CALL-UPS

Teams may add players to their roster in cases of "extreme hardship" as follows: (1) a club with three goalkeepers on its 30-man roster, but has less than two available goalkeepers or (2) a team has less than 15 available players. Extreme hardship call-ups are made on a game-by-game basis.

(K) SEASON-ENDING INJURY REPLACEMENTS

A team with a player lost to a season-ending injury can place the player on the Season Ending Injury List and replace that player on its roster, while remaining responsible for the full amount of the injured player's salary. A player can be placed on the season-ending injury list once another player has been signed as a replacement (provided the team has budget space). International player limits still apply at the time a season-ending replacement is made (with the player being replaced not counting against those limits).

(L) SHORT-TERM INJURY REPLACEMENTS

A player who has a short-term injury can be placed on the Disabled List once another player has been signed as a replacement (provided the team has budget space). The team will remain responsible for the full amount of the injured player's salary on the salary budget. Note: the injured player will have to sit out a minimum of six MLS League matches before he can rejoin the team's roster.

International player limits still apply at the time a short-term replacement is made (with the player being replaced not counting against those limits).

NOTE: No changes may be made to a team's active full roster during the period beginning on September 16, 2012 (day after Roster Freeze Date) through the day after MLS Cup. Nevertheless, a team may obtain players in accordance with the extreme hardship rules and procedures to replace players who are injured or otherwise legitimately unavailable after the Roster Freeze Date. Any other replacements after the Roster Freeze Date may only be made in exceptional circumstances in the League's sole and absolute discretion.

(III.) METHODS OF RELEASING PLAYERS

(A) WAIVERS

Teams may waive players based on performance at any time during the MLS season. Players with guaranteed contracts will continue to have their salary budget charge applied to the team salary budget, subject to any settlement. Players on semi-guaranteed contracts can be waived prior to July 1 of any year and free up the corresponding budget space. If a player on a semi-guaranteed contract is waived after July 1, his salary budget charge will count against the team's salary budget and the team waiving the player will not receive a replacement except under the normal player acquisition mechanisms. Any settlement amount will be charged to the team's salary budget.

(B) TRANSFERS AND LOANS

An MLS player may be transferred or loaned at any time to a team outside the League (subject to that team's Federation's transfer window), subject to the consent of the player.

The registration windows – the dates between which MLS may request the transfer certificate of a player under contract in another country – are as follows:

January 21 - April 15 (Primary Window)

June 27 - July 27 (Secondary Window)

(C) CONTRACT EXPIRATION

When a player's contract expires, the player does not count against the roster or budget of the team in question. Subject to the Re-Entry Draft rules, a team retains the rights to the player indefinitely following the expiration of a contract only if attempts were made to re-sign the player.

(D) BUYOUT OF GUARANTEED CONTRACT

Teams may have the ability to buyout one guaranteed player as follows:

- A Team may buy out one (1) guaranteed player (including a DP's) contract during the off-season and free up the corresponding budget space. Such a buyout is at the particular MLS Team's own expense.
- A Team may not free up budget space with a buyout of a player's salary budget charge during the season. Such a buyout will be conducted by the League and count on a Club's budget in a manner consistent with current MLS guidelines.

(IV.) RIGHT OF FIRST REFUSAL

Right of first refusal grants one MLS club the first opportunity to add a player to its roster in the event that the player signs with MLS. Holding a right of first refusal applies only within MLS and does not indicate holding of the player's International Transfer Certificate.

OUT OF CONTRACT PLAYERS / OPTIONS NOT PICKED UP: Subject to the Re-Entry Draft rules, a team retains the right of first refusal to the player indefinitely only if attempts were made to re-sign the player.

DRAFTED BUT NOT SIGNED: A player who was drafted by a particular team through the SuperDraft or supplemental draft and did not sign, or who as of the first Monday in June is not offered a contract after a trial and clears waivers, is placed on that team's "College Protected List" until the second December 31 immediately following the draft in question, after which the team loses the rights to sign the player.

PLAYER TRANSFERRED OUTSIDE MLS: If a team receives allocation money as a result of a player's transfer, the team does not retain a right of first refusal.







CHICAGO FIRE

Founded:	1998
Home Field:	TOYOTA Park
MLS Capacity:	20,000
MLS Cup Titles:	1 (1998)
U.S. Open Cup Titles:	4 (1998, 2000, 2003, 2006)
CONCACAF Champions League Titles:	None

DIRECTORY

Investor/Operator:	Andrew Hauptman/Andell Holdings, Inc.
Managing Director, Andell Spports Group:	Javier Leon
President:	
Head Coach:	Frank Klopas
Assistant Coaches:	Mike Matkovich, Leo Percovich
Goalkeeper Coach:	

2012 Head-to-Head

Sunday, July 8 – at Chicago Fire

LA GALAXY VS. CHICAGO FIRE ALL-TIME REGULAR-SEASON RESULTS

LA Galaxy record: 17-15-4 - Home games: 9-6-3; Road games: 8-9-1

05/20/1998	LA	1 at CHI	3	L	05/30/2001	LA	4 at CHI	3	W	06/12/2004	LA	3 vs CHI	2	W	08/21/2008	LA	0 vs CHI	1	L
05/30/1998	LA	1 vs CHI	1	SOL	08/25/2001	LA	1 vs CHI	3	L	06/27/2004	LA	1 at CHI	0	W	09/25/2008	LA	1 at CHI	3	L
08/08/1998	LA	2 at CHI	1	W						08/21/2004	LA	1 vs CHI	1	T					
09/27/1998	LA	1 vs CHI	0	W	04/06/2002	LA	2 vs CHI	1	W (OT)						08/19/2009	LA	2 at CHI	0	W
					05/11/2002	LA	1 at CHI	0	W	08/13/2005	LA	1 at CHI	2	L	10/02/2009	LA	1 vs CHI	0	W
04/17/1999	LA	0 at CHI	1	L	06/08/2002	LA	1 vs CHI	0	W	09/04/2005	LA	1 vs CHI	2	L					
06/12/1999	LA	2 vs CHI	1	W	09/07/2002	LA	2 at CHI	1	W						08/01/2010	LA	2 vs CHI	3	L
07/31/1999	LA	1 at CHI	0	W						04/08/2006	LA	1 vs CHI	1	T	09/04/2010	LA	1 at CHI	1	T
09/11/1999	LA	1 vs CHI	0	W	08/20/2003	LA	0 at CHI	1	L	09/23/2006	LA	1 at CHI	2	L					
					09/13/2003	LA	0 vs CHI	2	L						04/17/2011	LA	2 at CHI	1	W
06/21/2000	LA	1 vs CHI	1	T (OT)	10/04/2003	LA	0 at CHI	2	L	07/04/2007	LA	2 vs CHI	0	W	07/09/2011	LA	2 vs CHI	1	W
08/10/2000	1.4	1 of CHI	2	1						10/21/2007	I A	0 at CHI	1	1					

ALL-TIME POSTSEASON RESULTS

10/10/1998	LA	0 vs CHI	1	L	10/10/2001	LA	1 at CHI	1	T (OT)
10/16/1998	LA	1 at CHI	1	SOL	10/13/2001	LA	1 vs CHI	0	W (OT)
					10/17/2001	LA	2 at CHI	1	W (OT)

		GALA	YXA			FII	RE		
Category	1	2	ОТ	Tot.	1	2	ОТ	Tot.	
Goals	17	26	- 1	44	15	29	0	44	
Shots	195	222	3	420	207	239	3	449	
Shots on Goal	83	108	3	194	89	106	2	197	
Fouls	269	273	2	544	241	261	2	504	
Offsides	43	43	0	86	82	58	0	140	
Corner Kicks	74	93	- 1	168	87	82	0	169	

GOALS SCORED IN 15-MINUTE INTERVALS:

	1-15	16-30	31-45	46-60	61-75	76-90	ОТ	Tota
LA	3	6	8	5	4	17	1	44
CHI	8	4	3	8	11	10	0	44

ALL-TIME REGULAR-SEASON SERIES LEADERS:

		GALAXY		FIRE
Goals	8	Landon Donovan	5	Ante Razov
Assists	6	Simon Elliott	6	Ante Razov
Shots	25	Landon Donovan	81	Ante Razov
Shots on Goal	16	Landon Donovan	38	Ante Razov
Fouls Committed	28	Carlos Ruiz	42	Jesse Marsch
Fouls Suffered	45	Cobi Jones	33	Beasley/Razov
Wins	9	Kevin Hartman	9	Zach Thornton
Losses	10	Kevin Hartman	10	Zach Thornton
Shutouts	5	Kevin Hartman	4	Zach Thornton
Saves	96	Kevin Hartman	78	Zach Thornton
Gogle Allowed	27	Kovin Hartman	23	Zach Thornton

ALL-TIME REGULAR-SEASON SERIES GAME HIGHS:

		GALAXY		FIRE
Goals	2	5 players tied	2	4 players tied
Assists	2	Elliott/Lopez	2	Kosecki/Kovalenko
Shots	8	Alan Gordon (9/23/06)	8	Ante Razov (twice)
Shots on Goal	5	Alan Gordon (9/23/06)	5	Beasley/Ralph
Fouls Committed	7	Alexi Lalas (5/11/02)	7	DaMarcus Beasley (9/13/03)
Fouls Suffered	6	4 players tied	7	Kosecki/Ralph
Saves	11	Kevin Hartman (8/20/03)	10	Matt Pickens (9/23/06)
Goals Allowed	3	5 players tied	4	Zach Thornton (5/30/01)
	Assists Shots Shots on Goal Fouls Committed Fouls Suffered Saves	Assists 2 Shots 8 Shots on Goal 5 Fouls Committed 7 Fouls Suffered 6 Saves 11	Goals 2 5 players tied Assists 2 Elliott/Lopez Shots 8 Alan Gordon (9/23/06) Shots on Goal 5 Alan Gordon (9/23/06) Fouls Committed 7 Alexi Lalas (5/11/02) Fouls Suffered 6 4 players tied Saves 11 Kevin Hartman (8/20/03)	Goals 2 5 players tied 2 Assists 2 Elliott/Lopez 2 Shots 8 Alan Gordon (9/23/06) 8 Shots on Goal 5 Alan Gordon (9/23/06) 5 Fouls Committed 7 Alexi Lalas (5/11/02) 7 Fouls Suffered 6 4 players tied 7 Saves 11 Kevin Hartman (8/20/03) 10

CURRENT LA GALAXY PLAYERS CAREER STATISTICS VS. CHICAGO FIRE (17-15-4)

UNF	POS	PLAYER	GP	GS	MIN	G	Α	SHT	SOG	FC	FS	OFF	CK	С	E	
10	M	Landon Donovan	18	16	1540	8	6	38	22	16	29	4	25	-1	0	
14	F	Edson Buddle	25	20	1822	7	6	69	31	36	25	- 11	0	4	0	
9	F	Chad Barrett	5	5	415	4	- 1	14	7	2	5	0	0	0	0	
-11	F	Pat Noonan	16	-11	897	2	- 1	26	6	9	20	9	0	0	0	
4	D	Omar Gonzalez	6	6	540	2	0	5	2	6	6	0	0	-1	0	
18	M	Mike Magee	18	10	1048	-1	5	18	8	14	16	7	7	2	0	
23	M	David Beckham	4	3	302	- 1	- 1	3	2	4	2	0	17	0	0	
17	F	Adam Cristman	8	6	462	0	- 1	10	1	8	10	2	0	0	0	
2	D	Todd Dunivant	15	15	1362	0	- 1	8	4	12	-11	2	9	2	0	
28	M	Kyle Nakazawa	4	- 1	158	0	- 1	2	1	3	0	0	- 1	0	0	
29	D	Andrew Boyens	4	4	315	0	0	2	1	6	3	0	0	0	0	
30	M	Paolo Cardozo	2	2	135	0	0	4	0	3	- 1	1	- 1	0	0	
20	D	A.J. DeLaGarza	2	2	180	0	0	0	0	- 1	- 1	0	0	0	0	
5	D	Sean Franklin	6	5	472	0	0	4	2	2	2	0	0	0	0	
38	GK	Bill Gaudette	2	2	180	0	0	0	0	0	0	0	0	0	0	
6	D	Bryan Jordan	5	- 1	159	0	0	1	0	2	0	1	0	0	0	
19	M	Juninho	1	- 1	90	0	0	0	0	- 1	- 1	0	0	0	0	
22	D	Leonardo	2	2	180	0	0	1	0	2	- 1	0	0	0	0	
12	GK	Josh Saunders	2	- 1	95	0	0	0	0	0	- 1	0	0	0	0	
26	M	Michael Stephens	3	2	162	0	0	0	0	5	0	0	0	1	0	
		Team totals	36	36	3252	44	43	420	194	544	481	86	168	66	5	
		Opponent totals	36	36	3252	44	47	449	197	504	527	140	169	65	3	
			an aa												_	



CLUB DEPORTIVO CHIVAS USA

Founded:	
Home Field:	The Home Depot Center
MLS Capacity:	
MLS Cup Titles:	
U.S. Open Cup Titles:	
CONCACAF Champions League Titles:	

DIRECTORY

Investor/President:	Antonio Cue
General Manager:	Jose Domene
Head Coach:	
Assistant Coaches:	Grea Vanney, Carlos Llamosa
Goalkeeper Coach:	

2011 HEAD-TO-HEAD

Saturday, May 19 - at Chivas USA • Saturday, July 21 - vs. Chivas USA • Sunday, August 12 - at Chivas USA

LA GALAXY VS. CD CHIVAS USA **ALL-TIME REGULAR-SEASON RESULTS**

LA Galaxy record: 14-3-5 - Home games: 8-2-2; Road games: 6-1-3

04/23/2005					04/28/2007							0 vs CHV 0		
05/28/2005	LA	2 at CHV () V	/	05/20/2007	LA	1 at CHV 1	1	T	07/11/2009	LA	1 at CHV 0	W	
07/16/2005	LA	2 vs CHV () V	/	08/23/2007	LA	0 vs CHV 3	3	L	08/29/2009	LA	1 vs CHV 0	W	
08/10/2005	LA	1 at CHV () V	/	09/13/2007	LA	0 at CHV 3	3	L					
										04/01/2010	LA	2 vs CHV 0	W	
04/15/2006					04/26/2008					10/03/2010	LA	2 at CHV 1	W	
06/08/2006	LA	1 vs CHV 2	2 L		07/10/2008	LA	1 vs CHV	1	T					
07/15/2006	LA	0 at CHV (T C		08/14/2008	LA	2 at CHV 2	2	T	05/21/2011	LA	1 at CHV 0	W	
09/30/2006	IΔ	3 vs CHV () V	/						10/16/2011	ΙΔ	1 vs CHV 0	W	

ALL-TIME POSTSEASON RESULTS

11/01/2009 LA 2 at CHV 2 T 11/08/2009 LA 1 vs CHV 0 W

		GAL	AXY		С	HIVA	S US	Α	
Category	1	2	ОТ	Tot.	1	2	ОТ	Tot.	
Goals	14	20	0	34	6	12	0	18	
Shots	112	135	0	247	119	131	0	250	
Shots on Goal	53	61	0	114	48	53	0	101	
Fouls	153	142	0	295	169	149	0	318	
Offsides	27	36	0	63	30	46	0	76	
Corner Kicks	39	45	0	84	41	48	0	89	

GOALS SCORED IN 15-MINUTE INTERVALS:

_								
	1-15	16-30	31-45	46-60	61-75	76-90	OT	Tota
LA	4	8	2	3	4	13	0	34
CHV	2	2	2	4	5	3	0	18

ALL-TIME REGULAR-SEASON SERIES LEADERS:

		GALAXY		CHIVAS USA
Goals	7	Landon Donovan	6	Ante Razov
Assists	8	Landon Donovan	6	Sacha Kljestan
Shots	26	Landon Donovan	30	Ante Razov
Shots on Goal	17	Landon Donovan	13	Mendoza/Razov
Fouls Committed	28	Landon Donovan	24	Paulo Nagamura
Fouls Suffered	38	Landon Donovan	28	Francisco Mendoza
Wins	6	Kevin Hartman	2	Brad Guzan
Losses	2	Joe Cannon	7	Brad Guzan
Shutouts	5	Kevin Hartman	2	Brad Guzan
Saves	26	Kevin Hartman	41	Brad Guzan
C 1 AH 1			0.1	D 10

ALL-TIME REGULAR-SEASON SERIES GAME HIGHS:

	GALAXY		CHIVAS USA
3	Landon Donovan (4/26/08)	2	Razov/Galindo
2	5 players tied	2	Sacha Kljestan (8/23/07)
8	Guillermo Ramirez (4/23/05)	6	3 players tied
6	Guillermo Ramirez (4/23/05)	4	Mendoza/Gordon
5	3 players tied	6	3 players tied
6	Donovan/Ramirez	5	4 players tied
7	Joe Cannon (twice)	11	Brad Guzan (4/23/05)
3	Joe Cannon (twice)	5	Brad Guzan (4/26/08)
	2 8 6 5 6	3 Landon Donovan (4/26/08) 2 5 players tied 8 Guillermo Ramirez (4/23/05) 6 Guillermo Ramirez (4/23/05) 5 3 players tied 6 Donovan/Ramirez 7 Joe Cannon (twice)	3 Landon Donovan (4/26/08) 2 2 5 players tied 2 8 Guillermo Ramirez (4/23/05) 6 6 Guillermo Ramirez (4/23/05) 4 5 3 players tied 6 6 Donovan/Ramirez 5 7 Joe Cannon (twice) 11

CURRENT LA GALAXY PLAYERS CAREER STATISTICS VS. CHIVAS USA (14-3-5)

UNF	POS	PLAYER	(غ۲	GS	MIN	G	Α	2H I	SOG	FC	F2	OFF	CK	C	E	
10	M	Landon Donovan	1	18	16	1515	7	8	26	17	28	38	9	35	2	0	
14	F	Edson Buddle		11	11	872	5	0	23	14	10	18	20	- 1	-1	0	
9	F	Chad Barrett		13	10	839	3	1	29	15	7	8	14	- 1	0	0	
23	M	David Beckham		8	8	693	2	3	-11	4	10	15	- 1	25	-1	0	
17	F	Adam Cristman		5	4	296	1	1	9	2	7	6	3	0	0	0	
18	M	Mike Magee		11	6	613	0	2	12	3	11	9	- 1	4	2	0	
20	D	A.J. DeLaGarza		7	6	523	0	1	0	0	9	7	0	0	-1	0	
2	D	Todd Dunivant		13	13	1150	0	1	6	3	5	12	0	4	0	0	
5	D	Sean Franklin		6	6	540	0	1	- 1	0	5	-1	0	0	0	0	
4	D	Omar Gonzalez		7	7	630	0	1	2	0	-1	8	0	0	0	0	
11	F	Pat Noonan		7	5	463	0	1	15	5	5	9	7	0	-1	0	
26	M	Michael Stephens		4	1	122	0	1	0	0	1	0	0	0	2	0	
29	D	Andrew Boyens		5	5	450	0	0	- 1	0	-11	5	0	0	0	0	
30	M	Paolo Cardozo		1	1	90	0	0	1	0	1	4	1	0	0	0	
6	D	Bryan Jordan		1	0	29	0	0	0	0	0	-1	0	0	0	0	
19	M	Juninho		4	4	304	0	0	9	0	4	2	0	0	0	0	
22	D	Leonardo		1	1	90	0	0	- 1	0	- 1	-1	0	0	0	0	
28	M	Kyle Nakazawa		2	0	33	0	0	0	0	0	0	0	0	0	0	
12	GK	Josh Saunders		2	2	180	0	0	0	0	0	0	0	0	0	0	
		Team totals	- :	22	22	1980	34	34	247	114	295	313	63	84	40	4	
		Opponent totals	- :	22	22	1980	18	20	250	101	318	292	76	89	44	4	
															_	_	
	POS	GOALKEEPER	GP	GS	MIN	SHT							L	r so	0		
12	GK	Josh Saunders	2	2	180	7	6	0	0.0		0	2	•	0 2	0-0		
		Team totals	22	22	1980	101	82	18	0.8	2 0	0	14	3 !	5 11	0-0)-0	

22 22 1980 114 71 34 1.55 1 1 3 14 5 4 0-0-0

Opponent totals







COLORADO RAPIDS

Founded:	1996
Home Field:	Dick's Sporting Goods Park
MLS Capacity:	
MLS Cup Titles:	
U.S. Open Cup Titles:	
CONCACAF Champions League Titles:	
COTTORIORI CHAMPIONS ECAGAC TITICS.	······································

DIRECTORY	
Investor/Operator:	Stan Kroenke/Kroenke Sports Enterprises
President:	Tim Hinchey
Technical Director:	Paul Bravo
Head Coach:	Oscar Pareja
	Wilmer Cabrera, Paul Caffrey
	5

2011 Head-to-Head

Sat., April 21 – at Colorado Rapids • Sun., September 16 – vs. Colorado Rapids • Sun., September 30 – at Colorado Rapids

LA GALAXY VS. COLORADO RAPIDS ALL-TIME REGULAR-SEASON RESULTS

LA Galaxy record: 29-21-6 - Home games: 20-6-2; Road games: 9-15-4

		•				
06/26/1996 LA 3 vs C	OL 1 W	03/18/2000 LA 2 vs COL 1	W 05/31/2003 I	LA 0 at COL 1 L	05/26/2007 LA 0	at COL 1 L
06/30/1996 LA 1 at C	OL 2 L	06/10/2000 LA 0 at COL 1	L (OT) 06/07/2003 I	LA 2 vs COL 0 W	08/26/2007 LA 0	at COL 3 L
08/01/1996 LA 2 at C		08/16/2000 LA 1 vs COL 0		LA 2 at COL 2 T (O		
09/05/1996 LA 0 vs C		09/08/2000 LA 0 at COL 1		LA 0 vs COL 1 L	1) 03/00/2007 EA 3	113 002 1 11
07/03/1770 LA 0 VS C	OL U JOL	09/00/2000 LA 0 di COL 1	L (O1) 07/09/2003 1	LA UVS COL I L	02/20/2009 1 4 0	
					03/29/2008 LA 0	
04/18/1997 LA 2 vs C	OL I W	04/21/2001 LA 1 vs COL 0	W 04/17/2004 I	LA 1 at COL 1 T	06/07/2008 LA 3	vs COL 2 W
06/21/1997 LA 1 at C	OL 2 L	04/28/2001 LA 3 at COL 2	W 05/15/2004 I	LA 1 vs COL 1 T	10/12/2008 LA 3	l vs COL 2 W
07/27/1997 LA 2 at C	OL 1 W	09/01/2001 LA 3 vs COL 2	W (OT) 07/10/2004 I	LA 2 vs COL 0 W		
09/10/1997 LA 2 vs C	OL 0 W	09/08/2001 LA 2 at COL 0	W 07/14/2004 I	LA 0 at COL 0 T	04/04/2009 LA 2	ve COL 3 I
03/10/1333 231 210 0	· · ·	07,00,200. Ex 2 d. 002 0	07,,200		04/25/2009 LA 1	
04/04/1000 14 1 + 0	01 0 11/	04/07/0000 14 0 001 1	I (OT) 05/00/2005 I		04/23/2007 LA I	di COL I I
04/04/1998 LA 1 at C		04/27/2002 LA 0 vs COL 1		LA 3 vs COL 2 W		
05/06/1998 LA 7 vs C		06/01/2002 LA 2 at COL 3		LA 0 at COL 1 L	05/05/2010 LA 1	
06/18/1998 LA 2 vs C	OL 1 W		08/06/2005 I	LA 0 at COL 2 L	10/16/2010 LA 1	vs COL 3 L
08/05/1998 LA 6 at C	OL 1 W	07/13/2002 LA 3 at COL 1	W 09/10/2005 I	LA 4 vs COL 1 W		
		08/17/2002 LA 4 vs COL 0			06/18/2011 LA 3	at COL 1 W
03/20/1999 LA 1 vs C	OL 1 SOW	00/17/2002 EA 413 COL 0		LA 0 vs COL 1 L	09/09/2011 LA 1	
					07/07/2011 LA 1	VS COL U II
07/28/1999 LA 0 at C				LA 0 at COL 1 L		
09/18/1999 LA 0 at C				LA 0 at COL 1 L		
09/29/1999 LA 4 vs C	OL 0 W		09/16/2006 1	LA 0 vs COL 0 T		

ALL-TIME POSTSEASON RESULTS

10/17/1999 LA 3 vs COL 0 W	10/05/2002 LA 4 vs COL 0 W	10/22/2004 LA 0 at COL 1 L	11/05/2005 LA 2 at COL 0 W
10/24/1999 LA 2 at COL 0 W	10/09/2002 LA 1 at COL 0 W	10/30/2004 LA 2 vs COL 0 W	

	GALAXY				RAPIDS							
Category	1	2	ОТ	Tot.	1	2	ОТ	Tot.				
Goals	37	49	2	88	33	30	3	66				
Shots	304	389	10	703	334	319	10	663				
Shots on Goal	144	176	5	325	127	135	4	266				
Fouls	361	389	- 1	751	362	393	3	758				
Offsides	107	98	2	207	105	93	3	201				
Corner Kicks	131	153	3	287	135	124	3	262				

GOALS SCORED IN 15-MINUTE INTERVALS:

	1-15	16-30	31-45	46-60	61-75	76-90	OT	Tota
LA	10	15	12	12	16	21	2	88
COL	10	10	13	7	10	13	3	66

ALL-TIME REGULAR-SEASON SERIES LEADERS:

		GALAXY		RAPIDS
Goals	12	Cobi Jones	6	Bravo/Casey
Assists	14	Mauricio Cienfuegos	6	Terry Cooke
Shots	65	Cobi Jones	41	Bravo/Henderson
Shots on Goal	41	Cobi Jones	20	Paul Bravo
Fouls Committed	32	Tyrone Marshall	34	Kyle Beckerman
Fouls Suffered	77	Cobi Jones	39	Paul Bravo
Wins	14	Kevin Hartman	5	Bouna Coundoul
Losses	10	Kevin Hartman	5	Marcus Hahnemann
Shutouts	7	Kevin Hartman	5	Cannon/Coundoul
Saves	101	Kevin Hartman	34	Cannon/Garlick
Goals Allowed	29	Kevin Hartman	14	Scott Garlick

ALL-TIME REGULAR-SEASON SERIES GAME HIGHS:

		GALAXY		RAPIDS
Goals	3	3 players tied	3	Conor Casey (4/4/09)
Assists	3	4 players tied	2	7 players tied
Shots	6	5 players tied	7	4 players tied
Shots on Goal	6	Cobi Jones (5/6/98)	4	4 players tied
Fouls Committed	7	Peter Vagenas (4/21/01)	7	Henderson/Trembly
Fouls Suffered	7	Albright/Jones	7	Wes Hart (9/8/00)
Saves	10	Kevin Hartman (6/18/98)	9	Hahnemann/Kramer
Goals Allowed	4	Hartman/Cronin	7	Paul Grafer (5/6/98)

CURRENT LA GALAXY PLAYERS CAREER STATISTICS VS. COLORADO RAPIDS (29-21-6)

UNF	POS	PLAYER	GP	GS	MIN	G	Α	SHT	SOG	FC	FS	OFF	CK	С	E	
10	М	Landon Donovan	29	27	2413	9	12	57	29	31	44	15	53	2	0	
14	F	Edson Buddle	18	12	1000	7	3	42	22	17	14	16	2	- 1	0	
9	F	Chad Barrett	12	10	808	3	2	- 11	6	8	9	12	2	2	0	
11	F	Pat Noonan	10	10	791	2	2	23	11	6	13	6	2	0	0	
18	М	Mike Magee	13	6	663	2	0	12	4	8	13	2	7	0	0	
29	D	Andrew Boyens	3	2	225	- 1	- 1	2	1	6	- 1	0	0	2	0	
2	D	Todd Dunivant	20	19	1718	- 1	- 1	- 11	7	17	12	1	6	2	0	
19	М	Juninho	4	4	307	- 1	- 1	4	2	5	7	0	2	- 1	0	
4	D	Omar Gonzalez	6	6	540	- 1	0	5	1	- 1	2	0	0	0	0	
5	D	Sean Franklin	7	7	630	0	3	2	- 1	3	- 1	1	0	0	0	
23	М	David Beckham	4	4	360	0	0	3	1	- 1	6	1	17	0	0	
30	М	Paolo Cardozo	1	- 1	67	0	0	6	4	0	4	0	0	0	0	
17	F	Adam Cristman	4	3	320	0	0	8	3	4	13	1	0	- 1	0	
20	D	A.J. DeLaGarza	5	4	357	0	0	0	0	4	3	0	0	0	0	
38	GK	Bill Gaudette	1	- 1	90	0	0	0	0	0	0	0	0	0	0	
6	D	Bryan Jordan	5	2	198	0	0	2	2	5	3	1	0	0	0	
7	F	Robbie Keane	1	0	30	0	0	0	0	0	0	2	0	0	0	
28	М	Kyle Nakazawa	3	2	180	0	0	2	1	5	2	0	- 1	0	0	
12	GK	Josh Saunders	3	3	270	0	0	0	0	0	0	0	0	0	0	
26	M	Michael Stephens	4	3	272	0	0	4	2	- 1	0	0	0	0	0	
		Team totals	56	56	5085	88	98	703	325	751	733	207	287	91	7	
		Opponent totals	56	56	5085	66	73	663	266	758	731	201	262	100	7	

GP GS MIN SHTS SV GA GAA PG PA W L T SO OT 1 1 90 3 2 0 0.00 0 0 1 0 0 1

3 3 270 11 5 6 2.00 1 1 2 1 0 0 0-0-0 56 56 5085 266 192 66 1.17 6 7 29 21 6 14 2-3-1

56 56 5085 325 218 88 1.56 6 7 21 29 6 18

UNF POS GOALKEEPER

Team totals Opponent totals

38 GK Bill Gaudette 12 GK Josh Saunders



COLUMBUS CREW

Founded:	1996
Home Field:	Columbus Crew Stadium
MLS Capacity:	
MLS Cup Titles:	
U.S. Open Cup Titles:	
CONCACAF Champions League Titles:	
Content on the property of the content of the conte	

D	т	73	~	7	V.	7
u	ш	15	·	ľ	ш	3

Investor/Operator:	The Hunt Family and a group of local investors
President and General Manager:	Mark McCullers
Technical Director:	Brian Bliss
Head Coach:	Robert Warzycha
Assistant Coaches:	

2011 HEAD-TO-HEAD

Wednesday, August 15 – at Columbus Crew

LA GALAXY VS. COLUMBUS CREW ALL-TIME REGULAR-SEASON RESULTS

LA Galaxy record: 11-15-8 - Home games: 8-7-4; Road games: 3-8-4

05/26/1996	LA	3 vs CLB	2	W	04/08/2000	LA	2 at CLB	2	T (OT)	04/24/2004	LA	2 vs CLB	0	W	06/21/2008	LA	3 vs CLB	3	Т
08/04/1996	LA	1 vs CLB	1	SOL	07/04/2000	LA	1 vs CLB	0	w` ´	08/14/2004	LA	0 vs CLB	0	T	10/04/2008	LA	0 at CLB	1	L
08/28/1996	LA	0 at CLB	2	L						09/04/2004	LA	1 at CLB	3	L					
					06/02/2001	LA	1 at CLB	1	T (OT)						05/17/2009	LA	1 vs CLB	1	T
05/25/1997	LA	1 vs CLB	0	W	07/04/2001	LA	0 vs CLB	2	L	04/02/2005	LA	0 at CLB	3	L	09/26/2009	LA	0 at CLB	2	L
08/02/1997	LA	1 vs CLB	2	L						05/25/2005	LA	0 vs CLB	0	T					
08/30/1997	LA	0 at CLB	2	L	07/27/2002	LA	2 vs CLB	1	W						05/29/2010	LA	2 at CLB	0	W
					08/14/2002	LA	2 at CLB	3	L	04/22/2006	LA	0 vs CLB	1	L	09/11/2010	LA	3 vs CLB	1	W
05/17/1998	LA	4 at CLB	2	W						07/22/2006	LA	1 at CLB	1	T					
08/29/1998	LA	0 vs CLB	3	L	04/05/2003	LA	1 at CLB	1	T (OT)						07/20/2011	LA	1 vs CLB	0	W
					07/30/2003	LA	2 vs CLB	1	W	06/23/2007	LA	2 vs CLB	3	L	09/24/2011	LA	1 at CLB	0	W
04/08/1999	LA	1 vs CLB	1	SOL	08/09/2003	LA	3 vs CLB	1	W	09/30/2007	LA	2 at CLB	1	W					
05/29/1999	LA	1 at CLB	1	SOL															

		GAL	AXY			CR			
Category	1	2	ОТ	Tot.	1	2	ОТ	Tot.	
Goals	14	31	0	45	19	29	0	48	
Shots	222	259	4	485	202	235	4	441	
Shots on Goal	82	104	2	188	92	97	- 1	190	
Fouls	264	259	8	531	257	238	6	501	
Offsides	48	37	0	85	53	58	0	111	
Corner Kicks	98	92	0	190	97	87	3	187	

GOALS SCORED IN 15-MINUTE INTERVALS:

	1-15	16-30	31-45	46-60	61-75	76-90	OT	Tota
LA	8	3	3	9	10	12	0	45
CLB	7	5	7	8	10	11	0	48

ALL-TIME REGULAR-SEASON SERIES LEADERS:

		GALAXY		CREW
Goals	7	Carlos Ruiz	5	Edson Buddle
Assists	5	Cobi Jones	5	Brian McBride
Shots	33	Cobi Jones	27	Brian McBride
Shots on Goal	14	Carlos Ruiz	13	Edson Buddle
Fouls Committed	25	Peter Vagenas	34	Mike Clark
Fouls Suffered	55	Cobi Jones	30	Kyle Martino
Wins	7	Kevin Hartman	4	Jon Busch
Losses	7	Kevin Hartman	5	William Hesmer
Shutouts	5	Kevin Hartman	3	Jon Busch
Saves	71	Kevin Hartman	39	Jon Busch
Goals Allowed	22	Kevin Hartman	14	William Hesmer

ALL-TIME REGULAR-SEASON SERIES GAME HIGHS:

		GALAXY		CREW
Goals	3	Martin Machon (5/17/98)	3	Ross Paule (9/4/04)
Assists	2	3 players tied	2	5 players tied
Shots	8	Luis Hernandez (7/4/00)	7	Stern John (4/8/99)
Shots on Goal	5	Eduardo Hurtado (5/26/96)	4	Alex Pineda Chacon (8/9/03)
Fouls Committed	7	Jose Vasquez (8/28/96)	7	Mike Clark (4/8/00)
Fouls Suffered	7	Cobi Jones (8/30/97)	7	Cunningham/Martino
Saves	8	Kevin Hartman (7/30/03)	9	Tom Presthus (7/4/01)
Goals Allowed	3	6 players tied	4	Mark Dougherty (5/17/98)

CURRENT LA GALAXY PLAYERS CAREER STATISTICS VS. COLUMBUS CREW (I3-I5-8)

UNF	POS	PLAYER	GP	GS	MIN	G	A	SHT	SOG	FC	FS	OFF	СК	С	Ε
11	F	Pat Noonan	16	13	1231	6	6	36	21	12	33	9	1	0	0
10	М	Landon Donovan	16	15	1393	3	4	32	12	16	21	2	29	1	0
9	F	Chad Barrett	13	8	675	3	3	21	6	9	4	7	0	1	0
14	F	Edson Buddle	10	9	748	3	- 1	22	9	15	11	16	0	0	0
17	F	Adam Cristman	5	4	325	2	- 1	12	4	-11	11	- 1	0	0	0
18	М	Mike Magee	22	15	1354	2	- 1	28	16	28	23	6	22	2	1
5	D	Sean Franklin	7	7	578	1	-1	3	2	4	5	1	0	1	0
29	D	Andrew Boyens	7	7	599	-1	0	3	2	12	5	0	0	2	0
26	М	Michael Stephens	3	2	187	-1	0	4	4	2	0	0	0	0	0
2	D	Todd Dunivant	18	17	1492	0	-1	8	5	15	8	1	12	1	0
23	М	David Beckham	4	3	290	0	0	7	2	2	2	0	19	3	0
30	М	Paolo Cardozo	1	1	90	0	0	5	0	2	5	1	0	0	0
20	D	A.J. DeLaGarza	4	4	324	0	0	0	0	4	4	0	0	1	0
4	D	Omar Gonzalez	5	5	450	0	0	0	0	3	2	0	0	1	0
6	D	Bryan Jordan	6	3	303	0	0	4	1	4	9	0	0	2	0
19	М	Juninho	3	3	250	0	0	2	0	4	2	0	3	1	0
22	D	Leonardo	1	- 1	90	0	0	0	0	- 1	0	0	0	0	0
28	М	Kyle Nakazawa	1	0	50	0	0	1	0	0	0	0	0	0	0
12	GK	Josh Saunders	3	3	270	0	0	0	0	0	0	0	0	0	0
		Team totals	36	36	3270	45	39	485	188	531	487	85	190	65	1
		Opponent totals	36	36	3270	48	52	441	190	501	519	111	187	58	5
														- 0	_

UNI	POS	GOALKEEPER	GP	GS	MIN	SHTS	SV	GA	GAA	PG	PA	W	L	Т	SO	ОТ
12	GK	Josh Saunders	3	3	270	13	11	- 1	0.33	0	0	2	1	0	2	0-0-0
		Team totals	36	36	3270	190	133	48	1.32	3	4	13	15	8	8	0-0-3
		Opponent totals	36	36	3270	188	133	45	1.24	4	5	15	13	8	10	0-0-3



Assistant Coaches:

D.C. UNITED

Founded:	1996
Home field:	RFK Stadium
MLS Capacity:	19,647
MLS Cup Titles:	4 (1996, 1997, 1999, 2004)
U.S. Open Cup Titles:	2 (1996, 2008)
CONCACAF Champions Cup Titles:	1 (1998)
SuperLiga Titles:	

..Chad Ashton, Pat Onstad, Sonny Silooy

Executive Chairman: Will Chang
President and CEO: Kevin Payne
General Manager: Dave Kaspe
Executive Vice President: Stephen Zack

2011 HEAD-TO-HEAD Sunday, March 18 – vs. D.C. United

LA GALAXY VS. D.C. UNITED ALL-TIME REGULAR-SEASON RESULTS

LA Galaxy record: 17-13-8 - Home games: 8-5-5; Road games: 9-8-3

04/20/1996	LA	2 at DC	1	W	03/25/2000	LA	4 at DC	0	W	04/10/2004	LA	1 vs DC	1	T	06/29/2008	LA	1 at DC	4	L
05/05/1996	LA	3 vs DC	1	W	05/20/2000	LA	2 vs DC	1	W	05/19/2004	LA	4 at DC	2	W	09/20/2008	LA	5 vs DC	2	W
08/18/1996	LA	1 at DC	2	L	06/28/2000	LA	2 at DC	1	W	07/17/2004	LA	1 at DC	1	T					
					07/15/2000	LA	1 vs DC	2	L						03/22/2009	LA	2 vs DC	2	T
03/29/1997	LA	0 vs DC	0	SOL						07/23/2005	LA	0 vs DC	1	L	08/22/2009	LA	0 at DC	0	T
05/02/1997	LA	0 at DC	2	L	07/07/2001	LA	3 at DC	0	W	08/20/2005	LA	3 at DC	2	W					
07/12/1997	LA	3 vs DC	1	W	08/11/2001	LA	1 vs DC	0	W						07/18/2010	LA	2 at DC	1	W
08/09/1997	LA	2 at DC	4	L						06/11/2006	LA	1 vs DC	1	T	09/18/2010	LA	2 vs DC	1	W
					03/23/2002	LA	2 vs DC	1	W (OT)	08/26/2006	LA	5 at DC	2	W					
07/10/1998	LA	0 at DC	3	L	06/29/2002	LA	0 at DC	1	L (OT)	06/02/2007	LA	0 vs DC	0	T	04/09/2011	LA	1 at DC	1	T
07/25/1998	LA	0 vs DC	1	L	09/06/2003	LA	1 at DC	2	L'	08/09/2007	LA	0 at DC	1	L	06/03/2011	LA	0 vs DC	0	T
06/19/1999	LA	2 at DC	1	W	09/20/2003	LA	1 vs DC	0	W (OT)										
09/25/1999	LA	0 vs DC	2	L															

ALL-TIME POSTSEASON RESULTS

10/20/1996 LA 2 vs DC 3 L (OT) 11/21/1999 LA 0 vs DC 2 L

		GAL		D.C. UNITED						
Category	1	2	ОТ	Tot.	1	2	ОТ	Tot.		
Goals	23	33	2	58	25	22	- 1	48		
Shots	192	238	5	435	209	233	2	444		
Shots on Goal	96	115	2	213	100	101	1	202		
Fouls	289	269	5	563	279	271	3	553		
Offsides	71	82	- 1	154	62	62	0	124		
Corner Kicks	68	82	0	150	101	98	0	199		

GOALS SCORED IN 15-MINUTE INTERVALS:

	1-15	16-30	31-45	46-60	61-75	76-90	OT	Total
LA	4	9	10	8	8	17	2	58
DC	9	6	10	10	7	5	1	48

ALL-TIME REGULAR-SEASON SERIES LEADERS:

		GALAXY		D.C. UNITED
Goals	12	Landon Donovan	7	Jaime Moreno
Assists	7	Cobi Jones	6	Marco Etcheverry
Shots	37	Cobi Jones	43	Jaime Moreno
Shots on Goal	19	Cobi Jones	20	Jaime Moreno
Fouls Committed	34	Cobi Jones	29	Bryan Namoff
Fouls Suffered	56	Cobi Jones	46	Jaime Moreno
Wins	9	Kevin Hartman	3	3 players tied
Losses	8	Kevin Hartman	4	Nick Rimando
Shutouts	3	Kevin Hartman	3	Scott Garlick
Saves	82	Kevin Hartman	28	Nick Rimando
Goals Allowed	28	Kevin Hartman	12	Nick Rimando

ALL-TIME REGULAR-SEASON SERIES GAME HIGHS:

		GALAXY		D.C. UNITED
Goals	3	Moreno/Donovan	2	3 players tied
Assists	3	Andreas Herzog (5/19/04)	2	4 players tied
Shots	6	3 players tied	7	Luciano Emilio (twice)
Shots on Goal	3	14 players tied	6	Luciano Emilio (6/29/08)
Fouls Committed	7	Luis Hernandez (6/28/00)	7	Dema Kovalenko (9/20/03)
Fouls Suffered	10	Cobi Jones (9/25/99)	8	Etcheverry/Quaranta
Saves	10	Kevin Hartman (5/19/04)	11	Mike Ammann (8/11/01)
Goals Allowed	4	Hartman/Cronin	5	Perkins/Crayton

CURRENT LA GALAXY PLAYERS CAREER STATISTICS VS. D.C. UNITED (17-13-8)

UNF	POS	PLAYER	GP	GS	MIN	G	Α	SHT	SOG	FC	FS	OFF	CK	С	Ε	
10	М	Landon Donovan	18	18	1624	14	3	46	28	22	38	8	15	6	0	
14	F	Edson Buddle	22	16	1565	6	2	53	24	28	31	19	0	-1	0	
18	М	Mike Magee	21	18	1304	4	2	34	12	27	34	- 1	13	4	0	
9	F	Chad Barrett	10	7	576	2	-1	20	13	6	6	6	0	0	0	
17	F	Adam Cristman	6	-1	249	- 1	- 1	10	4	4	7	- 1	0	0	0	
6	D	Frankie Hejduk	21	21	1850	0	4	17	8	28	39	7	- 1	7	0	
23	M	David Beckham	7	5	495	0	2	4	4	4	7	0	14	2	0	
-11	F	Pat Noonan	21	17	1361	0	2	25	-11	26	28	8	2	4	0	
5	D	Sean Franklin	7	7	630	0	-1	5	0	8	3	0	0	0	0	
29	D	Andrew Boyens	5	5	405	0	0	2	1	10	3	0	0	-1	0	
30	M	Paolo Cardozo	2	0	37	0	0	0	0	- 1	0	0	- 1	0	0	
20	D	A.J. DeLaGarza	5	5	450	0	0	0	0	3	9	0	0	0	0	
2	D	Todd Dunivant	16	15	1376	0	0	12	7	15	16	0	4	2	0	
4	D	Omar Gonzalez	6	6	540	0	0	3	1	7	3	0	0	2	0	
6	D	Bryan Jordan	2	0	36	0	0	1	0	0	0	0	0	0	0	
19	M	Juninho	4	4	275	0	0	5	2	3	3	0	0	0	0	
22	D	Leonardo	1	1	90	0	0	0	0	0	2	0	0	0	0	
28	M	Kyle Nakazawa	2	0	41	0	0	1	1	0	0	0	0	0	0	
12	GK	Josh Saunders	2	2	180	0	0	0	0	0	0	0	0	0	0	
26	MID	Michael Stephens	1	0	28	0	0	0	0	0	0	0	0	0	0	
		Team totals	38	38	3439	58	49	435	213	563	543	154	150	68	5	
		Opponent totals	38	38	3439	48	50	444	202	553	546	124	199	76	8	
LINIE	DOC	COALKEEDED	CD CC	MAIN	CUT		, ,		A DC	D.	***			_	_	

UNF	POS	GOALKEEPER	GP	GS	MIN	SHTS	SV	GΑ	GAA	PG	PA	W	L	т	SO	ОТ
12	GK	Josh Saunders	2	2	180	10	7	2	1.00	- 1	1	0	0	2	1	0-0-0
		Team totals	38	38	3439	202	149	48	1.26	6	6	17	13	8	8	2-1-0
		Opponent totals	38	38	3439	213	145	58	1.52	8	9	13	17	8	11	1-2-0





FC DALLAS

Founded:	1996
Home Field:	FC Dallas Stadium
MLS Capacity:	20,500
MLS Cup Titles:	None
U.S. Open Cup Titles:	1 (1997)
CONCACAF Champions League Titles:	None

DIRECTORY	
Investor/Operator:	
President and CEO:	Doug Quinn
Head Coach:	Schellas Hyndman
Assistant Coaches:	John Ellinger, Marco Ferruzzi

Saturday, April 28 – vs. FC Dallas • Saturday, July 28 – at FC Dallas • Sunday, August 26 – vs. FC Dallas

LA GALAXY VS. FC DALLAS ALL-TIME REGULAR-SEASON RESULTS

LA Galaxy record: 26-19-9 - Home games: 19-5-3; Road games: 7-14-6

					,						-,	_	9					
07/17/1996					10/03/1999	LA	3 at DAL 4		06/28/2003					04/12/2007				
08/25/1996									08/30/2003	LA	Z VS DAL			06/09/2007				
09/19/1996	LA	2 at DAL	1	W	04/15/2000	LA	2 vs DAL 1	W						09/23/2007	LA	2 vs DAL	۱ '	W
09/22/1996	LA	2 vs DAL	1	W	05/13/2000	LA	1 at DAL 1	T (OT)	05/08/2004	LA	3 at DAL 1		W					
					07/01/2000	LA	2 at DAL 4	L	05/29/2004	LA	4 vs DAL		W	05/18/2008	LA	5 at DAL	١ '	W
04/26/1997	LA	1 vs DAL	1	SOL	09/06/2000	LA	0 vs DAL 1	L	09/18/2004	LA	0 at DAL 2	2	Ĺ	07/27/2008	LA	0 at DAL	4	Ĺ
07/25/1997									10/09/2004					10/26/2008				
09/14/1997					05/10/2001	1.4	0 vs DAL 0	T (OT)	10/07/2004		I IS DAL	•	"	10/20/2000		I IS DAL		
09/19/1997							0 at DAL 0		04/30/2005	1.4	2 DAL (١.	w	05/23/2009	1.4	1 -4 DAL		_
09/19/1997	LA	Z VS DAL	1	W	00/30/2001	LA	U at DAL U											
									06/18/2005	LA	0 at DAL		L	09/12/2009	LA	3 vs DAL (5	L
05/23/1998	LA	4 vs DAL	1	W	04/13/2002	LA	1 vs DAL 1	T (OT)	09/21/2005	LA	1 at DAL 4	1	L					
06/04/1998	LA	8 at DAL	1	W	04/20/2002	LA	1 at DAL 1	T (OT)	10/01/2005	LA	2 vs DAL		W	05/20/2010	LA	1 at DAL (י כ	W
07/29/1998	LA	0 at DAL	3	L	06/22/2002	LA	3 vs DAL 0	w`						10/24/2010	LA	2 vs DAL	١ '	W
09/02/1998	IΔ	3 vs DAI	0	W	08/24/2002	IΔ	0 at DAL 1	L (OT)	05/10/2006	IΔ	0 of DAI	1	I .					
03/02/1330		0 10 27 12	•		00/21/2002			-(0.)	08/20/2006					05/01/2011	IΔ	1 of DAL 1)	
03/28/1999	1.4	0 DAI	٨	COW/	04/12/2002	1.4	1 at DAL 1	T (OT)	10/07/2006					08/06/2011				
														00/00/2011	LA	3 VS DAL	1	**
08/14/1999					05/17/2003	LA	1 at DAL 1	1 (01)	10/14/2006	LA	5 vs DAL 2	2	W					
08/28/1999	LA	0 at DAL	1	L														

ALL-TIME POSTSEASON RESULTS

10/05/1997	LA	0 vs DAL	0	SOL	10/01/1998	LA	6 vs DAL 1	W	10/31/1999 LA 2 vs DAL 1	W	11/14/2010 LA 0 vs DAL 3 L
10/08/1997	LA	0 at DAL	3	L	10/04/1998	LA	3 at DAL 2	W	11/07/1999 LA 2 at DAL 2	SOL	
									11/11/1999 IA 3 vs DAI 1	W	

		GAL		FC DALLAS						
Category	1	2	OT	Tot.	1	2	ОТ	Tot.		
Goals	41	57	0	98	40	34	- 1	75		
Shots	356	412	12	780	337	342	10	689		
Shots on Goal	155	198	5	358	156	158	2	316		
Fouls	391	349	10	750	410	367	17	794		
Offsides	47	74	2	123	66	102	0	168		
Corner Kicks	130	107	3	330	107	122	10	230		

GOALS SCORED IN 15-MINUTE INTERVALS:

	1-15	16-30	31-45	46-60	61-75	76-90	ОТ	Tota		
LA	8	16	17	16	17	24	0	98		
DAL	11	11	18	9	10	15	1	75		

ALL-TIME REGULAR-SEASON SERIES LEADERS:

		GALAXY		FC DALLAS
Goals	9	Landon Donovan	10	Jason Kreis
Assists	- 11	Cobi Jones	7	Jason Kreis
Shots	52	Cobi Jones	85	Jason Kreis
Shots on Goal	27	Jones/Ruiz	39	Jason Kreis
Fouls Committed	32	Cobi Jones	42	Jason Kreis
Fouls Suffered	85	Cobi Jones	48	Oscar Pareja
Wins	16	Kevin Hartman	5	Matt Jordan
Losses	9	Kevin Hartman	7	Mark Dodd
Shutouts	9	Kevin Hartman	6	Matt Jordan
Saves	130	Kevin Hartman	69	Mark Dodd
Goals Allowed	31	Kevin Hartman	30	Mark Dodd

ALL-TIME REGULAR-SEASON SERIES GAME HIGHS:

		GALAXY		FC DALLAS
Goals	3	Karapetyan/Buddle	2	7 players tied
Assists	3	3 players tied	2	9 players tied
Shots	8	Carlos Ruiz (8/30/03)	10	Jason Kreis (6/30/01)
Shots on Goal	5	Hurtado/Ruiz	5	Eck/Cooper
Fouls Committed	6	3 players tied	9	Daniel Peinado (4/26/97)
Fouls Suffered	7	Peter Vagenas (6/22/02)	7	Damian (5/23/98)
Saves	10	Kevin Hartman (twice)	11	Mark Dodd (9/19/96)
Goals Allowed	6	Donovan Ricketts (9/12/09)	8	Mark Dodd (6/4/98)

CURRENT LA GALAXY PLAYERS CAREER STATISTICS VS. FC DALLAS (26-19-9)

UNF	POS	PLAYER	GP	GS	MIN	G	Α	SHT	SOG	FC	FS	OFF	СК	С	Ε
10	М	Landon Donovan	29	28	2525	17	12	70	37	32	58	14	54	6	0
14	F	Edson Buddle	19	14	1381	11	2	62	26	23	19	14	0	2	0
11	F	Pat Noonan	15	10	876	5	4	18	12	6	15	4	5	0	0
18	М	Mike Magee	18	-11	1098	5	1	30	15	19	20	- 1	7	2	0
9	F	Chad Barrett	12	9	786	2	2	24	10	9	5	10	0	-1	0
19	М	Juninho	4	4	360	2	1	3	2	6	4	0	- 1	1	0
23	М	David Beckham	7	7	622	1	5	- 11	2	5	7	0	30	3	0
17	F	Adam Cristman	8	5	446	1	0	13	7	6	7	4	0	1	0
20	D	A.J. DeLaGarza	6	6	495	-1	0	3	2	2	2	0	0	0	0
4	D	Omar Gonzalez	6	6	540	-1	0	5	3	8	3	0	0	1	0
2	D	Todd Dunivant	21	20	1813	0	2	9	5	19	11	3	0	0	0
29	D	Andrew Boyens	5	5	405	0	0	1	0	3	2	0	0	0	0
30	M	Paolo Cardozo	- 1	0	18	0	0	- 1	0	- 1	- 1	0	2	0	0
5	D	Sean Franklin	7	5	515	0	0	5	0	6	5	- 1	0	0	0
38	GK	Bill Gaudette	- 1	1	90	0	0	0	0	0	0	0	0	0	0
6	D	Bryan Jordan	2	0	48	0	0	0	0	- 1	1	0	0	0	0
28	M	Kyle Nakazawa	2	2	111	0	0	2	0	0	0	0	2	0	0
12	GK	Josh Saunders	- 1	- 1	90	0	0	0	0	0	0	0	0	0	0
26	M	Michael Stephens	2	- 1	92	0	0	2	1	3	1	0	0	2	0
		Team totals	54	54	4936	98	96	780	358	750	782	123	330	84	4
		Opponent totals	54	54	4936	75	76	689	316	794	732	168	239	91	10

UNF	POS	GOALKEEPER	GP	GS	MIN	2H12	24	GA	GAA	PG	PA	W	L		20	OI
38	GK	Bill Gaudette	- 1	- 1	90	4	2	- 1	1.00	0	0	-1	0	0	0	0-0-0
12	GK	Josh Saunders	1	- 1	90	2	1	1	1.00	0	0	-1	0	0	0	0-0-0
		Team totals	54	54	4936	316	227	75	1.37	4	5	26	19	9	12	0-1-7
		Opponent totals	54	54	4936	358	250	98	1.79	8	10	19	26	9	11	1-0-7





HOUSTON DYNAMO

Founded:	2006
Home field:	
MLS Capacity:	22,000
MLS Cup Titles:	2 (2006, 2007)
U.S. Open Cup Titles:	None
CONCACAF Champions League Titles:	
. 3	

DIRECTORY

Investor/Operator:	AEG, Brener International Group, Golden Boy Promotions
President of Business Operations:	
	Wade Barrett, Steve Ralston
Goalkooper Coach:	Tim Hanley

2011 HEAD-TO-HEAD

Saturday, May 26 – at Houston Dynamo

LA GALAXY VS. HOUSTON DYNAMO ALL-TIME REGULAR-SEASON RESULTS

LA Galaxy record: 6-4-4 - Home games: 3-2-2; Road games: 3-3-2

00/03/200	JO LA	I at nou z	L	U4/U0/ZUU/	LA	U OUT HOU U	- 1	04/19/2000	LA	Z VS HOU Z	- 1	04/10/2010	LA	Z at nou u	77
06/24/200	06 LA	0 vs HOU 0	T	09/16/2007	LA	1 vs HOU 3	L	10/18/2008	LA	0 at HOU 3	L	06/05/2010	LA	4 vs HOU 1	W
08/09/200	06 LA	1 at HOU 0	W	10/07/2007	LA	2 at HOU 1	W								
09/10/200	06 LA	1 vs HOU 2	L					06/28/2009	LA	1 vs HOU 0	W	05/25/2011	LA	1 vs HOU 0	W
								10/18/2009	LA	0 at HOU 0	T	10/23/2011	LA	1 at HOU 3	L

ALL-TIME POSTSEASON RESULTS

11/13/2009 LA 2 vs HOU 0 W (AET) 11/20/2011 LA 1 vs HOU 0 W

		GAL	AXY		DYNAMO							
Category	1	2	ОТ	Tot.	1	2	ОТ	Tot.				
Goals	10	7	0	17	10	7	0	17				
Shots	81	88	0	169	78	72	0	150				
Shots on Goal	29	39	0	68	29	24	0	53				
Fouls	135	108	0	243	100	102	0	202				
Offsides	8	8	0	16	29	32	0	61				
Corner Kicks	28	21	٥	40	30	47	٥	77				

GOALS SCORED IN 15-MINUTE INTERVALS:

	1-15	16-30	31-45	46-60	61-75	76-90	ОТ	Tota
LA	1	5	4	2	2	3	0	17
HOU	2	6	2	3	2	2	0	17

ALL-TIME REGULAR-SEASON SERIES LEADERS:

		GALAXY		DYNAMO
Goals	4	Landon Donovan	4	Dwayne De Rosario
Assists	4	Michael Stephens	4	Brad Davis
Shots	21	Landon Donovan	23	Ching/De Rosario
Shots on Goal	12	Landon Donovan	9	Ching/De Rosario
Fouls Committed	19	Alan Gordon	26	Brian Ching
Fouls Suffered	14	Landon Donovan	31	Brian Ching
Wins	4	Donovan Ricketts	4	Pat Onstad
Losses	2	Kevin Hartman	5	Pat Onstad
Shutouts	4	Donovan Ricketts	4	Pat Onstad
Saves	12	Kevin Hartman	36	Pat Onstad
Goals Allowed	4	3 players tied	13	Pat Onstad

ALL-TIME REGULAR-SEASON SERIES GAME HIGHS:

		GALAXY		DYNAMO
Goals	2	3 players tied	1	13 players tied
Assists	3	Michael Stephens (6/5/10)	2	Brad Davis (6/3/06)
Shots	6	3 players tied	7	Dwayne De Rosario (4/19/08)
Shots on Goal	5	Edson Buddle (4/19/08)	3	Brad Davis (6/3/06)
Fouls Committed	5	Marcelo Saragosa (6/3/06)	6	Brian Ching (9/10/06)
Fouls Suffered	6	Gavin Glinton (9/16/07)	5	Alejandro Moreno (twice)
Saves	4	5 players tied	7	Tony Caig (4/19/08)
Goals Allowed	3	3 players tied	4	Pat Onstad (6/5/10)

CURRENT LA GALAXY PLAYERS CAREER STATISTICS VS. HOUSTON DYNAMO (6-5-4)

UNF	POS	PLAYER	GP	GS	MIN	G	Α	SHT	SOG	FC	FS	OFF	CK	С	E	
10	M	Landon Donovan	10	9	847	4	3	21	12	15	14	- 1	23	0	0	
14	F	Edson Buddle	9	8	692	2	0	20	-11	14	6	5	0	2	0	
18	M	Mike Magee	6	5	430	- 1	2	7	4	9	10	0	3	2	0	
- 11	F	Pat Noonan	6	3	274	- 1	2	8	3	- 1	10	1	0	0	0	
2	D	Todd Dunivant	10	10	855	- 1	- 1	3	2	-11	7	0	5	-1	0	
17	F	Adam Cristman	5	4	320	- 1	0	8	6	-11	13	0	0	0	0	
32	F	Jack McBean	1	- 1	90	- 1	0	- 1	1	- 1	4	3	0	0	0	
26	M	Michael Stephens	4	3	281	0	4	2	0	0	- 1	0	0	0	0	
5	D	Sean Franklin	7	6	585	0	3	3	2	5	4	0	0	-1	0	
23	M	David Beckham	2	2	180	0	2	5	2	4	2	0	- 1	-1	0	
9	F	Chad Barrett	10	9	697	0	- 1	19	5	13	7	3	0	-1	0	
29	D	Andrew Boyens	5	5	450	0	0	0	0	7	5	0	0	1	0	
20	D	A.J. DeLaGarza	5	4	372	0	0	0	0	3	2	0	0	0	0	
38	GK	Bill Gaudette	- 1	- 1	90	0	0	0	0	0	0	0	0	0	0	
4	D	Omar Gonzalez	5	5	422	0	0	- 1	0	7	2	0	0	-1	0	
16	M	Hector Jimenez	- 1	- 1	90	0	0	0	0	- 1	0	- 1	5	0	0	
6	D	Bryan Jordan	2	- 1	58	0	0	- 1	- 1	2	0	0	0	0	0	
19	M	Juninho	3	3	230	0	0	4	2	5	5	0	2	-1	0	
15	M	Dan Keat	- 1	- 1	90	0	0	- 1	0	2	2	0	0	0	0	
22	D	Leonardo	- 1	- 1	90	0	0	- 1	- 1	3	0	0	0	0	0	
28	M	Kyle Nakazawa	3	3	250	0	0	7	4	4	- 1	0	5	-1	0	
12	GK	Josh Saunders	- 1	- 1	90	0	0	0	0	0	0	0	0	0	0	
		Team totals	15	15	1350	17	19	169	68	243	202	16	49	29	0	
		Opponent totals	15	15	1350	17	14	150	53	202	242	61	77	23	4	

GP GS MIN SHTS SV GA GAA PG PA W L T SO OT1 1 90 6 5 1 1.00 0 0 0 0 1 0 0-0-0

15 15 1350 68 45 17 1.13 1 1 5 6

1 1 90 4 2 3 3.00 0 0 0 1 0 0 0-0-0

15 15 1350 53 36 17 1.13 1 1 6 5 4 7 0-0-0

UNF POS GOALKEEPER

Team totals

Opponent totals

38 GK Bill Gaudette 12 GK Josh Saunders





MONTREAL IMPACT

MONTHEAC IIII ACT	
Founded:	2012
Home Field:	Olympic Stadium/Stade Saputo
MLS Capacity:	
MLS Cup Titles:	None
Nutrilite Canadian Championship Titles:	
CONCACAF Champions League Titles:	

DIRECTORY

Owners:	Saputo Family
President:	Joey Saputo
	Nick De Santis
	Jesse Marsch
Goalkeener Coach:	Preston Burno

2011 HEAD-TO-HEAD Saturday, May 12 – at Montreal Impact











NEW ENGLAND REVOLUTION

THE THE WILL INCOME THE	
Founded:	1996
Home field:	Gillette Stadium
MLS Capacity:	
MLS Cup Titles:	
U.S. Open Cup Titles:	
CONCACAF Champions League Titles:	
SuperLiga Titles:	

DIRECTORY

Investor/Operator:	Robert K. Kraft, Jonathan A. Kraft and the Kraft Family
President:	Brian Bilello
General Manager:	Michael Burns
Head Coach:	Jay Heaps
Assistant Coaches:	Jav Miller
Goalkeeper Coach:	Remi Roy

2011 HEAD-TO-HEAD

Saturday, March 31 - vs. New England Revolution

NEW ENGLAND REVOLUTION

LA GALAXY VS. NEW ENGLAND REVOLUTION ALL-TIME REGULAR-SEASON RESULTS

LA Galaxy record: 16-13-6 - Home games: 10-4-4; Road games: 6-9-2

06/06/1996 LA 2 at NE 2 07/04/1996 LA 0 vs NE 1	L 05/24/20	00 LA 2 vs NE 2 T (0 00 LA 1 at NE 2 L	OT) 04/03/2004 LA 3 05/01/2004 LA 1	07/04/2008 LA 1 vs NE 2 L 08/30/2008 LA 2 at NE 2 T
08/08/1996 LA 1 vs NE 0 06/08/1997 LA 0 at NE 0	05/26/20	01 LA 2 vs NE 0 W 01 LA 2 at NE 3 L	07/04/2005 LA 1 07/27/2005 LA 1	07/04/2009 LA 1 vs NE 0 W 08/08/2009 LA 2 at NE 1 W
07/04/1997 LA 2 vs NE 0 08/14/1997 LA 1 at NE 1	SOW 05/25/20	02 LA 2 at NE 3 L	04/01/2006 LA 0	03/27/2010 LA 1 vs NE 0 W
06/07/1998 LA 5 vs NE 1 08/22/1998 LA 5 at NE 1	W 05/10/20	02 LA 2 vs NE 1 W 03 LA 0 at NE 2 L 03 LA 2 vs NE 2 T ((05/06/2006 LA 0 DT) 05/12/2007 LA 2	07/10/2010 LA 0 at NE 2 L 03/20/2011 LA 1 vs NE 1 T
05/23/1999 LA 1 vs NE 0	08/23/20	03 LA 2 vs NE 1 W (05/28/2011 LA 1 at NE 0 W

ALL-TIME POSTSEASON RESULTS

10/20/2002 LA 1 vs NE 0 W (AET)

11/13/2005 LA 1 at NE 0 W (AET)

GALAXY				REVOLUTION					
Category	1	2	ОТ	Tot.	1	2	ОТ	Tot.	
Goals	20	33	- 1	54	19	28	0	47	
Shots	197	271	6	474	166	200	2	368	
Shots on Goal	90	128	2	220	71	97	- 1	169	
Fouls	246	257	6	509	271	262	4	537	
Offsides	42	54	3	99	49	41	0	90	
Corner Kicks	90	110	0	200	74	72	1	147	

GOALS SCORED IN 15-MINUTE INTERVALS:

	1-15	16-30	31-45	46-60	61-75	76-90	ОТ	Tota
LA		6						
NE	5	3	11	9	11	8	0	47

ALL-TIME REGULAR-SEASON SERIES LEADERS:

		GALAXY		REVOLUTION
Goals	10	Cobi Jones	8	Taylor Twellman
Assists	10	Mauricio Cienfuegos	4	Steve Ralston
Shots	40	Cobi Jones	41	Taylor Twellman
Shots on Goal	25	Cobi Jones	21	Taylor Twellman
Fouls Committed	21	Greg Vanney	37	Shalrie Joseph
Fouls Suffered	55	Cobi Jones	40	Taylor Twellman
Wins	7	Kevin Hartman	6	Matt Reis
Losses	6	Kevin Hartman	3	3 players tied
Shutouts	2	3 players tied	4	Matt Reis
Saves	49	Kevin Hartman	53	Matt Reis
C 1 AH 1	25	IZ 1 11 4	10	14 D .

ALL-TIME REGULAR-SEASON SERIES GAME HIGHS:

		GALAXY		REVOLUTION
Goals	3	Cobi Jones (8/22/98)	2	5 players tied
Assists	3	Hermosillo/Cienfuegos	2	Ramos/Cancela
Shots	8	Cobi Jones (8/22/98)	7	4 players tied
Shots on Goal	7	Cobi Jones (8/22/98)	5	Alberto Naveda (6/6/96)
Fouls Committed	6	3 players tied	5	6 players tied
Fouls Suffered	6	Carlos Ruiz (8/23/03)	9	Taylor Twellman (5/1/04)
Saves	8	Jorge Campos (6/6/96)	8	Jeff Causey (twice)
Goals Allowed	4	Kevin Hartman (5/6/06)	5	3 players tied

CURRENT LA GALAXY PLAYERS CAREER STATISTICS VS. NEW ENGLAND REVOLUTION (16-13-6)

UNF	POS	PLAYER	GP	GS	MIN	G	Α	SHT	SOG	FC	FS	OFF	СК	С	E
10	М	Landon Donovan	19	18	1660	7	9	35	19	17	30	7	29	2	0
14	F	Edson Buddle	27	21	1939	7	2	80	28	39	25	16	0	4	0
9	F	Chad Barrett	18	14	1109	4	4	39	19	22	12	13	0	6	1
18	М	Mike Magee	18	12	1059	4	2	21	11	16	23	6	18	0	0
23	М	David Beckham	5	5	436	- 1	- 1	6	3	5	13	0	18	1	0
19	М	Juninho	4	4	350	- 1	0	5	- 1	7	4	0	2	0	0
2	D	Todd Dunivant	15	15	1360	0	2	5	3	6	8	3	2	0	0
- 11	F	Pat Noonan	5	2	230	0	2	8	2	- 1	- 1	3	0	0	0
28	М	Kyle Nakazawa	2	2	155	0	- 1	3	1	2	- 1	0	0	0	0
29	D	Andrew Boyens	6	6	540	0	0	1	0	7	5	0	0	2	0
30	M	Paolo Cardozo	2	0	55	0	0	2	2	- 1	-1	1	0	0	0
17	F	Adam Cristman	1	0	21	0	0	1	0	3	0	0	0	0	0
20	D	A.J. DeLaGarza	4	4	360	0	0	0	0	2	5	0	0	0	0
5	D	Sean Franklin	6	6	540	0	0	2	0	2	4	0	0	0	0
38	GK	Bill Gaudette	3	3	270	0	0	0	0	0	0	0	0	1	0
4	D	Omar Gonzalez	4	4	360	0	0	4	3	4	5	0	0	0	0
6	D	Bryan Jordan	2	0	24	0	0	0	0	2	0	1	0	1	0
22	D	Leonardo	3	3	270	0	0	1	0	- 1	- 1	0	0	0	0
12	GK	Josh Saunders	2	2	180	0	0	0	0	0	0	0	0	0	0
26	М	Michael Stephens	3	- 1	111	0	0	3	1	0	1	0	0	0	0
		Team totals	35	35	3178	54	67	474	220	509	522	99	200	59	1
		Opponent totals	35	35	3178	47	40	368	169	537	493	90	147	66	5
		Opponent totals													5

GP GS MIN SHTS SV GA GAA PG PA W L T SO 2 2 180 4 1 0.50 0 0 1 0 1 1 5 3 3 270 21 17 4 1.33 0 0 1 2 0 1 35 35 3178 169 112 47 1.33 6 7 16 13 6 8 35 35 3178 220 157 54 1.53 1 2 13 16 6 7 Opponent totals

0-0-0

1-0-2



NEW YORK RED BULLS

NEW YORK RED BULLS

Founded:	1996
Home Field:	Red Bull Arena
MLS Capacity:	25.000
MLS Cup Titles:	
U.S. Open Cup Titles:	
CONCACAF Champions League Titles:	

.Red Bull GmbH

DIRECTORY Investor/Operator:

Sporting Director/	Selicial Mallager
Technical Director:	Ricardo Campos
	Hans Backe
	Jan Halvor Halvorsen. Mike Petke
Goalkeeper Coach:	Todd Hoffard

2011 HEAD -TO-HEAD

08/21/1999 LA 4 vs MET 1 W

Saturday, May 5 - vs. New York Red Bulls

LA GALAXY VS. NEW YORK RED BULLS **ALL-TIME REGULAR-SEASON RESULTS**

LA Galaxy record: 15-16-6 - Home games: 8-5-4; Road games: 7-11-2

				-			_				-						
04/13/1996	LA	2 vs MET 1	W	04/29/2000	LA	1 at MET 0	W	06/19/2004	LA	1 at MET 2	. L		05/10/2008	LA	1 vs NY	2	L
06/09/1996	LA	4 at MET 0	W	06/03/2000	LA	0 vs MET 2	L	06/23/2004	LA	0 vs MET 3	L		07/19/2008	LA	2 at NY	2	T
07/21/1996	LA	3 vs MET 0	W					08/08/2004	LA	0 at MET 3	L						
09/10/1996	LA	1 at MET 3	L	05/12/2001	LA	0 at MET 2	L						05/02/2009	LA	1 vs NY	0	W
				06/23/2001	LA	2 vs MET 0	W	06/04/2005	LA	2 vs MET 2	? T	•	07/16/2009	LA	3 at NY	1	W
05/04/1997	LA	0 at MET 0	SOL					07/09/2005	LA	1 at MET 2	. L						
07/20/1997	LA	4 at MET 0	W	06/15/2002	LA	0 at MET 5	L						08/14/2010	LA	1 at NY	0	W
09/04/1997	LA	1 vs MET 3	L	08/31/2002	LA	3 vs MET 0	W						09/24/2010	LA	0 vs NY	2	L
								06/17/2006	LA	1 at NY 2	! L						
		3 vs MET 2				1 at MET 1		07/04/2006	LA	1 vs NY 0	١ (05/07/2011				
04/11/1998	LA	3 at MET 2	W	06/21/2003	LA	0 at MET 1	L						10/04/2011	LA	0 at NY	2	L
				08/16/2003	LA	1 vs MET 1	T (OT)	08/18/2007									
05/01/1000	1.4	0 at MFT 0	SOM.					10/18/2007	1.4	1 ve NY 1	т	•					

ALL-TIME POSTSEASON RESULTS

00/22/2001	1.4	1 MET 1	T (OT)	10/30/2011	1.4	1 . (NIV	٨	14/	
09/23/2001	LA	1 vs MET 1	1 (01)	10/30/2011	LA	I OT INT	U	W	
09/26/2001	LA	1 at MET 4	L	11/03/2011	LA	2 vs NY	1	W	
09/29/2001	LA	4 vs MET 2	W (OT/SD)						

		GALAXY			F	RED BULLS						
Category	1	2	ОТ	Tot.	1	2	ОТ	Tot.				
Goals	29	24	0	53	26	28	0	54				
Shots	219	251	5	475	221	260	- 1	482				
Shots on Goal	97	102	2	201	100	116	0	216				
Fouls	248	283	3	534	248	258	4	510				
Offsides	57	63	0	120	61	68	0	129				
Corner Kicks	72	107	- 1	180	65	86	٥	151				

GOALS SCORED IN 15-MINUTE INTERVALS:

	1-15	16-30	31-45	46-60	61-75	76-90	ОТ	Tota
LA	13	9	7	6	6	12	0	53
NY	4	8	14	11	9	8	0	54

ALL-TIME REGULAR-SEASON SERIES LEADERS:

		GALAXY		RED BULLS
Goals	7	Cobi Jones	6	Juan Pablo Angel
Assists	10	Cobi Jones	4	Amado Guevara
Shots	43	Cobi Jones	35	Juan Pablo Angel
Shots on Goal	23	Cobi Jones	21	Juan Pablo Angel
Fouls Committed	26	Cienfuegos/Jones	21	Mike Magee
Fouls Suffered	43	Cobi Jones	21	Tab Ramos
Wins	8	Kevin Hartman	4	Tony Meola
Losses	8	Kevin Hartman	7	Tony Meola
Shutouts	5	Kevin Hartman	2	3 players tied
Saves	78	Kevin Hartman	45	Tony Meola
Goals Allowed	30	Kevin Hartman	23	Tony Meola

ALL-TIME REGULAR-SEASON SERIES GAME HIGHS:

		GALAXY		RED BULLS
Goals	3	Hurtado/Ruiz	4	Mamadou Diallo (6/15/02)
Assists	3	Greg Vanney (8/21/99)	3	Andy Williams (6/15/02)
Shots	8	Cobi Jones (4/19/03)	9	Juan Pablo Angel (8/18/07)
Shots on Goal	4	5 players tied	6	3 players tied
Fouls Committed	5	13 players tied	6	Alvarez/Magee
Fouls Suffered	7	Marcelo Saragosa (6/23/04)	7	Mamadou Diallo (6/15/02)
Saves	10	Hartman/Cannon	9	Mike Ammann (6/3/00)
Goals Allowed	5	Hartman/Cannon	4	4 players tied

CURRENT LA GALAXY PLAYERS CAREER STATISTICS VS. NEW YORK RED BULLS (15-16-6)

UN	IF POS	PLAYER		SP.	GS	MIN	G	Α	SHT	SOG	FC	FS	OFF	СК	С	Ε	
- 11	F	Pat Noonan	- :	21	19	1582	12	7	50	28	15	27	11	- 1	4	0	
10	М	Landon Donovan		14	13	1200	9	4	34	15	14	24	8	17	2	0	
14	F	Edson Buddle		19	11	1066	7	1	33	16	30	27	17	- 1	0	0	
9	F	Chad Barrett		17	11	930	4	2	28	17	7	11	15	0	1	0	
23	M	David Beckham		8	7	632	0	3	12	3	4	13	2	43	2	0	
2	D	Todd Dunivant		13	13	1180	0	2	4	2	12	10	2	8	2	0	
19	М	Juninho		4	4	340	0	1	3	1	5	6	0	0	0	0	
29	D	Andrew Boyens		3	2	188	0	0	0	0	3	3	0	0	0	1	
30	M	Paolo Cardozo		1	1	90	0	0	-1	1	0	5	0	0	0	0	
17	F	Adam Cristman		8	4	399	0	0	8	5	10	5	7	0	0	0	
20	D	A.J. DeLaGarza		5	4	405	0	0	-1	0	4	4	0	0	2	0	
5	D	Sean Franklin		5	5	450	0	0	0	0	3	-1	0	0	1	0	
38	GK	Bill Gaudette		4	4	360	0	0	0	0	0	0	0	0	0	0	
4	D	Omar Gonzalez		5	5	450	0	0	0	0	4	4	0	0	0	0	
16	M	Hector Jimenez		1	0	25	0	0	0	0	0	0	0	0	0	0	
6	D	Bryan Jordan		3	0	67	0	0	0	0	0	0	0	0	0	0	
22	D	Leonardo		1	1	45	0	0	0	0	0	0	0	0	0	0	
18	M	Mike Magee		3	1	123	0	0	0	0	0	- 1	0	0	0	0	
26	M	Michael Stephens		2	2	180	0	0	2	1	0	0	0	0	0	0	
		Team totals	:	37	37	3350	53	62	475	201	534	497	120	180	65	3	
		Opponent totals	:	37	37	3350	54	50	482	216	510	514	129	151	59	4	
UN	IF POS	GOALKEEPER	GP	GS	MIN	SHT	s sv	GA	GA	A PG	PA	W	L 1	r so	C	т	
38	GK	Bill Gaudette	4	4	360	25	17	7	1.7	5 1	2	- 1	3 () 1	0-0	0-0	

332



334





PHILADELPHIA UNION

2010
PPL Park
18,500
None
None
None

DIRECTORY		
CEO & Operating Partner:		Nick Sakiewicz
Investors/Owners:	Christopher Buccini, Robert Buccini, David I	Pollin, Weston Solutions, Inc., Graham Partners
Manager:		Peter Nowak
		John Hackworth
Assistant Coach/Goalkeeping Coordin	nator:	Rob Vartughian
Head of Scouting and Player Develop	oment:	Diego Gutierrez
Reserve Team Coach:		Brendan Burke

2011 HEAD-TO-HEAD

Wednesday, July 4 - vs Philadelphia Union

LA GALAXY VS. PHILADELPHIA UNION ALL-TIME REGULAR-SEASON RESULTS

LA Galaxy record: 3-0-1 - Home games: 2-0-0; Road games: 1-0-1

05/01/2010 LA 3 vs PHI 1 W 10/07/2010 LA 1 at PHI 0 W

04/02/2011 LA 1 vs PHI 0 W 05/11/2011 LA 1 at PHI 1 T

	(GAL	AXY			UNION						
Category	1	2	ОТ	Tot.	1	2	ОТ	Tot.				
Goals	6	0	0	6	0	2	0	2				
Shots	16	28	0	44	9	23	0	32				
Shots on Goal	10	7	0	17	2	7	0	9				
Fouls	20	22	0	42	21	29	0	50				
Offsides	6	7	0	13	6	4	0	10				
Corner Kicks	8	9	0	17	7	5	0	12				

GOALS SCORED IN 15-MINUTE INTERVALS:

	1-15	16-30	31-45	46-60	61-75	76-90	ОТ	Tota
LA	1	3	2	0	0	0	0	6
PHI	0	0	0	0	0	2	0	2

ALL-TIME REGULAR-SEASON SERIES LEADERS:

		GALAXY		UNION
Goals	3	Edson Buddle	1	McInerney/Mwanga
Assists	2	Beckham/Stephens	1	Fred
Shots	7	Juan Pablo Angel	5	Danny Mwanga
Shots on Goal	3	3 players tied	2	Le Toux/McInerney
Fouls Committed	7	Landon Donovan	5	4 players tied
Fouls Suffered	10	Juninho	7	Sheanon Williams
Wins	3	Donovan Ricketts	0	
Losses	0		1	3 players tied
Shutouts	2	Donovan Ricketts	0	
Saves	7	Donovan Ricketts	5	Chris Seitz
Goals Allowed	2	Donovan Ricketts	3	Chris Soitz

ALL-TIME REGULAR-SEASON SERIES GAME HIGHS:

		GALAXY		UNION
Goals	2	Edson Buddle (5/1/10)	- 1	McInerney/Mwanga
Assists	2	Michael Stephens (5/1/10)	1	Fred (5/1/10)
Shots	4	Juan Pablo Angel (5/11/11)	3	Danny Mwanga (5/11/11)
Shots on Goal	2	4 players tied	2	Sebastien Le Toux (10/7/10)
Fouls Committed	3	Landon Donovan (4/2/11)	4	Harvey/Ruiz
Fouls Suffered	5	Juninho (4/2/11)	3	3 players tied
Saves	3	Donovan Ricketts (10/7/10)	5	Chris Seitz (5/1/10)
Goals Allowed	- 1	Donovan Ricketts (twice)	3	Chris Seitz (5/1/10)

CURRENT LA GALAXY PLAYERS CAREER STATISTICS VS. PHILADELPHIA UNION (3-0-1)

UNF	POS	PLAYER	GP	GS	MIN	G	Α	SHT	SOG	FC	FS	OFF	СК	С	Ε
14	F	Edson Buddle	2	2	165	3	- 1	5	3	2	0	6	0	0	0
10	М	Landon Donovan	4	4	360	-1	- 1	6	3	7	9	4	-11	-1	0
9	F	Chad Barrett	4	- 1	137	- 1	0	5	2	0	3	2	0	0	0
20	D	A.J. DeLaGarza	3	3	270	- 1	0	- 1	1	3	3	0	0	-1	0
22	D	Leonardo	1	- 1	90	-1	0	- 1	- 1	2	0	0	0	0	0
-11	F	Pat Noonan	2	2	142	- 1	0	3	3	- 1	- 1	4	0	0	0
23	М	David Beckham	2	2	165	0	2	2	2	0	0	0	6	-1	0
26	M	Michael Stephens	3	3	266	0	2	0	0	2	- 1	0	0	-1	0
29	D	Andrew Boyens	2	- 1	119	0	0	- 1	0	0	0	0	0	0	0
17	F	Adam Cristman	1	0	8	0	0	0	0	- 1	- 1	0	0	-1	0
2	D	Todd Dunivant	4	4	360	0	0	2	0	2	5	0	0	0	0
5	D	Sean Franklin	3	3	270	0	0	2	1	3	- 1	0	0	0	0
4	D	Omar Gonzalez	4	4	360	0	0	4	0	3	0	0	0	2	0
6	D	Bryan Jordan	2	0	37	0	0	0	0	0	-1	0	0	0	0
19	M	Juninho	4	4	328	0	0	2	0	4	10	0	0	0	0
18	M	Mike Magee	2	0	4	0	0	0	0	0	0	0	0	0	0
		Team totals	4	4	360	6	6	44	17	42	50	13	17	10	1
		Opponent totals	4	4	360	2	- 1	32	9	50	42	10	12	9	2

UNF POS GOALKEEPER GP GS MIN SHTS SV GA GAA PG PA W L T SO OT

N	No current Galaxy goalkeepers have played against the Union.														
Team totals	4	4	360	9	7	2	0.50	0	0	3	0	1	2	0-0-0	
0	4	4	240	17	1.1	4	1 50	^	^	^	2	- 1	^	0.00	





PORTLAND TIMBERS

Founded:	2011
Home field:	JELD-WEN Field
MLS Capacity:	
MLS Cup Titles:	
U.S. Open Cup Titles:	
CONCACAF Champions League Titles:	
CONCACAF Champions League Titles:	١٩٥١١٤

DIRECTORY

Owner & President:	Merritt Paulson
Chief Operating Officer:	Mike Golub
General Manager/Technical Director:	
Head Coach:	John Spencer
Assistant Coaches:	Amos Magee, Cameron Knowles
Goalkeeper Coach:	

Saturday, April 14 – vs. Portland Timbers • Sunday, June 17 – vs. Portland Timbers • Saturday, July 14 – at Portland Timbers

LA GALAXY VS. PORTLAND TIMBERS **ALL-TIME REGULAR-SEASON RESULTS**

LA Galaxy record: 1-1-0 - Home games: 1-0-0; Road games: 0-1-0

04/23/2011 LA 3 vs POR 0 W 08/03/2011 LA 0 at POR 3 L

GALAXY TIMBERS Category 2 OT Tot. 2 OT Tot. Goals Shots **Shots on Goal** 3 12 Fouls 16 11 0 27 16 12 0 28 Offsides 0 3 0 - 1 4 0 **Corner Kicks** 5 0 12

GOALS SCORED IN 15-MINUTE INTERVALS:

	1-15	16-30	31-45	46-60	61-75	76-90	ОТ	Tota
LA	2	0	0	0	1	0	0	3
POR	0	1	1	0	1	0	0	3

ALL-TIME REGULAR-SEASON SERIES LEADERS:

		GALAXY		TIMBERS
Goals	2	Landon Donovan	1	3 players tied
Assists	1	4 players tied	1	4 players tied
Shots	4	Landon Donovan	9	Kenny Cooper
Shots on Goal	3	Landon Donovan	3	Kenny Cooper
Fouls Committed	4	Angel/Donovan	7	Diego Chara
Fouls Suffered	5	Beckham/Gonzalez	6	Darlington Nagbe
Wins	1	Donovan Ricketts	1	Troy Perkins
Losses	1	Josh Saunders	1	Troy Perkins
Shutouts	- 1	Donovan Ricketts	1	Troy Perkins
Saves	6	Donovan Ricketts	5	Troy Perkins
Goals Allowed	3	Josh Saunders	3	Troy Perkins

ALL-TIME REGULAR-SEASON SERIES GAME HIGHS:

		GALAXY		TIMBERS
Goals	2	Landon Donovan (4/23/11)	1	3 players tied
Assists	- 1	4 players tied	1	4 players tied
Shots	4	Landon Donovan (4/23/11)	6	Kenny Cooper (8/3/11)
Shots on Goal	3	Landon Donovan (4/23/11)	2	Cooper/Perlaza
Fouls Committed	4	Juan Pablo Angel (8/3/11)	5	Diego Chara (8/3/11)
Fouls Suffered	5	Omar Gonzalez (8/3/11)	4	Nagbe/Brunner
Saves	6	Donovan Ricketts (4/23/11)	4	Troy Perkins (4/23/11)
Goals Allowed	3	Josh Saunders (8/3/11)	3	Troy Perkins (4/23/11)

CURRENT LA GALAXY PLAYERS CAREER STATISTICS VS. PORTLAND TIMBERS (I-I-O)

UNF	POS	PLAYER	GP	GS	MIN	G	A	SHT	SOG	FC	FS	OFF	СК	С	Ε
10	М	Landon Donovan	2	2	164	2	-1	4	3	4	3	0	0	1	0
9	F	Chad Barrett	1	- 1	90	-1	- 1	3	2	0	2	0	0	0	0
23	М	David Beckham	2	2	180	0	- 1	2	0	2	5	0	8	0	0
30	М	Paolo Cardozo	1	0	16	0	0	0	0	2	0	0	0	0	0
17	F	Adam Cristman	1	0	45	0	0	0	0	0	-1	0	0	0	0
20	D	A.J. DeLaGarza	2	2	180	0	0	0	0	- 1	2	0	0	0	0
2	D	Todd Dunivant	2	2	180	0	0	0	0	3	-1	0	0	0	0
5	D	Sean Franklin	2	2	180	0	0	0	0	3	-1	0	0	1	0
4	D	Omar Gonzalez	2	2	180	0	0	2	1	- 1	5	0	0	0	0
19	М	Juninho	2	2	159	0	0	2	1	- 1	- 1	0	0	0	0
15	М	Dan Keat	1	0	9	0	0	2	0	0	0	0	0	0	0
18	М	Mike Magee	1	- 1	90	0	0	1	1	3	2	0	0	1	0
28	М	Kyle Nakazawa	2	0	39	0	0	2	0	2	0	0	0	0	0
11	F	Pat Noonan	1	0	1	0	0	0	0	0	- 1	0	0	0	0
12	GK	Josh Saunders	1	- 1	90	0	0	0	0	0	0	0	0	0	0
26	М	Michael Stephens	2	- 1	57	0	0	0	0	- 1	0	0	0	0	0
		Team totals	2	2	180	3	4	19	8	27	28	1	8	3	0
		Opponent totals	2	2	180	3	4	30	12	28	27	7	12	2	0
														_	

336





REAL SALT LAKE

Founded:	2005
Home field:	Rio Tinto Stadium
MLS Capacity:	20,213
MLS Cup Titles:	1 (2009)
U.S. Open Cup Titles:	None
CONCACAF Champions League Titles:	None

DIRECTORY

Founder/Co-Owner:	Dave Checketts, Chairman, SCP Worldwide
Co-Owner:	Dell Lov Hansen
President:	
General Manager and Senior Vice President:	
Head Coach:	
Assistant Coaches:	

Saturday, March 10 - vs. Real Salt Lake • Wednesday, June 20 - at Real Salt Lake • Saturday, October 6 - vs. Real Salt Lake

LA GALAXY VS. REAL SALT LAKE ALL-TIME REGULAR-SEASON RESULTS

LA Galaxy record: 7-7-5 - Home games: 6-3-1; Road games: 1-4-4

04/09/2005 LA 3 vs RSL 1	W	07/08/2006	LA 2	vs RSL	0	W	05/03/2008	LA	2 at RSL 2	2	Т	04/17/2010	LA	2 vs RSL	1	W
05/14/2005 LA 1 at RSL 2	L	08/30/2006	LA 0	at RSL	1	L	09/06/2008	LA	2 vs RSL 2	2	T	06/09/2010	LA	0 at RSL	1	L
06/11/2005 LA 1 vs RSL 0	W															
06/22/2005 LA 1 at RSL 1	T	06/17/2007	LA 3	vs RSL	2	W	05/06/2009	LA	2 at RSL 2	2	T	03/26/2011	LA	1 at RSL	4	L
		09/01/2007	LA 1	vs RSL	2	L	06/13/2009	LA	0 vs RSL	2	L	10/01/2011	LA	2 vs RSL	1	W
04/29/2006 LA 3 at RSL 2	W	09/19/2007	LA 2	at RSL	2	Т										
05/13/2006 LA 0 vs RSL 3	L															

ALL-TIME POSTSEASON RESULTS

11/22/2009 LA 1 vs RSL 1 SOL (AET) 11/06/2011 LA 3 vs RSL 1 W

		GAL	AXY		REAL SALT LA								
Category	1	2	ОТ	Tot.	1	2	ОТ	Tot.					
Goals	13	15	0	28	14	17	0	31					
Shots	116	110	0	226	104	119	0	223					
Shots on Goal	46	54	0	100	48	52	0	100					
Fouls	121	125	0	246	117	140	0	257					
Offsides	29	28	0	57	37	43	0	80					
Corner Kicks	49	42	0	91	58	41	0	99					

GOALS SCORED IN 15-MINUTE INTERVALS:

	1-15	16-30	31-45	46-60	61-75	76-90	ОТ	Tota
LA	6	3	4	5	4	6	0	28
RSL	6	4	4	6	7	4	0	31

ALL-TIME REGULAR-SEASON SERIES LEADERS:

		GALAXY		REAL SALT LAKE
Goals	6	Landon Donovan	4	Javier Morales
Assists	7	Landon Donovan	4	Javier Morales
Shots	26	Edson Buddle	15	3 players tied
Shots on Goal	12	Edson Buddle	10	Andy Williams
Fouls Committed	20	Ugo Ihemelu	23	Andy Williams
Fouls Suffered	18	Landon Donovan	22	Javier Morales
Wins	3	Kevin Hartman	4	Nick Rimando
Losses	3	Kevin Hartman	3	Nick Rimando
Shutouts	2	Kevin Hartman	2	Garlick/Rimando
Saves	20	Kevin Hartman	35	Nick Rimando
Goals Allowed	8	Kevin Hartman	15	Nick Rimando

ALL-TIME REGULAR-SEASON SERIES GAME HIGHS:

		GALAXY		REAL SALT LAKE
Goals	2	3 players tied	2	3 players tied
Assists	2	Landon Donovan (4/29/06)	2	3 players tied
Shots	9	Edson Buddle (4/17/10)	5	Alecko Eskandarian (twice)
Shots on Goal	4	Ramirez/Nagamura	4	Williams/Eskandarian
Fouls Committed	6	Ugo Ihemelu (6/11/05)	6	Harris/Alvarez
Fouls Suffered	6	Nagamura/Cardozo	6	Javier Morales (6/9/10)
Saves	6	3 players tied	9	Jay Nolly (5/14/05)
Goals Allowed	4	Josh Saunders (3/26/11)	3	3 players tied

CURRENT LA GALAXY PLAYERS CAREER STATISTICS VS. REAL SALT LAKE (7-7-5)

UNF	POS	PLAYER	GP	GS	MIN	G	Α	SHT	SOG	FC	FS	OFF	СК	С	E
14	F	Edson Buddle	12	-11	803	9	0	39	22	15	17	9	0	0	0
10	M	Landon Donovan	13	13	1169	6	7	20	11	8	18	- 11	59	-1	0
9	F	Chad Barrett	12	8	689	4	0	19	-11	10	5	7	0	-1	0
23	M	David Beckham	3	3	267	2	2	5	2	- 1	7	0	4	-1	0
18	M	Mike Magee	7	5	390	2	0	8	6	8	5	2	8	0	0
2	D	Todd Dunivant	17	16	1427	- 1	- 1	7	6	10	12	3	0	2	0
6	D	Bryan Jordan	6	2	271	-1	-1	2	2	4	4	0	0	-1	0
17	F	Adam Cristman	5	3	225	-1	0	6	5	8	6	3	0	-1	0
11	F	Pat Noonan	8	4	419	-1	0	7	5	- 1	8	9	0	0	0
19	M	Juninho	4	4	351	0	- 1	7	3	8	2	0	2	-1	0
29	D	Andrew Boyens	4	3	206	0	0	0	0	10	4	0	0	3	1
30	M	Paolo Cardozo	2	1	122	0	0	3	2	3	7	0	0	-1	0
20	D	A.J. DeLaGarza	4	4	360	0	0	0	0	- 1	6	0	0	0	0
5	D	Sean Franklin	6	6	493	0	0	0	0	6	2	0	0	-1	0
38	GK	Bill Gaudette	1	1	90	0	0	0	0	0	0	0	0	0	0
4	D	Omar Gonzalez	5	5	450	0	0	3	- 1	4	-1	0	0	3	0
7	F	Robbie Keane	1	1	89	0	0	0	0	0	0	2	0	0	0
22	D	Leonardo	- 1	- 1	90	0	0	0	0	0	- 1	0	0	1	0
28	M	Kyle Nakazawa	4	4	286	0	0	4	3	5	2	0	2	0	0
12	GK	Josh Saunders	2	2	180	0	0	0	0	1	- 1	0	0	1	0
26	M	Michael Stephens	4	3	239	0	0	0	0	2	- 1	0	0	0	0
		Team totals	19	19	1710	28	24	226	100	246	253	57	91	34	2
		Opponent totals	19	19	1710	31	27	223	100	257	245	80	99	38	1

UNF	POS	GOALKEEPER	GP	GS	MIN	SHTS	SV	GA	GAA	PG	PA	W	L	т	SO	ОТ
38	GK	Bill Gaudette	-1	- 1	90	6	3	2	2.00	0	0	0	1	0	0	0-0-0
12	GK	Josh Saunders	2	2	180	10	5	5	2.50	1	1	1	1	0	0	0-0-0
		Team totals	19	19	1710	100	65	31	1.63	3	4	7	7	5	2	0-0-0
		Opponent totals	19	19	1710	100	70	28	1.47	2	3	7	7	5	4	0-0-0

338







SAN JOSE EARTHQUAKES

Founded:	1996
Home field:	Buck Shaw Stadium
MLS Capacity:	10,525
MLS Cup Titles:	2 (2001, 2003)
U.S. Open Cup Titles:	None
CONCACAF Champions League Titles:	None

DIRECTORY

Investor/Operator:	Lew Wolff
Managing Partner:	Keith Wolff
Managing Director:	
President:	
General Manager:	
Head Coach:	
Assistant Coaches:	
Goalkeeper Coach:	

2011 HEAD-TO-HEAD

Wed., May 23 – vs. San Jose Earthquakes • Sat., June 30 – at San Jose Earthquakes • Sun., Oct. 21 – at San Jose Earthquakes

LA GALAXY VS. SAN JOSE EARTHQUAKES ALL-TIME REGULAR-SEASON RESULTS

LA Galaxy record: 25-15-8 - Home games: 16-4-3; Road games: 9-11-5

					-				_					_					
04/28/1996	LA	2 vs SJ	1	W	04/24/1999	LA	1 vs SJ	0	W						04/03/2008	LA	2 vs SJ	0	W
05/12/1996	LA	2 at SJ	1	W	08/07/1999	LA	4 at SJ	1	W	04/26/2003	LA	0 at SJ	1	L	06/14/2008	LA	3 at SJ	0	W
09/01/1996	LA	1 at SJ	1	SOW	09/01/1999	LA	3 vs SJ	1	W	06/18/2003	LA	1 vs SJ	1	T (OT)	08/03/2008	LA	2 at SJ	3	L
09/15/1996	LA	4 vs SJ	2	W						10/18/2003	LA	3 vs SJ	0	W					
					05/17/2000	LA	0 at SJ	0	T (OT)	10/25/2003	LA	1 at SJ	1	T (OT)	04/18/2009	LA	1 at SJ	1	T
04/12/1997	LA	1 at SJ	4	L	05/27/2000	LA	1 vs SJ	1	T (OT)						06/20/2009	LA	1 at SJ	2	L
05/18/1997	LA	1 vs SJ	1	SOW	08/26/2000	LA	3 at SJ	0	W	05/22/2004	LA	2 at SJ	4	L	10/24/2009	LA	2 vs SJ	0	W
08/17/1997	LA	2 vs SJ	3	L	08/30/2000	LA	2 vs SJ	1	W	07/04/2004	LA	2 vs SJ	1	W					
09/21/1997	LA	3 at SJ	2	W						09/11/2004	LA	2 vs SJ	1	W	07/22/2010	LA	2 vs SJ	2	T
					04/07/2001	LA	2 vs SJ	3	L	09/25/2004	LA	0 at SJ	0	T	08/21/2010	LA	0 at SJ	1	L
03/21/1998	LA	3 vs SJ	3	SOW	06/09/2001	LA	1 at SJ	3	L										
06/27/1998	LA	2 at SJ	1	W						05/21/2005	LA	2 vs SJ	1	W	06/25/2011	LA	0 at SJ	0	T
09/16/1998	LA	0 at SJ	0	SOW	07/04/2002	LA	2 vs SJ	1	W	06/25/2005	LA	0 at SJ	3	L	08/20/2011	LA	2 vs SJ	0	W
09/20/1998	LA	0 vs SJ	1	L	07/07/2002	LA	0 at SJ	1	L	08/27/2005	LA	1 at SJ	2	L					
					09/14/2002	LA	1 vs SJ	0	W	10/15/2005	LA	1 vs SJ	3	L					
04/02/1000	IA	1 at SI	1	SOL	00/21/2002	IA	1 at \$1	Λ	W										

ALL-TIME POSTSEASON RESULTS

09/26/1996	LA	0 at SJ	1	L	10/21/2001	LA	1 vs SJ	2	L (AET)	11/01/2003	LA	2 vs SJ	0	W	10/23/2005	LA	3 vs SJ	1	W
09/29/1996	LA	2 vs SJ	0	W						11/09/2003	LA	2 at SJ	5	L (AET)	10/29/2005	LA	1 at SJ	1	T
10/02/1996	LA	2 vs SJ	0	W															

		GAL	EARTHQUAKES							
Category	1	2	ОТ	Tot.	1	2	ОТ	Tot.		
Goals	28	45	0	73	29	31	0	60		
Shots	273	320	7	600	278	297	7	582		
Shots on Goal	118	154	- 1	273	132	121	3	256		
Fouls	358	364	12	734	378	369	8	755		
Offsides	59	73	2	134	77	76	- 1	154		
Causes Vieles	120	110	2	240	117	110	2	220		

GOALS SCORED IN 15-MINUTE INTERVALS:

	1-15	16-30	31-45	46-60	61-75	76-90	ОТ	Tota
LA	7	8	13	8	15	22	0	73
SJ	10	7	12	7	12	12	0	60

ALL-TIME REGULAR-SEASON SERIES LEADERS:

		GALAXY		EARTHQUAKES
Goals	6	Donovan/Ruiz	5	Ronald Cerritos
Assists	12	Mauricio Cienfuegos	8	Ronald Cerritos
Shots	41	Cobi Jones	36	Dwayne De Rosario
Shots on Goal	21	Carlos Ruiz	18	Ronald Cerritos
Fouls Committed	37	Tyrone Marshall	34	Ramiro Corrales
Fouls Suffered	77	Cobi Jones	42	Richard Mulrooney
Wins	14	Kevin Hartman	5	Cannon/Onstad
Losses	8	Kevin Hartman	9	Joe Cannon
Shutouts	7	Kevin Hartman	3	Pat Onstad
Saves	116	Kevin Hartman	56	Joe Cannon
Coole Allowed	21	Karta Hartana	27	L. C

ALL-TIME REGULAR-SEASON SERIES GAME HIGHS:

		GALAXY		EARTHQUAKES
Goals	3	Vasquez/Buddle	2	3 players tied
Assists	3	Jones/Cienfuegos	3	Ronald Cerritos (8/17/97)
Shots	7	Karapetyan/Buddle	8	Dwayne De Rosario (5/22/04)
Shots on Goal	4	Carlos Ruiz (10/18/03)	4	4 players tied
Fouls Committed	7	Tyrone Marshall (10/25/03)	7	Ryan Johnson (6/14/08)
Fouls Suffered	8	Cobi Jones (8/17/97)	7	Missael Espinoza (9/1/96)
Saves	10	Kevin Hartman (twice)	10	Pat Onstad (6/18/03)
Goals Allowed	4	Kramer/Hartman	4	Liner/Cannon

CURRENT LA GALAXY PLAYERS CAREER STATISTICS VS. SAN JOSE EARTHQUAKES (25-15-8)

UNF	POS	PLAYER	GP	GS	MIN	G	Α	SHT	SOG	FC	FS	OFF	СК	С	Ε	
14	F	Edson Buddle	14	12	1005	8	0	37	14	22	12	14	0	1	0	
10	М	Landon Donovan	- 11	-11	990	6	5	29	18	7	12	2	38	2	0	
9	F	Chad Barrett	10	6	575	4	2	16	7	3	5	2	0	-1	0	
18	М	Mike Magee	14	-11	955	3	- 1	22	11	13	15	6	21	-1	0	
11	F	Pat Noonan	- 11	6	644	3	0	16	7	9	13	7	- 1	-1	0	
23	М	David Beckham	5	5	444	- 1	4	7	2	4	6	- 1	14	0	0	
6	D	Bryan Jordan	3	0	61	- 1	0	2	- 1	3	4	0	0	0	0	
14	F	Robbie Keane	- 1	- 1	72	- 1	0	3	- 1	0	0	2	0	0	0	
2	D	Todd Dunivant	10	9	808	0	- 1	4	0	12	-11	0	0	-1	0	
5	D	Sean Franklin	9	8	743	0	- 1	6	- 1	6	2	- 1	0	-1	0	
29	D	Andrew Boyens	3	3	225	0	0	- 1	- 1	- 1	- 1	0	0	0	0	
17	F	Adam Cristman	5	3	218	0	0	2	- 1	10	5	4	0	0	0	
20	D	A.J. DeLaGarza	4	4	308	0	0	- 1	0	4	9	- 1	0	0	0	
4	D	Omar Gonzalez	7	7	630	0	0	4	- 1	6	3	0	0	2	0	
19	M	Juninho	4	4	360	0	0	8	3	5	9	0	- 1	1	0	
15	M	Dan Keat	1	0	1	0	0	0	0	0	0	0	0	0	0	
22	D	Leonardo	2	2	180	0	0	1	0	- 1	-1	0	0	0	0	
28	M	Kyle Nakazawa	2	- 1	97	0	0	2	0	0	3	0	0	0	0	
12	GK	Josh Saunders	2	- 1	109	0	0	0	0	0	- 1	0	0	0	-1	
26	M	Michael Stephens	3	3	247	0	0	2	1	- 1	0	0	0	0	0	
		Team totals	48	48	4360	73	96	599	272	734	736	134	249	86	4	
		Opponent totals	48	48	4360	60	70	582	256	755	722	154	229	96	6	

UNF	POS	GOALKEEPER	GP	GS	MIN	SHTS	SV	GΑ	GAA	PG	PA	W	L	т	SO	ОТ
18	M	Mike Magee	- 1	0	45	3	3	0	0.00	0	0	0	0	1	0	0-0-0
12	GK	Josh Saunders	2	- 1	109	5	5	0	0.00	0	0	- 1	0	0	1	0-0-0
		Team totals	48	48	4360	256	191	60	1.24	4	5	25	15	8	13	0-0-4
		Opponent totals	48	48	4360	273	192	73	1.51	6	10	15	25	8	9	0-0-4







SEATTLE SOUNDERS FC

Founded:	2009
Home field:	Owest Field
MLS Capacity:	35.500
MLS Cup Titles:	
U.S. Open Cup Titles:	
CONCACAF Champions League Titles:	

DIRECTORY

Ownership:	Joe Roth, Paul G. Allen, Drew Carey
Owner/General Manager:	Adrian Hanauer
President:	Peter McLoughlin
Technical Director:	Chris Henderson
Head Coach:	Sigi Schmid
Assistant Coaches:	
Goalkeeper Coach:	
Assistant Coach/Scout:	

2011 HEAD-TO-HEAD

Wed., May 2 – at Seattle Sounders FC • Sun., August 5 – at Seattle Sounders FC • Sun., October 28 – vs. Seattle Sounders FC

LA GALAXY VS. SEATTLE SOUNDERS FC ALL-TIME REGULAR-SEASON RESULTS

LA Galaxy record: 3-1-2 - Home games: 1-1-1; Road games: 2-0-1

05/10/2009 LA 1 at SEA 1 T 05/08/2010 LA 4 at SEA 0 W 03/15/2011 LA 1 at SEA 0 W 08/15/2009 LA 0 vs SEA 2 L 07/04/2010 LA 3 vs SEA 1 W 07/04/2011 LA 0 vs SEA 0 T

ALL-TIME POSTSEASON RESULTS

10/31/2010 LA 1 at SEA 0 W 11/07/2010 LA 2 vs SEA 1 W

	(GAL	AXY		SOUNDERS FC							
Category	1	2	ОТ	Tot.	1	2	ОТ	Tot.				
Goals	3	6	0	9	2	2	0	4				
Shots	29	31	0	60	30	38	0	68				
Shots on Goal	9	12	0	21	12	14	0	26				
Fouls	42	41	0	83	38	29	0	67				
Offsides	5	4	0	9	24	-11	0	35				
Corner Kicks	19	10	0	29	8	14	0	22				

GOALS SCORED IN 15-MINUTE INTERVALS:

	1-15	16-30	31-45	46-60	61-75	76-90	ОТ	Tota
LA	0	2	1	4	1	1	0	9
SEA	0	2	0	1	1	0	0	4

ALL-TIME REGULAR-SEASON SERIES LEADERS:

		GALAXY		SOUNDERS FC
Goals	2	Juninho	2	Steve Zakuani
Assists	4	Landon Donovan	2	Nate Jaqua
Shots	8	Buddle/Donovan	14	Fredy Montero
Shots on Goal	4	Edson Buddle	7	Fredy Montero
Fouls Committed	- 11	Landon Donovan	10	Leo Gonzalez
Fouls Suffered	12	Landon Donovan	8	Freddie Ljungberg
Wins	2	Donovan Ricketts	1	Kasey Keller
Losses	- 1	Donovan Ricketts	3	Kasey Keller
Shutouts	1	3 players tied	2	Kasey Keller
Saves	13	Donovan Ricketts	12	Kasey Keller
Goals Allowed	4	Donovan Ricketts	9	Kasev Keller

ALL-TIME REGULAR-SEASON SERIES GAME HIGHS:

		GALAXY		SOUNDERS FC
Goals	- 1	8 players tied	- 1	4 players tied
Assists	3	Landon Donovan (5/8/10)	- 1	6 players tied
Shots	4	Edson Buddle (twice)	6	Nate Jaqua (8/15/09)
Shots on Goal	2	4 players tied	3	Fredy Montero (3/15/11)
Fouls Committed	4	3 players tied	4	lanni/Gonzalez
Fouls Suffered	4	Juninho/Beckham	5	Freddie Ljungberg (5/10/09)
Saves	6	Josh Saunders (3/15/11)	3	Kasey Keller (twice)
Goals Allowed	2	Donovan Ricketts (8/15/09)	4	Kasey Keller (5/8/10)

CURRENT LA GALAXY PLAYERS CAREER STATISTICS VS. SEATTLE SOUNDERS FC (3-I-2)

UNF	POS	PLAYER	GP	GS	MIN	G	Α	SHT	SOG	FC	FS	OFF	СК	С	Ε
19	М	Juninho	3	3	265	2	0	6	2	4	5	0	-1	0	0
10	М	Landon Donovan	6	5	476	- 1	4	8	3	-11	12	2	21	-1	0
14	F	Edson Buddle	3	2	143	-1	-1	8	4	7	4	0	0	0	0
2	D	Todd Dunivant	6	6	540	-1	-1	3	1	4	5	0	0	0	0
9	F	Chad Barrett	6	6	444	-1	0	8	3	3	2	4	0	-1	0
17	F	Adam Cristman	2	0	37	1	0	1	1	2	2	0	0	0	0
4	D	Omar Gonzalez	5	5	439	- 1	0	2	1	4	- 1	0	0	0	0
26	М	Michael Stephens	3	2	194	0	2	3	0	- 1	0	0	0	0	0
18	М	Mike Magee	4	3	264	0	-1	2	0	2	4	1	0	1	0
11	F	Pat Noonan	2	2	159	0	- 1	4	1	- 1	- 1	1	0	0	0
23	М	David Beckham	3	2	128	0	0	2	0	2	6	1	5	1	1
29	D	Andrew Boyens	2	- 1	79	0	0	0	0	3	0	0	0	0	0
20	D	A.J. DeLaGarza	3	3	204	0	0	0	0	2	4	0	0	1	0
5	D	Sean Franklin	3	3	270	0	0	0	0	0	- 1	0	0	0	0
6	D	Bryan Jordan	3	- 1	133	0	0	0	0	3	0	0	0	0	0
22	D	Leonardo	1	- 1	90	0	0	0	0	2	0	0	0	0	0
28	М	Kyle Nakazawa	1	- 1	90	0	0	1	0	2	3	0	- 1	0	0
24	GK	Brian Perk	1	- 1	90	0	0	0	0	0	0	0	0	0	0
12	GK	Josh Saunders	1	- 1	90	0	0	0	0	0	0	0	0	0	0
		Team totals	6	6	540	9	9	60	21	83	67	9	29	11	2
		Opponent totals	6	6	540	4	6	68	26	67	83	35	22	13	2

342





SPORTING KANSAS CITY

Founded:	1996
Home Field:	Livestrong Sporting Park
MLS Capacity:	18,467
MLS Cup Titles:	1 (2000)
U.S. Open Cup Titles:	1 (2004)
CONCACAF Champions League Titles:	None
SuperLiga Titles:	

DIRECTORY

Owners:	Neal Patterson, Cliff Illig, Robb Heineman, Greg Maday, Pat Curran
	Robb Heineman
Manager/Technical Director:	Peter Vermes
Assistant Coaches:	Kerry Zavagnin, Zoran Savic, John Pascarella

2011 HEAD-TO-HEAD

Saturday, April 7 – at Sporting Kansas City

LA GALAXY VS. SPORTING KANSAS CITY ALL-TIME REGULAR-SEASON RESULTS

LA Galaxy record: 22-17-11 - Home games: 14-5-6; Road games: 8-12-5

, , , , , , , , , , , , , , , , , , ,	
05/19/1996 LA 2 vs KC 0 W 05/08/1999 LA 1 at KC 2 L 05/04/2002 LA	A 2 at KC 1 W (OT) 07/01/2006 LA 2 at KC 0 W
07/06/1996 LA 1 at KC 3 L 06/06/1999 LA 1 vs KC 0 W 05/18/2002 LA	A 1 at KC 2 L 09/02/2006 LA 2 vs KC 1 W
08/11/1996 LA 2 at KC 2 SOL 07/25/1999 LA 2 vs KC 1 W 07/20/2002 LA	A 2 vs KC 2 T (OT)
08/21/1996 LA 1 vs KC 1 SOL 10/09/1999 LA 1 at KC 0 W 08/21/2002 LA	A 2 vs KC 1 W 07/07/2007 LA 2 vs KC 2 T
	09/27/2007 LA 1 at KC 0 W
04/05/1997 LA 2 at KC 3 L 05/06/2000 LA 0 vs KC 0 T (OT) 05/24/2003 LA	A 1 at KC 2 L
05/10/1997 LA 0 at KC 1 L 06/24/2000 LA 0 at KC 2 L 06/14/2003 LA	A 2 vs KC 1 W 05/24/2008 LA 3 vs KC 1 W
05/30/1997 LA 1 vs KC 3 L 08/05/2000 LA 5 at KC 1 W 09/27/2003 LA	A 1 vs KC 2 L 09/13/2008 LA 0 at KC 2 L
09/28/1997 LA 2 vs KC 0 W 08/12/2000 LA 1 vs KC 1 T (OT) 10/11/2003 LA	A 1 at KC 2 L (OT)
	05/30/2009 LA 1 vs KC 1 T
04/18/1998 LA 2 at KC 1 W 04/14/2001 LA 1 at KC 2 L 06/05/2004 LA	A 1 vs KC 2 L 07/25/2009 LA 1 at KC 1 T
04/29/1998 LA 2 at KC 0 W 05/05/2001 LA 2 vs KC 1 W (OT) 07/24/2004 LA	A 2 at KC 2 T
07/04/1998 LA 2 vs KC 0 W 06/13/2001 LA 4 vs KC 0 W 10/02/2004 LA	A 1 vs KC 1 T 04/24/2010 LA 0 at KC 0 T
08/13/1998 LA 3 vs KC 0 W 08/15/2001 LA 2 at KC 1 W (OT) 10/16/2004 LA	A 0 at KC 1 L 08/28/2010 LA 0 vs KC 2 L
	A 2 at KC 2 T 05/14/2011 LA 4 vs KC 1 W
09/25/2005 LA	A 2 vs KC 1 W 09/05/2011 LA 2 at KC 2 T

ALL-TIME POSTSEASON RESULTS

10/10/1996 LA 2 vs KC 1 10/13/1996 LA 1 at KC 1	SOW 10/03/2000 LA 2 vs	KC 1 W (OT) 09/28/200	2 LA 3 vs KC 2 W (OT) 2 LA 1 at KC 4 L	11/05/2004 LA 0 at KC 2 L
	10/06/2000 LA 0 at	KC 2 L (OT/SD) 10/02/200	2 LA 5 vs KC 2 W	

		GAL	AXY		SPORTING					
Category	1	2	ОТ	Tot.	1	2	ОТ	Tot.		
Goals	28	47	3	78	24	35	- 1	60		
Shots	291	318	- 11	620	259	314	5	578		
Shots on Goal	119	162	8	289	99	144	- 1	244		
Fouls	366	391	6	763	343	318	6	667		
Offsides	78	79	2	159	61	70	2	133		
Corner Kicks	1/10	153	6	308	08	118	1	217		

GOALS SCORED IN 15-MINUTE INTERVALS:

	1-15	16-30	31-45	46-60	61-75	76-90	ОТ	Tota
LA	5	10	13	10	17	20	3	78
KC	7	8	9	11	12	12	1	60

ALL-TIME REGULAR-SEASON SERIES LEADERS:

		GALAXY		SPORTING
Goals	8	Cobi Jones	8	Preki
Assists	10	Mauricio Cienfuegos	9	Preki
Shots	50	Cobi Jones	89	Preki
Shots on Goal	22	Cobi Jones	45	Preki
Fouls Committed	36	Danny Califf	41	Matt McKeon
Fouls Suffered	77	Cobi Jones	59	Preki
Wins	12	Kevin Hartman	6	Tony Meola
Losses	9	Kevin Hartman	6	Tony Meola
Shutouts	7	Kevin Hartman	2	Meola/Nielsen
Saves	79	Kevin Hartman	71	Tony Meola
Goals Allowed	29	Kevin Hartman	22	Tony Meola

ALL-TIME REGULAR-SEASON SERIES GAME HIGHS:

		GALAXY		SPORTING
Goals	2	7 players tied	2	Chris Klein (9/27/03)
Assists	2	8 players tied	2	3 players tied
Shots	7	3 players tied	8	Preki (10/11/03)
Shots on Goal	5	Mathis/Quijano	6	Preki (5/19/96)
Fouls Committed	7	Carlos Ruiz (6/14/03)	6	Johnston/Diop
Fouls Suffered	7	Carlos Ruiz (5/24/03)	8	Preki/Arnaud
Saves	8	Kramer/Reis	8	3 players tied
Goals Allowed	3	Kramer/Hartman	5	Tony Meola (8/5/00)

CURRENT LA GALAXY PLAYERS CAREER STATISTICS VS. SPORTING KANSAS CITY (22-17-11)

UNF	POS	PLAYER	GP	GS	MIN	G	Α	SHT	SOG	FC	FS	OFF	СК	С	E
10	М	Landon Donovan	26	23	2191	12	11	51	32	44	40	10	39	7	0
- 11	F	Pat Noonan	14	12	1037	5	2	23	13	-11	20	10	4	2	0
14	F	Edson Buddle	20	15	1282	4	4	44	14	32	19	13	0	2	0
9	F	Chad Barrett	16	-11	877	4	2	35	19	8	9	- 11	0	0	0
23	M	David Beckham	5	5	450	2	2	8	4	5	9	0	18	-1	0
5	D	Sean Franklin	5	5	450	2	0	4	2	6	-1	0	0	0	0
18	M	Mike Magee	16	14	1118	2	0	12	6	18	18	3	10	-1	0
17	F	Adam Cristman	6	4	372	-1	- 1	5	3	6	10	4	0	0	0
2	D	Todd Dunivant	21	19	1713	-1	-1	8	4	14	14	2	14	0	0
4	D	Omar Gonzalez	6	6	540	0	- 1	0	0	4	- 1	0	0	-1	0
29	D	Andrew Boyens	5	4	363	0	0	2	0	5	0	0	0	2	-1
20	D	A.J. DeLaGarza	5	5	450	0	0	0	0	7	8	0	0	1	0
38	GK	Bill Gaudette	2	2	180	0	0	0	0	0	0	0	0	-1	0
6	D	Bryan Jordan	2	- 1	78	0	0	0	0	3	2	0	0	0	0
19	M	Juninho	3	3	250	0	0	3	- 1	4	4	0	0	2	0
22	D	Leonardo	1	- 1	90	0	0	0	0	3	5	0	0	0	0
28	M	Kyle Nakazawa	1	- 1	62	0	0	0	0	- 1	0	0	- 1	0	0
12	GK	Josh Saunders	3	2	241	0	0	0	0	0	0	0	0	0	0
26	M	Michael Stephens	4	2	197	0	0	1	- 1	4	2	0	0	0	0
		Team totals	50	50	4550	78	84	620	289	763	651	159	308	79	7
		Opponent totals	50	50	4550	60	55	578	244	667	740	133	217	80	6

UNF	POS	GOALKEEPER	GP	GS	MIN	SHTS	SV	GΑ	GAA	PG	PA	W	L	Т	SO	ОТ
12	GK	Josh Saunders	3	2	241	8	6	3	1.12	1	1	-1	0	2	0	0-0-0
38 GK		Bill Gaudette	2	2	180	15	10	5	2.50	0	0	0	1	1	0	0-0-0
		Team totals	50	50	4550	244	181	60	1.19	5	7	22	17	11	12	3-1-3
		Opponent totals	50	50	4550	289	200	78	1.54	7	10	17	22	11	7	1-3-3





TORONTO FC

Founded:	2007
Home field:	BMO Field
MLS Capacity:	21.859
MLS Cup Titles: Nutrilite Canadian Championship Titles: CONCACAF Champions League Titles:	None 2 (2010, 2011)

DIRECTORY

Majority Owner:	Entertainment Ltd.
Chairman of the Board:	Larry Tanenbaum
Executive Vice President and Chief Operating Officer:	Tom Anselmi
Head Coach & Technical Director:	Aron Winter
Director of Player Development:	Paul Mariner
First Assistant Coach and Assistant Technical Director:	
Assistant Coach:	
Goalkeepers Coach:	

2011 HEAD-TO-HEAD

Saturday, September 22 – vs. Toronto FC

LA GALAXY VS. TORONTO FC ALL-TIME REGULAR-SEASON RESULTS

LA Galaxy record: 3-2-5 - Home games: 2-1-2; Road games: 1-1-3

	0 at TOR 0 2 vs TOR 1			2 at TOR 1 2 vs TOR 0		0 at TOR 0 2 vs TOR 2	
	2 vs TOR 3			0 vs TOR 0			

	(GAL	AXY		TC	TORONTO FC							
Category	1	2	ОТ	Tot.	1	2	ОТ	Tot.					
Goals	4	6	0	10	1	8	0	9					
Shots	38	63	0	101	46	61	0	107					
Shots on Goal	11	29	0	40	16	29	0	45					
Fouls	45	67	0	112	48	64	0	112					
Offsides	18	19	0	37	23	23	0	46					
Corner Kicks	- 11	18	0	29	22	22	0	44					

GOALS SCORED IN IS-MINUTE INTERVALS:

_								
	1-15	16-30	31-45	46-60	61-75	76-90	OT	Tota
LA	3	0	1	2	0	4	0	10
TOR	0	0	1	2	4	2	0	9

ALL-TIME REGULAR-SEASON SERIES LEADERS:

		GALAXY		TORONTO FC
Goals	3	Buddle/Donovan	2	3 players tied
Assists	2	Donovan/Klein	1	5 players tied
Shots	15	Buddle/Donovan	11	Dwayne De Rosario
Shots on Goal	10	Landon Donovan	7	Collin Samuel
Fouls Committed	12	Alan Gordon	10	Maurice Edu
Fouls Suffered	13	Landon Donovan	9	Maurice Edu
Wins	2	Donovan Ricketts	1	Edwards/Sutton
Losses	2	Steve Cronin	2	Stefan Frei
Shutouts	3	Donovan Ricketts	3	Stefan Frei
Saves	15	Donovan Ricketts	20	Stefan Frei
Goals Allowed	5	Steve Cronin	6	Stefan Frei

ALL-TIME REGULAR-SEASON SERIES GAME HIGHS:

		GALAXY		TORONTO FC
Goals	2	Landon Donovan (4/13/08)	2	Alan Gordon (6/11/11)
Assists	- 1	10 players tied	1	5 players tied
Shots	6	Donovan/Angel	8	Maicon Santos (6/11/11)
Shots on Goal	5	Landon Donovan (4/13/08)	5	Collin Samuel (10/13/07)
Fouls Committed	4	4 players tied	5	Maurice Edu (5/31/08)
Fouls Suffered	5	Mike Magee (4/13/11)	5	Ricketts/Velez
Saves	10	Donovan Ricketts (6/6/09)	6	Stefan Frei (9/19/09)
Goals Allowed	3	Steve Cronin (4/13/08)	2	5 players tied

CURRENT LA GALAXY PLAYERS CAREER STATISTICS VS. TORONTO FC (3-2-5)

UNF	POS	PLAYER	GP	GS	MIN	G	Α	SHT	SOG	FC	FS	OFF	СК	С	Е	
10	M	Landon Donovan	5	5	450	3	2	15	10	2	13	- 1	-11	0	0	
14	F	Edson Buddle	6	3	325	3	0	15	6	6	8	3	0	0	0	
- 11	F	Pat Noonan	7	5	425	2	-1	8	5	5	4	6	0	0	0	
9	F	Chad Barrett	6	6	459	-1	-1	14	7	6	6	4	0	-1	0	
23	М	David Beckham	4	4	359	-1	-1	-11	3	7	5	0	8	3	0	
28	M	Kyle Nakazawa	1	-1	63	-1	-1	- 1	- 1	3	- 1	0	0	0	0	
18	M	Mike Magee	8	5	466	-1	0	13	7	5	14	0	7	0	0	
17	F	Adam Cristman	4	3	222	0	2	4	1	6	7	3	0	0	0	
2	D	Todd Dunivant	6	6	540	0	-1	3	- 1	2	5	0	0	0	0	
29	D	Andrew Boyens	5	4	425	0	0	- 1	- 1	3	2	0	0	-1	0	
30	M	Paolo Cardozo	2	0	11	0	0	0	0	0	0	0	0	0	0	
20	D	A.J. DeLaGarza	3	3	270	0	0	0	0	6	3	1	0	1	0	
5	D	Sean Franklin	6	6	538	0	0	2	- 1	4	6	0	0	0	0	
4	D	Omar Gonzalez	6	6	540	0	0	2	0	4	6	0	0	2	0	
6	D	Bryan Jordan	3	- 1	93	0	0	0	0	3	- 1	0	0	-1	0	
19	M	Juninho	3	3	253	0	0	3	0	5	3	0	0	-1	- 1	
22	D	Leonardo	1	1	90	0	0	0	0	0	1	0	0	0	0	
12	GK	Josh Saunders	2	2	180	0	0	0	0	0	1	0	0	0	0	
26	M	Michael Stephens	3	3	261	0	0	3	0	- 1	2	0	- 1	0	0	
		Team totals	10	10	900	10	10	101	40	112	112	37	29	13	1	
		Opponent totals	10	10	900	9	5	107	45	112	112	46	44	16	2	
UNF	POS	GOALKEEPER	GP GS	MIN	SHT	s sv	/ G/	GA	A PG	PA	w	L 1	so	0	т	







VANCOUVER WHITECAPS FC

Founded:	2011
Home field:	BC Place
MLS Capacity:	20.000
MLS Cup Titles:	
Nutrilite Canadian Championship Titles:	
CONCACAF Champions League Titles:	

DIRECTORY

Owners: Greg Kerfoot, Steve Luczo, Jeff Mallett and Steve Nash

President: Bob Lenarduzzi

Chief Operating Officer: Rachel Lewis
Director of Soccer Operations: Tom Soehn

Head Coach: Martin Rennie

Assistant Coach: Paul Ritchie, Carl Robinson

Assistant Coach and Scouting Coordinator: Jake DeClute

Goalkeeping Coach: Marius Rovde

2011 HEAD-TO-HEAD

Saturday, June 23 – vs. Vancouver Whitecaps FC • Wednesday, July 18 – at Vancouver Whitecaps FC Saturday, September 1 – vs. Vancouver Whitecaps FC

LA GALAXY VS. WHITECAPS FC ALL-TIME REGULAR-SEASON RESULTS

LA Galaxy record: 2-0-0 - Home games: 1-0-0; Road games: 1-0-0

07/30/2011 LA 4 at VAN 0 W 09/17/2011 LA 3 vs VAN 0 W

	(GAL/	AXY		WH	WHITECAPS FC							
Category	1	2	ОТ	Tot.	1	2	ОТ	Tot.					
Goals	1	6	0	7	0	0	0	0					
Shots	15	13	0	28	11	17	0	28					
Shots on Goal	7	9	0	16	3	4	0	7					
Fouls	15	15	0	30	15	8	0	23					
Offsides	3	3	0	6	4	4	0	8					
Corner Kicks	7	4	0	- 11	1	6	0	7					

GOALS SCORED IN 15-MINUTE INTERVALS:

_	0, 100							
	1-15	16-30	31-45	46-60	61-75	76-90	ОТ	Tota
LA	0	0	1	0	4	2	0	7
VAN	0	0	0	0	0	0	0	0

ALL-TIME REGULAR-SEASON SERIES LEADERS:

		GALAXY		WHITECAPS FC
Goals	2	Donovan/Magee	0	
Assists	2	Beckham/Jordan	0	
Shots	6	Landon Donovan	7	Eric Hassli
Shots on Goal	4	Landon Donovan	3	Camilo
Fouls Committed	5	Mike Magee	7	Gershon Koffie
Fouls Suffered	4	DeLaGarza/Donovan	7	Gershon Koffie
Wins	2	Josh Saunders	0	
Losses	0		2	Joe Cannon
Shutouts	2	Josh Saunders	0	
Saves	7	Josh Saunders	9	Joe Cannon
Goals Allowed	0		7	Joe Cannon

ALL-TIME REGULAR-SEASON SERIES GAME HIGHS:

		GALAXY		WHITECAPS FC
Goals	2	Donovan/Magee	0	62 players tied
Assists	2	Beckham/Jordan	0	62 players tied
Shots	5	Landon Donovan (7/30/11)	4	Eric Hassli (9/17/11)
Shots on Goal	4	Landon Donovan (7/30/11)	2	Camilo (7/30/11)
Fouls Committed	4	3 players tied	6	Gershon Koffie (9/17/11)
Fouls Suffered	3	Donovan/Magee	5	Gershon Koffie (7/30/11)
Saves	4	Josh Saunders (9/17/11)	8	Joe Cannon (7/30/11)
Goals Allowed	0	6 players tied	4	Joe Cannon (7/30/11)

CURRENT LA GALAXY PLAYERS CAREER STATISTICS VS. VANCOUVER WHITECAPS FC (2-0-0)

UNF	POS	PLAYER	(ЗP	GS	MIN	G	Δ	SHT	sog	FC	FS	OFF	СК	С	Е	
10	М	Landon Donovan		2	2	163	2	î	6	4	3	4	0	4	0	0	
18	M	Mike Magee		2	2	180	2	0	3	3	5	3	1	- 1	0	0	
5	D	Sean Franklin		1	1	90	1	1	2	1	0	0	1	0	0	0	
14	F	Robbie Keane		1	1	84	1	1	2	2	1	1	0	0	0	0	
17	F	Adam Cristman		1	0	23	1	0	1	1	1	1	1	0	0	0	
23	М	David Beckham		1	1	78	0	2	1	0	0	1	0	6	0	0	
6	D	Bryan Jordan		1	1	90	0	2	0	0	1	0	1	0	0	0	
2	D	Todd Dunivant		2	2	180	0	1	0	0	4	2	- 1	0	0	0	
29	D	Andrew Boyens		1	1	90	0	0	0	0	0	1	0	0	0	0	
30	М	Paolo Cardozo		1	1	90	0	0	3	0	4	2	0	0	0	0	
20	D	A.J. DeLaGarza		2	2	180	0	0	1	1	3	4	0	0	0	0	
4	D	Omar Gonzalez		2	2	180	0	0	2	0	0	1	0	0	0	0	
19	М	Juninho		1	1	90	0	0	3	2	1	1	0	0	0	0	
15	M	Dan Keat		2	0	17	0	0	0	0	0	0	0	0	0	0	
28	М	Kyle Nakazawa		2	2	157	0	0	2	0	3	3	0	2	1	0	
12	GK	Josh Saunders		2	2	180	0	0	0	0	0	0	0	0	0	0	
26	M	Michael Stephens		2	1	97	0	0	0	0	2	1	0	0	1	0	
		Team totals		2	2	180	7	8	28	16	30	23	6	- 11	1	0	
		Opponent totals		2	2	180	0	0	28	7	23	30	8	7	3	0	
UNF	POS	GOALKEEPER	GP	GS	MIN	SHTS	SV	GΑ	GA.	A PG	PA	W	L 1	T SO	C	T	
12	GK	Josh Saunders	2	2	180	7	7	0	0.0	0 0	0	2	0	0 2	_	0-0	
		Team totals	2	2	180	7	7	0	0.0	0 0	0	2	0	0 2	0-0	0-0	
		Opponent totals	2	2	180	16	9	7	3.5	0 1	- 1	0	2	0 0	0-0	0-0	



LA GALAXY VS. MIAMI FUSION ALL-TIME REGULAR-SEASON RESULTS

LA Galaxy record: 5-2-1

07/18/1998 LA 2 vs MIA 2	SOL	07/04/1999 LA	1 vs MIA 2	L	04/22/2000	LA	2 vs MIA 0	W	06/16/2001	LA	3 at MIA 3	T (20T)
09/05/1998 LA 5 at MIA 3	W	09/04/1999 LA	A 2 at MIA 1	W	07/08/2000	LA	5 at MIA 3	W	07/14/2001	LA	3 vs MIA 0	W

		GAL	AXY		FUSION					
Category	- 1	2	ОТ	Tot.	1	2	ОТ	Tot.		
Goals	12	-11	0	23	4	10	0	14		
Shots	67	57	- 1	125	39	53	2	94		
Shots on Goal	35	34	- 1	70	15	19	0	34		
Fouls	64	64	- 1	129	53	58	0	111		
Offsides	20	13	0	33	13	- 11	0	24		
Corner Kicks	29	18	0	47	19	21	4	44		

GOALS SCORED IN 15-MINUTE INTERVALS:

	1-15	16-30	31-45	46-60	61-75	76-90	ОТ	Total
LA	4	2	6	4	0	7	0	23
AALA	2	1	0	2	5	2	٨	1/

ALL-TIME REGULAR-SEASON SERIES LEADERS:

		GALAXY		FUSION
Goals	4	Cobi Jones	3	Diego Serna
Assists	5	Cobi Jones	4	Carlos Valderrama
Shots	24	Cobi Jones	19	Diego Serna
Shots on Goal	13	Cobi Jones	8	Diego Serna
Fouls Committed	14	Greg Vanney	17	Diego Serna
Fouls Suffered	15	Cobi Jones	21	Diego Serna
Wins	5	Kevin Hartman	1	Cassar/Lagerwey
Losses	2	Kevin Hartman	2	Garth Lagerwey
Shutouts	2	Kevin Hartman	0	
Saves	16	Kevin Hartman	18	Garth Lagerwey
Goals Allowed	- 11	Kevin Hartman	7	Jeff Cassar

ALL-TIME REGULAR-SEASON SERIES GAME HIGHS:

		GALAXY		FUSION
Goals	2	3 players tied	2	
Assists	3	Carlos Hermosillo (9/5/98)	2	4 players tied
Shots	6	Clint Mathis (4/22/00)	6	Diego Serna (7/8/00)
Shots on Goal	3	5 players tied	3	Diego Serna (6/16/01
Fouls Committed	7	Danny Pena (9/4/99)	5	Diego Serna (9/5/98)
Fouls Suffered	4	3 players tied	6	Diego Serna (9/5/98)
Saves	5	Reis/Hartman	10	Jeff Cassar (7/18/98)
Goals Allowed	3	3 players tied	5	Napoleon/Cassar



LA GALAXY VS. TAMPA BAY MUTINY ALL-TIME REGULAR-SEASON RESULTS

LA Galaxy record: 9-4-1

0/13/2007	LA	2 vs TOR	1	W	06/15/1997	LA	4 vs TB	1	W	04/25/1998	LA	5 vs TB	1	W	06/17/2000	LA	2 vs TB	1	W
5/01/1996	LA	2 at TB	1	W	06/28/1997	LA	2 at TB	3	L	07/15/1998	LA	3 at TB	-1	W	07/22/2000	LA	0 at TB	2	L
5/16/1996	LA	2 vs TB	2	SOW	09/07/1997	LA	6 vs TB	1	W	05/15/1999	LA	0 vs TB	0	SOL					
7/27/1996	LA	3 at TB	4	L						06/27/1999	LA	4 at TB	2	W	05/09/2001	LA	4 at TB 4	T (2	OT)
															08/18/2001	LA	5 vs TB 1		W

ALL-TIME POSTSEASON RESULTS

09/14/2000 LA 1 at TB 0 W 09/20/2000 LA 5 vs TB 2 W

		GAL	AXY		MUTINY					
Category	1	2	ОТ	Tot.	1	2	ОТ	Tot.		
Goals	21	21	0	42	13	- 11	0	24		
Shots	121	122	2	245	86	92	4	182		
Shots on Goal	59	65	- 1	125	36	41	- 1	78		
Fouls	107	91	- 1	199	89	71	0	160		
Offsides	29	25	- 1	55	30	19	0	49		
Corner Kicks	49	36	0	85	25	36	0	61		

GOALS SCORED IN 15-MINUTE INTERVALS:

	1-15	16-30	31-45	46-60	61-75	76-90	ОТ	Total
LA	5	8	8	5	9	7	0	42
ТВ	6	3	4	2	4	5	0	24

ALL-TIME REGULAR-SEASON SERIES LEADERS:

		GALAXY		MUTINY
Goals	6	Cobi Jones	5	Mamadou Diallo
Assists	7	Cobi Jones	10	Carlos Valderrama
Shots	27	Cobi Jones	22	Mamadou Diallo
Shots on Goal	16	Cienfuegos/Jones	11	Mamadou Diallo
Fouls Committed	19	Greg Vanney	18	Cle Kooiman
Fouls Suffered	20	Mauricio Cienfuegos	25	Carlos Valderrama
Wins	5	Kevin Hartman	2	Dougherty/Garlick
Losses	2	Kevin Hartman	2	Budnick/Dougherty
Shutouts	1	Kevin Hartman	2	Scott Garlick
Saves	27	Kevin Hartman	24	Scott Garlick
Goals Allowed	7	Campos/Hartman	13	Mark Dougherty

ALL-TIME REGULAR-SEASON SERIES GAME HIGHS:

ACC-11IVIC	110		Jeine.	J GAINC HIGHS.
		GALAXY		MUTINY
Goals	3	Jones/Hurtado	4	Mamadou Diallo (5/9/01)
Assists	2	6 players tied	3	Carlos Valderrama (6/28/97)
Shots	8	Eduardo Hurtado (6/28/97)	9	Mamadou Diallo (twice)
Shots on Goal	5	Eduardo Hurtado (9/7/97)	6	Mamadou Diallo (5/9/01)
Fouls Committed	5	Armas/Victorine	7	Mamadou Diallo (6/17/00)
Fouls Suffered	4	Welton (6/28/97)	6	Manny Lagos (6/17/00)
Saves	7	Kevin Hartman (6/27/99)	11	Mark Dougherty (9/7/97)
Goals Allowed	4	Kramer/Reis	6	Mark Dougherty (9/7/97)







All Times Eastern

(Subject to change)

Saturday, March 10

Vancouver Whitecaps FC vs. Montreal Impact, 6 p.m. (TSN/RDS) Colorado Rapids vs. Columbus Crew, 6 p.m. D.C. United vs. Sporting Kansas City, 7:30 p.m. San Jose Earthquakes vs. New England, 10:30 p.m. LA Galaxy vs. Real Salt Lake, 10:30 p.m.

Sunday, March 11

FC Dallas vs. New York Red Bulls, 3 p.m. (NBC SN) Chivas USA vs. Houston Dynamo, 7 p.m. (Galavision)

Monday, March 12

Portland Timbers vs. Philadelphia Union, 9:30 p.m. (ESPN2/Deportes)

Saturday, March 17

Montreal Impact vs. Chicago Fire, 2 p.m. (TSN/RDS) San Jose Earthquakes vs. Houston Dynamo, 5 p.m. FC Dallas vs. Portland Timbers, 8:30 p.m. Sporting Kansas City vs. New England, 8:30 p.m. Real Salt Lake vs. New York Red Bulls, 9 p.m. Seattle Sounders FC vs. Toronto FC, 10 p.m. Chivas USA vs. Vancouver Whitecaps FC, 10:30 p.m.

Sunday, March 18

Philadelphia Union vs. Colorado Rapids, 4 p.m. (NBC SN) LA Galaxy vs. D.C. United, 7 p.m. (Galavision)

Friday, March 23

Seattle Sounders FC vs. Houston Dynamo, 10 p.m. (NBC SN)

Saturday, March 24

Toronto FC vs. San Jose Earthquakes, 1 p.m. (TSN/RDS) New England vs. Portland Timbers, 4 p.m. Columbus Crew vs. Montreal Impact, 4 p.m. Chicago Fire vs. Philadelphia Union, 8:30 p.m. Real Salt Lake vs. Chivas USA, 9 p.m. Vancouver Whitecaps FC vs. D.C. United, 10 p.m.

Sunday, March 25

New York Red Bulls vs. Colorado Rapids, 4 p.m. (ESPN/Deportes) Sporting Kansas City vs. FC Dallas, 7 p.m. (Galavision)

Friday, March 30

D.C. United vs. FC Dallas, 7:30 p.m. (NBC SN)

Saturday, March 31

Toronto FC vs. Columbus Crew, 2 p.m. (TSN/RDS) New York Red Bulls vs. Montreal Impact, 4 p.m. (TSN/RDS) Philadelphia Union vs. Vancouver Whitecaps FC, 4 p.m. Portland Timbers vs. Real Salt Lake, 10 p.m. Seattle Sounders FC vs. San Jose Earthquakes, 10 p.m. Chivas USA vs. Sporting Kansas City, 10 p.m. LA Galaxy vs. New England, 11 p.m. (NBC SN)

Sunday, April 1

Colorado Rapids vs. Chicago Fire, 7 p.m. (Galavision)

Wednesday, April 4

Real Salt Lake vs. Montreal Impact, 9 p.m.

Thursday, April 5

FC Dallas vs. New England, 8:30 p.m.

Saturday, April 7

Montreal Impact vs. Toronto FC, 1 p.m. (TSN/RDS) Columbus Crew vs. New York Red Bulls, 3 p.m. (Galavision) Sporting Kansas City vs. LA Galaxy, 4 p.m. (ESPN/Deportes) D.C. United vs. Seattle Sounders FC, 7:30 p.m. Real Salt Lake vs. Colorado Rapids, 9 p.m. Portland Timbers vs. Chivas USA, 10:30 p.m. San Jose Earthquakes vs. Vancouver Whitecaps FC, 10:30 p.m.

Saturday, April 14

352

Philadelphia Union vs. Columbus Crew, 3:30 p.m. (NBC SN) New England vs. D.C. United, 4 p.m. Seattle Sounders FC vs. Colorado Rapids, 4 p.m. Toronto FC vs. Chivas USA, 4:30 p.m. New York Red Bulls vs. San Jose Earthquakes, 7 p.m FC Dallas vs. Montreal Impact, 8:30 p.m. Sporting Kansas City vs. Real Salt Lake, 8:30 p.m. LA Galaxy vs. Portland Timbers,

Sunday, April 15

Chicago Fire vs. Houston Dynamo, 7 p.m. (Galavision)

Wednesday, April 18

D.C. United vs. Montreal Impact, 7:30 p.m. Vancouver Whitecaps FC vs. Sporting Kansas City, 10 p.m.

Saturday, April 21

Toronto FC vs. Chicago Fire, 3:30 p.m. (NBC SN) Columbus Crew vs. Houston Dynamo, 7:30 p.m. Colorado Rapids vs. LA Galaxy, 9 p.m. Vancouver Whitecaps FC vs. FC Dallas, 10 p.m. Portland Timbers vs. Sporting Kansas City, 10:30 p.m. San Jose Earthquakes vs. Real Salt Lake, 10:30 p.m. Chivas USA vs. Philadelphia Union, 10:30 p.m.

Sunday, April 22

D.C. United vs. New York Red Bulls, 6 p.m. (ESPN2/Deportes)

Wednesday, April 25

FC Dallas vs. Real Salt Lake, 8:30 p.m.

Saturday, April 28

Montreal Impact vs. Portland Timbers, 2 p.m. New York Red Bulls vs. New England, 3:30 p.m. (NBC SN) Philadelphia Union vs. San Jose Earthquakes, 7 p.m. D.C. United vs. Houston Dynamo, 7:30 p.m. Columbus Crew vs. Vancouver Whitecaps FC, 7:30 p.m. Chicago Fire vs. Seattle Sounders FC, 8:30 p.m. Real Salt Lake vs. Toronto FC, 9 p.m. Colorado Rapids vs. Chivas USA, 9 p.m. LA Galaxy vs. FC Dallas, 10:30 p.m.

Wednesday, May 2

New England vs. Colorado Rapids, 8 p.m. Seattle Sounders FC vs. LA Galaxy, 10 p.m. San Jose Earthquakes vs. D.C. United, 10:30 p.m.

Friday, May 4

Chivas USA vs. Chicago Fire, 11 p.m. (ESPN Deportes)

Saturday, May 5

Seattle Sounders FC vs. Philadelphia Union, 4 p.m. (NBC SN) Toronto FC vs. D.C. United, 4:30 p.m. Vancouver Whitecaps FC vs. San Jose Earthquakes, 7 p.m. Real Salt Lake vs. New England, 8 p.m. LA Galaxy vs. New York Red Bulls, 8 p.m. (ESPN/Deportes) Sporting Kansas City vs. Montreal Impact, 8:30 p.m. Portland Timbers vs. Columbus Crew, 10:30 p.m.

Sunday, May 6

FC Dallas vs. Colorado Rapids, 7 p.m. (Galavision)

Wednesday, May 9

New York Red Bulls vs. Houston Dynamo, 7 p.m. FC Dallas vs. Seattle Sounders FC, 8:30 p.m. Chicago Fire vs. Real Salt Lake, 8:30 p.m.

Saturday, May 12

Montreal Impact vs. LA Galaxy, 4 p.m. (TSN/RDS) Houston Dynamo vs. D.C. United, 4:30 p.m. (NBC SN) New England vs. Vancouver Whitecaps FC, 7:30 p.m. Columbus Crew vs. FC Dallas, 7:30 p.m. Chicago Fire vs. Sporting Kansas City, 8:30 p.m. Seattle Sounders FC vs. Real Salt Lake, 10 p.m.









Sunday, May 13

Philadelphia Union vs. New York Red Bulls, 1:30 p.m. (ESPN2/Deportes) San Jose Earthquakes vs. Chivas USA, 7 p.m. (Galavision)

Tuesday, May 15

Houston Dynamo vs. Portland Timbers, 8:30 p.m.

Wednesday, May 16

D.C. United vs. Colorado Rapids, 7:30 p.m.

Saturday, May 19

Vancouver Whitecaps FC vs. Seattle Sounders FC, 5 p.m. (TSN/RDS2)
Montreal Impact vs. New York Red Bulls, 7:30 p.m.
New England vs. Houston Dynamo, 7:30 p.m.
D.C. United vs. Toronto FC, 7:30 p.m.
FC Dallas vs. Philadelphia Union, 8:30 p.m.
Colorado Rapids vs. Sporting Kansas City, 9 p.m.
Chivas USA vs. LA Galaxy, 10:30 p.m. (ESPN2/Deportes)
San Jose Earthquakes vs. Columbus Crew, 10:30 p.m.

Sunday, May 20

Portland Timbers vs. Chicago Fire, 7 p.m. (Galavision)

Wednesday, May 23

New York Red Bulls vs. Chivas USA, 7 p.m. (Galavision) Chicago Fire vs. FC Dallas, 8:30 p.m. Seattle Sounders FC vs. Columbus Crew, 10 p.m. LA Galaxy vs. San Jose Earthquakes, 10:30 p.m.

Saturday, May 26

Houston Dynamo vs. LA Galaxy, 2:30 p.m. (NBC SN)
Toronto FC vs. Philadelphia Union, 4:30 p.m.
Columbus Crew vs. Chicago Fire, 7 p.m. (Galavision)
D.C. United vs. New England, 7:30 p.m.
Real Salt Lake vs. FC Dallas, 9 p.m.
Colorado Rapids vs. Montreal Impact, 9 p.m.
Portland Timbers vs. Vancouver Whitecaps FC, 10 p.m. (TSN/RDS2)
Chivas USA vs. Seattle Sounders FC, 10:30 p.m.

Sunday, May 27

Sporting Kansas City vs. San Jose Earthquakes, 4:30 p.m. (NBC SN)

Saturday, June 2

New England vs. Chicago Fire, tbd

Sunday, June 10

Vancouver Whitecaps vs. Houston Dynamo, 7 p.m.

Saturday, June 16

Houston Dynamo vs. FC Dallas, 5 p.m. (ESPN2/Deportes)
Vancouver Whitecaps FC vs. Colorado Rapids, 7 p.m.
Philadelphia Union vs. D.C. United, 7 p.m. (Galavision)
Montreal Impact vs. Seattle Sounders FC, 7:30 p.m. (TSN2/RDS)
New England vs. Columbus Crew, 7:30 p.m.
Sporting Kansas City vs. Toronto FC, 8:30 p.m.
Chivas USA vs. Real Salt Lake, 10:30 p.m.

Sunday, June 17

Chicago Fire vs. New York Red Bulls, 5 p.m. (NBC SN) LA Galaxy vs. Portland Timbers, 8 p.m.

Wednesday, June 20

Real Salt Lake vs. LA Galaxy, 9 p.m.
Houston Dynamo vs. Toronto FC, 9 p.m. (TSN/RDS2)
Colorado Rapids vs. San Jose Earthquakes, 9:30 p.m.
Seattle Sounders FC vs. Sporting Kansas City, 10 p.m.
Chivas USA vs. Montreal Impact, 10:30 p.m.
Vancouver Whitecaps FC vs. New York Red Bulls, 11 p.m. (TSN/RDS)

Saturday, June 23

354

Toronto FC vs. New England, 4:30 p.m. Philadelphia Union vs. Sporting Kansas City, 7 p.m. Montreal Impact vs. Houston Dynamo, 7:30 p.m. Chicago Fire vs. Columbus Crew, 8:30 p.m. Real Salt Lake vs. San Jose Earthquakes, 9 p.m. FC Dallas vs. Chivas USA, 9 p.m. (Galavision) LA Galaxy vs. Vancouver Whitecaps FC, 10 p.m. (TSN/RDS)

Sunday, June 24

Portland Timbers vs. Seattle Sounders FC, 5 p.m. (ESPN/Deportes) New York Red Bulls vs. D.C. United, 7 p.m. (NBC SN)

Wednesday, June 27

Montreal Impact vs. Toronto FC, 7 p.m. (TSN/RDS)

Friday, June 29

Sporting Kansas City vs. Chicago Fire, 8 p.m. (NBC SN)

Saturday, June 30

Toronto FC vs. New York Red Bulls, 7 p.m. (Galavision)
New England vs. Seattle Sounders FC, 7:30 p.m.
Columbus Crew vs. Real Salt Lake, 7:30 p.m.
D.C. United vs. Montreal Impact, 7:30 p.m.
Houston Dynamo vs. Philadelphia Union, 8:30 p.m.
Colorado Rapids vs. Portland Timbers, 9 p.m.
San Jose Earthquakes vs. LA Galaxy, 10 p.m. (ESPN2/Deportes)

Tuesday, July 3

Houston Dynamo vs. Chicago Fire, 8:30 p.m. Portland Timbers vs. San Jose Earthquakes, 10:30 p.m.

Wednesday, July 4

Montreal Impact vs. Sporting Kansas City, 7:30 p.m. (TSN/RDS) FC Dallas vs. Toronto FC, 9 p.m.
Colorado Rapids vs. Vancouver Whitecaps FC, 9:30 p.m.
Real Salt Lake vs. Seattle Sounders FC, 10 p.m.
LA Galaxy vs. Philadelphia Union, 10:30 p.m.

Saturday, July 7

Sporting Kansas City vs. Houston Dynamo, 8:30 p.m. FC Dallas vs. San Jose Earthquakes, 9 p.m. Real Salt Lake vs. Portland Timbers, 9 p.m. Chivas USA vs. Vancouver Whitecaps FC, 10:30 p.m. Seattle Sounders FC vs. Colorado Rapids, 11 p.m. (NBC SN)

Sunday, July 8

Chicago Fire vs. LA Galaxy, 3 p.m. (ESPN/Deportes) Philadelphia Union vs. Toronto FC, 4 p.m. New England vs. New York Red Bulls, 7 p.m. (Galavision) Montreal Impact vs. Columbus Crew, 7:30 p.m.

Wednesday, July 11

Toronto FC vs. Vancouver Whitecaps FC, 7 p.m. (TSN/RDS)

Saturday, July 14

Philadelphia Union vs. Montreal Impact, 7 p.m.
Columbus Crew vs. Sporting Kansas City, 7:30 p.m.
New England vs. Toronto FC, 7:30 p.m.
Chicago Fire vs. Vancouver Whitecaps FC, 8:30 p.m.
Colorado Rapids vs. FC Dallas, 9 p.m.
San Jose Earthquakes vs. Real Salt Lake, 10:30 p.m.
Portland Timbers vs. LA Galaxy, 11 p.m. (NBC SN)

Sunday, July 13

New York Red Bulls vs. Seattle Sounders FC, 4 p.m. (ESPN/Deportes) Houston Dynamo vs. D.C. United, 9 p.m. (Galavision)

Wednesday, July 18

New York Red Bulls vs. Chicago Fire, 1 p.m.
Chivas USA vs. Portland Timbers, 4 p.m.
Toronto FC vs. Colorado Rapids, 7 p.m.
Montreal Impact vs. New England, 8 p.m. (TSN/RDS)
Houston Dynamo vs. Sporting Kansas City, 8:30 p.m.
San Jose Earthquakes vs. FC Dallas, 10:30 p.m.
Seattle Sounders FC vs. Real Salt Lake, 11 p.m. (NBC SN)
Vancouver Whitecaps FC vs. LA Galaxy, 11 p.m. (TSN/RDS)





Saturday, July 21

New York Red Bulls vs. Philadelphia Union, 2:30 p.m. (ESPN/Deportes)
Toronto FC vs. Chicago Fire, 4 p.m. (TSN/RDS)
Columbus Crew vs. D.C. United, 7:30 p.m.
Sporting Kansas City vs. New England, 8:30 p.m.
Houston Dynamo vs. Montreal Impact, 8:30 p.m.
FC Dallas vs. Portland Timbers, 9 p.m.
Real Salt Lake vs. Colorado Rapids, 10 p.m.
LA Galaxy vs. Chivas USA, 10 p.m. (Galavision)

Sunday, July 22

Vancouver Whitecaps FC vs. San Jose Earthquakes, 7 p.m.

Wednesday, July 25

AT&T MLS All-Star, 8 p.m. (ESPN2/Galavision/TSN/RDS)

Friday, July 27

Real Salt Lake vs. Vancouver Whitecaps FC, 9 p.m.

Saturday, July 28

Toronto FC vs. Houston Dynamo, 4:30 p.m. Montreal Impact vs. New York Red Bulls, 7:30 p.m. FC Dallas vs. LA Galaxy, 8 p.m. (NBC SN) Sporting Kansas City vs. Columbus Crew, 8:30 p.m. Colorado Rapids vs. Seattle Sounders FC, 9 p.m. San Jose Earthquakes vs. Chicago Fire, 10:30 p.m. Portland Timbers vs. Chivas USA, 11 p.m.

Sunday, July 29

Philadelphia Union vs. New England, 7 p.m. (NBC SN)

Friday, August 3

Houston Dynamo vs. New York Red Bulls, 8 p.m. (NBC SN)

Saturday, August 4

Montreal Impact vs. Philadelphia Union, 7:30 p.m. D.C. United vs. Columbus Crew, 7:30 p.m. New England vs. Sporting Kansas City, 7:30 p.m. Chicago Fire vs. Toronto FC, 8:30 p.m. Colorado Rapids vs. Real Salt Lake, 9 p.m.

Sunday, August 5

Portland Timbers vs. FC Dallas, 7 p.m. (NBC SN)
Seattle Sounders FC vs. LA Galaxy, 10 p.m. (ESPN2/Deportes)

Friday, August 10

New York Red Bulls vs. Houston Dynamo, 8 p.m. (NBC SN)

Saturday, August 11

Vancouver Whitecaps FC vs. Real Salt Lake, 7 p.m. Columbus Crew vs. Toronto FC, 7:30 p.m. Sporting Kansas City vs. D.C. United, 8:30 p.m. FC Dallas vs. Colorado Rapids, 9 p.m. San Jose Earthquakes vs. Seattle Sounders FC, 10:30 p.m.

Sunday, August 12

New England vs. Montreal Impact, 7 p.m.
Philadelphia Union vs. Chicago Fire, 7 p.m. (Galavision)
Chivas USA vs. LA Galaxy, 11 p.m. (ESPN2/Deportes)

Wednesday, August 15

Toronto FC vs. Portland Timbers, 7 p.m. Columbus Crew vs. LA Galaxy, 7 p.m. (NBC SN) Vancouver Whitecaps FC vs. FC Dallas, 10 p.m.

Saturday, August 18

356

Seattle Sounders FC vs. Vancouver Whitecaps FC, 4 p.m. (TSN2/RDS2) Toronto FC vs. Sporting Kansas City, 4:30 p.m.
Montreal Impact vs. San Jose Earthquakes, 7:30 p.m.
Chicago Fire vs. New England, 8:30 p.m.
Real Salt Lake vs. FC Dallas, 9 p.m.
Colorado Rapids vs. Chivas USA, 9 p.m.

Sunday, August 19

D.C. United vs. Philadelphia Union, 5 p.m. (NBC SN)
New York Red Bulls vs. Portland Timbers, 7 p.m. (Galavision)
Houston Dynamo vs. Columbus Crew, 9 p.m.

Wednesday, August 22

D.C. United vs. Chicago Fire, 7:30 p.m.

Friday, August 24

Philadelphia Union vs. Real Salt Lake, 7:30 p.m. (NBC SN)

Saturday, August 25

Montreal Impact vs. D.C. United, 4 p.m. (TSN/RDS)
Columbus Crew vs. New England, 7:30 p.m.
Houston Dynamo vs. Toronto FC, 8:30 p.m.
Portland Timbers vs. Vancouver Whitecaps FC, 10:30 p.m.
Chivas USA vs. Seattle Sounders FC, 10:30 p.m.
San Jose Earthquakes vs. Colorado Rapids, 10:30 p.m.

Sunday, August 26

LA Galaxy vs. FC Dallas, 7 p.m. (NBC SN)
Sporting Kansas City vs. New York Red Bulls, 9 p.m. (ESPN2/Deportes)

Wednesday, August 29

New England vs. Chivas USA, 8 p.m.
Philadelphia Union vs. Columbus Crew, 8 p.m.
D.C. United vs. New York Red Bulls, 8 p.m. (Galavision)

Friday, August 31

Portland Timbers vs. Colorado Rapids, 10:30 p.m. (NBC SN)

Saturday, September 1

Columbus Crew vs. Montreal Impact, 7:30 p.m.
New England vs. Philadelphia Union, 7:30 p.m.
Sporting Kansas City vs. Toronto FC, 8:30 p.m.
Real Salt Lake vs. D.C. United, 9 p.m.
LA Galaxy vs. Vancouver Whitecaps FC, 10 p.m. (TSN2/RDS2)

Sunday, September 2

FC Dallas vs. Seattle Sounders FC, 7 p.m. Chicago Fire vs. Houston Dynamo, 7 p.m. (Galavision) San Jose Earthquakes vs. Chivas USA, 9 p.m. (NBC SN)

Wednesday, September 5

New England vs. Columbus Crew, 8 p.m. Colorado Rapids vs. Portland Timbers, 9 p.m. (NBC SN)

Thursday, September 6

Houston Dynamo vs. Real Salt Lake, 8:30 p.m

Saturday, September 8

Seattle Sounders FC vs. Chivas USA, tbd

Friday, September 14

Sporting Kansas City vs. Houston Dynamo, 8:30 p.m. (NBC SN)

Saturday, September 15

Toronto FC vs. Philadelphia Union, 1 p.m. (TSN/RDS)
Portland Timbers vs. Seattle Sounders FC, 3:30 p.m. (NBC Sports)
New York Red Bulls vs. Columbus Crew, 7 p.m.
D.C. United vs. New England, 7:30 p.m.
Chicago Fire vs. Montreal Impact, 8:30 p.m.
FC Dallas vs. Vancouver Whitecaps FC, 8:30 p.m.
Chivas USA vs. San Jose Earthquakes, 10:30 p.m.

Sunday, September 16

LA Galaxy vs. Colorado Rapids, 7 p.m. (Galavision)

Wednesday, September 19

New York Red Bulls vs. Sporting Kansas City, 7 p.m.
Columbus Crew vs. Chivas USA, 7:30 p.m.
San Jose Earthquakes vs. Portland Timbers, 10:30 p.m.

Thursday, September 20

Philadelphia Union vs. D.C. United, 8 p.m. (ESPN2/Deportes)



Saturday, September 22

Montreal Impact vs. Sporting Kansas City, 1 p.m. (TSN/RDS)

New England vs. New York Red Bulls, 7:30 p.m.

Real Salt Lake vs. Portland Timbers, 8 p.m. (NBC SN)

Chicago Fire vs. Columbus Crew, 8:30 p.m.

LA Galaxy vs. Toronto FC, 10:30 p.m.

Sunday, September 23

Philadelphia Union vs. Houston Dynamo, 4 p.m.

D.C. United vs. Chivas USA, 7 p.m. (Galavision)

Vancouver Whitecaps FC vs. Colorado Rapids, 7:30 p.m.

Seattle Sounders FC vs. San Jose Earthquakes, 10 p.m.

Friday, September 28

Sporting Kansas City vs. Chicago Fire, 8:30 p.m. (NBC SN)

Saturday, September 29

New York Red Bulls vs. Toronto FC, 7 p.m. (TSN2/RDS2)

Columbus Crew vs. Philadelphia Union, 7:30 p.m.

Houston Dynamo vs. New England, 8:30 p.m.

Vancouver Whitecaps FC vs. Seattle Sounders FC, 9 p.m. (NBC SN/TSN2/RDS2)

Portland Timbers vs. D.C. United, 10:30 p.m.

San Jose Earthquakes vs. FC Dallas, 10:30 p.m.

Chivas USA vs. Real Salt Lake, 10:30 p.m.

Sunday, September 30

Colorado Rapids vs. LA Galaxy, 7 p.m. (Galavision)

Wednesday, October 3

Chicago Fire vs. Philadelphia Union, 8:30 p.m.

Vancouver Whitecaps FC vs. Chivas USA, 10 p.m.

Saturday, October 6

Toronto FC vs. D.C. United, 1 p.m. (TSN/RDS)

New York Red Bulls vs. Chicago Fire, 3:30 p.m. (NBC Sports)

Philadelphia Union vs. New England, 7 p.m.

Houston Dynamo vs. Montreal Impact, 8:30 p.m.

Colorado Rapids vs. San Jose Earthquakes, 9 p.m.

LA Galaxy vs. Real Salt Lake, 9 p.m. (NBC SN)

Sunday, October 7

Columbus Crew vs. Sporting Kansas City, 4 p.m.

Chivas USA vs. FC Dallas, 7 p.m. (Galavision)

Seattle Sounders FC vs. Portland Timbers, 9 p.m. (ESPN/Deportes)

Saturday, October 20

Toronto FC vs. Montreal Impact, 2 p.m. (TSN/RDS)

Vancouver Whitecaps FC vs. Portland Timbers, 4 p.m. (TSN2/RDS2)

New York Red Bulls vs. Sporting Kansas City, 7 p.m.

New England vs. Chicago Fire, 7:30 p.m.

D.C. United vs. Columbus Crew, 7:30 p.m.

Houston Dynamo vs. Philadelphia Union, 7:30 p.m. (NBC SN)

Chivas USA vs. Colorado Rapids, 10:30 p.m.

Sunday, October 21

San Jose Earthquakes vs. LA Galaxy, 7 p.m. (Galavision)

Seattle Sounders FC vs. FC Dallas, 9 p.m. (ESPN/Deportes)

Wednesday, October 24

Sporting Kansas City vs. Philadelphia Union, 8:30 p.m.

Saturday, October 27

Philadelphia Union vs. New York Red Bulls, 1:30 (NBC Sports)

Montreal Impact vs. New England, 2 p.m.

Chicago Fire vs. D.C. United, 4 p.m. (NBC SN)

Portland Timbers vs. San Jose Earthquakes, 6:30 p.m. (NBC SN)

Real Salt Lake vs. Vancouver Whitecaps FC, 9 p.m.

Colorado Rapids vs. Houston Dynamo, 9 p.m.

Sunday, October 28

Columbus Crew vs. Toronto FC, 4 p.m. (TSN2/RDS2) FC Dallas vs. Chivas USA, 7 p.m. (Galavision)

LA Galaxy vs. Seattle Sounders FC, 9 p.m. (ESPN/Deportes)









The 2011 MLS Cup Champion LA Galaxy would like to welcome you to the 17th season of Major League Soccer. As part of our working relationship with all members of the media, we aim to make your job of covering our club as easy and pleasant as possible. In order to help our operations run smoothly, we ask that you follow these media guidelines. If you have any questions at any time, please do not hesitate to ask any member of our staff at any time. We can be reached at the contact information provided

COMMUNICATIONS CONTACT INFO

Justin Pearson Senior Communications Manager 310.630.2216 - office 310.617.2198 - cell E-mail: jpearson@lagalaxy.com

Jaime Cárdenas Communications Coordinator 310.630.2215 - office 310.995.8561 - cell E-mail: jcardenas@lagalaxy.com

GAME DAY

CREDENTIALS

Season media credentials will be issued to recognized newspapers, magazines, websites, radio stations and television stations making reasonable requests. To qualify, an outlet must intend to cover a minimum of twelve of the club's home games. Because of limited photo credentials, it is impossible to allow a freelance photographer access unless assigned to shoot for a specific story or project. Season and single game credential requests can be submitted to the Communications Department.

ROAD CREDENTIALS

Members of the media traveling to Galaxy road games should submit requests for credentials to the Communications Department no later than five days prior to the road game.

MEDIA CHECK IN

Members of the media needing to pick up their credentials at the game will find the Media Check In Window located at the Northwest Box Office of The Home Depot Center. Each person must pick up their own credential and present corresponding photo identification. Media Check In opens two hours prior to the scheduled kickoff and closes at halftime. All media must enter through the media gate entrance located at the far left of the Northwest Entrance. Media credentials will not be honored at any other entrance. All credentials are non-transferable, and any unauthorized use will subject the bearer to ejection from The Home Depot Center and confiscation of the credential.

BROADCAST

In making requests for broadcast credentials, please specify requirements for spotters and/or statisticians. These services must be arranged in advance, and once they are made, the statisticians must be compensated whether used or not. Broadcast booths at located on the second level of The Home Depot Center. Broadcasters can access the booths through the Southwest stairs or elevator on the West side of the stadium. In addition, media can access the broadcast level through the stairs located in the press box.

The Galaxy will distribute a limited number of full season parking passes, while a small number of passes will be available on a per game basis. Members of the media seeking parking passes are advised to make their requests as early as possible. Please note that the Galaxy will not be able to accommodate all requests. Paid parking is available in Lot 10, 11, 12 and other stadium lots. TV news trucks will be allowed to park in Lot 17 located near the Southeast Entrance of the stadium. TV trucks which provide satellite, uplink or microwave functions will need to make prior arrangements with Calvin Spencer – Broadcast Manager at The Home Depot Center at 310-630-2017 to secure locations.

The Galaxy Communications Department will maintain the club's press box on the third level at midfield of The Home Depot Center. The press box will open two hours before kickoff and close approximately two-and-a-half hours after the completion of the game. Admittance is limited to working media members with credentials only. The professional intent of the press box is to provide a meeting and working place for writers, reporters, broadcasters and game personnel. It is imperative that season pass holders notify the Galaxy Communications Department of their intentions to cover a game in order to receive press box seating. Family members and guests will not be accommodated in the press box. Abuse of the press box and press privileges will result in forfeiture of your press pass.

TELEPHONE/WIRELESS ACCESS

The Home Depot Center offers wireless internet access in all areas of the press box and photographers' work room. The access is free of charge and works with all wi-fi enabled computer equipment. For those computers that do not have wi-fi capabilities, the press box and photographers' work room are equipped with charge-a-call phone lines for dial up access. Requests for individual telephone line or dedicated LAN connections should be made through the Galaxy Communications Department.

GAME NOTES / STATISTICS

Game notes and statistics will be available in the press box. Statistics will be distributed to each seat throughout the game at halftime and ten minutes following the game. The Galaxy Communications staff will distribute all statistics and materials from the Press Operations room in the press box. Periodic announcements will also be made during the game.

LOCKER ROOM ACCESS

360

The Galaxy locker room is not open pregame, but media members can request interviews with players before the game through the Galaxy Communications staff stationed outside the locker room. All interviews must be completed 60 minutes prior to the start

Following the conclusion of the match, a postgame press conference will be held in the TV Studio located off the main tunnel. At the end of the press conference or 15 minutes after the conclusion of the game, whichever comes first, the Galaxy locker room will be open to the media. Galaxy and visitor locker rooms are at the south end of the stadium on the field level. Your cooperation and professional courtesy is asked in maintaining a proper working atmosphere for postgame interviews. Absolutely no autographs are allowed during media access periods. Still photographs are not permitted in the locker room without prior consent of the Galaxy Communications Department

MEDIA CELL PHONES: No media member may use a cell phone at any time inside the locker room. Media members may carry their cell phones into the locker room, but may not use them to place calls, take photographs or conduct interviews.

FIELD ACCESS

Only working newspaper, magazine and network TV photographers and club/stadium officials are permitted on the field during the game. Blue Print/Radio credentials will not be honored for field admittance at any time during the game, unless authorized by the LA Galaxy. Print/Radio credential holders will be able to access the field level after the completion of the game.

PHOTOGRAPHERS

ENG crews and still photographers holding proper credentials may position themselves along either endline and up to the six-yard box on the East sideline at field level. Immediately prior to each match, photographers who wish to shoot the traditional pregame team photo will be escorted to the West sideline by photo marshals. Photographers will be instructed to walk only on the sidelines – not on the field of play – en route to these temporary sideline positions. Once team photos have been taken, photographers will be asked to return to their endline positions. During the match, photographers are advised that they have restricted freedom of movement. At no time during the match can photographers shoot from directly beind the goal. Also, movement from one end of the field to the other is allowed only at halftime on the sideline behind the team benches. Still photographers do not have access to the locker rooms at any time.

Each accredited photographer will be issued a photo bib/vest provided by the Galaxy for identification purposes and as a mandatory supplement to the credential. The photo bib serves as a temporary access control device and must be returned to photo marshals at the end of each match. The photo bib must be worn at all times while present at any photo position. Photographers found in unauthorized shooting positions or not wearing a bib risk suspension of their Galaxy credential. All photographers are required to wear a vest that must be obtained prior to the game in the Photographers' Work Room.

PHOTOGRAPHERS' WORK ROOM

The Photographers' Work Room is located on the field level of The Home Depot Center, at the south end of the stadium. To access this room, photographers are asked to enter the stadium through the Northwest Media Entrance and proceed around the main concourse to the Southeast corner above the main stadium bowl. Option 1: To the right the elevator will take you down to the field level, turn left and the photographers' work is located on the right in the main tunnel. Option 2: Turn left and proceed down section 140 and through the handicap seating into the main tunnel, turn left and proceed under the stadium, the photographers' work room will be half way up the tunnel on the right hand side. Option 3: Turn left and use the elevator underneath the Stadium Club. Once on field level, exit the elevator and the photo workroom will be located on your right.

Food and beverages are available to working members of the media in the press box, on the third floor of The Home Depot Center, one hour prior to kickoff. A fee of \$5 is required for a full meal in the press box dinning area.

DURING THE WEEK

TRAINING ACCESS

During the regular season, training sessions typically run 90 minutes and usually begin at 10 a.m. Training times can and frequently do vary. Members of the media who intend to cover training sessions on a regular basis should call the Galaxy Communication's Department to obtain the latest training schedule information. Training sessions will, in general, be open to the media, but they may be closed at the discretion of the head coach. No media members are allowed into the locker room before, during or after training sessions

MEDIA PARKING ON TRAINING DAYS

All media members are asked to enter through Gate A, off Avalon Blvd., and to park in Lot 18, across from the Track and Field Stadium when attending Galaxy training sessions. Upon exiting Lot 18, media members can turn left and walk up the hill to Lot 17, through which they can access the team's training session on University Field #1. Members of the media who park in Lot 6, across from University Fields 1 and 2, during training sessions may be ticketed by California State University - Dominguez Hills.

Interviews that need advance preparations or special accommodations by a Galaxy player or staff member should be made by calling or emailing the Galaxy Communications Department.

STADIUM INFO

The Home Depot Center 18400 Avalon Blvd., Carson, CA 90746 Press Box Phone: 310.630.2288

DIRECTIONS

Via 110 Freeway South (from Downtown L.A, Pasadena, Glendale & Burbank areas)
Exit on 190th Street. Make a left on 190th St., which becomes Victoria St. and make a right on Avalon Blvd.

Via 110 Freeway North (from San Pedro & Palos Verdes areas)

Take the 91 Freeway Eastbound. Exit on Avalon Blvd. Make a left on Avalon Blvd.

Via 405 Freeway South (from LAX, Santa Monica, West L.A, San Fernando Valley)
Exit on Vermont. At the bottom of the ramp, make a left on 190th St., which becomes Victoria St. Turn right on Avalon Blvd.

Via 405 Freeway North (from Long Beach, Orange County)

Exit on Avalon Blvd. Make a right on Avalon Blvd.

Via 91 Freeway West (from East L.A County, North Orange County & Inland Empire) Exit on Avalon Blvd. for Reserved Parking. Make a left on Avalon Blvd.

Via Artesia Blvd. (SR-91) East (from Beach Cities)

Take the 91 Freeway Eastbound. Exit on Avalon Blvd. Make a left on Avalon Blvd.







Major League Soccer Soccer United Marketing 420 Fifth Avenue, 7th Floor New York, New York 10018

Main Office (212) 450-1200

Will Kuhns O: (212) 450-1206, C: (646) 831-8809 Will.Kuhns@MLSsoccer.com

Lauren Brophy O: (212) 450-1227, C: (708) 921-6504 Lauren.Brophy@MLSsoccer.com

Sean Dennison O: (212) 450-1223, C: (917) 658-4159 Sean.Dennison@MLSsoccer.com

Susan Marschall O: (212) 450-1292, C: (347) 880-0551 Susan.Marschall@MLSsoccer.com

Rick.Lawes@MLSsoccer.com

Dan Courtemanche . O: (212) 450-1225, C: (646) 831-8813 Dan.Courtemanche@MLSsoccer.com

Marisabel Muñoz.... O: (212) 450-1262, C: (646) 831-0262 Marisabel.Munoz@MLSsoccer.com

Irene Gutierrez O: (212) 450-1222, C: (646) 831-8805 Irene.Gutierrez@MLSsoccer.com

Gabe.Gabor@MLSsoccer.com



Chicago Fire 7000 South Harlem Ave.

Bridgeview, IL 60455 TOYOTA PARK Press Box (708) 496-6887 Main Office (708) 594-7200

Brendan Hannan O: (708) 496-6725, C: (720) 937-8962 BHannan@chicago-fire.com



Club Deportivo Chivas USA 18400 Avalon Blvd., Suite 500

Carson, CA 90746 The Home Depot Center Press Box (310) 630-2288 Main Office (310) 630-4550

Rodrigo Ochoa O: (310) 630-3619, C: (310) 974-2987 ROchoa@cdchivasusa.com Richard Castillo O: (310) 630 4583, C: (310) 982-3656

Colorado Rapids

6000 Victory Way Commerce City, CO 80022 Dick's Sporting Goods Park

Press Box (303) 727-3503 Main Office (303) 727-3500

David Lindholm O: (303) 727-3508, C: (720) 320-9302 DLindholm@dsqpark.com Rachel Sweeney O: (303) 727-3508, C: (303) 512-3014 RSweeney@dsgpark.com



Columbus Crew

One Black & Gold Blvd. Columbus, Ohio 43211

Crew Stadium Press Box (614) 447-4289 Main Office (614) 447-2739

Dave Stephany..... O: (614) 447-4190, C: (614) 989-3500 Marco Rosa O: (614) 447-4176, C: (919) 349-0491 MRosa@TheCrew.com



D.C. United

2400 East Capitol St. SE Washington, DC 20003

RFK Stadium Press Box (202) 547-0927 Main Office (202) 587-5000

Doug Hicks O: (202) 587-5448, C: (703) 989-7158 Boris Flores O: (202) 587-5452, C: (703) 989-2771 Kyle Sheldon O: (202) 587-5450, C: (571) 334-8649

KSheldon@dcunited.com Nicolas Fernandez . . . O: (202) 587-5440, C: (912) 695-2540 nfernandez@dcunited.com



FC Dallas

9200 World Cup Way, Suite 202 Frisco, Texas 75034 Pizza Hut Park Press Box. (214) 705-8738

Main Office..... (214) 705-6700

Cesar I. Velasco O: (469) 365-0198, C: (214) 636-8990 CVelasco@fcdallas.net Leigh Anne Gullett... O: (469) 365-0054, C: (210) 259-7865 LGullett@fcdallas.net Jason Minnick O: (469) 365-0068 C: (570) 764-0294



Houston Dynamo

1001 Avenida de las Americas, Suite 200 Houston, TX 77010

Robertson Stadium Press Box (713) 743-0562 Main Office (713) 276-7500

JMinnick@fcdallas.net

Lester Gretsch O: (713) 276-7522, C: (832) 633-0632 LGretsch@houstondvnamo.com Matt Pedersen O: (713) 276-7520, C: (832) 794-8673

MPedersen@houstondynamo.com Jonathan Kaplan O: 713) 276-7588, C: (516) 965-4664 JKaplan@houstondynamo.com



Los Angeles Galaxy

18400 Avalon Blvd., Suite 200 Carson, CA 90746 The Home Depot Center

Press Box(310) 630-2288 Main Office (310) 630-2200

Justin Pearson O: (310) 630-2216, C: (310) 617-2198 JPearson@lagalaxy.com Jaime Cardenas O: (310) 630-2215, C: (310) 995-8561 JCardenas@lagalaxy.com



Montreal Impact

4750 Sherbrooke East Street Montreal, Québec H1V 3S8 Stade Saputo Press Box Main Office(514) 328-3668

Patrick Vallee . . O: (514) 328-3668 x227, C: (514) 919-0539 Patrick. Vallee@impactmontreal.com Eric Forest.... O: (514) 328-3668 x267, C: (514) 799-2817 Eric.Forest@impactmontreal.com



New England Revolution

One Patriots Place Foxborough, MA 02035 Gillette Stadium Press Box. . . (508) 384-1960 Main Office (508) 543-8200

Lizz Summers..... O: (508) 549-0496, C: (617) 571-2219 Lizzs@revolutionsoccer net Missy Wade O: (508) 384-4372, C: (508) 505-8648 MissyW@revolutionsoccer.net Tim Miller O: 508) 549-0468, C: ((508) 455-7551



Red Bull New York

600 Cape May Street Harrison, NJ 07029

Red Bull Arena Press Box......TBD Main Office (973) 268-8420 Jurgen Mainka O: (973) 268-7247. C: (646) 752-9911

TimM@revolutionsoccer.net

Jurgen.Mainka@newyorkredbulls.com Brian Tsao.....O: (973) 268-7246, C: (201) 988-3817 Brian. Tsao@newyorkredbulls.com Frank Della Femina . . O: (973) 268-7243, C: (973) 432-1386

frank.dellafemina@newyorkredbulls.com



Philadelphia Union

2501 Seaport Drive Switch House Suite 500 Chester, PA 19013 PPL Park Press Box (610)859-3254/3255 Main Office..... (610) 497-1657

Aimee Cicero O: (610) 497-8186, C: (610) 209-3657 ACicero@philadelphiaunion.com



Portland Timbers 1844 SW Morrison

Portland, OR 97205 Main Office..... (503) 553-5400

Chris Metz O: (503) 553-5433, C: (503) 358-3608 CMetz@portlandtimbers.com Mark Kostic O: (503) 553-5415, C: (425) 890-2354 MKostic@portlandtimbers.com Rob Morse O: (503) 553-5529, C: (541) 556-9387 RMorse@portlandtimbers.com



Real Salt Lake 9256 State Street

Sandy, UT 84070 Rio Tinto Stadium Press Box (801) 727-2777 Main Office. (801) 727-2701

Trey Fitz-Gerald O: (801) 727-2717, C: (801) 856-8877 TFitz@realsaltlake.com



San Jose Earthquakes

451 El Camino Real, Suite 220 Santa Clara, CA 95050 Oakland Alameda County Coliseum

Press Box (510) 563-2294 Buck Shaw Stadium Press Box . . (408) 554-5107 Main Office (408) 556-7700

Jed Mettee O: (408) 556-7723, C: (408) 613-8172 JMettee@sjearthquakes.com

Frank Stranzl O: (408) 556-7774, C: (707) 696-1931 FStranzl@sjearthquakes.com



Seattle Sounders FC

12 Seahawks Way Renton, WA 98056 CenturyLink Field Press Box (206) 381-7237 Main Office: (425) 381-7555

Mike Ferris...... O: (425) 203-8304, C: (425) 457-9001

Suzanne Lavender . . . O: (425) 203-8024, C: (206) 730-7549 SuzanneL@seahawkssoundersfc.com



Sporting Kansas City

210 W. 19th Terrace Kansas City, MO 64108 LIVESTRONG Sporting Park

Press Box.....(913) 912-7675 Main Office (913) 387-3400

Rob Thomson..... O: (913) 387-3405, C: (913) 226-6024 RThomson@sportingkc.com Kurt Austin. O: (913) 951-3554, C: (816) 516-0577

KAustin@sportingkc.com Josh Whisenhunt.... O: (913) 387-3428 , C: (802) 558-1874

JWhisenhunt@sportingkc.com Alice Schroeder O: (913) 387-3423, C: (913) 302-1565 ASchroeder@sportingkc.com



Toronto FC

170 Princes' Blvd Toronto, Ontario M6K 3C3 BMO Field Press Box (416) 263-5863 Main Office (416) 815-5400

Mike Masaro . O: (416) 815-5400 x 5375, C: (416) 716-1311 MMasaro@torontofc.co



Vancouver Whitecaps FC 550 - 375 Water Street

Vancouver, BC V6B 5C6 Main Office (604) 669-9283

Carly Thorson Jokic O: (604) 669-9283 x2260 C: (604) 753-8915

cthorsonjokic@whitecapsfc.com Nathan Vanstone O: (604) 629-2251, C: (778) 228-7177

NVanstone@whitecapsfc.com Jenna Visram (Corp. Communications)

O: (604) 669-9283 x2260, C: (604) 355-9283 JVisram@whitecapsfc.com

Brandon Timko O: (604) 669-9283 x 2292 C: (604) 355-1245





RCastillo@cdchivasusa.com





MARK ROGONDINO
Play-by-Play

TIME WARNER CABLE SPORTS NET/KDOC

Mark Rogondino returns for his eighth consecutive season on the Galaxy television broadcasts and his first as the club's play-by-play voice on Time Warner Cable Sports Net and KDOC. The Southern California native began his career with the Galaxy in 2005 serving as the club's sideline reporter before being moved up to the broadcast booth to serve as the club's color analyst from 2006-2011.

A regular on FOX Soccer, Rogondino has covered a number of different competitions for the network, including Major League Soccer and CONCACAF Champions League, during which he has called games

alongside his new Galaxy analyst Cobi Jones. He has also called game from the Barclay's Premier League, various South American club tournaments such as Copa Libratadores and Copa Sudamericana, as well as Women's Professional Soccer, various international friendlies and much more.

In addition to his work in soccer, Rogondino has covered the NBA, college basketball, the Celebrity Players Golf Tour, the World Series of Poker and various high school sports for Fox Sports, as well as CBS College Sports Network, Comcast Sports, and The Mountain Network.

After being raised in San Diego, Rogondino played goalkeeper at Santa Barbara City College, before returning to Southern California for the remainder of his collegiate career at San Diego State University, playing for the Aztecs and earning a degree in Psychology.



COBI JONES
Color Analyst

A true Galaxy legend who scored the first goal in club history and spent 12 years representing the club as a player and then three more as an assistant coach, Cobi Jones returns to the Galaxy in 2012 as the analyst for all games on KDOC and Time Warner Cable Sports Net. One of the most recognizable names an faces in soccer in Southern California, Jones is a member of the National Soccer Hall of Fame as well as the Galaxy's all-time leader in games played and assists.

He captained the Galaxy to their first-ever MLS Cup title in 2002 while also serving as the club's captain for their first Lamar Hunt U.S. Open Cup championship in 2001 and the 2000 CONCACF Champions Cup, when LA were crowned the best club in the region. In 2005 he was part of the Galaxy's "double" winning team that won both the Lamar Hunt U.S. Open Cup and MLS Cup, giving him five championships during his time with the club.

His impressive club career, which included stops in Brazil with Vasco de Gama and England with Coventry City, is matched by an illustrious career with the U.S. National Team. The all-time leader with 164 caps for the U.S., Jones played in the FIFA World Cup three times, leading his country to the tournament in 1994, 1998 and 2002. He scored 15 goals from midfield in his 12-year career with the National Team, helping them win the CONCACAF Gold Cup in 2002 while also playing at the 1992 Olympics in Barcelona following a successful college career at UCLA.

He retired from the game following the 2007 MLS season and joined the club as an assistant coach ahead of the 2008 campaign. He kept that role, while also serving as the interim head coach for one game following Ruud Gullit's departure in August 2008, through the 2010 campaign, after which he left the club to join the New York Cosmos as their Associate Director of Soccer.

In addition to his successful playing career in MLS and internationally, Jones is also experienced in the world of television, broad-casting games and serving as an in-studio analyst for ABC/ESPN, NBC and FOX, with who he called a number of the Galaxy's CONCACAF Champions Leaque games in 2011.



ADRIAN GARCIA MARQUEZ Play-by-Play

One of the most diverse sports broadcasters in the United States, Adrian Garcia Marquez joins Time Warner Cable Deportes as part of the LA Galaxy broadcast team in 2012. A venerable jack of all trades, Garcia Marquez has more than a decade of experience in the industry and has worked for professional and college sports teams in baseball, basketball, college football, football and soccer, in both English and Spanish.

A native of San Diego, Garcia Marquez got his first break on TV with the San Diego Flash of the now defunct A-League in 1998, calling the games on TV in Spanish while current LA Galaxy radio broadcaster Joe Tutino called the action in English.

After the Flash, Garcia Marquez moved on to host the San Diego Padres Pregame show for K-1040 AM in 1999. In 2000, he received his big break as the Spanish radio play by play man with the Oakland A's. Later that same year he was hired by ESPN International. At ESPN Deportes, Garcia Marquez was an announcer, reporter and analyst on programs such as NFL Primetime, Sunday Night Football, Monday Night Football, Wednesday Night Baseball and Sunday Night Baseball. In 2001, he was also named voice of the Boston Red Sox en Español. He then moved on to Univision and Telefutura, for whom he covered the 2002 FIFA World Cup in South Korea and Japan. After the World Cup, he headed back to his native Southern California to work for Telemundo Los Angeles as a sports anchor where he was named to the first ever U.S. based Spanish broadcast Olympic team, to do baseball and basketball for the 2004 games in Athens. After five years with KVEA and sister station KWHY, he moved on to FOX Deportes where he was their lead Major League Baseball play-by-play announcer, calling four World Series for the network, and was also featured as their top boxing announcer for Top Ran Boxing's Top Rank Live.'

As well as working for the biggest Spanish-language news outlets in the U.S., Garcia Marquez has worked for the San Diego Chargers, Los Angeles Angeles Angeles of Anaheim, Los Angeles Dodgers, Los Angeles Clippers and USC Trojans. Adrian has also crossed over into English and worked for FSN Prime Ticket as a Dodgers reporter in 2007 and ESPN Radio AM 710 as a reporter and fill in co-host in 2008.

The Mexican-American announcer was recently named the new Spanish TV voice of the Los Angeles Lakers on Time Warner Cable Deportes beginning in the 2012-2013 NBA season.



FRANCISCO PINTO
Color Anglyst

After more than a decade with Univision, Francisco Pinto joins Time Warner Cable Deportes to be a part of the LA Galaxy's broadcast team in 2012. Pinto, a former soccer player in his native country of Chile, best known for his 12 years with KMEX-TV, Univision's affiliate in LA, where he was a sports anchor for seven years before switching to news and becoming a host on the stations' morning newscast, Primera Edicion

Pinto, who also spent three years as sports and news anchor at KUVS, Univision's affiliate for Modesto, Stockton and Sacramento area, has covered many of the biggest sporting events in the world, including two World Cups, in 2002 and 2006, several NBA Finals, Super Bowls, World Series and world title boxing matches. In 2002, Pinto was the only TV reporter from Los Angeles who was in New England when the Galaxy won its first MLS Cup. Pinto reported live before, during and after that historic day for the team. Pinto has also hosted The Rose Parade in Pasadena on two occasions and has been the recipient of several awards and has interviewed several dignitaries such as presidents and Nobel Prize winners.

A native of Concepcion, Chile, Pinto started his broadcasting career when in 1996. Prior to beginning his journalistic career, Pinto played soccer and squash in Chile. He played on the Reserve Teams for Deportes Concepcion. After studying Physical Education at the Universidad de Concepcion in Chile, he came to the U.S. and studied Sports Medicine at The Master's College in Santa Clarita, California.

364

366



KTLK II50 AM

JOE TUTINO Play-by-Play

The 2012 campaign will be Joe Tutino's 16th season as the English radio voice of the LA Galaxy. A San Diego-native with more than two decades of experience in sports talk radio. Tutino will once again call all 34 regular season games for the club on KTLK 1150 AM. A longtime expert in the local soccer scene, Tutino was honored by Major League Soccer prior to MLS Cup 2011 for his longevity and service to the game.

In addition to calling Galaxy games, Tutino has also broadcast nearly every sport throughout Southern California. A graduate of the Columbia School of Broadcasting in Los Angeles, Tutino called matches for FOX Soccer and was the voice of the former A-League side, the San Diego Flash. In 1999, he made broadcast history alongside Rick Davis as they broadcast that year's MLS All-Star Game over the Armed Forces Radio Network, a first for the league. Additionally, he has served as the public address announcer for U.S. National Team games at Qualcomm Stadium and filled that same capacity for the inaugural game in Galaxy history on April 13, 1996 against the MetroStars at the Rose Bowl.

Tutino has also built two all sports radio stations (XTRA Sports 690, the first all sports station on the west coast and the Mighty 1090) and in 2005, he took on a new challenge becoming the Program Director of CASH 1700. In 2006, Tutino launched his very own company, Pioneer Broadcasting before returning to sports radio a year later, taking over as Director of Operations and Programming for XX Sports Radio (1090 AM/105.7 FM), Southern California's heritage sports talk station. In the fall of 2007, Tutino took on the added duties of midday co-host on XX Sports Radio, teaming with longtime colleague John Kentera and executing all responsibilities through fall 2008.



ROLANDO GONZÁLEZ Play-by-Play

The original Spanish-voice of the LA Galaxy, Rolando González is back in the broadcast booth for a 12th season with the club on ESPN Deportes Radio KWKW 1330 AM. González, who was the Galaxy's radio voice from 1996-2002, returned to the club in 2008, bringing over 45 years of broadcasting experience and will provide the radio play-by-play in Spanish. Known as "El Veloz" because of his rapid-fire play-byplay style, González also serves as host of the morning show LA Maquina Deportiva, "The LA Sports Machine," on ESPN Deportes Radio in addition to his work with the Galaxy.

A native of Escuintla, Guatemala, González has covered seven World Cups on three different continents, covering the action in Mexico (1970, 1986), Argentina (1978), Spain (1982), Italy (1990), USA (1994) and France (1998). González has also served as a reporter and analyst for the 1968 (Mexico City), 1976 (Montreal) and 1984 (Los Angeles) Olympics Games as well as a host of other major sporting events.

A graduate of the University of San Carlos in Guatemala (USAC) with a degree in Communications, González formed part of the team that broadcast games and provided analysis for the 1979 Pan American Games in Puerto Rico. González's vast experience in broadcasting includes covering the CONCACAF Championship in 1965 (Guatemala), 1967 (Honduras) and 1969 (Costa Rica) as well as numerous installments of the CONCACAF Gold Cup for KTNO.

A Golden Mic recipient, González also has vast experience in television. He worked for Channel 3 and 7 in Guatemala and Channels 18, 52 and FOX Sports Americas in Los Angeles.



RALPH PEREZ Color Analyst

For the sixth straight season Ralph Perez will serve as the color analyst for all home Galaxy radio broadcasts on KTLK 1150 AM as well as select road games.

Currently the head coach at the University of Redlands, a position he has held since May 2006, Perez also has experience coaching in MLS and with the U.S. National Team. After serving as an assistant coach with the MetroStars (now New York Red Bulls) during the first two years of MLS, Perez joined the Galaxy coaching staff in January 1998. He remained in that role until the end of the 2003 season, help-

ing the Galaxy win three different trophies, including their first MLS Cup in 2002.

Perez has also extensive experience with the U.S. National Team, serving as an assistant coach at the 1990 FIFA World Cup in Italy while also working with the U.S. coaching staff at the 1994 World Cup that was held in the United States. Additionally, he was the head coach of the U.S. Uner-20 National Team at the 1989 Youth World Cup and was an adviser to the U.S. Olympic Team at the 1992 Barcelona Games, a team that featured current Galaxy coaches lan Feuer and Curt Onalfo.

The New York native has also served as the head coach on the college level at Old Dominion, Santa Clara, Cal State-Fullerton, Cal State-Los Angeles and Whittier College.



ARMANDO AGUAYO

Color Analyst

One of the most respected radio voices in the Southland, Armando Aquayo enters his ourth season as color analyst of Galaxy games on ESPN Deportes Radio KWKW 1330 AM. A former soccer player himself, Aquayo is also the station's Spanish voice of UCLA's football and men's basketball teams and NASCAR races at the California Speedway. He is also a host on the daily morning show, LA Maquina Deportiva, "The LA Sports Machine," on ESPN Deportes Radio.

Throughout an illustrious nearly 30-year career in sports radio, Aguayo has cover a wide range of major sporting events, including the CONCACAF Gold Cup, Mexican Soccer League, InterLiga, SuperLiga, Copa Libertadores, NCAA basketball and NCAA football as well as a number of championship boxing fights. He has also worked on FOX Deportes.

A native of Irapuato, Guanajuato, México, Aguayo started his radio career when he was 14, editing live, scripted commercials during the broadcast of his local team's soccer games. After a year playing with Irapuato's Third Division affiliate, during which time he injured his knee, Aguayo began taking Communications classes at El Colegio Nacional de Educación Pública and la Universidad Quetzalcoatl in Mexico. He came to Los Angeles when he was 20 and received his broadcaster's license in 1995.







Are You Ready for the 2012 MLS season? Come see David Beckham, Edson Buddle, Landon Donovan, Robbie Keane and the rest of the LA Galaxy as they look to repeat as MLS Cup Champions and prove once again that they are the best in MLS.

- Get your company, kid's sports team, church group, or other organization together to attend a Galaxy game! Fundraising opportunities are also available.
- Want to attend a few games this year? Mini Plans are just \$72 each.
- Season Tickets for personal and business use start at just \$400.

Visit lagalaxy.com or call 877-3GALAXY for more information today.







Get active with Kinect.







